

Official Basketball Box Score - Final

Lipscomb at Notre Dame

11/18/22 Purcell Pavilion at the Joyce Center, Notre Dame 2022-23 Men's Basketball

Officials: Rogers Ayers, Bill Covington Jr, Matt Potter

Lipscomb - 65 Record: 2-2

| _ | | | | | | | | | | | | | | | | | |
|------|-------------------|-------|-------|------|-----|----|-----|-----|----|-----|----|----|----|----|-----|-----|-----|
| | | | FG | 3P | FT | Re | bou | nds | Fo | uls | TP | ۸۹ | то | ст | Blo | cks | +/- |
| NO. | Name | Min | M-A | M-A | M-A | OR | DR | тот | PF | FD | IF | AS | 10 | 5 | BS | ВА | +/- |
| 23 | Ahsan Asadullah C | 25:19 | 5-9 | 0-0 | 0-0 | 1 | 2 | 3 | 4 | 0 | 10 | 2 | 2 | 0 | 0 | 0 | 2 |
| 2 | Will Pruitt G | 30:41 | 1-3 | 0-0 | 0-0 | 0 | 4 | 4 | 2 | 2 | 2 | 2 | 0 | 0 | 0 | 0 | 3 |
| 3 | Trae Benham G | 32:25 | 7-13 | 4-7 | 1-1 | 1 | 4 | 5 | 1 | 1 | 19 | 1 | 3 | 1 | 0 | 1 | 1 |
| 4 | Derrin Boyd G | 34:12 | 4-7 | 1-1 | 0-0 | 0 | 5 | 5 | 0 | 1 | 9 | 3 | 0 | 1 | 0 | 0 | -4 |
| 32 | Matthew Schner G | 28:51 | 3-6 | 0-2 | 0-0 | 2 | 6 | 8 | 1 | 0 | 6 | 2 | 2 | 0 | 1 | 0 | 5 |
| 0 | A.J. McGinnis | 12:44 | 0-2 | 0-1 | 0-0 | 0 | 1 | 1 | 1 | 1 | 0 | 0 | 0 | 0 | 0 | 1 | -10 |
| 41 | Jacob Ognacevic | 26:49 | 9-12 | 1-1 | 0-0 | 0 | 3 | 3 | 1 | 1 | 19 | 1 | 3 | 1 | 0 | 1 | 0 |
| 35 | Grant Asman | 02:59 | 0-0 | 0-0 | 0-0 | 0 | 0 | 0 | 0 | 0 | 0 | 0 | 0 | 0 | 1 | 0 | -4 |
| 11 | Quincy Clark | 02:06 | 0-0 | 0-0 | 0-0 | 0 | 0 | 0 | 0 | 0 | 0 | 0 | 0 | 0 | 0 | 0 | -3 |
| 14 | Tommy Murr | 03:54 | 0-1 | 0-1 | 0-0 | 0 | 2 | 2 | 0 | 0 | 0 | 2 | 0 | 0 | 0 | 0 | 5 |
| Tean | n | | | | | 1 | 0 | 1 | | | 0 | | 0 | | | | |
| Tota | ls | · | 29-53 | 6-13 | 1-1 | 5 | 27 | 32 | 10 | 6 | 65 | 13 | 10 | 3 | 2 | 3 | -1 |

| | Shooti | ng By Po | eriod |
|-----------------|-------------|----------|--------|
| 1 st | FG% | 10-28 | 35.7% |
| | 3PT% | 3-9 | 33.3% |
| | FT% | 0-0 | 0% |
| 2 nd | FG% | 19-25 | 76.0% |
| | 3PT% | 3-4 | 75.0% |
| | FT% | 1-1 | 100% |
| GM | FG% | 29-53 | 54.7% |
| | 3PT% | 6-13 | 46.2% |
| | FT% | 1-1 | 100.0% |

Game Time: 7:00 PM

Game Duration: 1:42

Attendance: 6,552

Dead Ball Rebounds: 0, 0

Technical Fouls::NONE

Notre Dame - 66 Record: 4-0

| | | | FG | 3P | FT | Re | bou | nds | Fo | uls | TP | 40 | то | СТ | Blo | cks | . / |
|------|------------------|-------|-------|-------|-----|----|-----|-----|----|-----|----|----|----|----|-----|-----|-----|
| NO. | Name | Min | M-A | M-A | M-A | OR | DR | тот | PF | FD | IF | AS | 10 | 31 | BS | ВА | +/- |
| 14 | Nate Laszewski F | 40:00 | 5-11 | 2-5 | 4-4 | 2 | 7 | 9 | 0 | 6 | 16 | 2 | 1 | 0 | 2 | 1 | 1 |
| 1 | JJ Starling G | 30:07 | 5-11 | 1-3 | 0-0 | 0 | 1 | 1 | 2 | 0 | 11 | 0 | 1 | 1 | 0 | 1 | -6 |
| 3 | Trey Wertz G | 38:56 | 3-9 | 2-7 | 0-1 | 1 | 1 | 2 | 2 | 4 | 8 | 4 | 2 | 1 | 0 | 0 | 1 |
| 5 | Cormac Ryan G | 37:50 | 3-9 | 1-5 | 0-0 | 2 | 1 | 3 | 1 | 0 | 7 | 4 | 1 | 3 | 1 | 0 | -2 |
| 23 | Dane Goodwin G | 40:00 | 9-13 | 6-8 | 0-0 | 0 | 5 | 5 | 1 | 0 | 24 | 1 | 1 | 0 | 0 | 0 | 1 |
| 2 | Ven-Allen Lubin | 13:07 | 0-3 | 0-2 | 0-0 | 0 | 3 | 3 | 0 | 0 | 0 | 0 | 1 | 0 | 0 | 0 | 10 |
| Tear | n | | | | | 0 | 1 | 1 | | | 0 | | 0 | | | | |
| Tota | ls | | 25-56 | 12-30 | 4-5 | 5 | 19 | 24 | 6 | 10 | 66 | 11 | 7 | 5 | 3 | 2 | 1 |

| | Shooting By Period | | | | | | | | | | | |
|-----------------|--------------------|-------|-------|--|--|--|--|--|--|--|--|--|
| 1 st | FG% | 12-31 | 38.7% | | | | | | | | | |
| | 3PT% | 5-20 | 25.0% | | | | | | | | | |
| | FT% | 0-0 | 0% | | | | | | | | | |
| 2 nd | FG% | 13-25 | 52.0% | | | | | | | | | |
| | 3PT % | 7-10 | 70.0% | | | | | | | | | |
| | FT% | 4-5 | 80% | | | | | | | | | |
| GM | FG% | 25-56 | 44.6% | | | | | | | | | |
| | 3PT% | 12-30 | 40.0% | | | | | | | | | |
| | FT% | 4-5 | 80.0% | | | | | | | | | |

Technical Fouls::NONE Dead Ball Rebounds: 0, 0

| | _ | _ | | | |
|-------------------------|---------------------------|---------------------------|--|--|--|
| | LIP | ND | | | |
| Biggest lead | 5 (1 st 19:07) | 11 (1 st 4:27) | | | |
| Best Scoring Run | 8(2 nd 2:11) | 10(1 st 4:27) | | | |
| Lead Changes | 3 | 3 | | | |
| Times Tied | 2 | | | | |
| Time with Lead | 10:18 | 28:22 | | | |

| Points from | LIP | ND |
|---------------|-----|----|
| Turnovers | 5 | 13 |
| Paint | 42 | 22 |
| Second Chance | 4 | 6 |
| Fast Breaks | 0 | 0 |
| Bench | 19 | 0 |

| Period by Period Scoring | | | | | | | | | | | |
|---------------------------------|-----|-------------|----|--|--|--|--|--|--|--|--|
| | 1st | 1st 2nd TOT | | | | | | | | | |
| LIP | 23 | 42 | 65 | | | | | | | | |
| ND | 29 | 37 | 66 | | | | | | | | |





Official Basketball Play by Play - First Half **Lipscomb at Notre Dame**

11/18/22 Purcell Pavilion at the Joyce Center, Notre Dame 2022-23 Men's Basketball

Game Time: 7:00 PM Game Duration: 1:42 Attendance: 6,552

Officials: Rogers Ayers, Bill Covington Jr, Matt Potter

Period 1

Quarter Starters:

 ND
 1 Starling J
 3 Wertz T
 5 Ryan C
 14 Laszewski N
 23 Goodwin D

 LIP
 2 Pruitt W
 3 Benham T
 4 Boyd D
 23 Asadullah A
 32 Schner M

| LIP | 2 Pruitt W 3 Benham T | 4 Boyd | | 23 Asadullah A 32 Schner M |
|-----------|--|---------|-------|--|
| Game Time | ND | Score | Diff | LIP |
| 20:00 | 14 LASZEWSKI N jumpball won | | | 23 ASADULLAH A jumpball lost |
| 19:42 | 3 WERTZ T turnover lost ball (1) | | | 4 BOYD D steal (1) |
| 19:37 | | 0-3 | -3 | 3 BENHAM T 3pt FG from turnover, jump shot made (3) |
| 19:37 | | | | 4 BOYD D assist (1) |
| 19:29 | 1 STARLING J 3pt FG , jump shot missed | | | |
| 19:26 | | | | 2 PRUITT W defensive rebound (1) |
| 19:07 | | 0-5 | -5 | 32 SCHNER M 2pt FG in the paint, turnaround jump shot made (2) |
| 18:41 | 3 WERTZ T 3pt FG , jump shot missed | | | |
| 18:38 | | | | 4 BOYD D defensive rebound (1) |
| 18:28 | | | | 23 ASADULLAH A 2pt FG in the paint, hook shot missed |
| 18:25 | 14 LASZEWSKI N defensive rebound (1) | | | |
| 18:10 | 23 GOODWIN D 3pt FG , jump shot made (3) | 3-5 | -2 | |
| 18:10 | 14 LASZEWSKI N assist (1) | | | |
| 17:49 | | | | 23 ASADULLAH A 2pt FG in the paint, hook shot missed |
| 17:46 | 23 GOODWIN D defensive rebound (1) | | | |
| 17:39 | 14 LASZEWSKI N foul drawn (1) | | | 23 ASADULLAH A foul personal (1 - 1) |
| 17:25 | 5 RYAN C 3pt FG , jump shot missed | | | |
| 17:20 | | | | 4 BOYD D defensive rebound (2) |
| 17:01 | | 3-7 | -4 | 3 BENHAM T 2pt FG outside the paint, jump shot made (5) |
| 17:01 | | | | 23 ASADULLAH A assist (1) |
| 16:40 | 1 STARLING J 2pt FG in the paint, driving layup made (2) | 5-7 | -2 | |
| 16:19 | | | | 2 PRUITT W 2pt FG in the paint, layup missed |
| 16:16 | 14 LASZEWSKI N defensive rebound (2) | | | |
| 15:48 | 14 LASZEWSKI N 3pt FG , jump shot missed | | | |
| 15:44 | | | | 2 PRUITT W defensive rebound (2) |
| 15:38 | | 5-10 | -5 | 3 BENHAM T 3pt FG , jump shot made (8) |
| 15:38 | | | | 32 SCHNER M assist (1) |
| 15:13 | 23 GOODWIN D 2pt FG in the paint, layup made (5) | 7-10 | -3 | |
| 15:13 | 14 LASZEWSKI N assist (2) | | | |
| 14:51 | | 7-12 | -5 | 3 BENHAM T 2pt FG in the paint, driving layup made (10) |
| 14:36 | 1 STARLING J 2pt FG in the paint, driving layup missed | | | |
| 14:34 | | | | 23 ASADULLAH A defensive rebound (1) |
| 14:31 | | | | 3 BENHAM T 3pt FG , jump shot missed |
| 14:27 | defensive rebound (4) | | | |
| 14:27 | | Timeout | media | |
| 14:27 | 3 WERTZ T substitution out | | | |
| 14:27 | 2 LUBIN V substitution in | | | |
| 14:27 | | | | 4 BOYD D substitution out |
| 14:27 | | | | 23 ASADULLAH A substitution out |
| 14:27 | | | | 0 MCGINNIS A substitution in |
| 14:27 | | | | 41 OGNACEVIC J substitution in |
| 14:12 | 14 LASZEWSKI N 2pt FG outside the paint, turnaround jump shot missed | | | |





Official Basketball Play by Play - First Half

Lipscomb at Notre Dame

11/18/22 Purcell Pavilion at the Joyce Center, Notre Dame 2022-23 Men's Basketball

Officials: Rogers Ayers, Bill Covington Jr, Matt Potter

Game Time: 7:00 PM

Game Duration: 1:42

Attendance: 6,552

| | | | | Officials: Rogers Ayers, Bill Covington Jr, Matt Potter |
|-----------|---|--------|---------|---|
| Game Time | ND | Score | Diff | LIP |
| 14:08 | | | | 2 PRUITT W defensive rebound (3) |
| 13:54 | | | | 32 SCHNER M 3pt FG , jump shot missed |
| 13:51 | 23 GOODWIN D defensive rebound (2) | | | |
| 13:42 | 23 GOODWIN D 3pt FG , jump shot missed | | | |
| 13:39 | | | | 0 MCGINNIS A defensive rebound (1) |
| 13:23 | | | | 41 OGNACEVIC J turnover travel (1) |
| 13:23 | 1 STARLING J substitution out | | | |
| 13:23 | 3 WERTZ T substitution in | | | |
| 12:53 | 23 GOODWIN D 2pt FG from turnover outside the paint, jump shot made (7) | 9-12 | -3 | |
| 12:33 | | | | 32 SCHNER M turnover travel (1) |
| 12:33 | | | | 2 PRUITT W substitution out |
| 12:33 | | | | 32 SCHNER M substitution out |
| 12:33 | | | | 4 BOYD D substitution in |
| 12:33 | | | | 23 ASADULLAH A substitution in |
| 12:12 | 14 LASZEWSKI N 3pt FG from turnover, jump shot missed | | | |
| 12:09 | 3 WERTZ T offensive rebound (1) | | | |
| 11:59 | 5 RYAN C 3pt FG from turnover second chance, jump shot made (3) | 12-12 | 0 | |
| 11:59 | 3 WERTZ T assist (1) | | | |
| 11:25 | | | | 23 ASADULLAH A 2pt FG in the paint, hook shot missed |
| 11:22 | | | | 3 BENHAM T offensive rebound (1) |
| 11:18 | | 12-14 | -2 | 3 BENHAM T 2pt FG second chance in the paint, driving layup made (12) |
| 11:04 | 2 LUBIN V 3pt FG , jump shot missed | | | |
| 11:00 | | | | 23 ASADULLAH A defensive rebound (2) |
| 10:51 | | | | 3 BENHAM T 3pt FG , jump shot missed |
| 10:48 | | | | 23 ASADULLAH A offensive rebound (3) |
| 10.10 | | | | 41 OGNACEVIC J 2pt FG second chance in the paint, layup |
| 10:43 | | | | missed |
| 10:40 | 2 LUBIN V defensive rebound (1) | | | |
| 10:19 | 3 WERTZ T 3pt FG , jump shot made (3) | 15-14 | 1 | |
| 10:19 | 23 GOODWIN D assist (1) | | | |
| 10:07 | 23 GOODWIN D foul personal (1 - 1) | | | 0 MCGINNIS A foul drawn (1) |
| 10:07 | | Timeou | t media | |
| 10:07 | 5 RYAN C substitution out | | | |
| 10:07 | 1 STARLING J substitution in | | | |
| 10:07 | | | | 3 BENHAM T substitution out |
| 10:07 | | | | 2 PRUITT W substitution in |
| 09:56 | | | | 0 MCGINNIS A 2pt FG in the paint, driving layup blocked |
| 09:56 | 14 LASZEWSKI N block (1) | | | |
| 09:52 | 2 LUBIN V defensive rebound (2) | | | |
| 09:32 | 14 LASZEWSKI N 2pt FG in the paint, layup made (2) | 17-14 | 3 | |
| 09:13 | | 17-16 | 1 | 23 ASADULLAH A 2pt FG in the paint, layup made (2) |
| 08:44 | 1 STARLING J 2pt FG in the paint, driving layup made (4) | 19-16 | 3 | |
| 08:28 | | 19-18 | 1 | 41 OGNACEVIC J 2pt FG in the paint, jump shot made (2) |
| 08:14 | 23 GOODWIN D 3pt FG , jump shot made (10) | 22-18 | 4 | , |
| 07:57 | 3 WERTZ T foul personal (1 - 2) | | | 2 PRUITT W foul drawn (1) |
| 07:57 | p (** =/) | Timeou | t media | 1 |
| 07:57 | 2 LUBIN V substitution out | | | |
| 07.07 | = ==================================== | | | |





Official Basketball Play by Play - First Half **Lipscomb at Notre Dame**

Game Time: 7:00 PM Game Duration: 1:42 Attendance: 6,552

11/18/22 Purcell Pavilion at the Joyce Center, Notre Dame 2022-23 Men's Basketball

Officials: Rogers Ayers, Bill Covington Jr, Matt Potter

| Game Time | ND | Score | Diff | LIP |
|-----------|--|--------|----------|--|
| 07:57 | 5 RYAN C substitution in | | | |
| 07:57 | | | | 0 MCGINNIS A substitution out |
| 07:57 | | | | 23 ASADULLAH A substitution out |
| 07:57 | | | | 41 OGNACEVIC J substitution out |
| 07:57 | | | | 3 BENHAM T substitution in |
| 07:57 | | | | 32 SCHNER M substitution in |
| 07:57 | | | | 35 ASMAN G substitution in |
| 07:43 | | | | 32 SCHNER M 3pt FG , jump shot missed |
| 07:40 | 14 LASZEWSKI N defensive rebound (3) | | | 32 SOTTIVETT WISPET CE, Juliup SHOT Missed |
| 07:11 | 14 LASZEWSKI N deterisive rebound (b) 14 LASZEWSKI N 2pt FG in the paint, layup blocked | | | |
| 07:11 | 14 EASELWSKIN ZPLI Gill tile paint, layup blocked | | | 35 ASMAN G block (1) |
| | | | | 4 BOYD D defensive rebound (3) |
| 07:07 | | | | ` ' |
| 07:04 | | | | 3 BENHAM T 2pt FG in the paint, layup missed |
| 07:00 | 23 GOODWIN D defensive rebound (3) | | | |
| 06:40 | 1 STARLING J 2pt FG in the paint, turnaround jump shot made (6) | 24-18 | 6 | |
| 06:26 | | | | 4 BOYD D 2pt FG outside the paint, step back jump shot misse |
| 06:22 | | | | 32 SCHNER M offensive rebound (1) |
| 06:22 | 3 WERTZ T steal (1) | | | 32 SCHNER M turnover lost ball (2) |
| 06:09 | 14 LASZEWSKI N 3pt FG from turnover, jump shot missed | | | |
| 06:06 | | | | 4 BOYD D defensive rebound (4) |
| 05:47 | 1 STARLING J steal (1) | | | 3 BENHAM T turnover bad pass (1) |
| 05:38 | 5 RYAN C 3pt FG from turnover, jump shot missed | | | |
| 05:33 | 14 LASZEWSKI N offensive rebound (4) | | | |
| 05:33 | 14 LASZEWSKI N 2pt FG from turnover second chance in the paint, layup missed | | | |
| 05:32 | | | | 3 BENHAM T defensive rebound (2) |
| 05:22 | | | | 2 PRUITT W 2pt FG in the paint, driving layup missed |
| 05:19 | 3 WERTZ T defensive rebound (2) | | | 1 7 7 7 7 |
| 04:59 | 23 GOODWIN D 2pt FG in the paint, turnaround jump shot made (12) | 26-18 | 8 | |
| 04:58 | () | | | Timeout 30 Sec |
| 04:58 | 1 STARLING J substitution out | | | |
| 04:58 | 2 LUBIN V substitution in | | | |
| 04:58 | 2 EODIN V GGOGRAGON III | | | 2 PRUITT W substitution out |
| 04:58 | | | | 32 SCHNER M substitution out |
| 04:58 | | | | 35 ASMAN G substitution out |
| 04:58 | | | | 11 CLARK Q substitution in |
| 04:58 | | | | 23 ASADULLAH A substitution in |
| 04:58 | | | | 41 OGNACEVIC J substitution in |
| | | | | |
| 04:45 | 4414075W0((N.d.(o) o) o) (5) | | | 23 ASADULLAH A 2pt FG in the paint, hook shot missed |
| 04:43 | 14 LASZEWSKI N defensive rebound (5) | 00.10 | | |
| 04:27 | 23 GOODWIN D 3pt FG , jump shot made (15) | 29-18 | 11 | _ |
| 04:27 | 5 RYAN C assist (1) | | | 44 00040051//0 1/ 1 // 2 // 2 // 2 // 2 // 2 // 2 |
| 03:54 | 3 WERTZ T foul drawn (1) | | | 41 OGNACEVIC J foul offensive (1 - 2) |
| 03:54 | | | | 41 OGNACEVIC J turnover offensive (2) |
| 03:54 | | Timeou | ıt media | |
| 03:54 | | | | 4 BOYD D substitution out |
| 03:54 | | | | 14 MURR T substitution in |
| 03:40 | 23 GOODWIN D turnover travel (1) | | | |





Official Basketball Play by Play - First Half

Lipscomb at Notre Dame

11/18/22 Purcell Pavilion at the Joyce Center, Notre Dame 2022-23 Men's Basketball

Officials: Rogers Ayers, Bill Covington Jr, Matt Potter

Game Time: 7:00 PM

Game Duration: 1:42

Attendance: 6,552

Game Time ND Score Diff LIP 41 OGNACEVIC J 2pt FG from turnover in the paint, layup 03:23 blocked 14 LASZEWSKI N block (2) 03:23 03:19 5 RYAN C defensive rebound (1) 03:05 3 WERTZ T 3pt FG, jump shot missed 14 MURR T defensive rebound (1) 03:02 02:53 3 BENHAM T 2pt FG in the paint, layup blocked 02:53 5 RYAN C block (1) 02:52 offensive rebound (16) 02:52 3 BENHAM T substitution out 02:52 11 CLARK Q substitution out 0 MCGINNIS A substitution in 02:52 02:52 32 SCHNER M substitution in 02:52 2 LUBIN V substitution out 02:52 1 STARLING J substitution in 23 ASADULLAH A 2pt FG second chance in the paint, layup 29-20 02:44 9 made (4) 14 MURR T assist (1) 02:44 23 GOODWIN D 3pt FG , jump shot missed 02:29 02:25 32 SCHNER M defensive rebound (2) 14 MURR T 3pt FG, jump shot missed 02:03 23 GOODWIN D defensive rebound (4) 02:00 0 MCGINNIS A foul personal (1 - 3) 01:43 3 WERTZ T foul drawn (2) 01:27 3 WERTZ T 3pt FG, jump shot missed 01:23 14 MURR T defensive rebound (2) 01:18 0 MCGINNIS A 3pt FG, jump shot missed 14 LASZEWSKI N defensive rebound (6) 01:16 01:08 Timeout 30 Sec 00:54 5 RYAN C 3pt FG, jump shot missed 32 SCHNER M defensive rebound (3) 00:50 00:42 29-23 6 41 OGNACEVIC J 3pt FG, jump shot made (5) 00:42 14 MURR T assist (2) 00:21 1 STARLING J 3pt FG, step back jump shot missed 00:17 14 LASZEWSKI N offensive rebound (7) 00:03 3 WERTZ T 3pt FG second chance, jump shot missed 41 OGNACEVIC J defensive rebound (1) 00:00 **END OF PERIOD** ND 29-23 LIP





Official Basketball Box Score - First Half

Lipscomb at Notre Dame

11/18/22 Purcell Pavilion at the Joyce Center, Notre Dame 2022-23 Men's Basketball

Officials: Rogers Ayers, Bill Covington Jr, Matt Potter

Lipscomb - 23

| | | | FG | 3P | FT | Re | bou | nds | Fo | uls | TP | AS | то | ST | Blo | cks | +/- |
|------|-------------------|-------|-------|-----|-----|----|-----|-----|----|-----|----|----|----|----|-----|-----|-----|
| NO. | Name | Min | M-A | M-A | M-A | OR | DR | тот | PF | FD | IF | AS | 10 | 31 | BS | ВА | +/- |
| 23 | Ahsan Asadullah C | 15:07 | 2-6 | 0-0 | 0-0 | 1 | 2 | 3 | 1 | 0 | 4 | 1 | 0 | 0 | 0 | 0 | 0 |
| 2 | Will Pruitt G | 12:36 | 0-2 | 0-0 | 0-0 | 0 | 3 | 3 | 0 | 1 | 0 | 0 | 0 | 0 | 0 | 0 | -4 |
| 3 | Trae Benham G | 14:58 | 5-9 | 2-4 | 0-0 | 1 | 1 | 2 | 0 | 0 | 12 | 0 | 1 | 0 | 0 | 1 | -8 |
| 4 | Derrin Boyd G | 14:12 | 0-1 | 0-0 | 0-0 | 0 | 4 | 4 | 0 | 0 | 0 | 1 | 0 | 1 | 0 | 0 | -9 |
| 32 | Matthew Schner G | 13:18 | 1-3 | 0-2 | 0-0 | 1 | 2 | 3 | 0 | 0 | 2 | 1 | 2 | 0 | 0 | 0 | 4 |
| 0 | A.J. McGinnis | 09:22 | 0-2 | 0-1 | 0-0 | 0 | 1 | 1 | 1 | 1 | 0 | 0 | 0 | 0 | 0 | 1 | -4 |
| 41 | Jacob Ognacevic | 11:28 | 2-4 | 1-1 | 0-0 | 0 | 1 | 1 | 1 | 0 | 5 | 0 | 2 | 0 | 0 | 1 | -7 |
| 35 | Grant Asman | 02:59 | 0-0 | 0-0 | 0-0 | 0 | 0 | 0 | 0 | 0 | 0 | 0 | 0 | 0 | 1 | 0 | -4 |
| 11 | Quincy Clark | 02:06 | 0-0 | 0-0 | 0-0 | 0 | 0 | 0 | 0 | 0 | 0 | 0 | 0 | 0 | 0 | 0 | -3 |
| 14 | Tommy Murr | 03:54 | 0-1 | 0-1 | 0-0 | 0 | 2 | 2 | 0 | 0 | 0 | 2 | 0 | 0 | 0 | 0 | 5 |
| Tean | n | | | | | 1 | 0 | 1 | | | 0 | | 0 | | | | |
| Tota | ls | _ | 10-28 | 3-9 | 0-0 | 4 | 16 | 20 | 3 | 2 | 23 | 5 | 5 | 1 | 1 | 3 | -6 |

| Shooting By Period | | | | | | | | | | | |
|--------------------|-------------|-------|-------|--|--|--|--|--|--|--|--|
| 1 st | FG% | 10-28 | 35.7% | | | | | | | | |
| | 3PT% | 3-9 | 33.3% | | | | | | | | |
| | FT% | 0-0 | 0% | | | | | | | | |
| GM | FG% | 10-28 | 35.7% | | | | | | | | |
| | 3PT% | 3-9 | 33.3% | | | | | | | | |
| | FT% | 0-0 | 0.0% | | | | | | | | |

Game Time: 7:00 PM

Game Duration: 1:42

Attendance: 6,552

Dead Ball Rebounds: 0, 0

Technical Fouls::NONE

Notre Dame - 29

| | | | FG | 3P | FT | Re | bou | nds | Fo | uls | TP | 10 | то | СТ | Blo | cks | ., |
|------|------------------|-------|-------|------|-----|----|-----|-----|----|-----|----|----|----|----|-----|-----|-----|
| NO. | Name | Min | M-A | M-A | M-A | OR | DR | TOT | PF | FD | IF | AS | 10 | 31 | BS | ВА | +/- |
| 14 | Nate Laszewski F | 20:00 | 1-7 | 0-3 | 0-0 | 2 | 5 | 7 | 0 | 1 | 2 | 2 | 0 | 0 | 2 | 1 | 6 |
| 1 | JJ Starling G | 14:38 | 3-6 | 0-2 | 0-0 | 0 | 0 | 0 | 0 | 0 | 6 | 0 | 0 | 1 | 0 | 0 | -3 |
| 3 | Trey Wertz G | 18:56 | 1-5 | 1-5 | 0-0 | 1 | 1 | 2 | 1 | 2 | 3 | 1 | 1 | 1 | 0 | 0 | 6 |
| 5 | Cormac Ryan G | 17:50 | 1-4 | 1-4 | 0-0 | 0 | 1 | 1 | 0 | 0 | 3 | 1 | 0 | 0 | 1 | 0 | 3 |
| 23 | Dane Goodwin G | 20:00 | 6-8 | 3-5 | 0-0 | 0 | 4 | 4 | 1 | 0 | 15 | 1 | 1 | 0 | 0 | 0 | 6 |
| 2 | Ven-Allen Lubin | 08:36 | 0-1 | 0-1 | 0-0 | 0 | 2 | 2 | 0 | 0 | 0 | 0 | 0 | 0 | 0 | 0 | 12 |
| Tear | n | • | | • | | 0 | 1 | 1 | | | 0 | | 0 | | | | |
| Tota | ls | | 12-31 | 5-20 | 0-0 | 3 | 14 | 17 | 2 | 3 | 29 | 5 | 2 | 2 | 3 | 1 | 6 |

| | Shoot | ing By Pe | eriod |
|-----------------|-------------|-----------|-------|
| 1 st | FG% | 12-31 | 38.7% |
| | 3PT% | 5-20 | 25.0% |
| | FT% | 0-0 | 0% |
| GM | FG% | 12-31 | 38.7% |
| | 3PT% | 5-20 | 25.0% |
| | FT% | 0-0 | 0.0% |

Dead Ball Rebounds: 0, 0

| Technical | Four end ONE |
|-----------|--------------|

| | LIP | ND |
|-------------------------|---------------------------|---------------------------|
| Biggest lead | 5 (1 st 19:07) | 11 (1 st 4:27) |
| Best Scoring Run | 5(1 st 19:07) | 10(1 st 4:27) |
| Lead Changes | - | 1 |
| Times Tied | - | 1 |
| Time with Lead | 08:37 | 10:19 |

| Points from | LIP | ND |
|---------------|-----|----|
| Turnovers | 3 | 5 |
| Paint | 12 | 12 |
| Second Chance | 4 | 3 |
| Fast Breaks | 0 | 0 |
| Bench | 5 | 0 |

| Perio | Period by Period Scoring | | | | | | | | | |
|-------|--------------------------|-----|-----|--|--|--|--|--|--|--|
| | 1st | 2nd | TOT | | | | | | | |
| LIP | 23 | 42 | 65 | | | | | | | |
| ND | 29 | 37 | 66 | | | | | | | |





Official Basketball Play by Play - Second Half **Lipscomb at Notre Dame**

11/18/22 Purcell Pavilion at the Joyce Center, Notre Dame 2022-23 Men's Basketball

Period 2

Attendance: 6,552

Officials: Rogers Ayers, Bill Covington Jr, Matt Potter

Game Time: 7:00 PM

Game Duration: 1:42

Quarter Starters:

ND 1 Starling J 3 Wertz T 5 Ryan C 14 Laszewski N 23 Goodwin D 2 Pruitt W LIP 3 Benham T 4 Boyd D 23 Asadullah A 32 Schner M

| LIP | 2 Pruitt W 3 Benham T | 4 Boyd | D | 23 Asadullah A 32 Schner M |
|-----------|---|--------|---------|--|
| Game Time | ND | Score | Diff | LIP |
| 20:00 | | | | 0 MCGINNIS A substitution out |
| 20:00 | | | | 14 MURR T substitution out |
| 20:00 | | | | 41 OGNACEVIC J substitution out |
| 20:00 | | | | 2 PRUITT W substitution in |
| 20:00 | | | | 3 BENHAM T substitution in |
| 20:00 | | | | 4 BOYD D substitution in |
| 19:48 | | 29-25 | 4 | 4 BOYD D 2pt FG in the paint, driving layup made (2) |
| 19:26 | 3 WERTZ T turnover bad pass (2) | | | |
| 19:12 | 14 LASZEWSKI N foul drawn (2) | | | 23 ASADULLAH A foul offensive (2 - 1) |
| 19:12 | | | | 23 ASADULLAH A turnover offensive (1) |
| 18:48 | 5 RYAN C 2pt FG from turnover in the paint, jump shot made (5) | 31-25 | 6 | |
| 18:33 | | 31-28 | 3 | 4 BOYD D 3pt FG , jump shot made (5) |
| 18:12 | 1 STARLING J 2pt FG in the paint, jump shot made (8) | 33-28 | 5 | |
| 18:01 | | | | 4 BOYD D 2pt FG outside the paint, jump shot missed |
| 17:57 | 1 STARLING J defensive rebound (1) | | | |
| 17:42 | 1 STARLING J 2pt FG outside the paint, pull up jump shot missed | | | |
| 17:39 | | | | 32 SCHNER M defensive rebound (4) |
| 17:18 | | 33-30 | 3 | 23 ASADULLAH A 2pt FG in the paint, jump shot made (6) |
| 16:53 | 14 LASZEWSKI N 2pt FG in the paint, driving layup made (4) | 35-30 | 5 | |
| 16:53 | 5 RYAN C assist (2) | | | |
| 16:40 | | 35-32 | 3 | 23 ASADULLAH A 2pt FG in the paint, layup made (8) |
| 16:40 | | | | 4 BOYD D assist (2) |
| 16:09 | 14 LASZEWSKI N 3pt FG , jump shot made (7) | 38-32 | 6 | |
| 15:53 | | | | 32 SCHNER M 2pt FG in the paint, turnaround jump shot missed |
| 15:48 | 14 LASZEWSKI N defensive rebound (8) | | | |
| 15:25 | | Timeou | t media | |
| 15:25 | 1 STARLING J substitution out | | | |
| 15:25 | 2 LUBIN V substitution in | | | |
| 15:21 | 14 LASZEWSKI N foul drawn (3) | | | 32 SCHNER M foul shooting (1 - 2) |
| 15:21 | 14 LASZEWSKI N free throw 1 - 3 made (8) | 39-32 | 7 | |
| 15:21 | 14 LASZEWSKI N free throw 2 - 3 made (9) | 40-32 | 8 | |
| 15:21 | | | | 32 SCHNER M substitution out |
| 15:21 | | | | 41 OGNACEVIC J substitution in |
| 15:21 | 14 LASZEWSKI N free throw 3 - 3 made (10) | 41-32 | 9 | |
| 14:58 | | 41-34 | 7 | 41 OGNACEVIC J 2pt FG in the paint, layup made (7) |
| 14:58 | | | | 2 PRUITT W assist (1) |
| 14:43 | 14 LASZEWSKI N foul drawn (4) | | | 3 BENHAM T foul personal (1 - 3) |
| 14:39 | 5 RYAN C turnover bad pass (1) | | | |
| 14:30 | jump ball situation | | | |
| 14:30 | 5 RYAN C steal (1) | | | 3 BENHAM T turnover lost ball (2) |
| 14:10 | 2 LUBIN V 3pt FG from turnover, jump shot missed | | | - () |
| 14:07 | | | | 3 BENHAM T defensive rebound (3) |
| | TATE | | | |





Official Basketball Play by Play - Second Half

Lipscomb at Notre Dame

11/18/22 Purcell Pavilion at the Joyce Center, Notre Dame 2022-23 Men's Basketball

Officials: Rogers Ayers, Bill Covington Jr, Matt Potter

Game Time: 7:00 PM

Game Duration: 1:42

Attendance: 6,552

| | | _ | | Officials: Rogers Ayers, Bill Covington Jr, Matt Potte |
|-----------|---|--------|---------|---|
| Game Time | ND | Score | Diff | LIP |
| 13:48 | 5 RYAN C steal (2) | | | 23 ASADULLAH A turnover bad pass (2) |
| 13:37 | 14 LASZEWSKI N turnover bad pass (1) | | | 41 OGNACEVIC J steal (1) |
| 13:29 | | | | 3 BENHAM T 3pt FG from turnover, jump shot missed |
| 13:25 | 2 LUBIN V defensive rebound (3) | | | |
| 13:06 | 2 LUBIN V turnover lost ball (1) | | | 3 BENHAM T steal (1) |
| 13:02 | 5 RYAN C steal (3) | | | 3 BENHAM T turnover lost ball (3) |
| 12:49 | 23 GOODWIN D 3pt FG from turnover, jump shot made (18) | 44-34 | 10 | |
| 12:49 | 3 WERTZ T assist (2) | | | |
| 12:30 | | 44-36 | 8 | 23 ASADULLAH A 2pt FG in the paint, layup made (10) |
| 12:09 | 23 GOODWIN D 2pt FG outside the paint, jump shot missed | | | |
| 12:04 | | | | 41 OGNACEVIC J defensive rebound (2) |
| 11:48 | | 44-38 | 6 | 41 OGNACEVIC J 2pt FG in the paint, jump shot made (9) |
| 11:22 | 2 LUBIN V 2pt FG outside the paint, jump shot missed | | | |
| 11:19 | | | | 3 BENHAM T defensive rebound (4) |
| 11:01 | | 44-40 | 4 | 41 OGNACEVIC J 2pt FG in the paint, layup made (11) |
| 11:01 | | 11.10 | | 4 BOYD D assist (3) |
| 10:54 | Timeout 30 Sec | | | + BOTD B assist (0) |
| | | | | |
| 10:54 | 2 LUBIN V substitution out | | | |
| 10:54 | 1 STARLING J substitution in | | | |
| 10:54 | | | | 3 BENHAM T substitution out |
| 10:54 | | | | 23 ASADULLAH A substitution out |
| 10:54 | | | | 0 MCGINNIS A substitution in |
| 10:54 | | | | 32 SCHNER M substitution in |
| 10:45 | | Timeou | t media | |
| 10:43 | 14 LASZEWSKI N 3pt FG , jump shot made (13) | 47-40 | 7 | |
| 10:43 | 3 WERTZ T assist (3) | | | |
| 10:31 | 3 WERTZ T foul personal (2 - 1) | | | 41 OGNACEVIC J foul drawn (1) |
| 10:24 | | | | 41 OGNACEVIC J turnover lost ball (3) |
| 10:14 | 14 LASZEWSKI N foul drawn (5) | | | 2 PRUITT W foul personal (1 - 4) |
| 10:00 | 23 GOODWIN D 3pt FG from turnover, jump shot made (21) | 50-40 | 10 | |
| 10:00 | 3 WERTZ T assist (4) | | | |
| 09:28 | | 50-42 | 8 | 2 PRUITT W 2pt FG in the paint, jump shot made (2) |
| 09:27 | | | | Timeout 30 Sec |
| 09:27 | | | | 2 PRUITT W substitution out |
| 09:27 | | | | 23 ASADULLAH A substitution in |
| 09:04 | 3 WERTZ T foul drawn (3) | | | 23 ASADULLAH A foul personal (3 - 5) |
| 08:54 | 1 STARLING J 2pt FG in the paint, driving layup missed | | | |
| 08:50 | | | | 32 SCHNER M defensive rebound (5) |
| 08:45 | | 50-44 | 6 | 41 OGNACEVIC J 2pt FG in the paint, layup made (13) |
| 08:45 | | JU-44 | • | 23 ASADULLAH A assist (2) |
| | 14 LASZEWSKINI 2nt EC in the point delicing leaves and (45) | E0 44 | | 20 AOADOLLAITA assist(2) |
| 08:21 | 14 LASZEWSKI N 2pt FG in the paint, driving layup made (15) | 52-44 | 8 | OO ACADUU AU A faul ahaafi a 74 O |
| 08:21 | 14 LASZEWSKI N foul drawn (6) | | | 23 ASADULLAH A foul shooting (4 - 6) |
| 08:21 | | | | 23 ASADULLAH A substitution out |
| 08:21 | <u> </u> | _ | | 3 BENHAM T substitution in |
| 08:21 | 14 LASZEWSKI N free throw 1 - 1 made (16) | 53-44 | 9 | |
| 07:58 | | 53-46 | 7 | 32 SCHNER M 2pt FG outside the paint, turnaround jump shot made (4) |
| 07:41 | 3 WERTZ T 3pt FG , jump shot made (6) | 56-46 | 10 | |
| 07:39 | Timeout 30 Sec | | | |





Official Basketball Play by Play - Second Half

2022-23 Men's Basketball

Lipscomb at Notre Dame
11/18/22 Purcell Pavilion at the Joyce Center, Notre Dame

Game Time: 7:00 PM Game Duration: 1:42 Attendance: 6,552

Officials: Rogers Ayers, Bill Covington Jr, Matt Potter

| Game Time | ND | Score | Diff | LIP |
|-----------|--|-------|----------------|--|
| 07:32 | 1 STARLING J foul personal (1 - 2) | | | 4 BOYD D foul drawn (1) |
| 07:32 | | | | 0 MCGINNIS A substitution out |
| 07:32 | | | | 2 PRUITT W substitution in |
| 07:17 | | 56-48 | 8 | 41 OGNACEVIC J 2pt FG in the paint, turnaround jump shot made (15) |
| 07:00 | 5 RYAN C 3pt FG , jump shot missed | | | |
| 06:57 | | | | 3 BENHAM T defensive rebound (5) |
| 06:42 | | | | 41 OGNACEVIC J 2pt FG in the paint, turnaround jump shot missed |
| 06:37 | 23 GOODWIN D defensive rebound (5) | | | |
| 06:33 | 1 STARLING J foul offensive (2 - 3) | | | 2 PRUITT W foul drawn (2) |
| 06:33 | 1 STARLING J turnover offensive (1) | | | |
| 06:18 | | 56-50 | 6 | 4 BOYD D 2pt FG from turnover in the paint, driving layup mad (7) |
| 06:00 | 5 RYAN C 2pt FG in the paint, layup missed | | | |
| 05:56 | 5 RYAN C offensive rebound (2) | | | |
| 05:56 | 5 RYAN C 2pt FG second chance in the paint, layup missed | | | |
| 05:56 | 5 RYAN C offensive rebound (3) | | | |
| 05:55 | 1 STARLING J 3pt FG second chance, jump shot made (11) | 59-50 | 9 | |
| 05:55 | 5 RYAN C assist (3) | | | |
| 05:43 | , , , , , , , , , , , , , , , , , , , | 59-52 | 7 | 41 OGNACEVIC J 2pt FG in the paint, driving layup made (17) |
| 05:14 | 1 STARLING J 2pt FG in the paint, driving layup blocked | | | |
| 05:14 | 3 .y.p | | | 32 SCHNER M block (1) |
| 05:09 | | | | 4 BOYD D defensive rebound (5) |
| 04:46 | | 59-55 | 4 | 3 BENHAM T 3pt FG , jump shot made (15) |
| 04:46 | | | | 41 OGNACEVIC J assist (1) |
| 04:22 | 3 WERTZ T 2pt FG in the paint, driving layup made (8) | 61-55 | 6 | Can in Ca in Ca assist (1) |
| 04:22 | 3 WERTZ T foul drawn (4) | | | 2 PRUITT W foul shooting (2 - 7) |
| 04:21 | 3 WERTZ T free throw 1 - 1 missed | | | ZTHONT Wild shooting (Z T) |
| 04:20 | 1 | | | 32 SCHNER M defensive rebound (6) |
| 03:57 | | 61-57 | 4 | 32 SCHNER M 2pt FG in the paint, layup made (6) |
| 03:57 | | | - | 3 BENHAM T assist (1) |
| 03:30 | 23 GOODWIN D 2pt FG in the paint, turnaround jump shot missed | | | C SEITH WITH COOKER(T) |
| 03:27 | IIIISSEU | | | 32 SCHNER M defensive rebound (7) |
| 03:00 | | 61-59 | 2 | 41 OGNACEVIC J 2pt FG in the paint, hook shot made (19) |
| 03:00 | | 01-33 | | 32 SCHNER M assist (2) |
| 02:32 | 3 WERTZ T 3pt FG , jump shot missed | | | OZ GOT INCLIT IN ASSIST (Z) |
| 02:32 | 3 WEITIZ I Spit (4.) jump snotmissed | | | 41 OGNACEVIC J defensive rebound (3) |
| 02:12 | | 61-62 | -1 | 3 BENHAM T 3pt FG , jump shot made (18) |
| 02:12 | | 01-02 | | 2 PRUITT W assist (2) |
| | E DVANI C foul shooting (1 4) | | | 3 BENHAM T foul drawn (1) |
| 02:11 | 5 RYAN C foul shooting (1 - 4) | T: | | 3 BENHAM I Tout drawn (1) |
| 02:11 | 1 | 61-63 | ıt media -2 | 2 RENIHAM T frog throw 1 1 mode (10) |
| 02:11 | E DVAN C Out FC outside the point will us in our shot on the (7) | | | 3 BENHAM T free throw 1 - 1 made (19) |
| 01:47 | 5 RYAN C 2pt FG outside the paint, pull up jump shot made (7) | 63-63 | 0 | 4 POVD D Oot FC in the point leaves and to (0) |
| 01:31 | OMEDITATION FOR THE CONTRACT OF THE CONTRACT O | 63-65 | -2 | 4 BOYD D 2pt FG in the paint, layup made (9) |
| 01:07 | 3 WERTZ T 2pt FG in the paint, driving layup missed | | | |
| 01:04 | | | | 2 PRUITT W defensive rebound (4) |
| 00:37 | | | | 3 BENHAM T 2pt FG outside the paint, jump shot missed |
| 00:34 | 14 LASZEWSKI N defensive rebound (9) | | | |





Official Basketball Play by Play - Second Half

Lipscomb at Notre Dame

11/18/22 Purcell Pavilion at the Joyce Center, Notre Dame 2022-23 Men's Basketball

Game Time: 7:00 PM Game Duration: 1:42 Attendance: 6,552

Officials: Rogers Ayers, Bill Covington Jr, Matt Potter

| Game Time | ND | Score | Diff | LIP | | | | |
|-----------|---|-------------|------|---|--|--|--|--|
| 00:14 | 23 GOODWIN D 3pt FG , jump shot made (24) | 66-65 | 1 | | | | | |
| 00:14 | 5 RYAN C assist (4) | | | | | | | |
| 00:02 | | | | 4 BOYD D 2pt FG outside the paint, jump shot missed | | | | |
| 00:00 | | | | 32 SCHNER M offensive rebound (8) | | | | |
| | | END OF GAME | | | | | | |
| | ND 66-65 LIP | | | | | | | |





Official Basketball Box Score - Second Half

Lipscomb at Notre Dame

11/18/22 Purcell Pavilion at the Joyce Center, Notre Dame 2022-23 Men's Basketball

Officials: Rogers Ayers, Bill Covington Jr, Matt Potter

Lipscomb - 42

| | | | FG | 3P | FT | Re | bou | nds | Fo | uls | TP | 46 | то | СТ | Blo | cks | ., |
|------|-------------------|-------|-------|-----|-----|----|-----|-----|----|-----|----|----|----|----|-----|-----|-----|
| NO. | Name | Min | M-A | M-A | M-A | OR | DR | TOT | PF | FD | IP | AS | 10 | 31 | BS | ВА | +/- |
| 23 | Ahsan Asadullah C | 10:12 | 3-3 | 0-0 | 0-0 | 0 | 0 | 0 | 3 | 0 | 6 | 1 | 2 | 0 | 0 | 0 | 2 |
| 2 | Will Pruitt G | 18:05 | 1-1 | 0-0 | 0-0 | 0 | 1 | 1 | 2 | 1 | 2 | 2 | 0 | 0 | 0 | 0 | 7 |
| 3 | Trae Benham G | 17:27 | 2-4 | 2-3 | 1-1 | 0 | 3 | 3 | 1 | 1 | 7 | 1 | 2 | 1 | 0 | 0 | 9 |
| 4 | Derrin Boyd G | 20:00 | 4-6 | 1-1 | 0-0 | 0 | 1 | 1 | 0 | 1 | 9 | 2 | 0 | 0 | 0 | 0 | 5 |
| 32 | Matthew Schner G | 15:33 | 2-3 | 0-0 | 0-0 | 1 | 4 | 5 | 1 | 0 | 4 | 1 | 0 | 0 | 1 | 0 | 1 |
| 14 | Tommy Murr | 00:00 | 0-0 | 0-0 | 0-0 | 0 | 0 | 0 | 0 | 0 | 0 | 0 | 0 | 0 | 0 | 0 | 0 |
| 41 | Jacob Ognacevic | 15:21 | 7-8 | 0-0 | 0-0 | 0 | 2 | 2 | 0 | 1 | 14 | 1 | 1 | 1 | 0 | 0 | 7 |
| 0 | A.J. McGinnis | 03:22 | 0-0 | 0-0 | 0-0 | 0 | 0 | 0 | 0 | 0 | 0 | 0 | 0 | 0 | 0 | 0 | -6 |
| Tean | n | | | | | 0 | 0 | 0 | | | 0 | | 0 | | | | |
| Tota | ls | | 19-25 | 3-4 | 1-1 | 1 | 11 | 12 | 7 | 4 | 42 | 8 | 5 | 2 | 1 | 0 | 5 |

| Shooting By Period | | | | | | | | | | |
|--------------------|------|-------|--------|--|--|--|--|--|--|--|
| 2 nd | FG% | 19-25 | 76.0% | | | | | | | |
| | 3PT% | 3-4 | 75.0% | | | | | | | |
| | FT% | 1-1 | 100% | | | | | | | |
| GM | FG% | 19-25 | 76.0% | | | | | | | |
| | 3PT% | 3-4 | 75.0% | | | | | | | |
| | FT% | 1-1 | 100.0% | | | | | | | |

Game Time: 7:00 PM

Game Duration: 1:42

Attendance: 6,552

Dead Ball Rebounds: 0, 0

Technical Fouls::NONE

Notre Dame - 37

| | | | FG | 3P | FT | Re | bou | nds | Fo | uls | TP | 46 | то | СТ | Blo | cks | . / |
|------|------------------|-------|-------|------|-----|----|-----|-----|----|-----|-----|----|----|----|-----|-----|-----|
| NO. | Name | Min | M-A | M-A | M-A | OR | DR | TOT | PF | FD | IIP | AS | 10 | 31 | BS | ВА | +/- |
| 14 | Nate Laszewski F | 20:00 | 4-4 | 2-2 | 4-4 | 0 | 2 | 2 | 0 | 5 | 14 | 0 | 1 | 0 | 0 | 0 | -5 |
| 1 | JJ Starling G | 15:29 | 2-5 | 1-1 | 0-0 | 0 | 1 | 1 | 2 | 0 | 5 | 0 | 1 | 0 | 0 | 1 | -3 |
| 3 | Trey Wertz G | 20:00 | 2-4 | 1-2 | 0-1 | 0 | 0 | 0 | 1 | 2 | 5 | 3 | 1 | 0 | 0 | 0 | -5 |
| 5 | Cormac Ryan G | 20:00 | 2-5 | 0-1 | 0-0 | 2 | 0 | 2 | 1 | 0 | 4 | 3 | 1 | 3 | 0 | 0 | -5 |
| 23 | Dane Goodwin G | 20:00 | 3-5 | 3-3 | 0-0 | 0 | 1 | 1 | 0 | 0 | 9 | 0 | 0 | 0 | 0 | 0 | -5 |
| 2 | Ven-Allen Lubin | 04:31 | 0-2 | 0-1 | 0-0 | 0 | 1 | 1 | 0 | 0 | 0 | 0 | 1 | 0 | 0 | 0 | -2 |
| Tear | n | | • | • | | 0 | 0 | 0 | | | 0 | | 0 | | | | |
| Tota | ls | | 13-25 | 7-10 | 4-5 | 2 | 5 | 7 | 4 | 7 | 37 | 6 | 5 | 3 | 0 | 1 | -5 |

| Shoot | Shooting By Period | | | | | | | | | | |
|---------------------|--------------------|-------|--|--|--|--|--|--|--|--|--|
| 2 nd FG% | 13-25 | 52.0% | | | | | | | | | |
| 3PT% | 7-10 | 70.0% | | | | | | | | | |
| FT% | 4-5 | 80% | | | | | | | | | |
| GM FG% | 13-25 | 52.0% | | | | | | | | | |
| 3PT% | 7-10 | 70.0% | | | | | | | | | |
| FT% | 4-5 | 80.0% | | | | | | | | | |

Dead Ball Rebounds: 0, 0

Technical Fouls::NONE

| | LIP | ND |
|------------------|--------------------------|----------------------------|
| Biggest lead | 2 (2 nd 2:11) | 10 (2 nd 12:49) |
| Best Scoring Run | 8(2 nd 2:11) | 6(2 nd 15:21) |
| Lead Changes | | 2 |
| Times Tied | | 1 |
| Time with Lead | 01:41 | 17:51 |

| Points from | LIP | ND | | |
|---------------|-----|----|--|--|
| Turnovers | 2 | 8 | | |
| Paint | 30 | 10 | | |
| Second Chance | 0 | 3 | | |
| Fast Breaks | 0 | 0 | | |
| Bench | 14 | 0 | | |

| Period by Period Scoring | | | | | | | | | |
|--------------------------|-------------|----|----|--|--|--|--|--|--|
| | 1st 2nd TOT | | | | | | | | |
| LIP | 23 | 42 | 65 | | | | | | |
| ND | 29 | 37 | 66 | | | | | | |





Official Basketball Shot Areas - Final

Lipscomb at Notre Dame

11/18/22 Purcell Pavilion at the Joyce Center, Notre Dame 2022-23 Men's Basketball

Officials: Rogers Ayers, Bill Covington Jr, Matt Potter

Game Time: 7:00 PM

Game Duration: 1:42

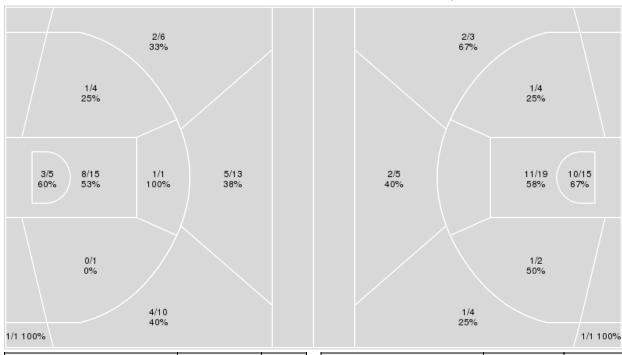
Attendance: 6,552

{ Players => $1, 2, 3, 4, 5, 10, 12, 13, 14, 20, 23, 24, 25; }$ FG Types => All; Results => All;

 $\{ Players => 0, 1, 2, 3, 4, 11, 12, 13, 14, 15, 21, 23, 24, 32, 35, 41; \} FG Types => All; Results => All;$

Notre Dame

Lipscomb



| Notre Dame | M/A | % |
|-------------|-------|----|
| Field Goals | 25/56 | 45 |
| 2 Points | 13/26 | 50 |
| 3 Points | 12/30 | 40 |
| Free Throws | 4/5 | 80 |

| Lipscomb | M/A | % |
|-------------|-------|-----|
| Field Goals | 29/53 | 55 |
| 2 Points | 23/40 | 57 |
| 3 Points | 6/13 | 46 |
| Free Throws | 1/1 | 100 |





Official Basketball Player Plus/Minus Summary - Final

Lipscomb at Notre Dame

11/18/22 Purcell Pavilion at the Joyce Center, Notre Dame 2022-23 Men's Basketball

Game Time: 7:00 PM Game Duration: 1:42 Attendance: 6,552

Officials: Rogers Ayers, Bill Covington Jr, Matt Potter

Lipscomb

| No | Name | Mi | ns | Sc | ore | Point | s Diff | Points | per Min | Ass | sists | Reb | ounds | Ste | als | Turn | overs |
|----|-----------------|-------|-------|---------|---------|-------|--------|--------|---------|-----|-------|-----|-------|-----|-----|------|-------|
| NO | Name | On | Off | On | Off | On | Off | On | Off | On | Off | On | Off | On | Off | On | Off |
| 0 | A.J. McGinnis | 12:44 | 27:16 | 17 - 27 | 48 - 39 | -10 | 9 | 1.34 | 1.76 | 3 | 10 | 10 | 22 | 0 | 3 | 3 | 7 |
| 2 | Will Pruitt | 30:41 | 09:19 | 54 - 51 | 11 - 15 | 3 | -4 | 1.76 | 1.18 | 10 | 3 | 22 | 10 | 3 | 0 | 9 | 1 |
| 3 | Trae Benham | 32:25 | 07:35 | 52 - 51 | 13 - 15 | 1 | -2 | 1.60 | 1.71 | 10 | 3 | 27 | 5 | 3 | 0 | 9 | 1 |
| 4 | Derrin Boyd | 34:12 | 05:48 | 60 - 64 | 5 - 2 | -4 | 3 | 1.75 | 0.86 | 11 | 2 | 24 | 8 | 3 | 0 | 8 | 2 |
| 11 | Quincy Clark | 02:06 | 37:54 | 0 - 3 | 65 - 63 | -3 | 2 | 0.00 | 1.72 | 0 | 13 | 2 | 30 | 0 | 3 | 1 | 9 |
| 14 | Tommy Murr | 03:54 | 36:06 | 5 - 0 | 60 - 66 | 5 | -6 | 1.28 | 1.66 | 2 | 11 | 6 | 26 | 0 | 3 | 0 | 10 |
| 23 | Ahsan Asadullah | 25:19 | 14:41 | 42 - 40 | 23 - 26 | 2 | -3 | 1.66 | 1.57 | 9 | 4 | 19 | 13 | 3 | 0 | 5 | 5 |
| 32 | Matthew Schner | 28:51 | 11:09 | 51 - 46 | 14 - 20 | 5 | -6 | 1.77 | 1.26 | 11 | 2 | 24 | 8 | 1 | 2 | 6 | 4 |
| 35 | Grant Asman | 02:59 | 37:01 | 0 - 4 | 65 - 62 | -4 | 3 | 0.00 | 1.76 | 0 | 13 | 4 | 28 | 0 | 3 | 2 | 8 |
| 41 | Jacob Ognacevic | 26:49 | 13:11 | 44 - 44 | 21 - 22 | 0 | -1 | 1.64 | 1.59 | 9 | 4 | 22 | 10 | 2 | 1 | 7 | 3 |

Notre Dame

| No | Namo | Name Mins | | Score Points | | ts Diff | Diff Points per Min | | Assists | | Rebounds | | Steals | | Turnovers | | |
|-----|-----------------|-----------|-------|--------------|---------|---------|---------------------|------|---------|----|----------|----|--------|----|-----------|----|-----|
| 140 | Name | On | Off | On | Off | On | Off | On | Off | On | Off | On | Off | On | Off | On | Off |
| 1 | JJ Starling | 30:07 | 09:53 | 49 - 55 | 17 - 10 | -6 | 7 | 1.63 | 1.72 | 7 | 4 | 19 | 5 | 2 | 3 | 3 | 4 |
| 2 | Ven-Allen Lubin | 13:07 | 26:53 | 24 - 14 | 42 - 51 | 10 | -9 | 1.83 | 1.56 | 4 | 7 | 7 | 17 | 3 | 2 | 4 | 3 |
| 3 | Trey Wertz | 38:56 | 01:04 | 66 - 65 | 0 - 0 | 1 | 0 | 1.70 | 0.00 | 11 | 0 | 23 | 1 | 5 | 0 | 7 | 0 |
| 5 | Cormac Ryan | 37:50 | 02:10 | 59 - 61 | 7 - 4 | -2 | 3 | 1.56 | 3.23 | 11 | 0 | 23 | 1 | 5 | 0 | 7 | 0 |
| 14 | Nate Laszewski | 40:00 | 00:00 | 66 - 65 | 0 - 0 | 1 | 0 | 1.65 | 0.00 | 11 | 0 | 24 | 0 | 5 | 0 | 7 | 0 |
| 23 | Dane Goodwin | 40:00 | 00:00 | 66 - 65 | 0 - 0 | 1 | 0 | 1.65 | 0.00 | 11 | 0 | 24 | 0 | 5 | 0 | 7 | 0 |



Lipscomb at Notre Dame

11/18/22 Purcell Pavilion at the Joyce Center, Notre Dame 2022-23 Men's Basketball

Game Duration: 1:42 Attendance: 6,552

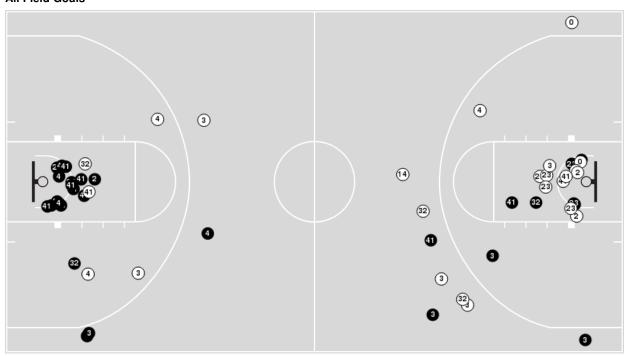
Game Time: 7:00 PM

Officials: Rogers Ayers, Bill Covington Jr, Matt Potter

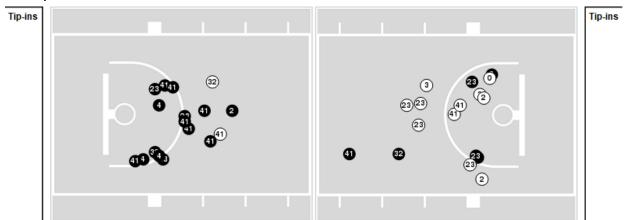
 $Players => 0, 1, 2, 3, 4, 11, 12, 13, 14, 15, 21, 23, 24, 32, 35, 41 FG \ Types => All Results => All Results$

Lipscomb

All Field Goals



Blow Up Chart



| M Made | N Missed | N - Player Number |
|--------|----------------|-------------------|
| Wide | (ii) Williaged | " Tayor Humber |

| | _ | _ |
|-------------|-------|-----|
| Lipscomb | M/A | % |
| Field Goals | 29/53 | 55 |
| 2 Points | 23/40 | 57 |
| 3 Points | 6/13 | 46 |
| Free Throws | 1/1 | 100 |

| Lipscomb | M/A | % |
|----------------------|--------------|----|
| Points in the Paint | 42 (21 / 34) | 62 |
| Fast Break Points | 0 (0/0) | 0 |
| Second Chance Points | 4 (2/3) | 67 |
| Effective FG% | 60 | |



Lipscomb at Notre Dame

11/18/22 Purcell Pavilion at the Joyce Center, Notre Dame 2022-23 Men's Basketball

Officials: Rogers Ayers, Bill Covington Jr, Matt Potter

Game Time: 7:00 PM

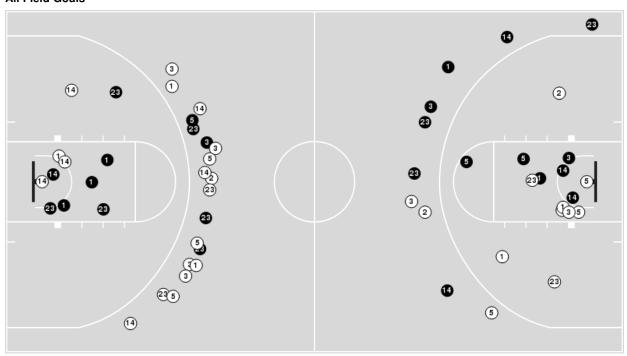
Game Duration: 1:42

Attendance: 6,552

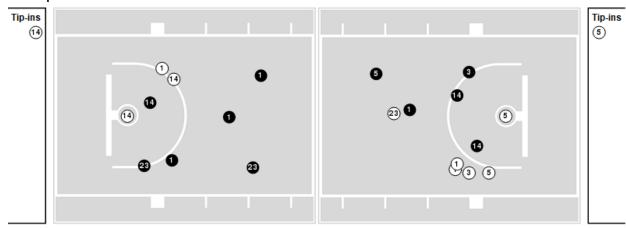
 $Players => 1, 2, 3, 4, 5, 10, 12, 13, 14, 20, 23, 24, 25 FG \ Types => All Results => All Resu$

Notre Dame

All Field Goals



Blow Up Chart



| Wade ("/ Wissed "- Lave Nullib | Made | (N) Missed | N - Player N | lumbei |
|--------------------------------|------|------------|--------------|--------|
|--------------------------------|------|------------|--------------|--------|

| Notre Dame | M/A | % |
|-------------|-------|----|
| Field Goals | 25/56 | 45 |
| 2 Points | 13/26 | 50 |
| 3 Points | 12/30 | 40 |
| Free Throws | 4/5 | 80 |

| Notre Dame | M/A | | | | |
|----------------------|--------------|----|--|--|--|
| Points in the Paint | 22 (11 / 20) | 55 | | | |
| Fast Break Points | 0 (0/0) | 0 | | | |
| Second Chance Points | 6 (2/5) | 40 | | | |
| Effective FG% | 55 | | | | |





Official Basketball Rotations Summary - Final

Lipscomb at Notre Dame

11/18/22 Purcell Pavilion at the Joyce Center, Notre Dame 2022-23 Men's Basketball

Game Time: 7:00 PM Game Duration: 1:42 Attendance: 6,552

Officials: Rogers Ayers, Bill Covington Jr, Matt Potter

Lipscomb

| Lineup | Quarter On | Time On | Quarter Off | Time Off | Time on Court | Score | Score Diff | Reb | Stl | Tov | Ass | PPP |
|---|---------------|------------|----------------|-------------|------------------|-------|---------------|-----|-----|-----|-----|--------|
| 2- Pruitt W/ 3- Benham T/ 4- Boyd D/ 23- Asadullah A/ 32- Schner M/ | 1 | 20:00 | 1 | 14:27 | 05:33 | 12-7 | 5 | 5 | 1 | 0 | 3 | 1.3333 |
| 0- McGinnis A/ 2- Pruitt W/ 3- Benham T/ 32- Schner M/ 41- Ognacevic J/ | 1 | 14:27 | 1 | 12:33 | 01:54 | 0-2 | -2 | 2 | 0 | 2 | 0 | 0.0000 |
| 0- McGinnis A/ 3- Benham T/ 4- Boyd D/ 23- Asadullah A/ 41- Ognacevic J/ | 1 | 12:33 | 1 | 10:07 | 02:26 | 2-6 | -4 | 3 | 0 | 0 | 0 | 1.0000 |
| 0- McGinnis A/ 2- Pruitt W/ 4- Boyd D/ 23- Asadullah A/ 41- Ognacevic J/ | 1 | 10:07 | 1 | 07:57 | 02:10 | 4-7 | -3 | 0 | 0 | 0 | 0 | 1.3333 |
| 2- Pruitt W/ 3- Benham T/ 4- Boyd D/ 32- Schner M/ 35- Asman G/ | 1 | 07:57 | 1 | 04:58 | 02:59 | 0-4 | -4 | 4 | 0 | 2 | 0 | 0.0000 |
| 3- Benham T/4- Boyd D/11- Clark Q/23- Asadullah A/41- Ognacevic J/ | 1 | 04:58 | 1 | 03:54 | 01:04 | 0-3 | -3 | 0 | 0 | 1 | 0 | 0.0000 |
| 3- Benham T/11- Clark Q/14- Murr T/23- Asadullah A/41- Ognacevic J/ | 1 | 03:54 | 1 | 02:52 | 01:02 | 0-0 | 0 | 2 | 0 | 0 | 0 | 0.0000 |
| 0- McGinnis A/ 14- Murr T/ 23- Asadullah A/ 32- Schner M/ 41- Ognacevic J/ | 1 | 02:52 | 2 | 20:00 | 02:52 | 5-0 | 5 | 4 | 0 | 0 | 2 | 1.2500 |
| 2- Pruitt W/ 3- Benham T/ 4- Boyd D/ 23- Asadullah A/ 32- Schner M/ | 2 | 20:00 | 2 | 15:21 | 04:39 | 9-11 | -2 | 1 | 0 | 1 | 1 | 1.2857 |
| 2- Pruitt W/3- Benham T/4- Boyd D/23- Asadullah A/41- Ognacevic J/ | 2 | 15:21 | 2 | 10:54 | 04:27 | 8-4 | 4 | 3 | 2 | 3 | 2 | 1.0000 |
| 0- McGinnis A/ 2- Pruitt W/ 4- Boyd D/ 32- Schner M/ 41- Ognacevic J/ | 2 | 10:54 | 2 | 09:27 | 01:27 | 2-6 | -4 | 0 | 0 | 1 | 0 | 1.0000 |
| 0- McGinnis A/ 4- Boyd D/ 23- Asadullah A/ 32- Schner M/ 41- Ognacevic J/ | 2 | 09:27 | 2 | 08:21 | 01:06 | 2-2 | 0 | 1 | 0 | 0 | 1 | 2.0000 |
| 0- McGinnis A/ 3- Benham T/ 4- Boyd D/ 32- Schner M/ 41- Ognacevic J/ | 2 | 08:21 | 2 | 07:32 | 00:49 | 2-4 | -2 | 0 | 0 | 0 | 0 | 2.0000 |
| 2- Pruitt W/ 3- Benham T/ 4- Boyd D/ 32- Schner M/ 41- Ognacevic J/ | 2 | 07:32 | 2 | 00:00 | 07:32 | 19-10 | 9 | 7 | 0 | 0 | 4 | 1.8199 |





Official Basketball Rotations Summary - Final

Lipscomb at Notre Dame

11/18/22 Purcell Pavilion at the Joyce Center, Notre Dame 2022-23 Men's Basketball

Game Time: 7:00 PM Game Duration: 1:42 Attendance: 6,552

Officials: Rogers Ayers, Bill Covington Jr, Matt Potter

Notre Dame

| Lineup | Quarter On | Time On | Quarter Off | Time Off | Time on Court | Score | Score Diff | Reb | StI | Tov | Ass | PPP |
|--|------------|---------|-------------|----------|---------------|-------|------------|-----|-----|-----|-----|--------|
| 1- Starling J/3- Wertz T/5- Ryan C/14- Laszewski N/23- Goodwin D/ | 1 | 20:00 | 1 | 14:27 | 05:33 | 7-12 | -5 | 4 | 0 | 1 | 2 | 0.7778 |
| 1- Starling J/ 2- Lubin V/ 5- Ryan C/ 14- Laszewski N/ 23- Goodwin D/ | 1 | 14:27 | 1 | 13:23 | 01:04 | 0-0 | 0 | 1 | 0 | 0 | 0 | 0.0000 |
| 2- Lubin V/3- Wertz T/5- Ryan C/14- Laszewski N/23- Goodwin D/ | 1 | 13:23 | 1 | 10:07 | 03:16 | 8-2 | 6 | 2 | 0 | 0 | 2 | 2.0000 |
| 1- Starling J/ 2- Lubin V/ 3- Wertz T/ 14- Laszewski N/ 23- Goodwin D/ | 1 | 10:07 | 1 | 07:57 | 02:10 | 7-4 | 3 | 1 | 0 | 0 | 0 | 2.3333 |
| 1- Starling J/ 3- Wertz T/ 5- Ryan C/ 14- Laszewski N/ 23- Goodwin D/ | 1 | 07:57 | 1 | 04:58 | 02:59 | 4-0 | 4 | 4 | 2 | 0 | 0 | 0.8000 |
| 2- Lubin V/3- Wertz T/5- Ryan C/14- Laszewski N/23- Goodwin D/ | 1 | 04:58 | 1 | 02:52 | 02:06 | 3-0 | 3 | 2 | 0 | 1 | 1 | 1.0000 |
| 1- Starling J/ 3- Wertz T/ 5- Ryan C/ 14- Laszewski N/ 23- Goodwin D/ | 1 | 02:52 | 2 | 15:25 | 07:27 | 9-14 | -5 | 5 | 0 | 1 | 1 | 0.9000 |
| 2- Lubin V/3- Wertz T/5- Ryan C/14- Laszewski N/23- Goodwin D/ | 2 | 15:25 | 2 | 10:54 | 04:31 | 6-8 | -2 | 1 | 3 | 3 | 1 | 0.7212 |
| 1- Starling J/ 3- Wertz T/ 5- Ryan C/ 14- Laszewski N/ 23- Goodwin D/ | 2 | 10:54 | 2 | 00:00 | 10:54 | 22-25 | -3 | 4 | 0 | 1 | 4 | 1.3854 |





Official Basketball Line Up Analysis - Final

Lipscomb at Notre Dame

11/18/22 Purcell Pavilion at the Joyce Center, Notre Dame 2022-23 Men's Basketball

Game Time: 7:00 PM Game Duration: 1:42 Attendance: 6,552

Officials: Rogers Ayers, Bill Covington Jr, Matt Potter

Lipscomb

| Lineup | Time | Score | Score Diff | Pts/Min | Reb | StI | Tov | Ass | PPP |
|--|-------|-------|------------|---------|-----|-----|-----|-----|--------|
| 2- Pruitt W/ 3- Benham T/ 4- Boyd D/ 23- Asadullah A/ 32- Schner M/ | 10:12 | 21-18 | 3 | 2.0588 | 6 | 1 | 1 | 4 | 1.3125 |
| 2- Pruitt W/ 3- Benham T/ 4- Boyd D/ 32- Schner M/ 41- Ognacevic J/ | 07:32 | 19-10 | 9 | 2.5221 | 7 | 0 | 0 | 4 | 1.8199 |
| 2- Pruitt W/ 3- Benham T/ 4- Boyd D/ 23- Asadullah A/ 41- Ognacevic J/ | 04:27 | 8-4 | 4 | 1.7978 | 3 | 2 | 3 | 2 | 1.0000 |
| 2- Pruitt W/ 3- Benham T/ 4- Boyd D/ 32- Schner M/ 35- Asman G/ | 02:59 | 0-4 | -4 | 0.0000 | 4 | 0 | 2 | 0 | 0.0000 |
| 0- McGinnis A/ 14- Murr T/ 23- Asadullah A/ 32- Schner M/ 41- Ognacevic J/ | 02:52 | 5-0 | 5 | 1.7442 | 4 | 0 | 0 | 2 | 1.2500 |
| 0- McGinnis A/ 3- Benham T/ 4- Boyd D/ 23- Asadullah A/ 41- Ognacevic J/ | 02:26 | 2-6 | -4 | 0.8219 | 3 | 0 | 0 | 0 | 1.0000 |
| 0- McGinnis A/ 2- Pruitt W/ 4- Boyd D/ 23- Asadullah A/ 41- Ognacevic J/ | 02:10 | 4-7 | -3 | 1.8462 | 0 | 0 | 0 | 0 | 1.3333 |
| 0- McGinnis A/2- Pruitt W/3- Benham T/32- Schner M/41- Ognacevic J/ | 01:54 | 0-2 | -2 | 0.0000 | 2 | 0 | 2 | 0 | 0.0000 |
| 0- McGinnis A/ 2- Pruitt W/ 4- Boyd D/ 32- Schner M/ 41- Ognacevic J/ | 01:27 | 2-6 | -4 | 1.3793 | 0 | 0 | 1 | 0 | 1.0000 |
| 0- McGinnis A/ 4- Boyd D/ 23- Asadullah A/ 32- Schner M/ 41- Ognacevic J/ | 01:06 | 2-2 | 0 | 1.8182 | 1 | 0 | 0 | 1 | 2.0000 |
| 3- Benham T/4- Boyd D/11- Clark Q/23- Asadullah A/41- Ognacevic J/ | 01:04 | 0-3 | -3 | 0.0000 | 0 | 0 | 1 | 0 | 0.0000 |
| 3- Benham T/11- Clark Q/14- Murr T/23- Asadullah A/41- Ognacevic J/ | 01:02 | 0-0 | 0 | 0.0000 | 2 | 0 | 0 | 0 | 0.0000 |
| 0- McGinnis A/ 3- Benham T/ 4- Boyd D/ 32- Schner M/ 41- Ognacevic J/ | 00:49 | 2-4 | -2 | 2.4490 | 0 | 0 | 0 | 0 | 2.0000 |





Official Basketball Line Up Analysis - Final

Lipscomb at Notre Dame

11/18/22 Purcell Pavilion at the Joyce Center, Notre Dame 2022-23 Men's Basketball

Game Time: 7:00 PM Game Duration: 1:42 Attendance: 6,552

Officials: Rogers Ayers, Bill Covington Jr, Matt Potter

Notre Dame

| Lineup | Time | Score | Score Diff | Pts/Min | Reb | Stl | Tov | Ass | PPP |
|--|-------|-------|------------|---------|-----|-----|-----|-----|--------|
| 1- Starling J/3- Wertz T/5- Ryan C/14- Laszewski N/23- Goodwin D/ | 26:53 | 42-51 | -9 | 1.5623 | 17 | 2 | 3 | 7 | 1.0532 |
| 2- Lubin V/ 3- Wertz T/ 5- Ryan C/ 14- Laszewski N/ 23- Goodwin D/ | 09:53 | 17-10 | 7 | 1.7201 | 5 | 3 | 4 | 4 | 1.1097 |
| 1- Starling J/ 2- Lubin V/ 3- Wertz T/ 14- Laszewski N/ 23- Goodwin D/ | 02:10 | 7-4 | 3 | 3.2308 | 1 | 0 | 0 | 0 | 2.3333 |
| 1- Starling J/ 2- Lubin V/ 5- Ryan C/ 14- Laszewski N/ 23- Goodwin D/ | 01:04 | 0-0 | 0 | 0.0000 | 1 | 0 | 0 | 0 | 0.0000 |

