

# 2009-10 ND Women's Basketball: Game 20

#3/3 Notre Dame Fighting Irish (18-1 / 5-1 BIG EAST) vs. Syracuse Orange (16-4 / 3-4 BIG EAST)

◆DATE: ◆TIME: ◆AT:	January 30, 2010 1:00 p.m. ET Syracuse, N.Y. Carrier Dome (33,633)	♦RADIO: ♦LIVE STATS:	Pulse FM (96.9/92.1) UND.com Bob Nagle, p-b-p suathletics.com
◆SERIES:	ND leads 22-2	<ul> <li>◆TEXT ALERT:</li> <li>◆TWITTER:</li> <li>◆TICKETS:</li> </ul>	UND.com
◆1ST MTG:	ND 81-64 (1/16/88)		@ndwbbsid
◆LAST MTG:	ND 90-79 (2/24/09)		(888) 366-3849

## **Storylines**

- Four of the past five series games with Syracuse have been decided by 13 points or fewer, with three of those coming at SU.
- The Irish are 46-4 (.920) all-time against New York schools, including a 17-3 (.850) record on the road.

or the third time in less than a week, No. 3 Notre Dame will face one of the BIG EAST's rising standout clubs, as the Irish head to central New York Saturday for a 1 p.m. (ET) matinee against Syracuse at the Carrier Dome. It's also the front end of a weekend road doubleheader for Notre Dame, the fourth time this season it will play twice in a 48-hour span.

The Irish (18-1, 5-1) come into Saturday's game following a near wire-to-wire 84-59 win over Providence on Wednesday night at Purcell Pavilion. Notre Dame used a 13-2 run midway through the first half to build a double-digit lead and the Friars never got closer than 12 points after halftime.

Five Irish players scored in double figures in the victory, led by fifth-year senior guard Lindsay Schrader, who nearly posted her third consecutive double-double with team highs of 14 points and nine rebounds.

### **Rankings**

- Notre Dame is No. 3 in the latest Associated Press and ESPN/USA Today polls.
- Syracuse is receiving votes in the latest Associated Press and ESPN/USA Today polls.

# Web Sites

- ♦ Notre Dame:
- ♦ Syracuse:

# ♦ BIG EAST:

## Setting The Standard

Under the guidance of 23rd-year head coach Muffet McGraw, Notre Dame has evolved into one of the country's leading women's basketball powers. The Irish have appeared in 16 NCAA Tournaments (including a current streak of 14 in a row) and advanced to the NCAA Sweet 16 seven times in the past 12 years. Notre Dame also has reached the NCAA Women's Final Four twice, winning college basketball's ultimate prize with the 2001 national championship.

In its history, Notre Dame has developed nine All-Americans, 10 WNBA players (including seven draft picks in the past nine years) and four USA Basketball veterans (eight medals won). Now in their 33rd season in 2008-09, the Irish own an all-time record of 678-297 (.695).

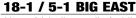
### Notre Dame Head Coach Muffet McGraw Saint Joseph's '77

- 23rd season at Notre Dame
- 514-198 (.722) at Notre Dame.
- 602-239 (.716) in 28th season overall.
- ♦ 2001 consensus National Coach of the Year
- Four-time Naismith Coach of the Year finalist
- ◆ Four-time conference Coach of the Year
- BIG EAST (2001)
- Midwestern Collegiate/Horizon League (1991)
  - North Star (1988)
  - East Coast (@ Lehigh 1983)
- 2009 WBCA Carol Eckman Award recipient

# Notre Dame's Probable Starting Lineup (C = captain)

No	Name	Pos	Ht	Yr	PPG	RPG	Other	Notes
32	Becca Bruszewski	F	6-1	Jr.	9.1	4.0	1.7 apg	<ul> <li>Back in double figures vs. PC (10 pts)</li> </ul>
_4	Skylar Diggins	G	5-9	Fr.	13.3	3.9	2.6 apg	• 3-time BIG EAST Freshman of the Week
20	Ashley Barlow (C)	G	5-9	Sr.	11.6	5.6	2.4 spg	<ul> <li>1.91 A/TO ratio in BIG EAST games</li> </ul>
23	Melissa Lechlitner (C)	G	5-7	Sr.	8.1	1.7	3.2 apg	Game-high 5 assists vs. Providence
<u>24</u>	Lindsay Schrader (C)	G	6-0	Sr.	11.6	7.9	1.7 apg	<ul> <li>Just added to Wade Trophy Watch List</li> </ul>
Off	the Bench For the I	rish						
_1	Erica Solomon	F	6-2	So.	3.4	1.3	0.9 apg	<ul> <li>9th school history for career bpg (1.07)</li> </ul>
12	Fraderica Miller	G	5-10	So.	2.4	2.2	1.2 spg	<ul> <li>Defensive stopper (1 steal per 7.3 min)</li> </ul>
14	Devereaux Peters	F	6-2	Jr.	5.4	5.1	1.2 spg	<ul> <li>Season-high 12 pts/8 rebs at Connecticut</li> </ul>
15	Kaila Turner	G	5-8	Fr.	2.4	1.1	0.9 apg	<ul> <li>Career-high 4 rebounds vs. Villanova</li> </ul>
21	Natalie Novosel	G	5-11	So.	6.5	2.7	1.8 apg	<ul> <li>Tied season high with 12 pts vs. PC</li> </ul>
22	Brittany Mallory	G	5-10	Jr.	8.2	3.1	2.4 apg	<ul> <li>1 of 4 ND players with 30+ steals</li> </ul>
44	Alena Christiansen	G	5-7	Sr.	1.2	0.7	0.5 spg	<ul> <li>Walk-on with career-high 5 pts vs. Charlotte</li> </ul>
52	Erica Williamson	С	6-4	Sr.	3.9	2.4	0.8 bpg	<ul> <li>Helped spark PC win with 8 pts (3-4 FG)</li> </ul>
Pronu	nciations: Bruszewski (broo-SHI	EFF-ske	e); Frade	erica (fru	ıh-DARE-ι	uh-kuh); K	aila (KAY-luh);	Lechlitner (LECK-light-ner); Novosel (KNOW-vuh-sell)





N3         (4) Indianapolis (exhibition)         W, 97-53           N15         (4/7) Arkansas-Pine Bluff         W, 102-57           N19         (5/6) @ Michigan State (21/21) <sup>BTN</sup> W, 68-67           N22         (5/6) Iona         W, 80-45           N26         (5/6) vs. San Diego St. (23/24) <sup>1-FCS B</sup> W, 84-79           N27         (5/6) vs. South Carolina <sup>1-FCS B</sup> W, 84-79           N27         (5/6) vs. Oklahoma (20/17) <sup>1-FCS B</sup> W, 81-71           D2         (5/6) Eastern Michigan         W, 69-59           D8         (3/4) IPFW         W, 96-60           D12         (3/4) Valparaiso         W, 88-47           D20         (4/4) Charlotte         W, 90-31           D29         (3/3) @ Central Florida <sup>CBS C</sup> W, 85-52           D31         (3/3) Vanderbilt (18/16) <sup>CBS C</sup> W, 74-69           J4         (3/3) @ Connecticut (1/1) <sup>ESPNU</sup> W, 81-64           J12         (3/3) • Villanova <sup>BETV</sup> W, 81-64           J13         (4/5) • @ Louisville <sup>CBS C</sup> W, 74-66           J27         (3/3) • Providence         W, 84-59           J30         •@ Syracuse         1:00 ET           F1         •@ Rutgers <sup>ESPN2</sup> 7:30 ET			
N19         (5/6) @ Michigan State (21/21) <sup>BTN</sup> W, 68-67           N22         (5/6) Iona         W, 80-45           N26         (5/6) vs. San Diego St. (23/24) <sup>1-FCS B</sup> W, 84-79           N27         (5/6) vs. South Carolina <sup>1-FCS B</sup> W, 84-79           N27         (5/6) vs. Oklahoma (20/17) <sup>1-FCS B</sup> W, 81-71           D2         (5/6) Eastern Michigan         W, 69-59           D8         (3/4) IPFW         W, 96-60           D12         (3/4) Valparaiso         W, 88-47           D20         (4/4) Charlotte         W, 90-31           D29         (3/3) @ Central Florida <sup>CBS C</sup> W, 85-52           D31         (3/3) Vanderbilt (18/16) <sup>CBS C</sup> W, 74-69           J4         (3/3) @ Connecticut (1/1) <sup>ESPNU</sup> W, 81-64           J12         (3/3) • Outonecticut (1/1) <sup>ESPNU</sup> W, 74-69           J24         (4/5) • @ Louisville <sup>CBS C</sup> W, 78-60           J27         (3/3) • Providence         W, 84-59           J30         @ Syracuse         1:00 ET           F1         @ Rutgers <sup>ESPN2</sup> 7:30 ET           F2         @ Cincinnati         7:00 ET           F1         @ Georgetown         3:00 ET	N3	(4) Indianapolis (exhibition)	W, 97-53
N22         (5/6) Iona         W, 80-45           N26         (5/6) vs. San Diego St. (23/24) <sup>1-FCS B</sup> W, 84-79           N27         (5/6) vs. South Carolina <sup>1-FCS B</sup> W, 78-55           N28         (5/6) vs. Oklahoma (20/17) <sup>1-FCS B</sup> W, 81-71           D2         (5/6) Eastern Michigan         W, 69-59           D8         (3/4) IPFW         W, 96-60           D12         (3/4) Valparaiso         W, 88-47           D20         (4/4) Charlotte         W, 90-31           D29         (3/3) @ Central Florida <sup>CBS C</sup> W, 85-52           D31         (3/3) Vanderbilt (18/16) <sup>CBS C</sup> W, 74-69           J4         (3/3) @ Durdue <sup>ESPM2</sup> W, 79-75           J9         (3/3) • Outonecticut (1/1) <sup>ESPN1</sup> L, 46-70           J19         (4/5) • @ Louisville <sup>CBS C</sup> W, 74-66           J27         (3/3) • Providence         W, 84-59           J30         •@ Syracuse         1:00 ET           F1         •@ Rutgers <sup>ESPN2</sup> 7:30 ET           F2         @ Cincinnati         7:00 ET           F1         •@ Georgetown         3:00 ET           F2         @ Georgetown         3:00 ET           F2         @ Georgetown </td <td>N15</td> <td>(4/7) Arkansas-Pine Bluff</td> <td>W, 102-57</td>	N15	(4/7) Arkansas-Pine Bluff	W, 102-57
N26         (5/6) vs. San Diego St. (23/24) <sup>1-FCS B</sup> W, 84-79           N27         (5/6) vs. South Carolina <sup>1-FCS B</sup> W, 78-55           N28         (5/6) vs. Oklahoma (20/17) <sup>1-FCS B</sup> W, 81-71           D2         (5/6) Eastern Michigan         W, 69-59           D8         (3/4) IPFW         W, 96-60           D12         (3/4) Valparaiso         W, 88-47           D20         (4/4) Charlotte         W, 90-31           D29         (3/3) @ Central Florida <sup>CBS C</sup> W, 85-52           D31         (3/3) Vanderbilt (18/16) <sup>CBS C</sup> W, 74-69           J4         (3/3) @ Durdue <sup>ESPN2</sup> W, 79-75           J9         (3/3) • South Florida         W, 81-46           J12         (3/3) • South Florida         W, 81-64           J16         (3/3) • @ Connecticut (1/1) <sup>ESPN1</sup> L, 46-70           J19         (4/5) • @ Louisville <sup>CBS C</sup> W, 74-66           J24         (4/5) • West Virginia (16/11) <sup>ESPN1</sup> W, 74-66           J27         (3/3) • Providence         W, 84-59           J30         @ Syracuse         1:00 ET           F1         @ Rutgers <sup>ESPN2</sup> 7:30 ET           F2         @ Cincinnati         7:00 ET	N19	(5/6) @ Michigan State (21/21)BTN	W, 68-67
N27         (5/6) vs. South Carolina <sup>1-FCS B</sup> W, 78-55           N28         (5/6) vs. Oklahoma (20/17) <sup>1-FCS B</sup> W, 81-71           D2         (5/6) Eastern Michigan         W, 69-59           D8         (3/4) IPFW         W, 96-60           D12         (3/4) Valparaiso         W, 88-47           D20         (4/4) Charlotte         W, 90-31           D29         (3/3) @ Central Florida <sup>CBS C</sup> W, 85-52           D31         (3/3) Vanderbilt (18/16) <sup>CBS C</sup> W, 74-69           J4         (3/3) @ Connecticut (1/1) <sup>ESPN</sup> W, 81-46           J12         (3/3) • South Florida         W, 81-46           J12         (3/3) • South Florida         W, 81-64           J13         (3/3) • @ Connecticut (1/1) <sup>ESPN</sup> L, 46-70           J19         (4/5) • West Virginia (16/11) <sup>ESPNU</sup> W, 74-66           J24         (4/5) • West Virginia (16/11) <sup>ESPNU</sup> W, 74-66           J27         (3/3) • Providence         W, 84-59           J30         @ Syracuse         1:00 ET           F1         @ Rutgers <sup>ESPN2</sup> 7:30 ET           F6         Pittsburgh         2:00 ET           F9         @ Cincinnati         7:00 ET           F	N22	(5/6) Iona	W, 80-45
N27         (5/6) vs. South Carolina <sup>1-FCS B</sup> W, 78-55           N28         (5/6) vs. Oklahoma (20/17) <sup>1-FCS B</sup> W, 81-71           D2         (5/6) Eastern Michigan         W, 69-59           D8         (3/4) IPFW         W, 96-60           D12         (3/4) Valparaiso         W, 88-47           D20         (4/4) Charlotte         W, 90-31           D29         (3/3) @ Central Florida <sup>CBS C</sup> W, 85-52           D31         (3/3) Vanderbilt (18/16) <sup>CBS C</sup> W, 74-69           J4         (3/3) @ Connecticut (1/1) <sup>ESPN</sup> W, 81-46           J12         (3/3) • South Florida         W, 81-46           J12         (3/3) • South Florida         W, 81-64           J13         (3/3) • @ Connecticut (1/1) <sup>ESPN</sup> L, 46-70           J19         (4/5) • West Virginia (16/11) <sup>ESPNU</sup> W, 74-66           J24         (4/5) • West Virginia (16/11) <sup>ESPNU</sup> W, 74-66           J27         (3/3) • Providence         W, 84-59           J30         @ Syracuse         1:00 ET           F1         @ Rutgers <sup>ESPN2</sup> 7:30 ET           F6         Pittsburgh         2:00 ET           F9         @ Cincinnati         7:00 ET           F	N26	(5/6) vs. San Diego St. (23/24)1-FCS B	W, 84-79
D2         (5/6) Eastern Michigan         W, 69-59           D8         (3/4) IPFW         W, 96-60           D12         (3/4) Valparaiso         W, 88-47           D20         (4/4) Charlotte         W, 90-31           D29         (3/3) @ Central Florida <sup>CBS C</sup> W, 85-52           D31         (3/3) Vanderbilt (18/16) <sup>CBS C</sup> W, 74-69           J4         (3/3) • Villanova <sup>BETV</sup> W, 81-46           J12         (3/3) • South Florida         W, 81-64           J16         (3/3) • @ Connecticut (1/1) <sup>ESPN</sup> L, 46-70           J19         (4/5) • @ Louisville <sup>CBS C</sup> W, 74-66           J24         (4/5) • West Virginia (16/11) <sup>ESPNU</sup> W, 74-66           J27         (3/3) • Providence         W, 84-59           J30         •@ Syracuse         1:00 ET           F1         •@ Rutgers <sup>ESPN2</sup> 7:30 ET           F6         Pittsburgh         2:00 ET           F9         •@ Cincinnati         7:00 ET           F14         DePaul <sup>ESPN2</sup> 3:00 ET           F12         •@ Georgetown         3:00 ET           F23         Marquette         7:00 ET           F23         Marquette         7:00 ET	N27		W, 78-55
D2         (5/6) Eastern Michigan         W, 69-59           D8         (3/4) IPFW         W, 96-60           D12         (3/4) Valparaiso         W, 88-47           D20         (4/4) Charlotte         W, 90-31           D29         (3/3) @ Central Florida <sup>CBS C</sup> W, 85-52           D31         (3/3) Vanderbilt (18/16) <sup>CBS C</sup> W, 74-69           J4         (3/3) @ Purdue <sup>ESPN2</sup> W, 79-75           J9         (3/3) • Villanova <sup>BETV</sup> W, 81-46           J12         (3/3) • South Florida         W, 81-64           J16         (3/3) • @ Connecticut (1/1) <sup>ESPN</sup> L, 46-70           J19         (4/5) • @ Louisville <sup>CBS C</sup> W, 74-66           J24         (4/5) • West Virginia (16/11) <sup>ESPNU</sup> W, 74-66           J27         (3/3) • Providence         W, 84-59           J30         •@ Syracuse         1:00 ET           F1         •@ Rutgers <sup>ESPN2</sup> 7:30 ET           F6         Pittsburgh         2:00 ET           F9         •@ Cincinnati         7:00 ET           F14         DePaul <sup>ESPN2</sup> 7:00 ET           F20         •@ Georgetown         3:00 ET           F21         •@ Seton Hall         2:00 ET<	N28	(5/6) vs. Oklahoma (20/17)1-FCS B	W, 81-71
D12         (3/4) Valparaiso         W, 88-47           D20         (4/4) Charlotte         W, 90-31           D29         (3/3) @ Central Florida <sup>CBS C</sup> W, 85-52           D31         (3/3) Vanderbilt (18/16) <sup>CBS C</sup> W, 74-69           J4         (3/3) @ Purdue <sup>ESPN2</sup> W, 79-75           J9         (3/3) • Villanova <sup>BETV</sup> W, 81-46           J12         (3/3) • @ Connecticut (1/1) <sup>ESPN</sup> L, 46-70           J19         (4/5) • @ Louisville <sup>CBS C</sup> W, 78-60           J24         (4/5) • West Virginia (16/11) <sup>ESPNU</sup> W, 74-66           J27         (3/3) • Providence         W, 84-59           J30         • @ Syracuse         1:00 ET           F1         • @ Rutgers <sup>ESPN2</sup> 7:30 ET           F6         Pittsburgh         2:00 ET           F9         • @ Cincinnati         7:00 ET           F14         DePaul <sup>ESPN2</sup> 3:00 ET           F20         • @ Georgetown         3:00 ET           F21         • @ St. John's         7:00 ET           F23         • Marquette         7:00 ET           F23         • Marquette         7:00 ET           M5         BIG EAST 1st Round <sup>2</sup> - BENU         TBA	D2		W, 69-59
D20 $(4/4)$ Charlotte         W, 90-31           D29 $(3/3)$ @ Central Florida <sup>CBS C</sup> W, 85-52           D31 $(3/3)$ Wanderbilt $(18/16)^{CBS C}$ W, 74-69           J4 $(3/3)$ @ Purdue <sup>ESPN2</sup> W, 79-75           J9 $(3/3)$ Villanova <sup>BETV</sup> W, 81-46           J12 $(3/3)$ © Connecticut $(1/1)^{ESPN1}$ L, 46-70           J19 $(4/5)$ @ Louisville <sup>CBS C</sup> W, 74-66           J24 $(4/5)$ West Virginia $(16/11)^{ESPN1}$ W, 74-66           J27 $(3/3)$ Providence         W, 84-59           J30         @ Syracuse         1:00 ET           F1         @ Rutgers <sup>ESPN2</sup> 7:30 ET           F6         Pittsburgh         2:00 ET           F9         @ Cincinnati         7:00 ET           F14         DePaul <sup>ESPN2</sup> 3:00 ET           F12         @ Georgetown         3:00 ET           F23         Marquette         7:00 ET           F24         @ Seton Hall         2:00 ET           M5         BIG EAST 1st Round <sup>2</sup> -BETV         TBA           M6 </td <td>D8</td> <td>(3/4) IPFW</td> <td>W, 96-60</td>	D8	(3/4) IPFW	W, 96-60
D29         (3/3) @ Central Florida <sup>CBS C</sup> W, 85-52           D31         (3/3) Vanderbilt (18/16) <sup>CBS C</sup> W, 74-69           J4         (3/3) @ Purdue <sup>ESPN2</sup> W, 79-75           J9         (3/3) • Villanova <sup>BETV</sup> W, 81-46           J12         (3/3) • South Florida         W, 81-64           J16         (3/3) • @ Connecticut (1/1) <sup>ESPN</sup> L, 46-70           J19         (4/5) • @ Louisville <sup>CBS C</sup> W, 78-60           J24         (4/5) • West Virginia (16/11) <sup>ESPNU</sup> W, 74-66           J27         (3/3) • Providence         W, 84-59           J30         • @ Stracuse         1:00 ET           F1         • @ Rutgers <sup>ESPN2</sup> 7:30 ET           F6         Pittsburgh         2:00 ET           F14         DePaul <sup>ESPN2</sup> 3:00 ET           F14         DePaul <sup>ESPN2</sup> 3:00 ET           F12         • @ Georgetown         3:00 ET           F23         • Marquette         7:00 ET           F24         • @ Seton Hall         2:00 ET           M1         • Connecticut <sup>ESPN2</sup> 7:00 ET           M5         BIG EAST 1st Round <sup>2</sup> ESPNU         TBA           M6         BIG EAST Quarterfinal <sup>2-ESPNU</sup>	D12	(3/4) Valparaiso	W, 88-47
D29         (3/3) @ Central Florida <sup>CBS C</sup> W, 85-52           D31         (3/3) Vanderbilt (18/16) <sup>CBS C</sup> W, 74-69           J4         (3/3) @ Purdue <sup>ESPN2</sup> W, 79-75           J9         (3/3) • Villanova <sup>BETV</sup> W, 81-46           J12         (3/3) • South Florida         W, 81-64           J16         (3/3) • @ Connecticut (1/1) <sup>ESPN</sup> L, 46-70           J19         (4/5) • @ Louisville <sup>CBS C</sup> W, 78-60           J24         (4/5) • West Virginia (16/11) <sup>ESPNU</sup> W, 74-66           J27         (3/3) • Providence         W, 84-59           J30         • @ Stracuse         1:00 ET           F1         • @ Rutgers <sup>ESPN2</sup> 7:30 ET           F6         Pittsburgh         2:00 ET           F14         DePaul <sup>ESPN2</sup> 3:00 ET           F14         DePaul <sup>ESPN2</sup> 3:00 ET           F12         • @ Georgetown         3:00 ET           F23         • Marquette         7:00 ET           F24         • @ Seton Hall         2:00 ET           M1         • Connecticut <sup>ESPN2</sup> 7:00 ET           M5         BIG EAST 1st Round <sup>2</sup> ESPNU         TBA           M6         BIG EAST Quarterfinal <sup>2-ESPNU</sup>	D20	(4/4) Charlotte	W, 90-31
J4         (3/3) @ Purdue <sup>ESPN2</sup> W, 79-75           J9         (3/3) • Villanova <sup>BETV</sup> W, 81-46           J12         (3/3) • South Florida         W, 81-64           J16         (3/3) • @ Connecticut (1/1) <sup>ESPN</sup> L, 46-70           J19         (4/5) • @ Louisville <sup>CBS C</sup> W, 78-60           J24         (4/5) • West Virginia (16/11) <sup>ESPNU</sup> W, 74-66           J27         (3/3) • Providence         W, 84-59           J30         • @ Syracuse         1:00 ET           F1         • @ Rutgers <sup>ESPN2</sup> 7:30 ET           F6         • Pittsburgh         2:00 ET           F14         • DePaul <sup>ESPN2</sup> 3:00 ET           F15         • @ Cincinnati         7:00 ET           F20         • @ Georgetown         3:00 ET           F21         • @ Georgetown         3:00 ET           F23         • Marquette         7:00 ET           F24         • @ Seton Hall         2:00 ET           M1         • Connecticut <sup>ESPN2</sup> 7:00 ET           M25         • Marquette         7:00 ET           M26         BIG EAST 1st Round <sup>2</sup> -ESPNU         TBA           M4         BIG EAST Semifinal <sup>2-ESPNU</sup> TBA	D29	(3/3) @ Central Florida <sup>CBS C</sup>	
J4         (3/3) @ Purdue <sup>ESPN2</sup> W, 79-75           J9         (3/3) • Villanova <sup>BETV</sup> W, 81-46           J12         (3/3) • South Florida         W, 81-64           J16         (3/3) • @ Connecticut (1/1) <sup>ESPN</sup> L, 46-70           J19         (4/5) • @ Louisville <sup>CBS C</sup> W, 78-60           J24         (4/5) • West Virginia (16/11) <sup>ESPNU</sup> W, 74-66           J27         (3/3) • Providence         W, 84-59           J30         • @ Syracuse         1:00 ET           F1         • @ Rutgers <sup>ESPN2</sup> 7:30 ET           F6         • Pittsburgh         2:00 ET           F14         • DePaul <sup>ESPN2</sup> 3:00 ET           F15         • @ Georgetown         3:00 ET           F20         • @ Georgetown         3:00 ET           F21         • @ Seton Hall         2:00 ET           F27         • @ Seton Hall         2:00 ET           M1< • Connecticut <sup>ESPN2</sup> 7:00 ET           M5         BIG EAST 1st Round <sup>2</sup> TBA           M6         BIG EAST Quarterfinal <sup>2-ESPNU</sup> TBA           M7         BIG EAST Semifinal <sup>2-ESPNU</sup> TBA           M21         NCAA 1st Round <sup>3-ESPN/ESPN2</sup> TBA	D31	(3/3) Vanderbilt (18/16) <sup>CBS C</sup>	W, 74-69
J9         (3/3) • Villanova <sup>BETV</sup> W, 81-46           J12         (3/3) • South Florida         W, 81-64           J16         (3/3) • @ Connecticut (1/1) <sup>ESPN</sup> L, 46-70           J19         (4/5) • @ Louisville <sup>CBS C</sup> W, 78-60           J24         (4/5) • West Virginia (16/11) <sup>ESPNU</sup> W, 74-66           J27         (3/3) • Providence         W, 84-59           J30         • @ Syracuse         1:00 ET           F1         • @ Rutgers <sup>ESPN2</sup> 7:30 ET           F6         • Pittsburgh         2:00 ET           F14         • DePaul <sup>ESPN2</sup> 3:00 ET           F15         • @ St. John's         7:00 ET           F20         • @ Georgetown         3:00 ET           F21         • @ Seton Hall         2:00 ET           F23         • Marquette         7:00 ET           F24         • @ Seton Hall         2:00 ET           M5         BIG EAST 1st Round <sup>2</sup> TBA           M6         BIG EAST 2nd Round <sup>2</sup> -BETV         TBA           M7         BIG EAST Semifinal <sup>2-ESPNU</sup> TBA           M9         BIG EAST Semifinal <sup>2-ESPNU</sup> TBA           M21         NCAA 1st Round <sup>3-ESPN/ESPN2</sup> TBA	J4		
J16         (3/3) • @ Connecticut (1/1) <sup>ESPN</sup> L, 46-70           J19         (4/5) • @ Louisville <sup>CBS C</sup> W, 78-60           J24         (4/5) • West Virginia (16/11) <sup>ESPNU</sup> W, 74-66           J27         (3/3) • Providence         W, 84-59           J30         • @ Syracuse         1:00 ET           F1         • @ Rutgers <sup>ESPN2</sup> 7:30 ET           F6         • Pittsburgh         2:00 ET           F14         • DePaul <sup>ESPN2</sup> 3:00 ET           F16         • @ St. John's         7:00 ET           F20         • @ Georgetown         3:00 ET           F23         • Marquette         7:00 ET           F27         • @ Seton Hall         2:00 ET           M1         • Connecticut <sup>ESPN2</sup> 7:00 ET           M5         BIG EAST 1st Round <sup>2</sup> TBA           M6         BIG EAST Quarterfinal <sup>2-ESPNU</sup> TBA           M7         BIG EAST Semifinal <sup>2-ESPNU</sup> TBA           M7         BIG EAST Semifinal <sup>2-ESPNU</sup> TBA           M9         BIG EAST Semifinal <sup>2-ESPNU</sup> TBA           M21         NCAA 1st Round <sup>3-ESPN/ESPN2</sup> TBA           M23         NCAA Regional Semifinal <sup>3-ESPN</sup>	J9		
J16         (3/3) • @ Connecticut (1/1) <sup>ESPN</sup> L, 46-70           J19         (4/5) • @ Louisville <sup>CBS C</sup> W, 78-60           J24         (4/5) • West Virginia (16/11) <sup>ESPNU</sup> W, 74-66           J27         (3/3) • Providence         W, 84-59           J30         • @ Syracuse         1:00 ET           F1         • @ Rutgers <sup>ESPN2</sup> 7:30 ET           F6         • Pittsburgh         2:00 ET           F14         • DePaul <sup>ESPN2</sup> 3:00 ET           F16         • @ St. John's         7:00 ET           F20         • @ Georgetown         3:00 ET           F23         • Marquette         7:00 ET           F27         • @ Seton Hall         2:00 ET           M1         • Connecticut <sup>ESPN2</sup> 7:00 ET           M5         BIG EAST 1st Round <sup>2</sup> TBA           M6         BIG EAST Quarterfinal <sup>2-ESPNU</sup> TBA           M7         BIG EAST Semifinal <sup>2-ESPNU</sup> TBA           M7         BIG EAST Semifinal <sup>2-ESPNU</sup> TBA           M9         BIG EAST Semifinal <sup>2-ESPNU</sup> TBA           M21         NCAA 1st Round <sup>3-ESPN/ESPN2</sup> TBA           M23         NCAA Regional Semifinal <sup>3-ESPN</sup>	J12	(3/3) • South Florida	W, 81-64
J19         (4/5) • @ Louisville <sup>CBS C</sup> W, 78-60           J24         (4/5) • West Virginia (16/11) <sup>ESPNU</sup> W, 74-66           J27         (3/3) • Providence         W, 84-59           J30         • @ Syracuse         1:00 ET           F1         • @ Rutgers <sup>ESPN2</sup> 7:30 ET           F6         • Pittsburgh         2:00 ET           F1         • @ Cincinnati         7:00 ET           F14         • DePaul <sup>ESPN2</sup> 3:00 ET           F16         • @ St. John's         7:00 ET           F20         • @ Georgetown         3:00 ET           F23         • Marquette         7:00 ET           F24         • @ Seton Hall         2:00 ET           M1         • Connecticut <sup>ESPN2</sup> 7:00 ET           M5         BIG EAST 1st Round <sup>2</sup> TBA           M6         BIG EAST Quarterfinal <sup>2-ESPNU</sup> TBA           M7         BIG EAST Semifinal <sup>2-ESPNU</sup> TBA           M9         BIG EAST Semifinal <sup>2-ESPNU</sup> TBA           M21         NCAA 1st Round <sup>3-ESPN/ESPN2</sup> TBA           M23         NCAA 2nd Round <sup>3-ESPN/ESPN2</sup> TBA           M23         NCAA Regional Semifinal <sup>3-ESPN</sup> TBA		(3/3) • @ Connecticut (1/1) ESPN	
J24         (4/5) • West Virginia (16/11) <sup>ESPNU</sup> W, 74-66           J27         (3/3) • Providence         W, 84-59           J30         • @ Syracuse         1:00 ET           F1         • @ Rutgers <sup>ESPN2</sup> 7:30 ET           F6         • Pittsburgh         2:00 ET           F9         • @ Cincinnati         7:00 ET           F14         • DePaul <sup>ESPN2</sup> 3:00 ET           F16         • @ St. John's         7:00 ET           F16         • @ Georgetown         3:00 ET           F20         • @ Georgetown         3:00 ET           F23         • Marquette         7:00 ET           F27         • @ Seton Hall         2:00 ET           M1         • Connecticut <sup>ESPN2</sup> 7:00 ET           M5         BIG EAST 1st Round <sup>2</sup> TBA           M6         BIG EAST Quarterfinal <sup>2-ESPNU</sup> TBA           M7         BIG EAST Semifinal <sup>2-ESPNU</sup> TBA           M9         BIG EAST Final <sup>2-ESPNU</sup> TBA           M23         NCAA 1st Round <sup>3-ESPN/ESPN2</sup> TBA           M23         NCAA Regional Semifinal <sup>3-ESPN</sup> TBA           M23         NCAA Regional Semifinal <sup>3-ESPN</sup> TBA	J19		
J27         (3/3) • Providence         W, 84-59           J30         • @ Syracuse         1:00 ET           F1         • @ Rutgers <sup>ESPN2</sup> 7:30 ET           F6         • Pittsburgh         2:00 ET           F9         • @ Cincinnati         7:00 ET           F14         • DePaul <sup>ESPN2</sup> 3:00 ET           F16         • @ Cincinnati         7:00 ET           F16         • @ St. John's         7:00 ET           F16         • @ Georgetown         3:00 ET           F20         • @ Georgetown         3:00 ET           F23         • Marquette         7:00 ET           F24         • @ Seton Hall         2:00 ET           M1         • Connecticut <sup>ESPN2</sup> 7:00 ET           M5         BIG EAST 1st Round <sup>2</sup> TBA           M6         BIG EAST Quarterfinal <sup>2-ESPNU</sup> TBA           M7         BIG EAST Semifinal <sup>2-ESPNU</sup> TBA           M9         BIG EAST Semifinal <sup>2-ESPNU</sup> TBA           M21         NCAA 1st Round <sup>3-ESPN/ESPN2</sup> TBA           M23         NCAA 2nd Round <sup>3-ESPN/ESPN2</sup> TBA           M23         NCAA Regional Semifinal <sup>3-ESPN</sup> TBA           M23	J24	(4/5) • West Virginia (16/11) ESPNU	
J30         @ Syracuse         1:00 ET           F1         @ Rutgers <sup>ESPN2</sup> 7:30 ET           F6         Pittsburgh         2:00 ET           F9         @ Cincinnati         7:00 ET           F14         DePaul <sup>ESPN2</sup> 3:00 ET           F14         DePaul <sup>ESPN2</sup> 3:00 ET           F16         @ St. John's         7:00 ET           F20         @ Georgetown         3:00 ET           F23         Marquette         7:00 ET           F24         @ Seton Hall         2:00 ET           F27         @ Seton Hall         2:00 ET           M1         Connecticut <sup>ESPN2</sup> 7:00 ET           M5         BIG EAST 1st Round <sup>2</sup> TBA           M6         BIG EAST Quarterfinal <sup>2-ESPNU</sup> TBA           M7         BIG EAST Quarterfinal <sup>2-ESPNU</sup> TBA           M9         BIG EAST Semifinal <sup>2-ESPNU</sup> TBA           M9         BIG EAST Final <sup>2-ESPNU</sup> TBA           M21         NCAA 1st Round <sup>3-ESPN/ESPN2</sup> TBA           M23         NCAA 2nd Round <sup>3-ESPN/ESPN2</sup> TBA           M24         NCAA Regional Semifinal <sup>3-ESPN</sup> TBA           M29         NCAA Regional Se	J27		
F6Pittsburgh2:00 ETF9@ Cincinnati7:00 ETF14DePaul <sup>ESPN2</sup> 3:00 ETF16@ St. John's7:00 ETF20@ Georgetown3:00 ETF23Marquette7:00 ETF23Marquette7:00 ETF27@ Seton Hall2:00 ETM1• Connecticut <sup>ESPN2</sup> 7:00 ETM5BIG EAST 1st Round²TBAM6BIG EAST 2nd Round²-BETVTBAM9BIG EAST Semifinal²-ESPNUTBAM9BIG EAST Final²-ESPN7:00 ETM21NCAA 1st Round³-ESPN/ESPN2TBAM23NCAA 2nd Round³-ESPN/ESPN2TBAM29NCAA Regional Semifinal³-ESPNTBAM30NCAA Regional Semifinal³-ESPNTBAM30NCAA Regional Final³-ESPNTBAM30NCAA Regional Semifinal³-ESPNTBAA4NCAA National Semifinal³-ESPNTBAA6NCAA Championship Game4-ESPNTBAA6NCAA Championship Game4-ESPNTBA	J30		
F6Pittsburgh2:00 ETF9@ Cincinnati7:00 ETF14DePaul <sup>ESPN2</sup> 3:00 ETF16@ St. John's7:00 ETF20@ Georgetown3:00 ETF23Marquette7:00 ETF23Marquette7:00 ETF27@ Seton Hall2:00 ETM1• Connecticut <sup>ESPN2</sup> 7:00 ETM5BIG EAST 1st Round²TBAM6BIG EAST 2nd Round²-BETVTBAM7BIG EAST Semifinal²-ESPNUTBAM9BIG EAST Final²-ESPN7:00 ETM21NCAA 1st Round³-ESPN/ESPN2TBAM23NCAA 2nd Round³-ESPN/ESPN2TBAM29NCAA Regional Semifinal³-ESPNTBAM30NCAA Regional Semifinal³-ESPNTBAM30NCAA Regional Final³-ESPNTBAA4NCAA Regional Semifinal³-ESPNTBAA6NCAA Championship Game <sup>4-ESPN</sup> TBAA6NCAA Championship Game <sup>4-ESPN</sup> TBA	F1	@ Rutgers <sup>ESPN2</sup>	7:30 ET
F14       • DePaul <sup>ESPN2</sup> 3:00 ET         F16       • @ St. John's       7:00 ET         F20       • @ Georgetown       3:00 ET         F23       • Marquette       7:00 ET         F27       • @ Seton Hall       2:00 ET         M1       • Connecticut <sup>ESPN2</sup> 7:00 ET         M5       BIG EAST 1st Round <sup>2</sup> TBA         M6       BIG EAST 2nd Round <sup>2-BETV</sup> TBA         M7       BIG EAST Semifinal <sup>2-ESPNU</sup> TBA         M9       BIG EAST Semifinal <sup>2-ESPNU</sup> TBA         M9       BIG EAST Final <sup>2-ESPNU</sup> TBA         M21       NCAA 1st Round <sup>3-ESPN/ESPN2</sup> TBA         M23       NCAA 2nd Round <sup>3-ESPN/ESPN2</sup> TBA         M23       NCAA Regional Semifinal <sup>3-ESPN</sup> TBA         M29       NCAA Regional Semifinal <sup>3-ESPN</sup> TBA         M30       NCAA Regional Final <sup>3-ESPN</sup> TBA         M30       NCAA Regional Semifinal <sup>3-ESPN</sup> TBA         A4       NCAA Regional Final <sup>3-ESPN</sup> TBA         A6       NCAA Championship Game <sup>4-ESPN</sup> TBA         A6       NCAA Championship Game <sup>4-ESPN</sup> TBA	F6	Pittsburgh	2:00 ET
F16•@ St. John's7:00 ETF20•@ Georgetown3:00 ETF23• Marquette7:00 ETF23• Marquette7:00 ETF27•@ Seton Hall2:00 ETM1• Connecticut <sup>ESPN2</sup> 7:00 ETM5BIG EAST 1st Round²TBAM6BIG EAST 2nd Round²-BETVTBAM7BIG EAST Quarterfinal²-ESPNUTBAM9BIG EAST Semifinal²-ESPNUTBAM9BIG EAST Final²-ESPN7:00 ETM21NCAA 1st Round³-ESPN/ESPN2TBAM23NCAA 2nd Round³-ESPN/ESPN2TBAM24NCAA Regional Semifinal³-ESPNTBAM30NCAA Regional Semifinal³-ESPNTBAM30NCAA Regional Semifinal³-ESPNTBAM30NCAA Regional Semifinal³-ESPNTBAA4NCAA National Semifinal³-ESPNTBAA6NCAA Championship Game4-ESPNTBAA6NCAA Championship Game4-ESPNTBAA6NCAA Championship Game4-ESPNTBA	F9	@ Cincinnati	7:00 ET
F20@ Georgetown3:00 ETF23• Marquette7:00 ETF23• Marquette7:00 ETF27• @ Seton Hall2:00 ETM1• Connecticut <sup>ESPN2</sup> 7:00 ETM5BIG EAST 1st Round²TBAM6BIG EAST 2nd Round²-BETVTBAM7BIG EAST Quarterfinal²-ESPNUTBAM8BIG EAST Semifinal²-ESPNUTBAM9BIG EAST Final²-ESPN7:00 ETM21NCAA 1st Round³-ESPN/ESPN2TBAM23NCAA Regional Semifinal³-ESPNTBAM29NCAA Regional Semifinal³-ESPNTBAM30NCAA Regional Final³-ESPNTBAM30NCAA Regional Final³-ESPNTBAA4NCAA National Semifinal³-ESPNTBAA6NCAA Championship Game4-ESPNTBAA6NCAA Championship Game4-ESPNTBAA6NCAA Championship Game4-ESPNTBA	F14	DePaul <sup>ESPN2</sup>	3:00 ET
F20@ Georgetown3:00 ETF23• Marquette7:00 ETF23• Marquette7:00 ETF27• @ Seton Hall2:00 ETM1• Connecticut <sup>ESPN2</sup> 7:00 ETM5BIG EAST 1st Round²TBAM6BIG EAST 2nd Round²-BETVTBAM7BIG EAST Quarterfinal²-ESPNUTBAM8BIG EAST Semifinal²-ESPNUTBAM9BIG EAST Final²-ESPN7:00 ETM21NCAA 1st Round³-ESPN/ESPN2TBAM23NCAA 2nd Round³-ESPN/ESPN2TBAM24NCAA Regional Semifinal³-ESPNTBAM30NCAA Regional Semifinal³-ESPNTBAA4NCAA Regional Final³-ESPNTBAA6NCAA Championship Game4-ESPNTBAA6NCAA Championship Game4-ESPNTBAA7NCAA Championship Game4-ESPNTBA	F16	• @ St. John's	7:00 ET
F27       • @ Seton Hall       2:00 ET         M1       • Connecticut <sup>ESPN2</sup> 7:00 ET         M5       BIG EAST 1st Round <sup>2</sup> TBA         M6       BIG EAST 2nd Round <sup>2-BETV</sup> TBA         M7       BIG EAST Quarterfinal <sup>2-ESPNU</sup> TBA         M8       BIG EAST Semifinal <sup>2-ESPNU</sup> TBA         M9       BIG EAST Final <sup>2-ESPNU</sup> TBA         M21       NCAA 1st Round <sup>3-ESPN/ESPN2</sup> TBA         M23       NCAA 2nd Round <sup>3-ESPN/ESPN2</sup> TBA         M27       NCAA Regional Semifinal <sup>3-ESPN</sup> TBA         M28       NCAA Regional Semifinal <sup>3-ESPN</sup> TBA         M30       NCAA Regional Semifinal <sup>3-ESPN</sup> TBA         M30       NCAA Regional Final <sup>3-ESPN</sup> TBA         M4       NCAA Regional Semifinal <sup>3-ESPN</sup> TBA         A4       NCAA Regional Semifinal <sup>3-ESPN</sup> TBA         A6       NCAA Championship Game <sup>4-ESPN</sup> TBA         A6       NCAA Championship Game <sup>4-ESPN</sup> TBA	F20		3:00 ET
M1       • Connecticut <sup>ESPN2</sup> 7:00 ET         M5       BIG EAST 1st Round <sup>2</sup> TBA         M6       BIG EAST 2nd Round <sup>2-BETV</sup> TBA         M7       BIG EAST Quarterfinal <sup>2-ESPNU</sup> TBA         M8       BIG EAST Semifinal <sup>2-ESPNU</sup> TBA         M9       BIG EAST Final <sup>2-ESPNU</sup> TBA         M9       BIG EAST Final <sup>2-ESPNU</sup> TBA         M21       NCAA 1st Round <sup>3-ESPN/ESPN2</sup> TBA         M23       NCAA 2nd Round <sup>3-ESPN/ESPN2</sup> TBA         M27       NCAA Regional Semifinal <sup>3-ESPN</sup> TBA         M28       NCAA Regional Semifinal <sup>3-ESPN</sup> TBA         M29       NCAA Regional Final <sup>3-ESPN</sup> TBA         M30       NCAA Regional Final <sup>3-ESPN</sup> TBA         A4       NCAA National Semifinal <sup>3-ESPN</sup> TBA         A6       NCAA Championship Game <sup>4-ESPN</sup> TBA         A6       NCAA Championship Game <sup>4-ESPN</sup> TBA	F23	<ul> <li>Marquette</li> </ul>	7:00 ET
M5     BIG EAST 1st Round <sup>2</sup> TBA       M6     BIG EAST 2nd Round <sup>2-BETV</sup> TBA       M7     BIG EAST Quarterfinal <sup>2-ESPNU</sup> TBA       M8     BIG EAST Semifinal <sup>2-ESPNU</sup> TBA       M9     BIG EAST Semifinal <sup>2-ESPNU</sup> TBA       M2     NCAA 1st Round <sup>3-ESPN/ESPN2</sup> TBA       M23     NCAA 2nd Round <sup>3-ESPN/ESPN2</sup> TBA       M27     NCAA Regional Semifinal <sup>3-ESPN</sup> TBA       M28     NCAA Regional Semifinal <sup>3-ESPN</sup> TBA       M30     NCAA Regional Final <sup>3-ESPN</sup> TBA       M30     NCAA Regional Semifinal <sup>3-ESPN</sup> TBA       A4     NCAA Regional Semifinal <sup>3-ESPN</sup> TBA       A6     NCAA Championship Game <sup>4-ESPN</sup> TBA	F27		2:00 ET
M5     BIG EAST 1st Round <sup>2</sup> TBA       M6     BIG EAST 2nd Round <sup>2-BETV</sup> TBA       M7     BIG EAST Quarterfinal <sup>2-ESPNU</sup> TBA       M8     BIG EAST Semifinal <sup>2-ESPNU</sup> TBA       M9     BIG EAST Semifinal <sup>2-ESPNU</sup> TBA       M2     NCAA 1st Round <sup>3-ESPN/ESPN2</sup> TBA       M23     NCAA 2nd Round <sup>3-ESPN/ESPN2</sup> TBA       M27     NCAA Regional Semifinal <sup>3-ESPN</sup> TBA       M28     NCAA Regional Semifinal <sup>3-ESPN</sup> TBA       M30     NCAA Regional Final <sup>3-ESPN</sup> TBA       M30     NCAA Regional Semifinal <sup>3-ESPN</sup> TBA       A4     NCAA Regional Semifinal <sup>3-ESPN</sup> TBA       A6     NCAA Championship Game <sup>4-ESPN</sup> TBA	M1	Connecticut <sup>ESPN2</sup>	7:00 ET
M7         BIG EAST Quarterfinal <sup>2-ESPNU</sup> TBA           M8         BIG EAST Semifinal <sup>2-ESPNU</sup> TBA           M9         BIG EAST Final <sup>2-ESPNU</sup> TBA           M21         NCAA 1st Round <sup>3-ESPN/ESPN2</sup> TBA           M23         NCAA 2nd Round <sup>3-ESPN/ESPN2</sup> TBA           M27         NCAA Regional Semifinal <sup>3-ESPN</sup> TBA           M28         NCAA Regional Semifinal <sup>3-ESPN</sup> TBA           M29         NCAA Regional Final <sup>3-ESPN</sup> TBA           M30         NCAA Regional Final <sup>3-ESPN</sup> TBA           M30         NCAA Regional Semifinal <sup>3-ESPN</sup> TBA           A4         NCAA National Semifinal <sup>3-ESPN</sup> TBA           A6         NCAA Championship Game <sup>4-ESPN</sup> TBA	M5		TBA
M8         BIG EAST Semifinal <sup>2-ESPNU</sup> TBA           M9         BIG EAST Final <sup>2-ESPN</sup> 7:00 ET           M21         NCAA 1st Round <sup>3-ESPN/ESPN2</sup> TBA           M23         NCAA 1st Round <sup>3-ESPN/ESPN2</sup> TBA           M27         NCAA Regional Semifinal <sup>3-ESPN</sup> TBA           M28         NCAA Regional Semifinal <sup>3-ESPN</sup> TBA           M29         NCAA Regional Final <sup>3-ESPN</sup> TBA           M30         NCAA Regional Final <sup>3-ESPN</sup> TBA           A4         NCAA Regional Semifinal <sup>3-ESPN</sup> TBA           A6         NCAA Championship Game <sup>4-ESPN</sup> TBA	M6	BIG EAST 2nd Round <sup>2-BETV</sup>	TBA
M8         BIG EAST Semifinal <sup>2-ESPNU</sup> TBA           M9         BIG EAST Final <sup>2-ESPN</sup> 7:00 ET           M21         NCAA 1st Round <sup>3-ESPN/ESPN2</sup> TBA           M23         NCAA 2nd Round <sup>3-ESPN/ESPN2</sup> TBA           M27         NCAA Regional Semifinal <sup>3-ESPN</sup> TBA           M28         NCAA Regional Semifinal <sup>3-ESPN</sup> TBA           M29         NCAA Regional Final <sup>3-ESPN</sup> TBA           M30         NCAA Regional Final <sup>3-ESPN</sup> TBA           M30         NCAA Regional Final <sup>3-ESPN</sup> TBA           A4         NCAA National Semifinal <sup>3-ESPN</sup> TBA           A6         NCAA Championship Game <sup>4-ESPN</sup> TBA	M7	BIG EAST Quarterfinal <sup>2-ESPNU</sup>	TBA
M21         NCAA 1st Round <sup>3-ESPN/ESPN/2</sup> TBA           M23         NCAA 2nd Round <sup>3-ESPN/ESPN/2</sup> TBA           M27         NCAA Regional Semifinal <sup>3-ESPN</sup> TBA           M28         NCAA Regional Semifinal <sup>3-ESPN</sup> TBA           M29         NCAA Regional Final <sup>3-ESPN</sup> TBA           M30         NCAA Regional Final <sup>3-ESPN</sup> TBA           A4         NCAA Regional Final <sup>3-ESPN</sup> TBA           A6         NCAA Championship Game <sup>4-ESPN</sup> TBA           A6         NCAA Championship Game <sup>4-ESPN</sup> TBA	M8		TBA
M23         NCAA 2nd Round <sup>3-ESPN/ESPN2</sup> TBA           M27         NCAA Regional Semifinal <sup>3-ESPN</sup> TBA           M28         NCAA Regional Semifinal <sup>3-ESPN</sup> TBA           M29         NCAA Regional Final <sup>3-ESPN</sup> TBA           M30         NCAA Regional Final <sup>3-ESPN</sup> TBA           A4         NCAA Regional Final <sup>3-ESPN</sup> TBA           A6         NCAA Regional Final <sup>3-ESPN</sup> TBA	M9	BIG EAST Final <sup>2-ESPN</sup>	7:00 ET
M23         NCAA 2nd Round <sup>3-ESPN/ESPN2</sup> TBA           M27         NCAA Regional Semifinal <sup>3-ESPN</sup> TBA           M28         NCAA Regional Semifinal <sup>3-ESPN</sup> TBA           M29         NCAA Regional Final <sup>3-ESPN</sup> TBA           M30         NCAA Regional Final <sup>3-ESPN</sup> TBA           A4         NCAA Regional Final <sup>3-ESPN</sup> TBA           A6         NCAA Championship Game <sup>4-ESPN</sup> TBA           A6         NCAA Championship Game <sup>4-ESPN</sup> TBA	M21	NCAA 1st Round <sup>3-ESPN/ESPN2</sup>	TBA
M27         NCAA Regional Semifinal <sup>3-ESPN</sup> TBA           M28         NCAA Regional Semifinal <sup>3-ESPN</sup> TBA           M29         NCAA Regional Final <sup>3-ESPN</sup> TBA           M30         NCAA Regional Final <sup>3-ESPN</sup> TBA           A4         NCAA National Semifinals <sup>4-ESPN</sup> TBA           A6         NCAA Championship Game <sup>4-ESPN</sup> TBA           K) = numbers before opponent name indicate ND rank in AP/         NCAK	M23	NCAA 2nd Round <sup>3-ESPN/ESPN2</sup>	TBA
M28         NCAA Regional Semifinal <sup>3-ESPN</sup> TBA           M29         NCAA Regional Final <sup>3-ESPN</sup> TBA           M30         NCAA Regional Final <sup>3-ESPN</sup> TBA           A4         NCAA National Semifinals <sup>4-ESPN</sup> TBA           A6         NCAA Championship Game <sup>4-ESPN</sup> TBA           x) = numbers before opponent name indicate ND rank in AP/         NCAA	M27		TBA
M29         NCAA Regional Final <sup>3-ESPN</sup> TBA           M30         NCAA Regional Final <sup>3-ESPN</sup> TBA           A4         NCAA National Semifinals <sup>4-ESPN</sup> TBA           A6         NCAA Championship Game <sup>4-ESPN</sup> TBA           k) = numbers before opponent name indicate ND rank in AP/         NCAA National Semifinal Semificity         NCAA	M28		TBA
M30         NCAA         Regional Final <sup>3-ESPN</sup> TBA           A4         NCAA         National Semifinals <sup>4-ESPN</sup> TBA           A6         NCAA         Championship Game <sup>4-ESPN</sup> TBA           x) = numbers before opponent name indicate ND rank in AP/         North Championent name indicate ND rank in AP/         North Championent name indicate ND rank in AP/	M29	NCAA Regional Final <sup>3-ESPN</sup>	TBA
A4         NCAA National Semifinals <sup>4-ESPN</sup> TBA           A6         NCAA Championship Game <sup>4-ESPN</sup> TBA           (c) = numbers before opponent name indicate ND rank in AP/	M30		TBA
A6 NCAA Championship Game <sup>4-ESPN</sup> TBA			
k) = numbers before opponent name indicate ND rank in AP/		NCAA Championship Game <sup>4-ESPN</sup>	
	() = num	nbers before opponent name indicate NI	D rank in AP/

ESPN-USA Today polls; numbers after are opponent rank.

- = BIG EAST Conference game
- BIG EAST Cultifiete/Regainer
   Paradise Jam (St. Thomas, U.S. Virgin Islands)
   BIG EAST Championship (Hartford, Conn.)
   NCAA Championship (1st/2nd rounds at Purcell Pavilion; Regionals at Dayton, Ohio; Kansas City, Mo.; Memphis, Tenn.; Sacramento, Calif.)
- 4 = NCAA Women's Final Four (San Antonio, Texas)

CBS C = Game televised live on CBS College Sports BETV = Game to be televised live on BIG EAST TV package BTN = Game televised live on Big Ten Network FCS B = Game webcast live on Fox College Sports Broadband

NOTE: All regular-season home games not scheduled for commercial TV (except Nov. 15 vs. Arkansas-Pine Bluff) will be webcast live on UND.com.

All games will air live on radio on South Bend's Pulse FM (96.9/92.1) and worldwide on the Internet at UND.com.

1

All times Eastern and subject to change



www.UND.com

www.bigeast.org

www.suathletics.com

5

ring

the

rist

# **Quick Hitters**

The Irish have appeared in the top five of the AP poll all 12 weeks this season (through Monday), marking the second-longest string of consecutive AP Top 5 rankings in program history behind only the final 17 weeks in 2000-01.

[]]];{]=]]/!]]!][]]

- Notre Dame's 15-game winning streak . earlier this season tied for the third-longest in school history, and longest since a school-record 23-game run from Nov. 17, 2000-Feb. 14, 2001.
- . At 15-0, the Irish posted the second-best start in program history, topped only by a 23-0 debut in 2000-01 (the season in which Notre Dame won its first NCAA title).
- Notre Dame has defeated five ranked opponents (Michigan State, San Diego State, Oklahoma, Vanderbilt, West Virginia) in six tries this season, including three wins away from home.
- The Irish won the 2009 Paradise Jam Is-. land Division title (their first regular-season tourney crown since the 2005 Duel in the Desert in Las Vegas), with freshman guard Skylar Diggins capturing MVP honors and senior guard/tri-captain Melissa Lechlitner making the all-tournament team.
- Seven different players have led the Irish in scoring, rebounding and assists this season. In addition, 11 of the 13 players on the Notre Dame roster have scored in double figures at least once this year.

## LAST IRISH GAME

### #3 Notre Dame 84, Providence 59 January 27, 2010 Purcell Pavilion (Notre Dame, Ind.)

### Providence (50)

Providenc	e (59)							
Player	min	fg-a	3fg-a	ft-a	reb	ast	pf	tp
Cournoyer	27	3-9	0-2	6-6	2	1	5	12
Marandola	27	6-10	2-4	4-4	6	1	4	18
Roberts	28	2-3	0-0	0-0	5	1	3	4
Hankins	26	5-9	0-0	0-0	2	0	3	10
Dorsey	9	1-5	0-2	0-0	2	1	3	2
McCabe	16	2-6	0-3	0-1	5	0	0	4
Hull	25	3-6	1-2	2-2	4	1	1	9
Hurd	8	0-1	0-1	0-0	1	1	1	0
Wells	12	0-3	0-2	0-0	2	1	0	0
Edwards	7	0-0	0-0	0-0	1	0	1	0
Clark	15	0-1	0-0	0-1	4	2	4	0
Team					1			
Totals	200	22-53	3-16	12-14	35	9	25	59
Notro Don	aa (9/	N						
Notre Dan			~	~				
Player	min	fg-a	3fg-a	ft-a	reb	ast	pf	tp
Bruszewski	20	4-12	0-0	2-2	3	0	1	10
Diggins	28	4-7	1-2	1-1	3	4	1	10
Barlow	22	3-5	0-1	4-4	2	4	3	10
Lechlitner	29	3-8	1-2	2-2	3	5	1	9
Schrader	24	6-11	0-0	2-3	9	3	1	14
Peters	18	4-7	0-0	0-2	4	0	1	8

Providenc Notre Dan	-	22 35	37 49	_	59 84				
Team <b>Totals</b>	200	32	-66	4-9	16-23	4 37	23	16	84
Williamson	18	3	-4	0-0	2-3	3	0	4	8
Christianse	en 2	0	-1	0-1	0-0	1	0	0	0
Mallory	17	1	-4	1-2	0-0	1	1	3	3
Novosel	20	4	-7	1-1	3-6	4	5	1	12
Turner	2	0	-0	0-0	0-0	0	1	0	0
FELEIS	10		-1	0-0	0-2	-+	0		0

FG Pct: Providence 41.5, Notre Dame 48.5. <u>3-PT FG Pct:</u> Providence 18.8, Notre Dame 44.4. <u>FT Pct:</u> Providence 85.7, Notre Dame 69.6. <u>Turnovers:</u> Providence 26, Notre Dame 17. Blocked Shots: Providence 6 (Clark 3), Notre Dame 1. Steals: Providence 7 (Hull 2), Notre Dame 11 (Diggins 3). Attendance: 7,708.

- In Friday's NCAA statistical rankings, Notre Dame appears among the top 30 in nine categories, including top-six rankings in six areas - steals (3rd at 13.8 spg.), turnover margin (3rd at +7.73), won-loss percentage (3rd at .944), assists (4th at 18.5 apg.), scoring offense (6th at 79.9 ppg.) and scoring margin (6th at +20.3 ppg.).
- Conversely, Notre Dame has only one player ranking among the top 100 in any NCAA statistical category - senior guard/ tri-captain Ashley Barlow ranks 87th in the land in steals (2.4 per game).
- Notre Dame is forcing 25.1 turnovers per game this season, including 27.6 at home. The Irish also have caused at least 20 takeaways in 16 of 19 games to date, with no fewer than 25 opponent turnovers in seven of 11 home games this year.
- Notre Dame is averaging 8,505 fans per game this year, unofficially ranking fifth in the nation and showing a 18.7-percent increase from last year (7,168). The Irish also are the only school from the top 25 of the final 2008-09 NCAA attendance rankings to see an increase in attendance this year.

### Other Notre Dame Notables

Notre Dame is		
among the na- tion's winningest		ningest Teams -97 to present)
programs during	455	Connecticut
the past 14 sea-	428	Tennessee
sons (1996-97 to	389	Duke
present), ranking	350	Louisiana Tech
	340	Old Dominion
seventh with 332	340	Purdue
victories.	<b>\$</b> 332	NOTRE DAME
N	NOTE: the	wah annos of lon 29

Notre Dame has NOTE: through games of Jan. 28. ranked among the

top 20 in the nation in attendance each of the past nine seasons. Last year, the program finished ninth in the country for the second year in a row with an average of 7,168 fans for its 13 home games (the second-highest single-season attendance average in school history). The Irish also have drawn 5,000-or-more fans to 135 of their last 137 home games, including eight Purcell Pavilion sellouts (most recently on Jan. 24, 2010 vs. West Virginia).

The Irish have become a regular fixture in the WNBA Draft in recent years, as seven Notre Dame players have been selected in the past nine seasons. Charel Allen was the most recent Irish player to be chosen, going to the Sacramento Monarchs in the third round (43rd overall pick) of the 2008 WNBA Draft. Ruth Riley (San Antonio) was active in the league during the '09 season, helping the Silver Stars return to the playoffs for the third consecutive season. Three of Notre Dame's eight WNBA alums have won a total of four league championships - Riley won a pair of crowns with the Detroit Shock (2003 Finals MVP, 2006), Coquese Washington toiled for the 2000 Houston Comets, while Jacqueline Batteast was Riley's teammate on the '06 title-winning squad in Detroit.

For the fourth year in a row, the Irish posted a perfect 100-percent Graduation Success Rate (GSR), according to figures released by

# **Notre Dame Sports Information**

C112 Joyce Center, Second Floor Notre Dame, IN 46556 phone (574) 631-7516 // fax (574) 631-7941 Chris Masters, Asst. Sports Information Director (WBB) masters.5@nd.edu // cell (574) 532-4166

### Media Services

The official Notre Dame athletics web site contains schedules, rosters, updated statistics and some historical information from previous seasons. High-resolution color headshots and action photos of Notre Dame players, coaches and staff are available upon request. Official Notre Dame athletics web site: http://www.UND.com

### In-Season Interview Policy

All requests for Notre Dame player, coach or staff interviews must be made through Chris Masters and 24 hours' notice is appreciated. Please be aware that student-athletes' academic obligations always take precedence before any interview requests.

Media members also may speak to Irish team personnel before or after practice sessions. While most practices are open to the media, some may be closed at the coaching staff's discretion - contact Chris Masters for the latest practice schedule and availability.

On game days, no interviews will be granted with any Notre Dame player or coach prior to competition.

### **Credentials / Parking**

Season credentials will be issued to all media covering the Irish on a regular basis. Please note - any Notre Dame men's basketball season credential also offers access to all Irish women's basketball games.

For single-game credentials, contact Chris Masters no later than 24 hours before tipoff. Credential requests may be submitted via phone, fax or e-mail. Passes will be left at the media will call entrance (Gate 1) of Purcell Pavilion.

Parking is free for all Irish women's basketball games in the large lot south of Purcell Pavilion. Due to construction in the vicinity of the arena, there are no designated parking lots or specific parking passes for media members.

Credentials remain the property of the University of Notre Dame and may be revoked at any time.

### Game Notes

Notre Dame's game notes package is completed and made available on-line through the official Irish athletics web site during the season, usually at least one day prior to tipoff. Notre Dame's game notes are in Adobe PDF format and will be distributed via electronic means only (e-mail or web). Fax distribution is by request only.

Please contact Chris Masters if you wish to be added to the e-mail distribution list for Notre Dame's regular women's basketball releases.

### Gameday Services

Gameday packages containing game notes, programs and other information will be available prior to all home contests. A pre-game meal also will be served in the Monogram Room media area (exit through stands above Gate 8 to right of press row, entrance on right after exiting outer concourse doors) beginning 75 minutes before tipoff.

A bank of statistics monitors is located on press row for the media's convenience. Final statistics books include an official NCAA box score and play-by-play. Telephone, copier and fax services are available on a first-come, firstserved basis. Purcell Pavilion also offers wireless Internet capability - check with Chris Masters for access.

### Post-Game Interviews

Following each Notre Dame home game, Irish head coach Muffet McGraw and selected players, as well as the visiting head coach and selected players, will be available to speak with the media. Post-game press conferences are held in the Hammes Auditorium, located between Gates 1 & 2 on the first floor of Purcell Pavilion (exit court via Gate 1 ramp on opposite end of court from press row, go straight and turn right at the Notre Dame women's basketball office: auditorium entrance will be on your left).

Media members should submit player requests for post-game interviews to Chris Masters at the final media timeout of the second half.





	BIG I	EAST	Ove	erall
	W	L	w	L
(1/1) Connecticut	7	0	20	0
16/11) West Virginia	6	1	19	2
17/15) Georgetown	6	1	17	3
♦(3/3) NOTRE DAME	5	1	18	1
St. John's	5	2	17	3
Rutgers	4	2	12	8
Marquette	4	3	13	7
Syracuse	3	4	16	4
DePaul	3	4	14	7
Providence	3	4	12	8
ouisville	3	4	11	9
South Florida	2	4	11	8
Cincinnati	2	5	9	10
littsburgh	1	5	12	7
ïllanova	0	6	11	8
Seton Hall	0	8	8	13

### **Player of the Week**

I layor or the	
Nov. 23	Tina Charles, Connecticut
Nov. 30	Erica Morrow, Syracuse
Dec. 7	Chelsea Marandola, Providence
Dec. 14	Jessica Lawson, South Florida
Dec. 21	Brittany Ray, Rutgers
Dec. 28	Maya Moore, Connecticut
Jan. 4	Tina Charles, Connecticut
Jan. 11	Tina Charles, Connecticut
Jan. 18	Tina Charles, Connecticut
Jan. 25	Maya Moore, Connecticut

### **Freshman of the Week**

Nov. 23	. Skylar Diggins, Notre Dame
Nov. 30	Sugar Rodgers, Georgetown
Dec. 7	Kayla Alexander, Syracuse
Dec. 14	Asya Bussie, West Virginia
Dec. 21	Shenneika Smith, St. John's
Dec. 28	Sugar Rodgers, Georgetown
Jan. 4	Sugar Rodgers, Georgetown
Jan. 11	. Skylar Diggins, Notre Dame
Jan. 18	Sugar Rodgers, Georgetown
Jan. 25	. Skylar Diggins, Notre Dame

# **Upcoming BIG EAST Games**

Saturday, January 30	
<ul> <li>South Florida at Cincinnati</li> </ul>	Noon
<ul> <li>Notre Dame at Syracuse</li> </ul>	1:00p
<ul> <li>Connecticut at Pittsburgh</li> </ul>	2:00p
<ul> <li>Providence at St. John's</li> </ul>	2:00p
<ul> <li>Seton Hall at Villanova (BIG EAST TV)</li> </ul>	2:00p
<ul> <li>Rutgers at Georgetown</li> </ul>	4:00p
<ul> <li>Louisville at West Virginia</li> </ul>	7:00p
Sunday, January 31	
<ul> <li>Marquette at DePaul (ESPNU)</li> </ul>	4:00p
Monday, February 1	
Notre Dame at Rutgers (ESPN2)	7:30p
Tuesday, February 2	
Cincinnati at Louisville (CBS C)	7:00p
<ul> <li>West Virginia at Connecticut (@ Hartford)</li> </ul>	7:00p
<ul> <li>Syracuse at Pittsburgh</li> </ul>	7:00p
<ul> <li>Villanova at South Florida</li> </ul>	7:00p
<ul> <li>St. John's at Georgetown</li> </ul>	8:00p
Wednesday, February 3	
<ul> <li>DePaul at Providence</li> </ul>	7:00p

 - indicates BIG EAST Conference game All times Eastern and subject to change



the NCAA in October 2009. What's more, since Muffet McGraw became the Irish head coach in 1987, every Notre Dame women's basketball player that has completed her athletic and academic eligibility at the University has graduated (a 58-for-58 success rate), with all five members of this year's senior class on target to graduate by May 2010 (Erica Williamson earned her undergraduate degree one semester early in January 2010).

### A Quick Look At Syracuse

Syracuse (16-4, 3-4 BIG EAST) has followed a path seldom seen in the history of its program, with the Orange getting off to a 13-0 start and rising into both major national polls. They also aren't far away from being undefeated, with their four losses all by single digits (three by one possession).

SU last played on Wednesday night, dropping a 68-65 last-minute decision to St. John's at the Carrier Dome. Senior forward Nicole Michael did all she could to aid the Orange cause with 22 points, 12 rebounds, four blocks and three steals.

Michael leads Syracuse in scoring (14.5 ppg.) and rebounding (7.6 rpg.), while freshman center Kavla Alexander is second in scoring (12.6 ppg.) and field goal percentage (.574), and third in rebounding (5.7 rpg.) despite not starting once this year. Junior guard Erica Morrow also owns a double-figure scoring average (11.0 ppg.), while leading the team in steals (1.95 spg.) and ranking second in assists (3.4 apg.).

Head coach Quentin Hillsman is in his fourth season at Syracuse with a 64-48 (.571) record at the school, including an 0-3 mark against Notre Dame.

### The Notre Dame-Syracuse Series

Saturday will mark the silver anniversary matchup in Notre Dame's series against Syracuse, with the Irish holding a 22-2 edge all-time against the Orange, including a 10-1 mark in central New York. Notre Dame also has won all 18 BIG EAST regular-season series contests, and nine in a row overall since Syracuse defeated the Irish, 84-79, on March 3, 2002, in the BIG EAST Championship quarterfinals in Piscataway, N.J.

### **The Last Time Notre Dame and** Svracuse Met

Lindsay Schrader had 23 points and eight rebounds, Becca Bruszewski added 20 points and No. 23/22 Notre Dame raced out to a 17point lead in the first half on the way to beating Syracuse 90-79 on Feb. 24, 2009, at Purcell Pavilion.

Erica Williamson added 18 points, 11 rebounds and five blocked shots for the Irish (19-7, 8-6 BIG EAST). Ashley Barlow had 13 and fellow guard Melissa Lechlitner 12.

Nicole Michael led the Orange (15-12, 4-10) with 17 points and Chandrea Jones had 16 points and 11 rebounds.

The Irish looked like they were going to win in a blowout, opening a 24-7 lead early. But a 13-0 run by the Orange late in the half, highlighted by a four-point play by Tasha Harris, tied the score at 36.

## LAST IRISH GAME vs. SYRACUSE

#23/22 Notre Dame 90, Syracuse 79 February 24, 2009 Joyce Center (Notre Dame, Ind.)

7 / ; { / 2 / /

Syracuse (79)									
Player	`mín	fg-a	3fg-a	ft-a	reb	ast	pf	tp	
Murray	22	1-5	0-0	1-2	3	0	2	3	
Harris	25	2-3	2-3	1-1	1	4	3	7	
Morrow	32	7-14	3-9	1-2	4	6	3	18	
Jones	34	4-16	0-3	8-9	11	2	3	16	
Michael	27	6-13	1-2	4-7	7	2	2	17	
Gobuty	9	1-2	0-0	0-0	2	0	1	2	
ampkins	15	1-4	1-3	1-2	1	3	2	4	
Berry	13	2-2	0-0	0-0	1	0	4	4	
Nard	11	3-8	0-0	0-0	3	0	4	6	
Ash	7	0-1	0-0	0-0	1	2	1	0	
isnere	5	1-1	0-0	0-0	1	0	0	2	
Feam					6				
<b>Totals</b>	200	28-69	7-20	16-23	41	19	25	79	

### Notre Dame (90)

0

Player	min	fg-a	3fg-a	ft-a	reb	ast	pf	tp
Bruszewski	36	6-10	1-2	7-12	6	2	2	20
Williamson	29	6-11	0-0	6-8	11	1	2	18
Barlow	25	3-7	1-2	6-6	2	6	3	13
Lechlitner	36	4-11	0-4	4-4	1	3	3	12
Schrader	34	10-13	0-0	3-3	8	3	5	23
Solomon	6	1-2	0-0	0-0	3	1	2	2
Watson	12	0-4	0-3	0-0	2	1	3	0
Miller	2	0-0	0-0	0-0	0	0	0	0
Novosel	20	0-4	0-0	2-2	4	2	2	2
Christiansen	0+	0-0	0-0	0-0	0	0	0	0
Team					3			
Totals	200	30-62	2-11	28-35	40	19	22	90
Syracuse Notre Dame	1	36 43 38 52		79 90				

FGPct: Syracuse 40.6, Notre Dame 48.4. <u>3-PTFGPct</u>: Syracuse 35.0, Notre Dame 18.2. <u>FT Pct</u>: Syracuse 69.6, Notre Dame 80.0. <u>Turnovers</u>: Syracuse 20, Notre Dame 15. <u>Blocked Shots</u>: Syracuse 0, Notre Dame 8 (Williamson 5). <u>Steals</u>: Syracuse 8 (Morrow, Jones, Lampkins 2), Notre Dame 7 (Bruszewski 3). Technical Foul: Ward (SU). Attendance: 5,640.

Notre Dame led 38-36 at halftime, then opened the second half with a 5-0 spurt. The Irish took control with a 12-4 run, opening a 57-45 lead when they made four free throws as Juanita Ward was called for a foul and a technical.

# The Last Time Notre Dame and Svracuse **Met At The Carrier Dome**

When Chandrea Jones made her only basket of the game and finished a three-point play, Syracuse was tied with Notre Dame with just over three minutes left and magic was in the Carrier Dome air again. But Melissa Lechlitner had other ideas.

After Erica Morrow had led a 10-2 run by the No. 21/23 Orange to put them in front 61-60 with 5:13 left, Lechlitner hit a baseline jumper to break a 64-all tie and followed with a runner in the lane, her only baskets of the game, as the 16th-ranked Irish scored 10 straight points and beat No. 21/23 Syracuse, 79-67, on Feb. 16, 2008, at the Carrier Dome.

Charel Allen had 22 points and a seasonhigh 12 rebounds and Erica Williamson had 14 points and a season-best 11 rebounds to pace Notre Dame. In the decisive final minutes, Morrow missed a baseline jumper, Jones and Vaida Sipaviciute were called for fouls, and Jones committed a turnover to halt the Orange attack.

Morrow led the Orange with 19 points, Nicole Michael had 14 points and six rebounds, and Sipaviciute had 12 points. Jones, the team's

National



leading scorer at 16 points, finished with just four on 1-for-12 shooting for the Orange, who lost for only the second time in 12 home games all season.

Notre Dame outrebounded Syracuse 45-31, including a 20-14 margin on the offensive glass.

# **Other Notre Dame-Syracuse** Series Tidbits

- After dropping their first-ever game at Syracuse, the Irish have won their last 10 series games in central New York, including their two prior visits to the Carrier Dome (both by 12 points in 2006 and 2008).
- Notre Dame has scored at least 70 points in 19 of the 24 series games with Syracuse, while the Orange have topped that mark three times in the series (most recently in last year's 90-79 Irish victory in South Bend).
- With the exception of last year's outing, the Irish defense has played a key role during its current nine-game series winning streak. Notre Dame has limited Syracuse to 55.2 points per game in that stretch, including two games of 35 points or fewer.
- Syracuse is one of eight programs against whom Notre Dame has at least 20 series wins; the others are Marquette (28), Georgetown/Valparaiso (23), Dayton/Detroit (22), Loyola-Chicago (21) and Xavier (20).
- In five of the past six games vs. Syracuse, Notre Dame has had at least one player set (at the time) a new career scoring high -Breona Gray (17 on Jan. 5, 2005), Charel Allen (17 on Jan. 19, 2005), Lindsay Schrader (24 on Jan. 31, 2006), Melissa Lechlitner (18 on Jan. 20, 2007) and Becca Bruszewski (20 on Feb. 24, 2009). All but Bruszewski eclipsed those point totals later in their careers.
- Notre Dame junior forward Devereaux Peters and Syracuse junior guard Erica Morrow both played in the 2007 McDonald's High School All-America Game in Louisville. Peters had one point, five rebounds and two blocks as a reserve for the West squad, while Morrow came off the bench to tally four points, three rebounds and three steals for the East team in a 105-76 victory.
- While Irish senior center Erica Williamson now calls Charlotte, N.C., home, she spent many of her formative years in Rochester, N.Y., and attended Honeoye Falls-Lima High School for her first three prep seasons (helping the school win a state title in 2005) before her family moved to Charlotte that summer. Williamson (who has registered two of her four career double-doubles in the past two seasons vs. Syracuse) has expressed an interest in returning to the area, as the aspiring broadcaster intends to apply to graduate school at SU's renowned S.I. Newhouse School of Public Communications.

### **Empire (State) Records**

4

Notre Dame is 46-4 (.920) all-time against New York-based teams, including a 17-3 (.850) record when playing on the road. The Irish are facing their second of three New York schools this season, having defeated Iona, 80-45 back on

# Notre Dame In the Polls

### Associated Press Poll

Associated Press Poll					
			Weeks	s Ranked	Ŏ
Week	Points	Rank	09-10	All Time	sllo
Oct. 30, 2009 (Pre)	799	4	1	179	
Nov. 16, 2009	844	5	2	180	
Nov. 23, 2009	833	5	3	181	
Nov. 30, 2009	850	5	4	182	L
Dec. 7, 2009	900	3	5	183	
Dec. 14, 2009	900	4	6	184	
Dec. 21, 2009	913	3	7	185	
Dec. 28, 2009	923	3	8	186	
Jan. 4, 2010	918	3	9	187	
Jan. 11, 2010	923	3	10	188	
Jan. 18, 2010	852	4	11	189	
Jan. 25, 2010	890	3	12	190	
SEASON HIGHS	923	3	12*	50*	

### ESPN/USA Today/WBCA Coaches' Poll

20110/00/170000		oouone		
			Weeks	s Ranked
Week	Points	Rank	09-10	All Time
Nov. 4, 2009 (Pre)	438	7	1	171
Nov. 17, 2009	578	6	2	172
Nov. 24, 2009	608	6	3	173
Dec. 1, 2009	614	6	4	174
Dec. 8, 2009	669	4	5	175
Dec. 15, 2009	677	4	6	176
Dec. 22, 2009	704	3	7	177
Dec. 29, 2009	717	3	8	178
Jan. 5, 2010	714	3	9	179
Jan. 12, 2010	717	3	10	180
Jan. 19, 2010	655	5	11	181
Jan. 26, 2010	702	3	12	182
SEASON HIGHS	717	3	12*	12*
* - current streak of polls	annearances			

Nov. 22 at Purcell			× 1
Nov. 22 at Purcell Pavilion. Following the Syr- acuse game, Notre Dame will visit St. John's on Feb. 16. Coincidentally, those two squads also ac- count for all four New York wins over	ND vs. Sta Army Canisius Fordham Iona St. John's <b>♦Syracuse</b> TOTAL	te of Ne <u>Overall</u> 1-0 1-0 3-0 18-2 <u>22-2</u> 46-4 (.920)	w York <u>Road</u> 0-0 0-0 0-0 7-2 <u>10-1</u> 17-3 (.850)
Notre Dame (two for			

each school - three road, one neutral site).

# Schrader Added To State Farm Wade Trophy Watch List

fifth-year senior guard/tri-captain Lindsay Schrader was one of seven players added to the 2009-10 State Farm Wade Trophy Watch List, it was announced Thursday by the Women's Basketball Coaches Association (WBCA). Schrader and her fellow mid-season additions earned their spots on this year's Wade Watch List by virtue of their on-court performances to date during the '09-10 campaign, and they expand the player pool for this season's national playerof-the-year award to 32, as selected by the State Farm Wade Trophy Committee.

Schrader, a preseason all-BIG EAST Conference selection and three-time BIG EAST Weekly Honor Roll choice this year, becomes the fifth Notre Dame player named to the Wade Watch List in the past seven seasons, and the first since Charel Allen in 2007-08.

In addition, Schrader is the third Notre Dame player this season to earn a place on a national player-of-the-year award watch list. Senior guard/tri-captain Ashley Barlow was both

# **Associated Press Poll**

• Ja	anuary 25, 2010: Poll #12			
	Team (First-Place Votes)	Rec	Pts	LW
1	♦Connecticut (40)	19-0	1,000	1
2	Stanford	17-1	960	2
2 3	NOTRE DAME	17-1	890	<b>4</b> 5
4	Ohio State	20-1	854	5
5	Tennessee	17-2	832	3
6	Nebraska	17-0	826	7
7	Duke	17-3	754	6
8	Texas A&M	15-2	694	9
9	Georgia	18-2	691	8
10	Xavier	14-3	600	11
<u>11</u>	♦Oklahoma	14-4	569	13
12	North Carolina	15-3	527	14
13	Florida State	18-3	515	15
14	Baylor	14-4	480	10
15	Oklahoma State	16-3	458	12
16	♦West Virginia	18-2	441	16
17	♦Georgetown	17-2	369	19
18	LSU	14-4	348	18
19	Texas	13-6	184	20
20	TCU	14-4	181	23
21	Virginia	14-5	169	25
22	Iowa State	15-3	94	_
<u>23</u>	Penn State	15-4	84	_
24	Wisconsin-Green Bay	16-2	81	17
25	Georgia Tech	16-5	77	22
	ers Receiving Votes: ♦Michie Kentucky 53, ♦Vanderbilt 34			

sissippi 30, USC 13, Vermont 12, Hartford 11, Davton 6, Temple 6, Duquesne 3, Marist 3, Wisconsin 3, **Syra**cuse 2, Miami (Fla.) 1, SMU 1.

# ESPN/USA Today/WBCA Coaches' Poll

January 26, 2010: Poll #12

- 0	andary 20, 2010.1 01 #12			
	Team (First-Place Votes)	Rec	Pts	LW
1	Connecticut (31)	19-0	775	1
	Stanford	17-1	742	2
2 3	NOTRE DAME	17-1	702	2 5
4	Nebraska	17-0	676	6
5	Tennessee	17-2	649	3
6	Ohio State	20-2	585	4
7	Duke	17-3	577	7
8	Texas A&M	15-2	552	9
9	Georgia	18-2	547	8
10	Xavier	14-3	504	10
11	♦West Virginia	18-2	435	11
12	♦Oklahoma	14-4	429	13
13	North Carolina	16-3	401	15
14	Florida State	18-3	372	16
15	♦Georgetown	17-2	338	18
16	Baylor	14-4	312	12
17	Oklahoma State	16-3	249	17
18	Iowa State	15-3	210	21
19	LSU	14-4	184	19
20	Virginia	14-5	167	22
21	TCU	14-4	141	24
22	Wisconsin-Green Bay	16-2	138	14
23	Kentucky	16-3	100	25
24		14-6	77	20
25	Texas	13-6	49	23
Oth	ore Receiving Votes: Penn St		wraque	o 16

Others Receiving Votes: Penn State 25, **Syracuse 16**, Hartford 16, Gonzaga 15, ♦Michigan State 10, Gardner-Webb 9, James Madison 9, **St. John's 8**, Dayton 8, Wisconsin 8, Vermont 6, **Rutgers 5**, East Carolina 5, Tulane 5, Georgia Tech 4, Temple 4, 
Marquette 3, Marist 2, Mississippi 2, **DePaul 1**, **Purdue 1**, Fresno State 1, Miami (Fla.) 1.

IW = last week

♦ = 2009-10 Notre Dame opponent



Syracuse Series





Notre D	ame Leads S	eries	22-2
Date	Site	Result	Score
1/16/88	Notre Dame	W	81-64
2/4/89	Syracuse	L	56-63
12/8/90	Notre Dame	W	71-66
12/31/91	Syracuse	W	81-60
1/10/96	Notre Dame	W	91-52
3/3/96	Storrs, Conn. <sup>1</sup>	W	70-55
1/15/97	Syracuse	W	72-45
2/6/97	Notre Dame	W	90-73
1/21/98	Syracuse	W	87-69
1/26/99	Syracuse	W	94-61
2/17/99	Notre Dame	W	82-60
1/15/00	Notre Dame	W	71-56
2/14/01	Syracuse	W	75-61
1/29/02	Notre Dame	W	71-46
3/3/02	Piscataway, N.J. <sup>1</sup>	L	79-84
3/4/03	Syracuse	W	62-54
1/21/04	Syracuse	W	64-35
3/2/04	Notre Dame	W	54-33
1/5/05	Notre Dame	W	75-58
1/19/05	Syracuse	W	74-61
1/31/06	Syracuse*	W	67-55
1/20/07	Notre Dame	W	83-55
2/16/08	Syracuse*	W	79-67
2/24/09	Notre Dame	W	90-79

1 = BIG EAST Championship (quarterfinal)

\* = Game played at Carrier Dome

Series Scoring	Total	Average
Notre Dame	1,819	75.8
Syracuse	1,412	58.8

Current Win Streak: Notre Dame - 9 games Muffet McGraw vs. Syracuse: 22-2 Quentin Hillsman vs. Notre Dame: 0-3 McGraw vs. Hillsman: McGraw leads 3-0 ND Biggest Win: 39 (91-52 on 1/10/96) SU Biggest Win: 7 (63-56 on 2/4/89) ND Longest Win Streak: 12 (1990-2002) SU Longest Win Streak: 1, twice (1989; 2002)

### THE TALE OF THE TAPE

	ND	SU
Overall/BIG EAST record	18-1/5-1	16-4/3-4
AP/ESPN-USA Today rank	3/3	rv/rv
SCORING		
Points scored per game	79.9	73.5
Points allowed per game	59.6	55.0
Field goal percentage	.452	.437
Three-point percentage	.348	.351
Free throw percentage	.682	.679
REBOUNDING		
Rebounds per game	41.3	45.8
Opponent rebs. per game	35.2	34.7
Rebounding margin	+6.1	+11.1
<u>OTHER</u>		
Assists per game	18.5	15.8
Turnovers per game	17.3	20.0
Assist/turnover ratio	1.07	0.79
Blocked shots per game	3.4	5.0
Steals per game	13.8	8.7

EIG EAST a preseason Naismith Trophy candidate and a midseason John R. Wooden Award Top 20 choice, while freshman guard **Skylar Diggins** joined Barlow on this year's preseason Naismith Trophy candidate slate.

Schrader currently ranks second on the team in scoring (11.6 ppg.) and is tops in rebounding (career-high 7.9 rpg./seventh in the BIG EAST), while also owning a career-best .557 field goal percentage (good for sixth in the league) and five double-doubles (also sixth in the BIG EAST), three coming in wins against ranked opponents.

For her career, Schrader ranks 16th all-time at Notre Dame with 1,278 points, eighth in rebounds (751) and games started (110), and first for double-doubles by a guard (16), while she maintains an active streak of 68 consecutive starts that is only six away from moving her into the top five at Notre Dame in that category.

A two-time all-BIG EAST selection, including a first-team honoree in 2008-09, Schrader is in her second season as a team captain for the Fighting Irish. She is finishing up work on her bachelor's degree in management-consulting from Notre Dame's Mendoza College of Business, having twice earned recognition on the BIG EAST All-Academic Team for her success in the classroom.

### Diggins, Schrader Honored By BIG EAST

For the third time this season and the second time in three weeks, freshman guard **Skylar Diggins** has been selected as the BIG EAST Conference Freshman of the Week, it was announced Monday by the conference office. Diggins becomes just the fourth Fighting Irish rookie ever to earn three BIG EAST Freshman of the Week citations in a single season, joining **Ruth Riley** (three in 1997-98), **Alicia Ratay** (six in 1999-2000) and fellow Washington High School alum **Jacqueline Batteast** (six in 2001-02).

In addition, fifth-year senior guard/tri-captain Lindsay Schrader notched her own triple on Monday, making her third appearance on the BIG EAST Weekly Honor Roll this season after both she and Diggins helped the No. 3/5 Fighting Irish to a pair of comeback victories in BIG EAST play last week, including their fifth win over a ranked opponent this year.

Diggins also earned BIG EAST Freshman of the Week honors back on Nov. 23 and Jan. 11, and was chosen for a place on the BIG EAST Weekly Honor Roll on Nov. 30. Meanwhile, Schrader nabs the sixth BIG EAST Weekly Honor Roll citation of her career, the most by any Notre Dame player since the Honor Roll was created in 2005-06. Schrader is one of four different Fighting Irish players to make the conference's Weekly Honor Roll this season, joining Diggins, and senior guards/tri-captains **Ashley Barlow** — a two-time honoree on Nov. 23 and Dec 21 — and **Melissa Lechlitner**, who was tapped for a place on the Jan. 11 Honor Roll.

Last week, Diggins averaged 17.5 points, 3.0 rebounds, 2.5 assists and 2.0 steals per game with a .538 field goal percentage (14-of-26) and a .500 three-point percentage (3-of-6), as Notre Dame erased a 12-point first-half deficit to win at Louisville, 78-60, before wiping out a 13-point second-half deficit for a 74-66 home win over No. 16/11 West Virginia. Diggins scored 15 of her

team-high 20 points at Louisville in the second half, making 8-of-13 shots in the win. On Sunday against WVU, Diggins got the Fighting Irish going with eight quick points in the first half, then converted seven crucial points in a 2:06 span late in the second half, finishing with 15 points (6-13 FG) and a team-high four steals.

Schrader played an equally pivotal role in Notre Dame's success last week, averaging a doubledouble with 14.0 points and 11.0 rebounds per game, as well as a .786 field goal percentage (11-of-14). She opened with 12 points (5-6 FG) and a game-high 10 rebounds at Louisville, before dropping in 13 of her team-high 16 points against West Virginia in the second half, and adding a game-high 12 rebounds. Schrader now has logged double-doubles in three of her last four games, giving her five on the season and 16 in her career.

### **48 Hours**

Since the start of last season, Notre Dame has played eight times when it has had a short one-day break (or less) between games, including three games in three days over this year's Thanksgiving weekend at the Paradise Jam in the U.S. Virgin Islands. However, when faced with such a tight turnaround, the Irish have risen to the occasion, going 7-1 (.875) on the back half of these two-game (or more) blitzes, with the only loss coming in last year's BIG EAST Championship quarterfinals (58-47 vs. Villanova in Hartford, Conn.).

This season, Notre Dame is 3-0 in these 48hour challenges, winning twice at the Paradise Jam (South Carolina and No. 20/17 Oklahoma), and then at home on New Year's Eve vs. No. 18/16 Vanderbilt (returning from a road trip to Central Florida less than two days earlier).

The Irish will have at least three more tight turnarounds this season, beginning this weekend with their Syracuse/Rutgers road swing, before home/away splits with DePaul (Feb. 14) and at St. John's (Feb. 16), and at Seton Hall (Feb. 27) and vs. Connecticut (March 1).

### Tough Enough

Notre Dame already has faced a rigorous schedule through the first two months of the 2009-10 season, taking on six ranked opponents in its first 19 games. The Irish also have risen to that challenge quite well, winning five of those six contests (Michigan State, San Diego State, Oklahoma, Vanderbilt and West Virginia), including three victories away from home (MSU, SDSU and OU).

Four of Notre Dame's five wins over ranked opponents came during the non-conference portion of the schedule, marking the second consecutive year in which the Irish defeated four Top 25 nonconference foes.

### Making The Right Adjustments

While Notre Dame's tradition of success with the halftime lead is well-documented (see related note later in this package), the Irish also have shown a propensity for being able to bounce back with strong second-half showings.

In the past five games, Notre Dame has outscored its opponents by an average of nearly 12 points per game (including 16.3 ppg. in the past

Sundav Mondav

Tuesday

Thursday Friday

Saturday

Wednesday

Time of Game

Day games (before 6 p.m local time)

Day of the Week

ğ

5

Trends



1-0

4-0

2-0

3-0

1-0

3-1

three outings), shooting .478 from the floor, averaging just 6.2 turnovers and owning a +4.6 rebound margin in the final 20 minutes.

≬∏ Ґ∦┨ ᢓ¯ ≬ ℤ ₄ ∇ ҝ<sup>′</sup>ѧ

The Irish have won the second half by double digits in four of those five games and played topranked Connecticut nearly even in the second half (28-27 UConn), going up primarily against the Huskies' starting five until the closing moments.

## **Comeback Kids**

Notre Dame has rallied from a double-digit deficit to win three times this month. The Irish erased a 10-point first-half margin at Purdue on Jan. 4, followed by a 12-point first-half spread at Louisville on Jan. 19, and most recently, they wiped out a 13-point second-half gap at home against West Virginia on Jan. 24.

The three double-digit comeback victories are the most for Notre Dame in a single season since 2002-03, when it came back to win at West Virginia (trailed by 14), at Providence (trailed by 10) and at home vs. Seton Hall (trailed twice by 12).

### Spread The Wealth

Notre Dame has seen seven different players led the team in scoring, rebounding and assists this season.

In addition, 11 of the 13 players on the Irish roster have scored in double figures at least once this season, including sophomore guard Fraderica Miller, and freshman guards Skylar Diggins and Kaila Turner, who each topped the 10-point mark for the first time in their careers.

### **Stat Sheet Stuffers**

Another sign of Notre Dame's versatility is seen in the number of "5-5-5" games (5 or more in points, rebounds, assists, blocks and/or steals) posted by its players this year.

Junior guard Brittany Mallory (Arkansas-Pine Bluff, Oklahoma and Vanderbilt) has a team-high three 5-5-5 games, while senior guard Ashley Barlow (Iona and South Florida) and freshman guard Skylar Diggins (UAPB and Charlotte) have two 5-5-5 outings apiece, and junior forward Becca Bruszewski (Louisville) and sophomore guard Natalie Novosel (Eastern Michigan) each have one.

### Taking What We Can Get

Fueled by a renewed attention to defense this offseason, Notre Dame has been in the taking mood this year, forcing its opponents into at least 20 turnovers in 16 of 19 games thus far, with Irish foes averaging 25.1 giveaways per game.

In a two-game stretch bookending the Christmas holiday, Notre Dame harassed its opponents into a combined 79 turnovers (43 by Charlotte on Dec. 20 and 36 at UCF on Dec. 29).

Charlotte's 43 turnovers tied for the secondmost opponent giveaways in a game in school history and the most since Dec. 8, 1981, when the Irish forced sister school Saint Mary's (Ind.) into 43 turnovers during the program's second season at the Division I level. The Notre Dame record for opponent turnovers in a game is 48

by Southern Illinois-Edwardsville on Jan. 11, 1980, at DeKalb, Ill.

The Irish also are making even the most disciplined teams fall victim to their aggressive defensive style. Villanova came into its Jan. 9 game with Notre Dame ranked second in the nation with just 12.6 turnovers per game, but the Irish dogged the Wildcats into 34 turnovers (17 in each half).

Notre Dame has been especially hard on opponents in 11 home games this season, forcing 27.6 turnovers per game (at least 25 in seven Purcell Pavilion contests) while holding visitors to 54.8 points a night.

### **The Five-Finger Discount**

According to Friday's NCAA statistical report, Notre Dame ranks third in the nation in steals (13.8 spg.). The Irish have posted double-digit steal totals in 13 of their 19 games this season, including five 20-steal efforts.

### **Glass Houses**

Notre Dame, Connecticut and Providence are the only three BIG EAST teams with at least two current players having 500+ career rebounds. Irish fifth-year senior guard/tri-captain Lindsay Schrader is tied for ninth all-time at Notre Dame with 730 boards, while senior guard tri-captain Ashley Barlow has 572 caroms.

The Irish will soon join UConn and have a third player in this group, as senior center Erica Williamson has 490 career rebounds.

### Getting The Jump

At 15-0, Notre Dame got off to the second-best start in the program's 33-year history. The only time the Irish opened with a better record that this season was in 2000-01, when they reeled off a school-record 23 consecutive wins en route to a 34-2 final record and the program's first national championship.

### **Streak Stats**

Notre Dame's season-		
opening 15-game win- ning streak tied for the third-longest success string in program his- tory (at any time), and it was the longest since the school-record 23-	1	Longest ng Streaks 2000-1 1999-200 <b>2009-</b> 1990-1 1989-1
lne school-record 23-		

game run to begin the 2000-01 season.

### **Road Warriors**

Notre Dame is 24-10 (.706) in true road games since the start of the 2007-08 season, including a 4-1 record this year.

In addition, seven of the past eight road losses for the Irish have been decided by an average of 8.4 points per game (all by 12 points or fewer), including all five road setbacks last season (average margin of 8.6 ppg.).

Notre Dame posted 10 wins on the road in each of the past two years, marking just the second time in school history the Irish have logged double-digit win totals away from home in consecutive seasons (11 wins in 1989-90; 10 wins in 1990-91).

Night games (6 p.m. or later local time)	8-1
Location	
Home games	11-0
Road games	4-1
Neutral site games	3-0
Halftime score	
Leading at the half	15-0
Tied at the half	1-0
Trailing at the half	2-1

### Individual scoring

Two or fewer double-figure scorers	3-1
Three double-figure scorers	4-0
Four double-figure scorers	8-0
Five or more double-figure scorers	3-0

### Rebounding margin

Grab more rebounds than opponents	13-0
Grab same number of rebounds	0-0
Grab fewer rebounds than opponents	5-1

### Field goal shooting

Higher pct. than opponent	14-0
Lower pct. than opponent	4-1
Same pct. as opponent	0-0
Shoot 45% or better	11-0
Shoot less than 45%	7-1
Hold opponent under 40%	7-0

### Free throw margin

14-0
2-0
2-1

### Turnovers

Commit fewer turnovers	17-0
Commit same number of turnovers	0-0
Commit more turnovers	1-1

### Miscellaneous

Vs. Top 25 (AP or ESPN/USA Today polls)	5-1
On commercial television	7-1
In white jerseys	13-0
In alternate white jerseys (green trim)	0-0
In alternate white jerseys (pink trim)	0-0
In blue jerseys	5-0
In green jerseys	0-1

### Margin of Victory

2000-01

2009-10

1990-91 1989-90

1999-2000

1-5 points	4-0
6-10 points	3-0
11-15 points	0-0
16-20 points	2-0
21+ points	9-1
In overtime games	0-0

Conterence Attiliation	
Atlantic 10	1-0
BIG EAST	5-1
Big Ten	2-0
Big 12	1-0
Conference USA	1-0
Horizon League	1-0
Metro Atlantic Athletic	1-0
Mid-American	1-0
Mountain West	1-0
Southeastern	2-0
Southwestern Athletic	1-0
Summit League	1-0

Month	
November	6-0
December	6-0
January	6-1
February	0-0
March	0-0



### **Notre Dame Ouick Facts**

Notre Dame Quick Facts	_
Official Name: University of Notre Dame	_
Location: Notre Dame, Ind.	_
Enrollment: 8,371 (undergraduate) / 11,733 (overall)	_
Founded: 1842	
Colors: Gold and Blue	_
Nickname: Fighting Irish	_
School Fight Song: Notre Dame Victory March	_
Conference: BIG EAST	_
Arena: Purcell Pavilion at the Joyce Center (cap. 9,149	
President: Rev. John I. Jenkins, C.S.C.	_
Provost: Thomas G. Burish	_
Executive Vice President: John Affleck-Graves	_
NCAA Faculty Representative: Patricia Bellia	_
Director of Athletics: Jack Swarbrick	_
Senior Deputy Athletics Director/SWA: Missy Conbo Associate Athletics Director (WBB): Jill Bodensteiner	
Head Coach: Muffet McGraw (Saint Joseph's (Pa.) '77) Record: 602-239 (.716) - 28th season	
At Notre Dame: 514-198 (.722) - 23rd season	
At Purcell Pavilion: 257-51 (.834)	_
Associate Head Coach:	
Jonathan Tsipis (North Carolina '96) - 7th season	_
Assistant Coaches:	
Angie Potthoff-Barber (Penn State '97) - 5th season	1
Niele Ivey (Notre Dame '00) - 3rd season	_
Coordinator of Basketball Operations:	
Stephanie Menio (Pittsburgh '04) - 5th season	_
Administrative Assistant: Tinia Scott	_
Athletic Trainer: Anne Marquez	_
Strength & Conditioning Coach: Craig Cheek	_
Academic Counselor: Chad Grotegut	_
Equipment Manager: Kathy Speybroeck	_
Student Managers:	
Tom Bascik (Sr., Colonia, N.J.)	
Bryant Welters (Sr., McLean, Va.)	

### Women's Basketball History 33rd Season: 1st game, Dec. 3, 1977 vs. Valparaiso (W, 48-41) All-Time Record: 678-297 (.695) **Record At Purcell Pavilion:** 33rd season, 334-85 (.797) Record In The BIG EAST: 15th season, 181-57 (.761) Conference/Membership Affiliations: AIAW D-III independent (1977-78 through 1979-80) AIAW D-I independent (1980-81) NCAA D-I independent (1981-82 through 1982-83) North Star (1983-84 through 1987-88) \*Midwestern Collegiate (1988-89 through 1994-95) BIG EAST (1995-96 to present) **Regular-Season Conference Championships (8):** North Star - 1985, 1986 \*Midwestern Collegiate - 1989, 1990, 1991, 1994, 1995 BIG EAST - 2001 **Conference Tournament Championships (5):** North Star - N/A \*Midwestern Collegiate - 1989, 1990, 1991, 1992, 1994 BIG EAST - None NCAA Championship Appearances (16): National Champion - 2001 Final Four - 1997, 2001 Elite 8 - 1997, 2001 Sweet 16 - 1997, 1998, 2000, 2001, 2003, 2004, 2008 Berths - 1994, 1996-2009 **Consecutive NCAA Championship Appearances:** 14 (1996-2009) NIT Appearances (4): 1986 (3rd place), 1989 (7th place), 1991 (8th place), 1995 (3rd place) **Consecutive Postseason Appearances:** 16 (1994-2009); 15 NCAAs, 1 NIT \* - now known as the Horizon League

# **Polling Station**

Notre Dame is ranked third in the latest Associated Press poll, appearing in the top five for the 12th consecutive week - it's the secondlongest run in the AP Top 5 in program history, and the longest for the Irish since the 2000-01 season, when Notre Dame was a top-five fixture for the final 17 weeks.

In addition to their current poll appearance run of 50 consecutive weeks (the second-longest in school history behind a 56-week stretch from 1998-2002), the Irish have spent a total of six weeks this year at a season-high No. 3 ranking. That is Notre Dame's highest poll position since the week of Nov. 29, 2004, when the Irish also were ranked third.

What's more, Notre Dame's No. 4 preseason ranking on Oct. 30 was its the highest ever, topping its No. 6 debut in the 2000-01 poll.

With their current poll position, the Irish now have appeared in the top 10 of the AP poll during 10 of the past 14 seasons (1996-97 through 2009-10).

Notre Dame has been ranked in the AP poll for 190 weeks during the program's 33-year history, with every one of those appearances coming in the Muffet McGraw era (since 1987-88). McGraw ranks 13th among all active NCAA Division I head coaches for weeks in the AP poll, and also is 22nd all-time in that category.

	ctive D-I Coach	es
1.	Summitt (Tenn)	573
2.	Landers (UGa)	443
3.	Stringer (RU)	388
11.	Chancellor (LSU)	254
12.	Blair (TAMU)	220
13.	♦McGraw (ND)	190
	-Time D-I Coac	
All 1.	-Time D-I Coac Summitt (Tenn)	<b>hes</b> 573
1.	Summitt (Tenn)	573 443
1. 2. 3.	Summitt (Tenn) Landers (UGa)	573 443
1. 2. 3.	Summitt (Tenn) Landers (UGa) Conradt (Texas)	573 443 395
1. 2. 3. 20. 21.	Summitt (Tenn) Landers (UGa) Conradt (Texas) Grentz (Illinois)	573 443 395 225

most recent team coached is listed

AP Poll Appearances

In addition, the Irish

are checking in at No. 3 in the current ESPN/ USA Today/WBCA coaches' poll. After a oneweek dip to fifth, Notre Dame is back up to a season-high third for the fifth time in six weeks in the ESPN/USA Today poll, the highest Notre Dame has been ranked in the coaches' survey since the 2004-05 season, when the Irish were third for two separate weeks (Nov. 30 and Jan. 5) during the year. It also was the first time they were in the top three in consecutive weeks since the final 14 weeks of the 2000-01 season (capped by a No. 1 ranking in the final poll after winning the national championship).

This marks the second consecutive season Notre Dame has been ranked in the top 10 of the ESPN/USA Today/WBCA poll, as well as eight of the past 12 campaigns (1998-99 to present).

Notre Dame was ranked in the coaches' survey for 38 consecutive weeks before falling just outside the Top 25 in the final poll of last season. With their No. 3 ranking this week, the Irish have appeared in the coaches' poll for 182 weeks during their history (all coming during McGraw's tenure).

### More Polling Data

Notre Dame head coach Muffet McGraw is one of 27 people in NCAA Division I women's basketball history who have both played for and coached a team that has appeared in the Associated Press Top 25 poll.

### 2009-10 Notre Dame Top Bench Scorers

Player	Points	Opponent/Date
Brittany Mallory	22	Valparaiso, 12/12/09
Skylar Diggins	21	vs. San Diego State, 11/26/09
Skylar Diggins	17	lona, 11/22/09
Brittany Mallory	16	at UCF, 12/29/09
Brittany Mallory	15	vs. San Diego State, 11/26/09
Brittany Mallory	15	vs. Oklahoma, 11/28/09
Skylar Diggins	14	ArkPine Bluff, 11/15/09
Natalie Novosel	12	Valparaiso, 12/12/09
Natalie Novosel	12	South Florida, 1/12/10
Devereaux Peters	12	at Connecticut, 1/16/10
Natalie Novosel	12	Providence, 1/27/10
Game-high scorers in italics	1	

**AP Poll Appearances** 

As Player & Coach

(active coaches only)

June Daugherty (Wash. St.)

MaChelle Joseph (Ga. Tech)

Joanne McCallie (Duke)

Muffet McGraw (ND)

Katie Meier (Miami-Fla.)

Dawn Staley (S. Carolina)

Charli Turner Thorne (Ariz, St.)

Coquese Washington (Penn St.)

Terri Williams-Flournoy (G'town)

NOTES: Current teams listed ... all

coaches shown have made AP poll with current teams except Daugherty (did so at Boise State and Washing-

ton), Olivier (UCLA) and Staley (Temple) ... Butler, Larry and Olivi coaching at their alma maters.

Kim Mulkey (Baylor)

Kathy Olivier (UNLV)

Kathy McConnell-Miller (Colo.)

Amanda Butler (Florida)

Nell Fortner (Auburn)

Wendy Larry (ODU)

Besides her 190 AP poll appearances while coaching at Notre Dame, McGraw was the starting point guard at Saint Joseph's (Pa.) as a senior in 1977, helping the Hawks rise to No. 3 in the nation.

Of the 27 people on this list, 15 currently are NCAA Division I head coaches (see accompanying chart), including former Irish point guard and assistant coach Coquese Washington ('92), who helped Notre Dame to its first-ever AP poll ranking in 1990-91, and is in her third season as head coach at Penn State, guiding the Lady Lions into this week's AP poll at No. 23.

### Game #19 Recap: Providence

Although No. 3 Notre Dame didn't solve its problem of starting slow, it looked a lot better in the first half against Providence than in its past three games.

The Fighting Irish (18-1, 5-1 BIG EAST), who had fallen behind by double digits in their previous three games, trailed for just 13 seconds after Providence scored the first basket and broke the game open with a 13-2 run midway through the first half en route to an 84-59 victory Wednesday night at Purcell Pavilion.

"I thought we were a little sloppy. I didn't think we had quite the intensity maybe that we needed to start the game," Notre Dame coach Muffet McGraw said. "But overall, offensively, I thought we did some good things."

Lindsay Schrader scored 12 of her 14 points in the second half, Natalie Novosel had 12 and Becca Bruszewski, Skylar Diggins and Ashley Barlow had 10 points each.

"I don't know what's the deal," Schrader said. "Our team doesn't really kick it into second gear until the second half, that's me included. I don't know."

Notre Dame's backups outscored Providence's 31-13.

"We're wearing people down in the second half because of the depth we have," McGraw said.

Providence coach Phil Seymore said the

erlatives

BIG

EAST

Fa

Irish are a joy to watch, except for when on the opposing bench.

"They do a wonderful job of passing. They all have a lot of intangibles individually with that team. They're very skilled, shoot the ball really well. I think that's what makes them a very good basketball team," he said. "It's not like they have enormous height or anything like that. They really are one unit. They really play together."

The Irish had 23 assists on 32 baskets while the Friars had nine assists on 22 baskets with 26 turnovers.

When Providence (12-8, 3-4) tied the game at 12 on a basket inside by **Trinity Hull**, Novosel answered with a three-pointer to spark a 13-2 run by the Irish. The Irish led 35-22 at halftime, then opened the second half with a 5-0 burst to take an 18-point lead.

"They did a lot of different things to disrupt the way we play," Seymore said. "They threw a lot of different things at us that threw our rhythm off. We never had a chance to settle in."

**Chelsea Marandola**, Providence's leading scorer at 18.3 points a game, was held to three shots and two points in the first half. She scored five of her 18 points during a 7-0 run by the Friars that cut the lead to 50-38.

"They did a real good job of getting out on her," Seymore said. "They were forcing her to put the ball on the floor and make plays."

**Emily Cournoyer** added 12 points for Providence and **Mi-Khida Hankins** had 10. The Friars, who had been leading the BIG EAST in three-point field goal percentage in league games at 37.1 percent, were 0-for-9 in the first half and 3-for-16 for the game.

### **Noting The Providence Game**

- Notre Dame improves to 18-0 all-time against Providence, including a 9-0 record against the Friars at Purcell Pavilion; PC and Cincinnati (5-0) are the two BIG EAST Conference programs the Fighting Irish have not lost to (minimum of five games played).
- Notre Dame has scored at least 80 points in 10 of the 18 series games with Providence, while holding the Friars to 60 points or fewer for the 12th time in the past 15 series games (after PC topped the 70-point mark in its first three matchups with the Fighting Irish in 1996 and 1997).
- Notre Dame has won 15 of the 18 series games with Providence by double figures, including eight of nine in South Bend.
- The Fighting Irish fielded at least five doublefigure scorers for the third time this season, and first since Dec. 8 vs. IPFW.
- Notre Dame forced at least 20 opponent turnovers for the 15th time in 18 games this season (eighth 25-takeaway night), while logging double-digit steals for the 13th time this year.
- Sophomore guard **Natalie Novosel** tied her season high with 12 points, matching her output against Valparaiso (Dec. 12) and South Florida (Jan. 12).
- Fifth-year senior guard/tri-captain Lindsay Schrader took over sole possession of eighth place on Notre Dame's career rebounding list with 751 boards, passing Shari Matvey (742 from 1979-83).

- Schrader also narrowly missed becoming the first Fighting Irish player in six years to record three consecutive double-doubles, a feat last pulled off by Jacqueline Batteast in the 2004 NCAA Championship (vs. Missouri State, Middle Tennessee and Penn State).
- Senior guard/tri-captain Ashley Barlow notched her 71st career double-digit scoring game, moving all alone into 10th place on the Fighting Irish all-time list (Matvey and Sheila McMillen [1995-99] each had 70 double-figure scoring nights).
- Senior guard/tri-captain Melissa Lechlitner posted her 22nd career five-assist game (fifth this year) and jumped into ninth place on the Notre Dame career assist chart with 336 helpers, one more than former teammate Tulyah Gaines had from 2004-08.
- Senior center **Erica Williamson** played a season-high 18 minutes and turned in her best offensive output since a 10-point game vs. Charlotte on Dec. 20.

### McGraw Earns 600th Career Win

Irish head coach **Muffet McGraw** reached her second important career milestone of the season

on Jan. 19, as she became the 19th Division I coach to record 600 career wins when the Irish posted a 78-60 victory at Louisville.

McGrawearned the milestone win in her 839th career game (she now has a 28-year mark of 602-239, .716), tying her

NCAA Division I Coaches Fastest To 600 Victories \*Geno Auriemma (UConn) 716 \*Pat Summitt (Tennessee) 734 Jody Conradt (Texas) 746 Tara VanDerveer (Stanford) 767 \*Robin Selvig (Montana) 771 \*Andv Landers (Georgia) 784 \*C. Vivian Stringer (Rutgers) 785 Rene Portland (Penn St.) 808 Joe Ciampi (Auburn) 809 ♦\*Muffet McGraw (ND) 839 Mike Granelli (St. Peter's) 839 <u>NOTE</u>: Amy Ruley (North Dakota State) earned her 600th win in her 755th game (2003-04) when NDSU was still a Division II member // \* - indicates active coach

with former Saint Peter's coach **Mike Granelli** as the 10th-fastest to the 600-win plateau in Division I history.

In honor of the historic 600th victory, Notre Dame fans at Purcell Pavilion held up signs with the number "600" on them when McGraw and her staff took the floor prior to the Jan. 24 win over No. 16/11 West Virginia. The visibly-moved Irish coach later called the scene "one of the top five moments" of her Notre Dame career.

### McGraw Joins Elite Notre Dame Club

With a 84-79 win over No. 23/24 San Diego State on Thanksgiving Day (Nov. 26) at the Paradise Jam in the U.S. Virgin Islands, Irish head coach **Muffet McGraw** reached a personal milestone, becoming the fourth coach in school history (in any sport) to register 500 victories while coaching under the Golden Dome. McGraw now has a record of 514-198 (.722) in 23 seasons at Notre Dame (1987-88 to present) and a 602-239 (.715) record in 28 seasons overall — including a fiveyear stint at Lehigh from 1982-87.

Fencing's **Michael DeCicco** (680-45 from 1962-86) and **Yves Auriol** (525-33 from 1986-2002), and baseball's **Jake Kline** (558-449-5 from 1934-75) are the only other members of the "Fighting Irish Five Hundred Club," with one able to connect 75 years of Notre Dame athletics history and success via just four de-

# Notre Dame Superlatives In The BIG EAST Era (1995-96 to present)

- Longest winning streak: 23 games (Nov. 17, 2000-Feb. 14, 2001)
- Longest BIG EAST winning streak: 11 games (Jan. 3-Feb. 14, 2001)
- Longest losing streak: 3 games, four times (most recently: Feb. 24-March 3, 2007) Longest BIG EAST losing streak: 3 games, twice
- (most recently: Feb. 24-March 3, 2007)
- Most points scored in a game: 111 vs. West Virginia, Jan. 7, 1999
- Most points scored in a BIG EAST game: 111 vs. West Virginia, Jan. 7, 1999
- Fewest points scored in a game: 38 vs. Villanova, Jan. 24, 2004
- Fewest points scored in a BIG EAST game: 38 vs. Villanova, Jan. 24, 2004
- Most points allowed in a game: 106 by Connecticut, Dec. 8, 1998
- Most points allowed in a BIG EAST game: 106 by Connecticut, Dec. 8, 1998
- Fewest points allowed in a game: 31, twice (MR: by Charlotte, Dec. 20, 2009)
- Fewest points allowed in a BIG EAST game: 31 by St. John's. Feb. 13, 2002
- Largest margin of victory: 59 vs. Charlotte (90-31), Dec. 20, 2009
- Largest margin of victory in BIG EAST game: 56 vs. Seton Hall (91-35), Jan. 31, 1998
- Largest margin of victory in home game: 59 vs. Charlotte (90-31), Dec. 20, 2009
- Largest margin of victory in road game: 53 at Central Michigan (94-41), Nov. 29, 2007
- Largest losing margin: 39 at Tennessee (89-50), March 17, 2002
- Most points allowed in a win: 93 by Illinois (101-93), Nov. 24, 1998
- Most points scored in a loss: 84 vs. Texas A&M (88-84, ot), Dec. 3, 1995
- Fewest points scored in a win: 38 vs. Villanova (38-36), Jan. 24, 2004
- Fewest points allowed in a loss: 48 vs. Villanova (48-45), Feb. 26, 2002
- Largest deficit overcome to win a game: 18 at
- Vanderbilt (59-57), Dec. 30, 2008 Largest deficit overcome to win a home game: 15 vs.
- Pittsburgh (72-65), Feb. 28, 2006 Largest lead given up in a loss: 17 vs. Texas Tech
- (69-65), March 25, 2000 Most consecutive points scored: 31 vs. Pittsburgh,
- Jan. 18, 1997
- Most consecutive points scored (start of game): 26 vs. Dayton, Dec. 13, 2003
- Highest field goal percentage: .680 (34-50) vs. Boston College, Feb. 12, 1997
- Lowest field goal percentage: .220 (13-59) at Seton Hall, March 1, 2005
- Highest three-point percentage: 1.000 (5-5) vs. Duke, Nov. 17, 2004
- Highest free throw percentage: 1.000 (18-18) at Valparaiso, Nov. 30, 2004
- Most three-point field goals made: 13, twice (most recently: at Miami (Fla.), Jan. 2, 2002)
- Most free throws made: 33, twice (most recently: vs. West Virginia, Feb. 4, 2007)

Most assists: 32 vs. Michigan State, Dec. 11, 1999 Most blocked shots: 16 vs. Boston College, Feb. 10, 2002

Most steals: 24 vs. Charlotte, Dec. 20, 2009 Most turnovers forced: 43 vs. Charlotte, Dec. 20, 2009 Fewest turnovers committed: 3 at Maryland, Nov. 16, 2007





### **G** Ashley Barlow

Preseason All-BIG EAST	
Preseason AP Honorable Mention All-American	
Preseason Naismith Trophy Watch List	
Midseason Wooden Award Top 20 List	
BIG EAST Weekly Honor Roll (Nov. 23, Dec. 21)	
	_

### **G Skylar Diggins**

Preseason BIG EAST Freshman of the Year
Preseason Naismith Trophy Watch List
Paradise Jam Island Division Most Valuable Player
BIG EAST Freshman of the Week
(Nov. 23, Jan. 11, Jan. 25)
BIG EAST Weekly Honor Roll (Nov. 30)

### **G Melissa Lechlitner**

Paradise Jam Island Division All-Tournament Team	
BIG EAST Weekly Honor Roll (Jan. 11)	

### **G Lindsay Schrader**

State Farm Wade Trophy Watch List
Preseason All-BIG EAST
BIG EAST Weekly Honor Roll (Dec. 7, Jan. 4, Jan. 25)

2009-10 Awards grees of separation (Kline to DeCicco to Auriol to McGraw).

McGraw reached two other mileposts on Dec. 2 vs. Eastern Michigan, as she coached her 700th game at Notre Dame, as well as her 300th at Purcell Pavilion.

As it turned out, that EMU game also saw the school honor McGraw with an on-court postgame celebration for her 500th win, capped by a visit from her 19-year-old son, Murphy, who secretly drove four hours from his college campus at Indiana University in Bloomington to surprise his mother with a bouquet of flowers and the game ball from her milestone win.

# **Keeping It Close To Home**

Although Notre Dame has traditionally had a national reputation in recruiting circles, in recent seasons, the Irish have found their strongest talent comes from right in their own backyard. In fact, of the 13 players on this year's Notre Dame roster, four are from Indiana, while five others are from states that border Indiana (including sophomore forward Erica Solomon, who lived in Oak Park, Mich., and graduated from Detroit Country Day School in 2008 before her family moved back to her birthplace of Charleston, W.Va., this past summer).

What's more, of the five current Notre Dame starters, four are from the state of Indiana - senior guard Ashley Barlow (Indianapolis), junior forward Becca Bruszewski (Valparaiso) and the all-South Bend backcourt of senior guard Melissa Lechlitner and freshman guard Skylar Diggins - while the fifth starter (fifth-year senior guard Lindsay Schrader) is from Bartlett, Ill., located right outside Chicago.

As if that weren't enough, the quartet of Barlow, Lechlitner, Bruszewski and Schrader have been mainstays in the Irish lineup for the past two seasons and have a combined total of 292 career starts between them.

Schrader reached a personal milestone on Dec. 12 against Valparaiso, becoming the 12th player in school history with 100 starting assignments in her career. Schrader now stands eighth in school history with 110 career starts, including a current streak of 68 in a row (putting her six away from moving into the Notre Dame top five in that category).

### **Experience Matters**

For the first time in Notre Dame women's basketball history, four players have hit the 100 games played mark in the same season. Senior guards/ tri-captains Ashley Barlow, Melissa Lechlitner and Lindsay Schrader, along with senior center Erica Williamson. all reached the century mark during the Thanksgiving weekend at the Paradise Jam (Lechlitner and Williamson on Nov. 26 vs. San Diego State, Barlow and Schrader on Nov. 27 vs. South Carolina).

Current Irish assistant coach Niele Ivey holds the school record with 132 games played from 1996-2001, while the current Irish senior quartet is closing in on 10th place (127) in that category (Lechlitner at 115, the other three at 114).

### **Upwardly Mobile**

Two of Notre Dame's senior guards and tricaptains - Ashley Barlow and Lindsay Schrader - are already members of the program's 1,000-Point Club, and will spend this season trying to work their way up the Irish all-time scoring ladder.

Barlow currently ranks 13th in school history with 1,328 career points, while Schrader is 16th with

points. could ned by fellow guard	ND 1,000-Point Scorers           12. Shari Matvey ('79-'83) 1,373           13. ◆A. Barlow ('06-pres.) 1,328           14. Margaret Nowlin ('88-'92) 1,312           15. Megan Duffy ('02-'06) 1,290           16. ◆L. Schrader ('05-pres.) 1,278
ri-cap- ˈ	

tain, Melissa Lechlitner, who has 864 points to date

Only one other time in program history has Notre Dame fielded three 1,000-point scorers on its roster at the same time - and it literally happened for less than one game. Ruth Riley, Niele Ivey and Kelley Siemon all reached the millennium mark and played on the 2000-01 Irish national championship squad, with Siemon reaching the milestone after scoring 10 points in her final collegiate contest - Notre Dame's 68-66 title-game victory over Purdue in St. Louis.

### **Tournament Tested**

1,278

They

be joi

their

senior

and t

Notre Dame has felt right at home in tournament situations during the past 14 years. Starting with the 1996-97 season, the Irish have won 21 of their last 24 regular-season tournament games (multi-game events only), most recently cap-

ping a three-game run to the 2009 Paradise Jam Island Division championship over the Thanksgiving weekend in the U.S. Virgin Islands.

The only Notre Dame losses during this current stretch were a pair of defeats to third-ranked teams in the Pre-

ND Regular Season Tournament Titles Since 1996-97 1996-97 Comfort Inn Downtown Classic 1999-2000 Wachovia WBB Invitational 2000-01 Coaches vs. Cancer Challenge 2004-05 Preseason WNIT 2005-06 Duel in the Desert (Gray Div.) 2009-10 Paradise Jam (Island Division)

season WNIT semifinals (72-59 vs. Tennessee at Ruston, La., in 1996; 75-59 at Maryland in 2007) and a 67-63 overtime setback at No. 20 Colorado on Nov. 15, 2003 in the finals of the WBCA Classic - a game that saw the Buffaloes sink a desperation 30-footer at the end of regulation to force the extra session.

### **High Value Freshman**

Freshman guard Skylar Diggins was named the most valuable player in the Island Division of the 2009 Paradise Jam after averaging 16.3 points, 4.7 rebounds and 3.0 assists per game with a .538 field goal percentage (21-of-39) and a .545 three-point ratio (6-of-11) at the tournament.

Diggins, who also earned a spot on the BIG EAST Conference Weekly Honor Roll for her efforts, was the first Notre Dame rookie in a decade to collect all-tournament team honors in a regular-season event. Alicia Ratay was the last to do so, garnering a place on the 1999 Wachovia Women's Basketball Invitational alltournament team after helping Notre Dame to



Aca

idemi

8

wins over No. 9/12 North Carolina (99-86) and Liberty (85-68) in Richmond, Va.

### **Pomp And Circumstance**

On Jan. 3, senior center Erica Williamson received her bachelor's degree in film, television & theater from Notre Dame's College of Arts and Letters. Williamson, who also serves as the president of the school's Student-Athlete Advisory Council (SAAC), graduated a full semester early and has begun graduate studies this sprina.

With Williamson collecting her diploma, all 58 Notre Dame women's basketball studentathletes who have completed their athletic and academic eligibility under head coach Muffet McGraw (1987-present) have earned their degrees.

### **Eight Is Enough (For Now)**

Notre Dame had a school-record eight players score in double figures in its 102-57 win over Arkansas-Pine Bluff on Nov. 15 at Purcell Pavilion. That eclipsed the old standard of seven double-digit scorers that was first set on Feb. 6, 1997 vs. Syracuse (90-73 win at the Joyce Center) and matched on Jan. 19, 2008, in a 104-86 win at Georgetown.

### **Century City**

With its 102-57	
season-opening	ND 100-Point Games
win over Arkan-	11/15/09 @ND 102, UAPB 57
sas-Pine Bluff on	11/23/08 ND 102, @BC 54
Nov. 15 at Purcell	1/19/08 ND 104, @G'town 86
Pavilion. Notre	11/26/02 @ND 107, ClevSt 65
	1/7/99 @ND 111, WVU 90
Dame topped the	11/24/98 @ND 101, Illinois 93
100-point mark	1/24/98 @ND 109, PC 60
for the 13th time	1/9/97 @ND 103, WVU 58
in school history,	12/21/90 @ND 109, Marq 56
and the third time	11/24/89 ND 113, Liberty 35*
in less than two	12/9/87 @ND 100, Oakland 51
years (104-86 at	2/8/86 @ND 104, XU 57
<b>,</b> ,	2/9/95 @ND 107, XU 61
Georgetown on	* - UCF Rotary Classic (Orlando, Fla.)
lan 19 2008	L

Jan. 19, 2008;

102-54 at Boston College on Nov. 23, 2008). Notre Dame also hit the century mark at home for the first time since Nov. 26, 2002, when the Irish toppled Cleveland State, 107-65 in the 2002-03 season opener.

### **First Impressions**

Freshman guard Skylar Diggins had 14 points in the Nov. 15 season opener vs. Arkansas-Pine Bluff, the fifthmost by an Irish rookie in her debut game during the 23-year Muffet McGraw era (1987-88 to present), and the

Тс	ND Freshmen Debuts op Scorers (McGraw era)
18	C. LaVere vs. Clev. St., 2002
18	*A. Ratay @ Toledo, 1999
16	*M. Marciniak vs. Penn St., 1991
15	C. Washington vs. Liberty, 1989
14	♦S. Diggins vs. UAPB, 2009
14	*T. Borton vs. Valpo., 2001
14	S. Hills vs. UCLA, 1998
12	*B. Morgan vs. UIC, 1993
11	J. Joyce @ Valparaiso, 2000
11	*K. Siemon vs. Butler, 1997
* = s	tarter

most since Courtney LaVere began her career with 18 points in a 2002 win over Cleveland State.

### **Dishing Thirty-One Flavors**

Notre Dame's 31 assists against Arkansas-Pine Bluff on Nov. 15 were the most for the Irish in a single game since Nov. 20, 2000, when they also recorded 31 assists in a 95-65 win over Arizona at the Jovce Center.

Leading the way for Notre Dame on that night was current Irish assistant coach Niele Ivey, who had a double-double with 14 points and 11 assists.

### Half And Half

During the past decade, Notre Dame has been nearly unbeatable when it has the lead at halftime. The Irish are 178-17 (.913) since the start of the 2000-01 campaign when they go into the dressing room with the lead, including wins in 106 of their last 117 such contests.

Notre Dame has led at the break in 15 games this season and has gone on to earn victories each time.

### The Best Offense Is A Good Defense...

During the past 15 seasons, Notre Dame has discovered that a solid defensive effort can almost certainly guarantee a victory. In fact, since the beginning of the 1995-96 season (Notre Dame's first in the BIG EAST Conference), the Irish have an amazing 204-14 (.936) record when they hold their opponents below 60 points in a game.

Notre Dame has added nine more wins to the ledger this season with victories over Arkansas-Pine Bluff, Iona, South Carolina, Eastern Michigan, Valparaiso, Charlotte, UCF, Villanova and Providence.

# ...But Sometimes You Have To Score If You Want To Win

Not resting solely on its defensive laurels, Notre Dame also seemingly has found the magic mark when it comes to outscoring its opponents. During the past 15 seasons (since 1995-96), the Irish are 134-4 (.971) when they score at least 80 points in a game. The only blemishes on that record are a pair of overtime losses to Texas A&M (88-84) and Michigan State (87-83) in 1995, a 106-81 loss to Connecticut in 1998, and an 81-80 loss to DePaul in 2008.

Notre Dame already has added 11 more wins to this ongoing record with its conguests of Arkansas-Pine Bluff, Iona, No. 23/24 San Diego State, No. 20/17 Oklahoma, IPFW, Valparaiso, Charlotte, Villanova, South Florida and Providence.

### Now That's A Home Court Advantage

One of the hallmarks of Notre Dame's success has been its stellar play at home. In fact, the Irish have been virtually untouchable at home in recent years, winning 184 of their last 208 games (.885) at the 9,149-seat Purcell Pavilion, including winning streaks of 51 and 25 games in that span. Notre Dame also has a 103-17 (.858) record in BIG EAST Conference play at the former Joyce Center, sporting a 31-game league winning streak at home before it ended with a 48-45 loss to Villanova in the '02 home finale.

# Notre Dame Student-Athletes Rank Among Nation's Best

By virtually any measurement, the University of Notre Dame wins the 2009 national championship for graduating its student-athletes.

Whether measured by the federal government in its Department of Education report or by the NCAA through its Graduation Success Rate (GSR) numbers, graduation rates for Notre Dame student-athletes rank either number one or among the handful of national leaders in all major categories among all major football-playing colleges and universities.

Notre Dame's institutional research found that Irish student-athletes ranked number one in eight of 10 major categories, ranking second in one and third in another. Those are far and away the best results for Notre Dame in the five years the NCAA has published both the GSR and federal numbers. The eight top rankings are four more than ever achieved in any other year (the four No. 1 rankings came in 2008).

Notre Dame led the nation in the GSR ratings for all student-athletes (at 99), while also ranking first in both the GSR and federal standings for male student-athletes (98 GSR, 88 federal), female student-athletes (100 GSR, 94 federal) and black student-athletes (97 GSR, 85 federal) - as well as first in the GSR listing for football student-athletes (96).

In calculations for all student-athletes in all sports, Notre Dame was first among the FBS schools in the GSR figures initiated in 2005 by the NCAA. The University's 99 percent GSR for all its student-athletes ranked ahead of the 98 figure for the U.S. Naval Academy. Using the federal formula, Notre Dame graduated a four-year average of 90 percent of its student-athletes, just behind Stanford at 91 percent.

Notre Dame graduated 94 percent of all women competing in varsity athletics, to rank first among its peer institutions based on the federal calculations (ahead of Stanford, Northwestern and Rice at 93). Notre Dame also graduated 85 percent of its black student-athletes, ranking first nationally based on the federal rate

In the GSR standings, the Irish scored a sweep. In addition to its number-one ranking for all student-athletes, Notre Dame finished tied for first (with the Naval Academy) among female student athletes at 100, first among male studentathletes at 98 percent (ahead of the Naval Academy and Duke at 97), and first among black student-athletes at 97 percent (ahead of the Naval Academy and Vanderbilt at 93).

The NCAA also calculated graduation rates over a 10-year period (student-athletes who entered from 1993-94 through 2002-03). During those 10 years, Notre Dame had 635 student-athletes who exhausted their eligibility - and 100 percent of them graduated within the allotted six-year period. By comparison, Northwestern had a 100 percent rate, Vanderbilt, Duke and Boston College recorded 99 percent, and Rice had a 98 percent rate.

### Academic All-Americans

Entering the 2009-10 academic year, Notre Dame ranks second in the nation with 210 Academic All-America® selections, including a national-best 84 in the past decade. The Academic All-America® Program is administered by the College Sports Information Directors of America (CoSIDA), whose membership votes on the award winners, and the program is sponsored by ESPN The Magazine.

The Notre Dame women's basketball program has produced five Academic All-America® honorees in its 33-vear history, with those five players winning a total of seven citations. In addition, two-time first-team Academic All-America® pick Ruth Riley was tapped as the 2001 Academic All-America® Women's Basketball Team Member of the Year. as well as the Academic All-America® Team Member of the Year. Rilev also is one of only 12 student-athletes in Notre Dame history to earn All-America and Academic All-America® honors twice in her career.

Megan Duffy was the latest honoree in 2006, when she was named a first-team Academic All-America® selection, becoming the second Irish player to attain that distinction.

### ND Women's Basketball Academic All-Americans

Megan Duffy	2006 (First Team)
Maggie Lally	1980, 1981 (Second Team)
Shari Matvey	1981 (Second Team)
Ruth Riley	2000, 2001* (First Team)
Mary Beth Schueth	1983 (Second Team)

\* - also Academic All-America® Women's Basketball Team Member of the Yea and Academic All-America® Team Member of the Year



2009

pean



# Notre Dame Enjoys Successful Tour of Europe In Summer of 2009

In May 2009, the Notre Dame women's basketball program embarked on a memorable 11-day adventure to France, Monaco and Italy, visiting some of the world's most historic landmarks, including the Eiffel Tower in Paris, the Prince's Palace in Monaco, picturesque Lake Como in the foothills of the Italian Alps, the famed *El Duomo* cathedral in Milan, the Colosseum and Forum in Rome, as well as St. Peter's Basilica and the Sistine Chapel located at The Vatican.

The Irish also had the chance to play three exhibition games against international opponents on the tour, winning all three contests against the French Junior National Team (77-44) and Italian professional teams GEAS Sesto San Giovanni (78-68) and Roma Athena Basket (94-39). The win over the French side was particularly noteworthy, as it came only weeks before France won the gold medal at the European U20 Championships with much of the same team that faced the Irish last May.

Senior guard/tri-captain **Ashley Barlow** led Notre Dame in scoring (13.0 ppg.) and three-point percentage (.727, 8-11) on the trip, while junior forward **Becca Bruszewski** was second in scoring (12.0 ppg.) and fourth in rebounding (5.7 rpg.). Other statistical leaders included: fifth-year senior guard **Lindsay Schrader** (6.3 rpg.), sophomore guard **Natalie Novosel** (3.3 spg.), senior guard **Melissa Lechlitner** (3.3 apg.) and sophomore forward **Erica Solomon** (2.5 bpg.).

### **Decade Recap**

The recently-completed decade of the 2000s represented the most successful 10-year period in the 33-year history of the Notre Dame women's basketball program. Here's a look at some of the Fighting Irish numbers from the decade gone by:

Notre Dame Women's Basketball – 20	000-09
Overall record	239-85 (.738)
BIG EAST regular season record	117-43 (.731)
Home record	134-20 (.870)
Road record	80-47 (.630)
Neutral site record	25-18 (.581)
NCAA National Champions	2001
NCAA Sweet 16s 5 (2000, 2001, 20	<u>003, 2004, 2008)</u>
NCAA Tournament bids	10 (2000-09)
BIG EAST Regular Season Champions	2001 (tied)
Regular Season Tournament Titles	4
2000 Coaches vs. C	
2004 1	Preseason WNIT
2005 Duel in the Dese	rt (Gray Division)
	rt (Gray Division)
2005 Duel in the Dese 2009 Paradise Jam	rt (Gray Division) (Island Division)
2005 Duel in the Dese 2009 Paradise Jam Weeks in AP poll	rt (Gray Division) (Island Division) 125
2005 Duel in the Dese 2009 Paradise Jam Weeks in AP poll Weeks in top 10 of AP poll	rt (Gray Division) (Island Division) 125 63
2005 Duel in the Deser 2009 Paradise Jam Weeks in AP poll Weeks in top 10 of AP poll Weeks in top 5 of AP poll	rt (Gray Division) (Island Division) 125 63 35
2005 Duel in the Dese 2009 Paradise Jam Weeks in AP poll Weeks in top 10 of AP poll	rt (Gray Division) (Island Division) 125 63
2005 Duel in the Dese 2009 Paradise Jam Weeks in AP poll Weeks in top 10 of AP poll Weeks at No. 1 in AP poll	rt (Gray Division) (Island Division) 125 63 35 6
2005 Duel in the Dese 2009 Paradise Jam Weeks in AP poll Weeks in top 10 of AP poll Weeks at No. 1 in AP poll All-America Selections	rt (Gray Division) (Island Division) 125 63 35

Ruth Riley (2000, 2001)
Alicia Ratay (2000, 2002)
Niele Ivey (2001)
Jacqueline Batteast (2004, 2005)
Megan Duffy (2005, 2006)
Charel Allen (2008)
Academic All-America Selections 3
Ruth Riley (2000, 2001)
Megan Duffy (2006)
BIG EAST Players of the Year 2
Ruth Riley (2001)
Jacqueline Batteast (2005)
BIG EAST Rookies of the Year 2
Alicia Ratay (2000)
Jacqueline Batteast (2002)
BIG EAST Coach of the Year 1
Muffet McGraw (2001)
Other BIG EAST award winners 8 (4 players)
All-BIG EAST Selections 21 (9 players)
BIG EAST All-Freshman Selections 11

**BIG** EAST The Irish have been particularly strong when it comes to non-conference games at home, winning 83 of their last 90 non-BIG EAST contests (.922) at Purcell Pavilion, dating back to the 1994-95 season. Five of the seven losses in that span came at the hands of Big Ten Conference opponents (four by 12 points or less) — Wisconsin in 1996 (81-69), Purdue in 2003 (71-54), Michigan State in 2004 (82-73 OT), Indiana in 2006 (54-51) and Minnesota in 2009 (79-71) — with the other two defeats coming to Tennessee in 2005 (62-51) and 2008 (87-63). The Purdue loss also snapped a 33-game non-conference home winning streak which began after the UW setback.

Since its inaugural season in 1977-78, Notre Dame has played all of its games at the former Joyce Center, posting a 334-85 (.797) record at the venerable facility. Three times (1999-2000, 2000-01 and 2003-04), the Irish went a perfect 15-0 at home, setting a school record for home wins in a season.

### It's Fan-Demonium At Notre Dame

If the preseason was any indication, Notre Dame women's basketball is easily the hottest ticket in South Bend. For the first time in school history, all Irish women's basketball season ticket packages (close to 7,500) have been sold, including more than 1,000 packages to first-time season ticket purchasers when they went on sale Aug. 14. Furthermore, fans were waiting in line at the Purcell Pavilion ticket office as early as 4:30 that morning, more than four hours before the ticket windows opened. Those early birds were rewarded with a visit from Irish head coach Muffet McGraw, who delivered coffee and bagels, courtesy of McGraw and athletics director Jack Swarbrick.

While it's likely that some tickets will be made available for individual games during the weeks and days prior to the contests, there's a very real possibility that Notre Dame could approach a sell out for every one of its regularseason home games at the newly-refurbished 9,149-seat Purcell Pavilion. In fact, the crowd of 9,080 for the Nov. 15 win over Arkansas-Pine Bluff was the largest season-opening audience in program history, more than 1,100 higher than the old mark set in 2001-02 (7,960 vs. Valparaiso).

Through 11 home games this season, Notre Dame is averaging 8,505 fans per game, putting the Irish nearly 700 fans ahead of their school-record attendance average of 7,825 fans per game, also set in 2001-02.

Notre Dame has posted eight sellouts in program history, the most recent coming on Jan. 24, when the Irish drew 9,149 fans to Purcell Pavilion for their win over No. 16/11 West Virginia — it was the second women's basketball sellout since the renovated arena opened this fall (the other capacity crowd coming on New Year's Eve for a win over No. 18/16 Vanderbilt).

### Irish On Your Radio Dial

Beginning with the 2008-09 athletics year, the Notre Dame athletics department announced it had partnered with the LeSEA Broadcasting Network, making Pulse FM (96.9/92.1) the new radio home of Notre Dame women's basketball in the South Bend market.

┢╽╬┨╒<u>┚</u>║┦╝╿

LeSEA originates all Notre Dame women's basketball games, with those events carried on Pulse FM (96.9/92.1), marking a return to the FM side of the dial for the first time since the 1998-99 season. Combined. these two stations blanket the nation's No. 89 media market (South Bend-Elkhart), covering a 21-county area in northern Indiana and southwest Michigan that contains more than 1.35 million listeners (better than 800,000 in the greater South Bend area alone). All told, Notre Dame's women's basketball network stretches from Kalamazoo, Mich., to the north, North Judson, Ind., to the west, Macy, Ind., (home of former Irish All-America center Ruth Riley) to the south, and LaGrange, Ind., to the east.

Women's basketball game broadcasts also continue to be streamed live and free of charge on Notre Dame's official athletics web site (www.UND.com) through the Fighting Irish All-Access multimedia package.

**Bob Nagle**, the voice of Notre Dame women's basketball from 1996-97 through 1998-99 (including the program's first NCAA Final Four berth in 1997), returns for his second season in his second stint as the radio play-by-play broadcaster for the Irish.

### **Notre Dame On The Small Screen**

Notre Dame will have at least 18 games televised during the 2009-10 season. Highlighting this year's broadcast schedule are 11 nationally-televised Irish women's basketball contests, including at least six games on the ESPN family of networks and four others on CBS College Sports (check schedule on page 1 of these notes for exact broadcast coverage).

In addition, Notre Dame continues to expand its broadcast reach globally on the Internet. All Irish regular-season home games not selected for commercial TV coverage (with the exception of the Nov. 15 game vs. Arkansas-Pine Bluff) will be webcast live on the official Notre Dame athletics web site, www.UND.com, via the site's free multimedia package, Fighting Irish All-Access. And, the Thanksgiving weekend Paradise Jam was webcast in its entirety through Fox College Sports Broadband on a pay-per-view basis.

This year's TV slate continues a recent trend that has seen the Irish become a regular fixture on television. Beginning with the NCAA championship season of 2000-01 and continuing through this year, Notre Dame has played in 156 televised games, including 103 that were broadcast nationally.

### Oh Captain, My Captain

Fifth-year senior guard **Lindsay Schrader** and senior guards **Ashley Barlow** and **Melissa Lechlitner** all return for their second year as team captains for the 2009-10 season. All three players received the captain's honor following a vote of their teammates prior to the season.

This marks the first time in program history that the same players are serving as captains in consecutive seasons.

### Irish Sign Three For 2010-11 Season

Notre Dame head coach Muffet McGraw announced Nov. 13 that three of the country's top high school student-athletes have chosen to continue their academic and athletic careers with the Fighting Irish, each signing a National Letter of Intent to attend Notre Dame beginning in the fall of 2010.

Natalie Achonwa (last name pronounced uh-CHAWN-wuh), a 6-3 forward from Guelph, Ontario (St. Mary's Catholic Secondary School/ National Elite Development Academy), Ariel Braker, a 6-1 forward from Grosse Pointe Woods, Mich. (Grosse Pointe North High School) and Kayla McBride, a 5-11 guard from Erie, Pa. (Villa Maria Academy) all made their official commitments to the Fighting Irish during the early signing period, which ended Nov. 18.

All three student-athletes are rated among the top 50 players in the country by various national recruiting services. As a group, this trio is ranked as the No. 10 recruiting class in the country by All-Star Girls Report (and a consensus top-16 class by other recruiting services), giving Notre Dame a Top 25 recruiting class for the 14th consecutive year, a streak only two other schools in the country (Connecticut and Tennessee) can match. It's also the third consecutive top-10 recruiting class for the Fighting Irish.

"I'm very excited about the class that we're signing this year," McGraw said. "I think we really addressed our needs, with three very good players coming in. They're going to change the way we do some things at both ends of the floor next year. We're going to be able to be more aggressive on defense because we're adding athleticism, length and speed, and on offense, we'll look at ways that we can take advantage of the size that we're going to have. It will probably be a whole new look, going from the more guard-oriented team that we have now, to next year when we'll have some depth in the post as well."

"Notre Dame emphasized strengthening their perimeter game and did so with size, athleticism and versatility," said Dan Olson, director of the Collegiate Girls Basketball Report.

The full press release, with a complete look at the newest members of the Notre Dame women's basketball program, is available online at http://www.und.com/sports/w-baskbl/ spec-rel/111309aab.html.

## Irish Fans Crave Another Big Mac Attack

It's year three of Notre Dame's wildly-successful "Big Mac" promotion, offering fans a coupon for a free Big Mac from South Bendarea McDonald's restaurants if the Irish score at least 88 points in a home game.

In the three-year history of the promotion (and counting exhibition games), Notre Dame has hit the 88-point mark 17 times, including wins this year over Indianapolis, Arkansas-Pine Bluff, IPFW, Valparaiso and Charlotte.

It should come as no surprise that in the short history of the promotion, the Notre Dame player with the most "Big Mac" baskets shares the same initials with the tasty burger - junior guard Brittany Mallory, who sent the crowd

12

home happy (and presumably with full bellies) four times during the promotion's inaugural run in 2007-08.

And for those tracking such things (or perhaps falling under the heading of "SID has too much time on his hands"), 10 different players have converted the "burger ball", including nine current members of the Irish roster.

What's more. of the 17 Big Mac games to date, nine

have been reached on two-point baskets, five on free throws, and three on three-pointers.

- exhibition game

2009-10

UAPB

IPFW/

2008-09

### Irish Lend Hand For Haiti Earthquake Relief

Fundraising efforts held in conjunction with two University of Notre Dame home basketball games have resulted in more than \$250,000 in donations that will go toward relief efforts in Haiti in the aftermath of the devastating earthquake that hit the island nation on Jan. 12.

Through the generosity of fans and alumni, as well as contributions from the University and the Notre Dame Monogram Club, the money was raised at the men's and women's basketball games that were played Jan. 23 and 24, respectively, at Purcell Pavilion.

Notre Dame donated full gate receipts and net concession revenue from both games to the relief effort. In addition, a collection organized by the Notre Dame Student-Athlete Advisory Council (SAAC) - led by president and current Irish women's basketball senior center Erica Williamson, as well as baseball player Ryan Connolly and rower Emily Crosby - raised more than \$25,000 from fans and alumni who contributed during the games. The Monogram Club added a \$10,000 matching gift to the student total.

Money raised will benefit short-term needs and long-term rebuilding efforts in Haiti and will be distributed to the Notre Dame Haiti Program, which works to eradicate the debilitating mosquito-borne disease lymphatic filariasis; the Congregation of Holy Cross, which has served in Haiti since 1944 and was heavily affected by the earthquake: and Catholic Relief Services. the international humanitarian agency of the Catholic community in the United States.

## Next Game: Rutgers

It's a guick turnaround for Notre Dame, as the Irish make the four-hour trip south to Piscataway, N.J., for an ESPN2 "Big Monday" matchup at Rutgers, with tipoff set for 7:30 p.m. (ET).

The Scarlet Knights (12-8, 4-2 BIG EAST), who are receiving votes in the latest ESPN/ USA Today coaches' poll, will travel to No. 17/15 Georgetown Saturday before returning home to face Notre Dame on Monday.

Ircell ND's "Big Mac Baskets" Pa Indianapolis Solomon FT Bruszewski FT Williamson FG Ī Valparaiso Novosel 3FG Charlotte Christiansen 3FG Novosel FT \*Gannon **Evansville** Solomon FG

Loyola-Chicago Novosel FG Svracuse Lechlitner FG 2007-08 \*So. Indiana Williamson FG \*Hillsdale Mallorv FT Miami (Ohio) Barlow FG Mallory FG Boston Coll. Canisius Mallory 3FG Valparaiso Mallory FT Allen FG Marquette Schrader FG So. Florida

Following an intensive five-month, \$26.3 million interior renovation, the arena for the newly-christened Purcell Pavilion at the Joyce Center made its regular season women's basketball debut on Nov. 15 when Notre Dame defeated Arkansas-Pine Bluff, 102-57.

The UAPB game was part of the culmination of a two-year project to upgrade the home for Notre Dame basketball and volleyball.

The first (exterior) phase of the project, that began in September 2008, involved construction of a new three-story structure at the south end of the arena. That structure included a new three-story lobby. which houses the Notre Dame ticket operations (approximately 4,500 square feet) and a varsity shop to sell apparel and souvenirs (approximately 3,000 square feet), in addition to a new club seating and hospitality area.

Replacement of the existing arena seating footprint, including installation of single-color chair-back seating throughout the arena, began following the University's Commencement Exercises in May 2009 and was completed in time for the Irish volleyball team to play the first athletic event in the facility on Oct. 30 (a 3-1 win over Seton Hall).

One of the other unique features of this renovation stage was an intensive theming initiative on the upper concourse inside the arena walls, featuring many of the historic moments and visitors to the arena during its four-decade history. In addition, the facility signage took on a Celtic script, while the evolution of the distinctive Notre Dame monogram logo is prominently displayed on the concourse.

The University announced in October 2007 that this ambitious arena renovation had received a \$12.5 million leadership gift from Notre Dame alumnus and Trustee Philip J. Purcell III, the retired chairman and chief executive officer of Morgan Stanley.

Additional cornerstone donations were made by: Vincent J. Naimoli ('59), whose \$5 million contribution led to the creation of the new Naimoli Family Club Room, and South Bend-area auto dealership owner Mike Leep Sr., whose generous gift has been recognized with the naming of the Mike Leep Sr. Varsity Shop.

Both of those areas, along with the three-story Rosenthal Atrium (named for former Notre Dame director of athletics Dick Rosenthal) opened to the public on Jan. 9, 2010, when the Irish basketball teams swept a BIG EAST doubleheader (women defeated Villanova, 81-46; men upset No. 8 West Virginia, 70-68).

### **Top Purcell Pavilion Crowds**

Rk.	Date	Opponent	Result	Atten.
<u>T1.</u>	1/15/01	#1 Connecticut	W, 92-76	11,418*
<u>T1.</u>	2/24/01	Georgetown	W, 65-53	11,418*
<u>T1.</u>	12/31/05	#1 Tennessee	L, 51-62	11,418*
<u>T1.</u>	1/5/08	#3 Tennessee	L, 63-87	11,418*
<u>T1.</u>	1/27/08	#1 Connecticut	L, 64-81	11,418*
<u>T1.</u>	12/7/08	#17 Purdue	W, 62-51	11,418*
7.	12/2/07	Michigan	W, 77-46	10,825
8.	1/27/09	Rutgers	L, 68-78	10,082
9.	2/8/09	#25 DePaul	W, 62-59	10,011
10.	2/10/02	#16 Boston College	W, 60-44	9,676
11.	3/19/01	Michigan (NCAA)	W, 88-54	9,597
12.	12/3/06	Indiana	L, 51-54	9,494
13.	1/4/03	#7 Purdue	L, 54-71	9,483
T14.	12/31/09	#18 Vanderbilt	W, 74-69	9,149*
T14.	1/24/10	#16 West Virginia	W, 74-66	9,149*
16.	11/15/09	ArkPine Bluff	W, 102-57	9,080
17.	1/9/10	Villanova	W, 81-46	8,917
18.	1/26/02	#16 Virginia Tech	W, 64-57	8,878
19.	2/10/08	#15 Pittsburgh	W, 81-66	8,831
20.	12/20/09	Charlotte	W, 90-31	8,821

= indicates sellout crowd (11,418 thru '08-09; currently 9,149) Rankings from AP poll // Boldface games played this sea







Individual Statistics							
		_	IG EAST - All Games		NCAA Division I		ST - Conference Games Only
Category			Leader	Rank	Leader	Rank	Leader
Scoring (Top 30 BIG EAST / Top	o 100 N	CAA)					
Skylar Diggins	13.3	15	18.7, Sugar Rodgers, GU	_	26.4, Dawn Evans, James Madison	13.8, 12	19.1, Chelsea Marandola, PC
Ashley Barlow	11.6	t-28		-		10.7, —	
Lindsay Schrader	11.6			_		11.8, 28	
Rebounding (Top 20 BIG EAST	/ Top 10	00 NC/	4A)				
Lindsay Schrader			11.1, Chelsea Cole, PITT	_	14.9, Judie Lomax, Columbia	9.3, 5	11.0, Chelsea Cole, PITT
Offensive Rebounds (Top 15 Bl	G EAST	)					
Lindsa Schrader			4.6, Chelsea Cole, PITT		not kept	2.8, 8	5.2, Chelsea Cole, PITT
Defensive Rebounds (Top 15 Bl	G EAST	Г)					
Lindsay Schrader	5.4	6	7.3, Jessica Lawson, USF		not kept	6.5, 4	7.2, Jessica Lawson, USF
Assists (Top 15 BIG EAST / Top	100 NG	CAA)					
Melissa Lechlitner	3.2	15	6.8, Sarah Miles, WVU	_	9.2, Courtney Vandersloot, Gonzaga	2.8, 13	7.0, Sarah Miles, WVU
Ashley Barlow	2.5	_		_		3.5, 9	
Assist/Turnover Ratio (Top 15 B	IG EAS	T / Top	) 100 NCAA)				
Melissa Lechlitner	1.2	11	2.2, Sarah Miles, WVU	_	3.24, Allison Lacey, Iowa State	0.9, —	1.9, Ashley Barlow, ND
Ashley Barlow	1.4	_		_		1.9, 1	
Steals (Top 15 BIG EAST / Top	100 NC	AA)					
Ashley Barlow	2.4	3	3.0, Sarah Miles, WVU	87	4.5, Kevi Luper, Oral Roberts		2.9, Sarah Miles, WVU
Skylar Diggins	2.3	5		-		2.3, t-7	
Brittany Mallory	1.8	13		_		1.5, —	
Field Goal Percentage (Top 15 I	BIG EAS	ST / To	p 100 NCAA)				
Lindsay Schrader	.557	6	.620, Tina Charles, UCONN	_	.672, Carolyn Swords, Boston College	.585, 4	.658, Tina Charles, UCONN
Skylar Diggins	.451	_		_		.485, 12	
Free Throw Percentage (Top 15	BIG EA	ST / T	op 100 NCAA)				
Ashley Barlow	.776	12	.907, Monica McNutt, GU	_	.943, Audrey McDonald, Ball State	.857, t-6	1.000, two tied
Skylar Diggins	.762	15		_	-	.733, —	
Three-Point Percentage (Top 15	BIG EA	AST / 1	op 100 NCAA)				
Melissa Lechlitner	.476	1	.476, Melissa Lechlitner, ND	_	.539, two tied	.538, 1	.538, Melissa Lechlitner, ND
Skylar Diggins	.375	t-12	-	_		.421, 9	

Conference stats through Jan. 29 // NCAA stats through Jan. 28

332 Division I teams

**bold** = BIG EAST leader OR NCAA Top 25

### Team Statistics

	В	IG EAST - All Games		NCAA Division I	BIG EA	BIG EAST - Conference Games Only			
	Rank	Leader	Rank	Leader	Rank	Leader			
79.9	2	83.2, Connecticut	6	85.4, Oregon	74.0, 2	77.6, Connecticut			
59.6	10	44.0, Connecticut	77	44.0, Connecticut	60.8, 8	39.6, Connecticut			
+20.3	2	+39.2, Connecticut	6	+39.2, Connecticut	+13.2, 2	+38.0, Connecticut			
.682 (304-446)	10	.765, DePaul	164	.813, Drexel	.719 (82-114), 7	.773, Georgetown			
.452 (557-1233)	2	.523, Connecticut	21	.523, Connecticut	.446 (169-379), 2	.501, Connecticut			
.394 (422-1071)	14	.298, Connecticut	170	.298, Connecticut	.438 (139-317), 13	.258, Connecticut			
.348 (100-287)	2	.351, Syracuse	66	.416, Iowa State	.316 (24-76), 8	.365, South Florida			
.322 (82-255)	12	.244, Connecticut	203	.239, Nebraska	.357 (30-84), 14	.209, Connecticut			
5.3	8	7.5, Villanova	156	9.9, Morehead State	4.0, t-10	7.2, Villanova			
41.3	7	45.8, Syracuse		not kept	36.3, 10	42.3, Pittsburgh			
ig 35.2	6	29.8, Connecticut		not kept	33.7, 3	31.7, Connecticut			
+6.1	4	+12.9, Connecticut	30	+15.8, Liberty	_+2.6, 6	+10.6, Connecticut			
15.5	4	17.3, Syracuse		not kept	14.5, 4	15.8, Pittsburgh			
25.8	8	30.4, Connecticut		not kept	21.8, 14	31.6, Connecticut			
3.4	9	5.9, Pittsburgh	137	7.6, Baylor	1.5, 15	5.7, West Virginia			
18.5	2	20.5, Connecticut	4	20.5, Connecticut	17.3, 2	19.4, Connecticut			
13.8	2	14.6, Georgetown	3	15.2, Oral Roberts	11.5, 2	13.1, Georgetown			
+7.7	2	+9.5, Georgetown	3	+9.55, Georgetown	+7.8, 1	+7.8, Notre Dame			
17.3		not kept	118	12.2, New Mexico		not kept			
io 1.1	2	1.4, Connecticut	14	1.4, Connecticut	1.1, 2	1.3, Connecticut			
16.8		not kept	126	12.2, Dartmouth		not kept			
ge .947		not kept	3	1.000, two tied		not kept			
	59.6           +20.3           .682 (304-446)           .452 (557-1233)           .394 (422-1071)           .348 (100-287)           .322 (82-255)           .5.3           .41.3           .9g         35.2           +6.1           15.5           .25.8           .3.4           18.5           13.4           17.3           160           1.1	Rank           79.9         2           59.6         10           +20.3         2           .682 (304-446)         10           .452 (557-1233)         2           .394 (422-1071)         14           .348 (100-287)         2           .322 (82-255)         12           .322 (82-255)         12           .322 (82-255)         12           .323 (82-255)         12           .323 (82-255)         12           .323 (82-255)         12           .323 (82-255)         12           .5.3         8           41.3         7           ng         35.2           6         +6.1           +6.1         4           15.5         4           25.8         8           3.4         9           18.5         2           17.3         2           17.3         16.8	59.6         10         44.0, Connecticut           +20.3         2         +39.2, Connecticut           .682 (304-446)         10         .765, DePaul           .452 (557-1233)         2         .523, Connecticut           .394 (422-1071)         14         .298, Connecticut           .348 (100-287)         2         .351, Syracuse           .322 (82-255)         12         .244, Connecticut           5.3         8         7.5, Villanova           41.3         7         45.8, Syracuse           agg         35.2         6         29.8, Connecticut           +6.1         4         +12.9, Connecticut           15.5         4         17.3, Syracuse           25.8         8         30.4, Connecticut           3.4         9         5.9, Pittsburgh           18.5         2         20.5, Connecticut           13.8         2         14.6, Georgetown           +7.7         2         +9.5, Georgetown           17.3         not kept         16.8	Rank         Leader         Rank           79.9         2         83.2, Connecticut         6           59.6         10         44.0, Connecticut         77           +20.3         2         +39.2, Connecticut         77           (422.1071)         14         .298, Connecticut         21           .394 (422-1071)         14         .298, Connecticut         170           .348 (100-287)         2         .351, Syracuse         66           .322 (82-255)         12         .244, Connecticut         203           5.3         8         7.5, Villanova         156           41.3         7         45.8, Syracuse         166           41.3         7         45.8, Syracuse         30           15.5         4         17.3, Syracuse         25.8           25.8         8         30.4, Connecticut         30           15.5         4         17.3, Syracuse         137           18.5         2         20.5, Connecticut <td>Rank         Leader         Rank         Leader           79.9         2         83.2, Connecticut         6         85.4, Oregon           59.6         10         44.0, Connecticut         77         44.0, Connecticut           +20.3         2         +39.2, Connecticut         6         +39.2, Connecticut           .682 (304-446)         10         .765, DePaul         164         .813, Drexel           .452 (557-1233)         2         .523, Connecticut         21         .523, Connecticut           .394 (422-1071)         14         .298, Connecticut         170         .298, Connecticut           .348 (100-287)         2         .351, Syracuse         66         .416, Iowa State           .322 (82-255)         12         .244, Connecticut         203         .239, Nebraska           .5.3         8         7.5, Villanova         156         9.9, Morehead State           .322 (82-255)         12         .244, Connecticut         not kept           .322 (82-255)         12         .244, Connecticut         156         9.9, Morehead State           .322 (82-255)         12         .244, Connecticut         not kept           .13         7         45.8, Syracuse         not kept         14</td> <td>Rank         Leader         Rank         Leader         Rank           79.9         2         83.2, Connecticut         6         85.4, Oregon         74.0, 2           59.6         10         44.0, Connecticut         77         44.0, Connecticut         60.8, 8           +20.3         2         +39.2, Connecticut         6         +39.2, Connecticut         +13.2, 2           .682 (304-446)         10         .765, DePaul         164         .813, Drexel         .719 (82-114), 7           .452 (557-1233)         2         .523, Connecticut         21         .523, Connecticut         .446 (169-379), 2           .394 (422-1071)         14         .298, Connecticut         170         .298, Connecticut         .438 (139-317), 13           .348 (100-287)         2         .351, Syracuse         66         .416, Iowa State         .316 (24-76), 8           .322 (82-255)         12         .244, Connecticut         203         .239, Nebraska         .357 (30-84), 14           .5.3         8         7.5, Villanova         156         9.9, Morehead State         4.0, t-10           41.3         7         45.8, Syracuse         not kept         36.3, 10           ng         35.2         6         29.8, Connecticut</td>	Rank         Leader         Rank         Leader           79.9         2         83.2, Connecticut         6         85.4, Oregon           59.6         10         44.0, Connecticut         77         44.0, Connecticut           +20.3         2         +39.2, Connecticut         6         +39.2, Connecticut           .682 (304-446)         10         .765, DePaul         164         .813, Drexel           .452 (557-1233)         2         .523, Connecticut         21         .523, Connecticut           .394 (422-1071)         14         .298, Connecticut         170         .298, Connecticut           .348 (100-287)         2         .351, Syracuse         66         .416, Iowa State           .322 (82-255)         12         .244, Connecticut         203         .239, Nebraska           .5.3         8         7.5, Villanova         156         9.9, Morehead State           .322 (82-255)         12         .244, Connecticut         not kept           .322 (82-255)         12         .244, Connecticut         156         9.9, Morehead State           .322 (82-255)         12         .244, Connecticut         not kept           .13         7         45.8, Syracuse         not kept         14	Rank         Leader         Rank         Leader         Rank           79.9         2         83.2, Connecticut         6         85.4, Oregon         74.0, 2           59.6         10         44.0, Connecticut         77         44.0, Connecticut         60.8, 8           +20.3         2         +39.2, Connecticut         6         +39.2, Connecticut         +13.2, 2           .682 (304-446)         10         .765, DePaul         164         .813, Drexel         .719 (82-114), 7           .452 (557-1233)         2         .523, Connecticut         21         .523, Connecticut         .446 (169-379), 2           .394 (422-1071)         14         .298, Connecticut         170         .298, Connecticut         .438 (139-317), 13           .348 (100-287)         2         .351, Syracuse         66         .416, Iowa State         .316 (24-76), 8           .322 (82-255)         12         .244, Connecticut         203         .239, Nebraska         .357 (30-84), 14           .5.3         8         7.5, Villanova         156         9.9, Morehead State         4.0, t-10           41.3         7         45.8, Syracuse         not kept         36.3, 10           ng         35.2         6         29.8, Connecticut			

Conference stats through Jan. 29 // NCAA stats through Jan. 28 **bold** = BIG EAST leader OR NCAA Top 25

332 Division I teams



η η ετογγητε

# 2009-10 University of Notre Dame Women's Basketball Results

Overall Record: 18-1 (Home: 11-0, Away: 4-1, Neutral: 3-0); BIG EAST Conference Record: 5-1

Nov. 15 Nov. 19 Nov. 22 Nov. 26	ND NR 4/7 5/6	Opp NR	Opponent	1110	e/Result	Streak	Record	BEC	Scorer	Rebounder	Assists	Attendanc
Nov. 19 Nov. 22 Nov. 26				14/	100 57	14/4			Bruszewski-19		two with C	
Nov. 22 Nov. 26		01/01	ARKANSAS-PINE BLUFF		102-57	W1	1-0			Bruszewski-10	two with 6	9,08
lov. 26		21/21	at Michigan State <sup>B™</sup>	W	68-67	W2	2-0		Barlow-18	Schrader-14	Novosel-3	5,27
	5/6	00/04	IONA	W	80-45	W3	3-0		Diggins-17	Schrader-9	two with 4	8,51
	5/6	23/24	(1) vs. San Diego State <sup>FCS B</sup>	W	84-79	W4	4-0		Diggins-21	two with 7	Lechlitner-6	50
Nov. 27	5/6	00/47	(1) vs. South Carolina <sup>FCS B</sup>	W	78-55	W5	5-0		Lechlitner-15	Barlow-6	Barlow-4	57
Nov. 28	5/6	20/17	(1) vs. Oklahoma <sup>FCS B</sup>	W	81-71	W6	6-0		Diggins-16	two with 7	Mallory-5	71
Dec. 2	5/6		EASTERN MICHIGAN	W	69-59	W7	7-0		two with 15	Novosel-8	Novosel-5	8,02
Dec. 8	3/4		IPFW	W	96-60	W8	8-0		Bruszewski-18	Schrader-8	Bruszewski-5	,
Dec. 12	3/4		VALPARAISO	W	88-47	W9	9-0		Mallory-22	Schrader-8	Lechlitner-6	8,32
Dec. 20	4/4		CHARLOTTE	W	90-31	W10	10-0		Barlow-19	Barlow-8	Mallory-7	8,82
Dec. 29	3/3		at Central Florida <sup>CBS C</sup>	W	85-52	W11	11-0		Mallory-16	Schrader-7	Lechlitner-6	80
Dec. 31	3/3	18/16		W	74-69	W12	12-0		Schrader-18	Schrader-14	Mallory-5	9,149 (
lan. 4	3/3		at Purdue	W	79-75	W13	13-0		Lechlitner-20	two with 8	two with 4	10,45
lan. 9	3/3		VILLANOVABIG EAST TV	W	81-46	W14	14-0	1-0	Diggins-18	two with 4	two with 3	8,91
lan. 12	3/3		SOUTH FLORIDA	W	81-64	W15	15-0	2-0	Schrader-18	Schrader-13	Barlow-5	8,09
lan. 16	3/3	1/1	<ul> <li>at Connecticut<sup>ESPN</sup></li> </ul>	L	46-70	L1	15-1	2-1	Peters-12	Schrader-9	two with 2	10,167 (d
lan. 19	4/5		• at Louisville <sup>CBS C</sup>	W	78-60	W1	16-1	3-1	Diggins-20	Schrader-10	Bruszewski-7	-
lan. 24	4/5	16/11	<ul> <li>WEST VIRGINIA<sup>ESPNU</sup></li> </ul>	W	74-66	W2	17-1	4-1	Schrader-16	Schrader-12	Barlow-7	9,149 (d
lan. 27	3/3		<ul> <li>PROVIDENCE</li> </ul>	W	84-59	W3	18-1	5-1	Schrader-14	Schrader-9	two with 5	7,70
lan. 30			<ul> <li>at Syracuse</li> </ul>		p.m.							
eb. 1			<ul> <li>at Rutgers<sup>ESPN2</sup></li> </ul>		30 p.m.							
eb. 6			<ul> <li>PITTSBURGH</li> </ul>		? p.m.							
eb. 9			<ul> <li>at Cincinnati</li> </ul>	7	' p.m.							
eb. 14			DEPAUL <sup>ESPN2</sup>	3	p.m.							
eb. 16			<ul> <li>at St. John's</li> </ul>	7	' p.m.							
eb. 20			<ul> <li>at Georgetown</li> </ul>	3	p.m.							
eb. 23			<ul> <li>MARQUETTE</li> </ul>	7	' p.m.							
eb. 27			<ul> <li>at Seton Hall</li> </ul>	2	2 p.m.							
March 1			<ul> <li>CONNECTICUT<sup>ESPN2</sup></li> </ul>	7	' p.m.							
NG FAST	Chamn	ionshin (Ha	artford, Conn. – XL Center)									
March 5	enamp		First Round		ТВА							
March 6					TBA							
March 7			Quarterfinals		TBA							
March 8			Semifinals		8 p.m.							
March 9			Final		' p.m.							
naionio				'	p							
ICAA Ch	ampions	ship — Firs	t & Second Rounds (Notre D	ame,	Ind. – Pu	rcell Pavil	ion at the	e Joyce	Center)			
March 21			First Round		TBA							
March 23			Second Round ESPN/ESPN2		TBA							
	gionals	(Davton, Ol	nio/Kansas City, Mo./Mempl	nis. Te	enn./Sacra	mento. Ca	alif.)					
March 27-	-	(Bayton, O	Regional SemifinalsESPN	<u>, it</u>	TBA	mento, ot	<u></u>					
March 29-			Regional Finals		TBA							
	00		riogional i maio									
ICAA Wo	omen's F	inal Four (S	San Antonio, Texas — Alamo	dome	e)				0000			
April 4			National SemifinalsESPN		TBA					10 ATTEN	-	
April 6			National Championship ESPN		TBA			All 0	Totals		High	
All times list	ted are Ea	stern and are	subject to change					All Gan	, -	,	10,453 (1/4 -	
= indicates	es BIG EAS	ST Conferenc	e game					Home: Away:	93,558 33,027		9,149 (twice) 10,453 (1/4 -	
1) = Paradis c) = indicati			S. Virgin Islands)					Neutra			711 (11/28 -	
			sociated Press/ESPN-USA Today)					Neulia			/ 11 (11/20 -	
			CBS College Sports					-				

<u>NOTE</u>: All regular-season home games not scheduled for commercial TV (except Nov. 15) will be webcast live at UND.com

Home games listed in ALL CAPS and played inside Purcell Pavilion at the Joyce Center (capacity 9,149)



# 2009-10 Notre Dame Women's Basketball Statistics — All Games

Overall Record: 18-1 (Home: 11-0, Away: 4-1, Neutral: 3-0)

Player	GP-GS	MinAvg.	FG-A	Pct.	3FG-A	Pct.	FT-A	Pct.	OR	DR	Tot.	Avg.	PF-DQ	Α	т	в	S	Pts.	Avg.
Diggins, Skylar	19-15	536-28.2	92-204	.451	21-56	.375	48-63	.762	30	45	75	3.9	42-0	50	57	11	43	253	13.3
Schrader, Lindsay	19-19	493-25.9	93-167	.557	0-1	.000	35-64	.547	49	102	151	7.9	23-0	32	35	3	12	221	11.6
Barlow, Ashley	19-19	513-27.0	72-162	.444	25-71	.352	52-67	.776	43	63	106	5.6	28-0	49	33	2	45	221	11.6
Bruszewski, Becca	18-18	351-19.5	64-140	.457	6-23	.261	29-42	.690	33	39	72	4.0	42-1	31	26	6	16	163	9.1
Mallory, Brittany	19-0	358-18.8	52-127	.409	18-54	.333	33-46	.717	18	40	58	3.1	37-0	45	32	2	35	155	8.2
Lechlitner, Melissa	19-19	534-28.1	56-151	.371	20-42	.476	21-26	.808.	5	28	33	1.7	21-0	60	50	3	27	153	8.1
Novosel, Natalie	19-4	325-17.1	41-93	.441	6-16	.375	36-51	.706	19	32	51	2.7	36-0	35	35	4	33	124	6.5
Peters, Devereaux	9-0	145-16.1	22-53	.415	0-0	.000	5-13	.385	19	27	46	5.1	24-0	8	9	10	11	49	5.4
Williamson, Erica	18-1	188-10.4	24-42	.571	0-0	.000	22-37	.595	12	31	43	2.4	25-0	11	11	14	6	70	3.9
Solomon, Erica	11-0	107-9.7	12-31	.387	0-1	.000	13-19	.684	7	7	14	1.3	18-0	10	9	7	7	37	3.4
Turner, Kaila	12-0	89-7.4	11-27.	407	2-12	.167	5-8	.625	1	12	13	1.1	5-0	11	9	0	7	29	2.4
Miller, Fraderica	13-0	110-8.5	14-21	.667	0-0	.000	3-8	.375	15	13	28	2.2	13-0	9	16	2	15	31	2.4
Christiansen, Alena	10-0	38-3.8	4-12	.333	2-8	.250	2-2	1.000	3	4	7	0.7	3-0	0	3	0	5	12	1.2
*Watson, Kellie	1-0	13-13.0	0-3	.000	0-3	.000	0-0	.000	0	1	1	1.0	2-0	1	0	1	1	0	0.0
Team									40	47	87	4.6			4				
Notre Dame	19	3800	557-1233	.452	100-287	.348	304-446	.682	294	491	785	41.3	319-1	352	329	65	263	1518	79.9
Opponents	19	3800	422-1071	.394	82-255	.322	206-304	.678	212	456	668	35.2	375-13	236	476	71	161	1132	59.6
Deadball Rebound	s. Notre I	Dame 67 Or	ponents 44	// * -	no lonaer (	on team	n												

Deadball Rebounds: Notre Dame 67, Opponents 44 // \* - no longer on team

Score by Periods	1st	2nd		Total
Notre Dame	752	766	_	1518
Opponents	579	553	—	1132

# **Starting Lineups**

Gam	e	F	G	G	G	G
N15	ARKPINE BLUFF	Bruszewski	Schrader	Barlow	Lechlitner	Novosel
N19	at Michigan State	Bruszewski	Schrader	Barlow	Lechlitner	Novosel
N22	IONA	Bruszewski	Schrader	Barlow	Lechlitner	Novosel
N26	vs. San Diego State	Bruszewski	Schrader	Barlow	Lechlitner	Novosel
N27	vs. South Carolina	Bruszewski	Schrader	Barlow	Lechlitner	Diggins
N28	vs. Oklahoma	Bruszewski	Schrader	Barlow	Lechlitner	Diggins
D2	EASTERN MICHIGAN	Bruszewski	Schrader	Barlow	Lechlitner	Diggins
D8	IPFW	Bruszewski	Schrader	Barlow	Lechlitner	Diggins
D12	VALPARAISO	Bruszewski	Schrader	Barlow	Lechlitner	Diggins
D20	CHARLOTTE	Bruszewski	Schrader	Barlow	Lechlitner	Diggins
D29	at Central Florida	Bruszewski	Schrader	Barlow	Lechlitner	Diggins
D31	VANDERBILT	Bruszewski	Schrader	Barlow	Lechlitner	Diggins
J4	at Purdue	Williamson	Schrader	Barlow	Lechlitner	Diggins
J9	VILLANOVA	Bruszewski	Schrader	Barlow	Lechlitner	Diggins
J12	SOUTH FLORIDA	Bruszewski	Schrader	Barlow	Lechlitner	Diggins
J16	at Connecticut	Bruszewski	Schrader	Barlow	Lechlitner	Diggins
J19	at Louisville	Bruszewski	Schrader	Barlow	Lechlitner	Diggins
J24	WEST VIRGINIA	Bruszewski	Schrader	Barlow	Lechlitner	Diggins
J27	PROVIDENCE	Bruszewski	Schrader	Barlow	Lechlitner	Diggins
J30	at Syracuse					
F1	at Rutgers					
F6	PITTSBURGH					
F9	at Cincinnati					
F14	DEPAUL					
F16	at St. John's					
F20	at Georgetown					
F23	MARQUETTE					
F27	at Seton Hall					
M1	CONNECTICUT					

# **Specialty Stats (ND/Opp)**

Gam	e	Paint	OffTO	2ndCh	FBreak	Bench
N15	ARKPINE BLUFF	64/26	41/15	26/14	16/6	47/19
N19	at Michigan State	30/44	23/13	15/17	2/0	20/23
N22	IONA	30/14	34/10	19/2	10/2	37/8
N26	vs. San Diego State	52/48	24/19	13/11	28/18	44/7
N27	vs. South Carolina	34/16	21/13	17/8	6/3	18/25
N28	vs. Oklahoma	36/44	25/23	15/7	14/26	30/9
D2	EASTERN MICHIGAN	38/28	18/14	6/8	6/8	12/13
D8	IPFW	62/12	37/11	15/4	18/2	41/22
D12	VALPARAISO	34/22	36/14	21/14	2/0	48/24
D20	CHARLOTTE	32/20	44/13	20/7	6/4	52/6
D29	at Central Florida	50/16	36/17	12/6	8/4	36/16
D31	VANDERBILT	34/42	11/23	22/10	2/6	16/13
J4	at Purdue	*	16/6	10/7	*	15/18
J9	VILLANOVA	44/14	40/8	4/6	6/2	33/20
J12	SOUTH FLORIDA	42/36	30/20	5/9	6/2	21/11
J16	at Connecticut	28/44	21/28	12/10	7/10	20/7
J19	at Louisville	32/36	18/11	9/13	2/4	9/5
J24	WEST VIRGINIA	30/28	19/23	20/8	4/2	13/10
J27	PROVIDENCE	52/26	24/18	17/10	8/4	31/13
J30	at Syracuse					
F1	at Rutgers					
F6	PITTSBURGH					
F9	at Cincinnati					
F14	DEPAUL					
F16	at St. John's					
F20	at Georgetown					
F23	MARQUETTE					
F27	at Seton Hall					
M1	CONNECTICUT					



# 2009-10 Notre Dame Women's Basketball Statistics — BIG EAST Games

Overall Record: 5-1	(Home: 4-0,	Away: 1-1)
---------------------	-------------	------------

Player	GP-GS	MinAvg.	FG-A	Pct.	3FG-A	Pct.	FT-A	Pct.	OR	DR	Tot.	Avg.	PF-DQ	Α	т	в	s	Pts.	Avg.
Diggins, Skylar	6-6	176-29.3	32-66	.485	8-19	.421	11-15	.733	8	8	16	2.7	13-0	14	20	2	14	83	13.8
Schrader, Lindsay	6-6	162-27.0	31-53	.585	0-0	.000	9-17	.529	17	39	56	9.3	5-0	11	9	1	1	71	11.8
Barlow, Ashley	6-6	178-29.7	21-48	.438	4-19	.211	18-21	.857	11	22	33	5.5	12-0	21	11	1	14	64	10.7
Lechlitner, Melissa	6-6	176-29.3	22-55	.400	7-13	.538	6-6	1.000	2	4	6	1.0	4-0	17	18	1	6	57	9.5
Bruszewski, Becca	6-6	128-21.3	16-48	.333	1-8	.125	9-11	.818	9	12	21	3.5	13-0	12	4	1	6	42	7.0
Novosel, Natalie	6-0	97-16.2	14-27	.519	2-3	.667	11-15	.733	5	7	12	2.0	6-0	9	8	0	6	41	6.8
Peters, Devereaux	6-0	102-17.0	16-31	.516	0-0	.000	2-8	.250	11	17	28	4.7	14-0	3	7	2	7	34	5.7
Mallory, Brittany	6-0	98-16.3	7-27	.259	2-10	.200	10-12	.833	2	5	7	1.2	13-0	11	5	0	9	26	4.3
Solomon, Erica	1-0	10-10.0	2-4	.500	0-0	.000	0-0	.000	0	0	0	0.0	1-0	2	1	0	2	4	4.0
Williamson, Erica	6-0	47-7.8	5-9	.556	0-0	.000	4-7	.571	4	4	8	1.3	6-0	2	5	1	1	14	2.3
Miller, Fraderica	1-0	5-5.0	0-1	.000	0-0	.000	2-2	1.000	0	0	0	0.0	0-0	0	0	0	2	2	2.0
Turner, Kaila	5-0	13-2.6	2-7	.286	0-3	.000	0-0	.000	0	4	4	0.8	0-0	2	0	0	1	4	0.8
Christiansen, Alena	4-0	8-2.0	1-3	.333	0-1	.000	0-0	.000	1	1	2	0.5	0-0	0	2	0	0	2	0.5
Team									17	8	25	4.2			1				
Notre Dame	6	1200	169-379	.446	24-76	.316	82-114	.719	87	131	218	36.3	87-0	104	91	9	69	444	74.0
Opponents	6	1200	139-317	.438	30-84	.357	57-79	.722	60	142	202	33.7	112-5	82	138	20	43	365	60.8
Deadball Rebound	s: Notre I	Dame 13, Op	ponents 9																

Score by Periods	1st	2nd		Total
Notre Dame	202	242	_	444
Opponents	196	169	_	365

# 2009-10 Notre Dame Points-Rebounds-Assists

Opponent	Solomon	Diggins	Watson	Miller	Peters	Turner	Barlow	Novosel	Mallory	Lechlitner	Schrader	Bruszewski	Christiansen	Williamson
ARKANSAS-PINE BLUFF	INJ	14-8-5	0-1-1	11-7-2	INJ	2-1-2	15-5-2	10-4-6	10-6-3	0-4-6	11-2-2	19-10-2	INJ	10-5-0
at Michigan State	2-2-0	9-1-2	INJ	0-0-0	INJ	DNP	18-7-2	6-1-3	5-2-1	7-3-2	12-14-1	5-5-1	DNP	4-1-0
IONA	0-0-1	17-4-3	INJ	2-1-1	INJ	2-1-1	8-5-3	8-3-0	9-4-3	7-2-4	6-9-4	14-3-1	3-1-0	4-1-0
(1) vs. San Diego State	6-4-1	21-6-3	INJ	0-0-0	INJ	DNP	7-7-3	2-2-1	15-2-1	8-4-6	16-7-1	7-0-1	DNP	2-2-1
(1) vs. South Carolina	9-4-1	12-4-2	INJ	0-4-0	INJ	0-0-1	14-6-4	3-3-0	2-3-0	15-1-1	8-5-2	11-4-0	0-0-0	4-1-2
(1) vs. Oklahoma	7-4-2	16-4-4	INJ	DNP	INJ	DNP	12-6-0	8-2-1	15-7-5	5-1-4	11-6-0	7-7-1	DNP	0-0-0
EASTERN MICHIGAN	0-0-0	15-6-1	INJ	0-2-0	INJ	DNP	5-5-3	7-8-5	5-3-2	8-0-4	15-7-1	14-6-1	DNP	DNP
IPFW	DNP	9-3-0	INJ	6-6-2	INJ	5-2-3	12-0-3	10-6-4	9-4-3	2-2-0	14-8-3	18-2-5	0-1-0	11-4-2
VALPARAISO	DNP	6-4-3	INJ	4-4-2	INJ	3-1-0	11-6-3	12-4-2	22-3-1	3-0-6	9-8-2	11-7-3	0-1-0	7-5-1
CHARLOTTE	8-0-1	9-6-5	INJ	2-2-1	INJ	11-4-1	19-8-1	8-2-1	8-4-7	2-3-0	4-6-0	4-3-2	5-1-0	10-5-1
at Central Florida	1-0-0	12-4-0	INJ	2-2-0	2-2-0	2-0-1	15-2-1	8-3-2	16-4-0	3-1-6	11-7-1	8-1-2	2-1-0	3-1-1
VANDERBILT	0-0-1	15-7-4	INJ	0-0-1	7-8-2	DNP	8-8-2	1-0-1	8-5-5	14-3-3	18-14-0	3-3-0	DNP	0-4-0
at Purdue	0-0-1	15-2-4	*	2-0-0	6-8-3	DNP	13-8-1	0-1-0	5-4-3	22-3-1	15-2-4	ILL	DNP	1-6-1
VILLANOVA	4-0-2	18-2-2	*	2-0-0	6-4-1	2-4-1	7-3-2	6-1-1	8-0-3	11-0-3	5-3-2	7-1-1	2-1-0	3-1-0
SOUTH FLORIDA	DNP	14-4-1	*	INJ	2-4-2	0-0-0	9-11-5	12-2-1	7-1-4	11-1-4	18-13-2	8-4-4	0-0-0	0-1-2
<ul> <li>at Connecticut</li> </ul>	DNP	6-1-2	*	INJ	12-8-0	2-0-0	10-6-0	0-1-1	3-1-1	0-1-1	6-9-2	4-1-0	DNP	3-3-0
<ul> <li>at Louisville</li> </ul>	DNP	20-3-2	*	INJ	6-5-0	0-0-0	18-7-3	3-2-0	0-0-1	14-0-2	12-10-2	5-6-7	0-0-0	0-0-0
WEST VIRGINIA	DNP	15-3-3	*	INJ	0-3-0	DNP	10-4-7	8-2-1	5-4-1	12-1-2	16-12-0	8-6-0	DNP	0-0-0
PROVIDENCE	DNP	10-3-4	*	INJ	8-4-0	0-0-1	10-2-4	12-4-5	3-1-1	9-3-5	14-9-3	10-3-0	0-1-0	8-3-0
<ul> <li>at Syracuse</li> </ul>														
<ul> <li>at Rutgers</li> </ul>														
PITTSBURGH														
<ul> <li>at Cincinnati</li> </ul>														
• DEPAUL														
<ul> <li>at St. John's</li> </ul>														
<ul> <li>at Georgetown</li> </ul>														
MARQUETTE														
<ul> <li>at Seton Hall</li> </ul>														
CONNECTICUT														
<ul> <li>= BIG EAST Conference gam</li> </ul>	e // 1 = Para	dise Jam (S	t. Thomas,	U.S. Virgin	i Islands) //	/ * = no lon	iger on tean	n						
	_	_	_	_	_	_	_	_	_	_	_	_	_	_





# 2009-10 Single Game Highs & Lows

# **Team Superlatives**

NOTRE DAME HIGH	NOTRE DAME LOW	CATEGORY	OPPONENT HIGH	OPPONENT LOW
102 vs. ArkPine Bluff (11/15/09)	46 at Connecticut (1/16/10)	Points/Game	79 by San Diego State (11/26/09)	31 by Charlotte (12/20/09)
58 (1st) vs. ArkPine Bluff (11/15/09)	19 (1st) at Connecticut (1/16/10)	Points/Half	50 (2nd) by San Diego State (11/26/09)	14 (1st) by Charlotte (12/20/09)
42 vs. ArkPine Bluff (11/15/09)	18 at Connecticut (1/16/10)	Field Goals Made	30 by Oklahoma (11/28/09)	13 by Charlotte (12/20/09)
79 vs. ArkPine Bluff (11/15/09)	55 vs. West Virginia (1/24/10)	Field Goal Attempts	69 by San Diego State (11/26/09)	41 by Villanova (1/9/10)
.578 vs. IPFW (12/8/09)	.269 at Connecticut (1/16/10)	FG Percentage	.492 by Oklahoma (11/28/09)	.245 by Charlotte (12/20/09)
8, five times (MR: at Purdue, 1/4/10)	1 at UCF (12/29/09)	3-Point FG Made	11 by IPFW (12/8/09)	1, twice (MR: by Charlotte, 12/20/09)
21 at Purdue (1/4/10)	7 vs. Villanova (1/9/10)	3-Point FG Attempts	23 by ArkPine Bluff (11/15/09)	7, twice (MR: by Louisville, 1/19/10)
.571 vs. Villanova (1/9/10)	.111 at UCF (12/29/09)	3-Point FG Percentage	.600 by West Virginia (1/24/10)	.100 by Charlotte (12/20/09)
24, twice (MR: vs. Charlotte, 12/20/09)	7 at Connecticut (1/16/10)	Free Throws Made	19 by South Carolina (11/27/09)	1 by Villanova (1/9/10)
35 vs. Valparaiso (12/12/09)	12 at Connecticut (1/16/10)	Free Throw Attempts	27 by South Carolina (11/27/09)	2 by Villanova (1/9/10)
.889 vs. Charlotte (12/20/09)	.520 vs. ArkPine Bluff (11/15/09)	FT Percentage	.917, twice (MR: by Valparaiso, 12/12/09)	.333 by Charlotte (12/20/09)
58 vs. ArkPine Bluff (11/15/09)	25 vs. Villanova (1/9/10)	Rebounds	45, three times (MR: by Connecticut, 1/16/1	0) 27 by IPFW (12/8/09)
31 vs. ArkPine Bluff (11/15/09)	7 at Connecticut (1/16/10)	Assists	20 by Purdue (1/4/10)	4 by Charlotte (12/20/09)
24 vs. Charlotte (12/20/09)	7, twice (MR: at Louisville, 1/19/10)	Steals	17 by ArkPine Bluff (11/15/09)	3, twice (MR: by Louisville, 1/19/10)
10 vs. Vanderbilt (12/31/09)	0 vs. Villanova (1/9/10)	Blocked Shots	9 by Michigan State (11/19/09)	0 by Louisville (1/19/10)
27 vs. ArkPine Bluff (11/15/09)	9, twice (MR: vs. Villanova, 1/9/10)	Turnovers	43 by Charlotte (12/20/09)	13 by Purdue (1/4/10)
20, three times (MR: vs. EMU, 12/2/09)	7 vs. Villanova (1/9/10)	Fouls	25, three times (MR: by Providence, 1/27/10	0) 12 by Connecticut (1/16/10)

# **Individual Superlatives**

	NOTRE DAME	OPPONENT
Points Scored	22, twice (MR: by Melissa Lechlitner at Purdue, 1/4/10)	32 by Jene Morris of San Diego State (11/26/09)
Field Goals Made	9, twice (MR: by Lindsay Schrader vs. South Florida, 1/12/10)	12 by Jene Morris of San Diego State (11/26/09)
Field Goal Attempts	16, three times (MR: by Melissa Lechlitner at Purdue, 1/4/10)	25 by Jene Morris of San Diego State (11/26/09)
Highest FG Percentage (min. 5 made)	.833 (5-6), twice (MR: by Lindsay Schrader at Louisville, 1/19/10)	.750 (9-12) by Tina Charles of Connecticut (1/16/10)
3-Point Field Goals Made	4, twice (MR: by Melissa Lechlitner at Purdue, 1/4/10)	6 by Anne Boese of IPFW (12/8/09)
3-Point Field Goal Attempts	8 by Ashley Barlow at Louisville (1/19/10)	9 by Rekevia Brown of Arkansas-Pine Bluff (11/15/09)
3-Point FG Percentage (min. 2 made)	1.000 (2-2), twice (MR: by Melissa Lechlitner at Louisville, 1/19/10)	1.000 (2-2) by Kyle Dougherty of Villanova (1/9/10)
Free Throws Made	8 by Skylar Diggins vs. Iona (11/22/09)	7, three times (MR: by Monique Reid of Louisville, 1/19/10)
Free Throw Attempts	10, three times (MR: by Lindsay Schrader vs. Vanderbilt, 12/31/09)	10 by Monique Reid of Louisville (1/19/10)
Free Throw Percentage (min. 3 made)	1.000 (6-6) by Natalie Novosel vs. Charlotte (12/20/09)	1.000 (7-7) by Jodi Howell of Purdue (1/4/10)
Rebounds	14, twice (MR: by Lindsay Schrader vs. Vanderbilt, 12/31/09)	13 by Tina Charles of Connecticut (1/16/10)
Assists	7, three times (MR: by Ashley Barlow vs. West Virginia, 1/24/10)	9 by Sarah Miles of West Virginia (1/24/10)
Steals	6 by Brittany Mallory vs. Arkansas-Pine Bluff (11/15/09)	6, twice (MR: by Jene Morris of San Diego State, 11/26/09)
Blocked Shots	4 by Devereaux Peters vs. Vanderbilt (12/31/09)	4 by Allyssa DeHaan of Michigan State (11/19/09)
Turnovers	7 by Natalie Novosel vs. Arkansas-Pine Bluff (11/15/09)	9 by Shannon McCallum of Charlotte (12/20/09)
Minutes Played	38 by Melissa Lechlitner at Purdue (1/4/10)	40, three times (MR: by Liz Repella of West Virginia, 1/24/10)





# **2009-10 Notre Dame Game-By-Game Team Statistics**

								-									
<b>_</b> .	•		•	Ove			oint		<b>-</b> .	Rebs.				_	-		
-	Opponent	W/L	Score	FG-A	Pct.	FG-A	Pct.	FT-A	Pct.	Off-Def-Tot			то	В	S	1 - 2	Tot
N15	NOTRE DAME	hW	102-57	42-79	.532	5-16	.313	13-25	.520	25-33-58	16-0	31	27	2	21	58-44	102
	ARKPINE BLUFF			21-68	.309	6-23	.261	9-16	.563	18-20-38	21-0	14	33	4		34-23	57
N19	NOTRE DAME	aW	68-67	22-65	.338	5-16	.313	19-25	.760	15-29-44	20-0	12	17	6	9	41-27	68
	at Michigan State (21/2	,		26-64	.406	1-7	.143	14-22	.636	14-31-45	22-2	13	21	9	6	33-34	67
N22	NOTRE DAME	hW	80-45	28-66	.424	8-20	.400	16-24	.667	16-25-41	18-0	21	15	2	21	38-42	80
	IONA			15-42	.357	6-16	.375	9-13	.692	4-26-30	20-0	11	33	4	6	24-21	45
N26	NOTRE DAME	n1W	84-79	32-63	.508	3-11	.273	17-32	.531	13-27-40	19-0	18	20	4	13	44-40	84
	vs. San Diego State (23	,		29-69	.420	4-11	.364	17-24	.708	17-26-43	25-2	15	23	3	-	29-50	79
N27	NOTRE DAME	n1W	78-55	31-66	.470	5-18	.278	11-20	.550	16-25-41	20-0	13	11	4	9	44-34	78
	vs. South Carolina			16-50	.320	4-11	.364	19-27	.704	10-24-34	21-0	7	21	2	4	37-18	55
N28	NOTRE DAME	n1W	81-71	30-67	.448	8-19	.421	13-17	.765	12-29-41	18-0	17	19	2	9	41-40	81
	vs. Oklahoma (20/17)			30-61	.492	3-12	.250	8-12	.667	5-26-31	16-0	16	20	4	8	33-38	71
D2	NOTRE DAME	hW	69-59	25-62	.403	4-15	.267	15-20	.750	9-34-43	20-1	17	19	4	11	35-34	69
	EASTERN MICHIGAN			21-65	.323	2-15	.133	15-23	.652	15-30-45	19-0	10	21	6	11	27-32	59
D8	NOTRE DAME	hW	96-60	37-64	.578	6-11	.545	16-25	.640	12-27-39	17-0	25	20	5	22	41-55	96
	IPFW			19-53	.358	11-22	.500	11-12	.917	8-19-27	17-0	10	31	2	11	28-32	60
D12	NOTRE DAME	hW	88-47	28-57	.491	8-18	.444	24-35	.686	15-31-46	18-0	23	22	4	17	45-43	88
	VALPARAISO			17-58	.293	2-10	.200	11-12	.917	10-18-28	20-0	6	29	4	9	22-25	47
D20	NOTRE DAME	hW	90-31	29-66	.439	8-20	.400	24-27	.889	19-30-49	14-0	20	26	3	24	43-47	90
	CHARLOTTE			13-53	.245	1-10	.100	4-12	.333	15-21-36	21-1	4	43	4	13	14-17	31
D29	NOTRE DAME	aW	85-52	31-61	.508	1-9	.111	22-34	.647	13-20-33	17-0	14	17	5	21	44-41	85
	at UCF			21-49	.429	3-9	.333	7-12	.583	10-21-31	25-0	9	36	3	9	29-23	52
D31	NOTRE DAME	hW	74-69	27-72	.375	7-17	.412	13-24	.542	26-30-56	17-0	19	16	10	7	40-34	74
	VANDERBILT (18/16)			28-67	.418	5-15	.333	8-15	.533	15-26-41	20-2	19	14	4	8	34-35	69
J4	NOTRE DAME	aW	79-75	26-66	.394	8-21	.381	19-23	.826	16-20-36	18-0	18	9	5	10	36-43	79
	at Purdue			27-55	.491	4-10	.400	17-25	.680	11-26-37	16-1	20	13	2	3	39-36	75
J9	NOTRE DAME	hW	81-46	32-61	.525	4-7	.571	13-16	.813	7-18-25	7-0	18	9	0	19	43-38	81
	VILLANOVA			18-41	.439	9-19	.474	1-2	.500	5-24-29	13-0	14	34	2	6	22-24	46
J12	NOTRE DAME	hW	81-64	33-72	.458	4-14	.286	11-17	.647	20-27-47	16-0	25	14	2	9	37-44	81
	SOUTH FLORIDA			24-53	.453	4-9	.444	12-17	.706	7-23-30	21-1	16	20	3	5	31-33	64
J16	NOTRE DAME	aL	46-70	18-67	.269	3-19	.158	7-12	.583	20-19-39	17-0	7	19	1	13	19-27	46
	at Connecticut (1/1)			27-60	.450	2-18	.111	14-17	.824	14-31-45	12-0	19	18	7	9	42-28	70
J19	NOTRE DAME	aW	78-60	29-58	.500	6-15	.400	14-17	.824	11-22-33	18-0	17	15	3	7	37-41	78
	at Louisville			23-51	.451	3-7	.429	11-17	.647	9-20-29	19-1	9	20	0	3	37-23	60
J24	NOTRE DAME	hW	74-66	25-55	.455	3-12	.250	21-29	.724	13-24-37	13-0	14	17	2	10	31-43	74
	WEST VIRGINIA (16/11			25-59	.424	9-15	.600	7-12	.583	13-21-34	22-2	15	20	2		42-24	66
J27	NOTRE DAME	, hW	84-59	32-66	.485	4-9	.444	16-23	.696	16-21-37	16-0	23	17	1	-	35-49	84
	PROVIDENCE		0.00	22-53	.415	3-16	.188	12-14	.857	12-23-35	25-1	9	26	6	7	22-37	59
• = Blo	G EAST Conference game /	/ n1 = Pa	radise Jam (S							30					· ·		
	June ,					,											





# **Miscellaneous Notre Dame Statistics**

## LEADING SCORER

Skylar Diggins	6
Lindsay Schrader	5 (25)
Becca Bruszewski	2 (7)
Ashley Barlow	2 (25)
Melissa Lechlitner	2 (8)
Brittany Mallory	2 (3)
Devereaux Peters	1 (1)

## LEADING REBOUNDER

Lindsay Schrader	11 (51)
Ashley Barlow	4 (24)
Becca Bruszewski	2 (5)
Devereaux Peters	2 (8)
Brittany Mallory	1 (2)
Natalie Novosel	1 (1)
Kaila Turner	1

### LEADER IN ASSISTS

Melissa Lechlitner	7 (40)
Brittany Mallory	4 (6)
Natalie Novosel	4 (6)
Lindsay Schrader	4 (22)
Ashley Barlow	3 (25)
Skylar Diggins	2
Becca Bruszewski	1 (5)

### GAMES STARTED

Ashley Barlow	19 (82)
Melissa Lechlitner	19 (51)
Lindsay Schrader	19 (110)
Becca Bruszewski	18 (49)
Skylar Diggins	15
Natalie Novosel	4 (4)
Erica Willamson	1 (52)

### CHARGES TAKEN

Opponents	18
Notre Dame	28

9 (11)
4 (7)
4 (5)
3 (4)
3 (15)
2 (2)
1
1 (1)
1 (1)

20-POINT SCORING GAMES **Opponents** 

4
2
1 (1)

30-POINT SCORING GAMES	
Opponents	1
Notre Dame	0

Brittany Mallory

TECHNICAL FOULS	
Opponents	1
Notre Dame	1

FOUR-POINT PLAYS	
Opponents	

Becca Bruszewski

Notre Dame

THREE-POINT PLAYS Opponents 22 Notre Dame 30

Ashley Barlow	7
Skylar Diggins	7
Becca Bruszewski	3
Brittany Mallory	3
Lindsay Schrader	3
Erica Solomon	3
Natalie Novosel	2
Kaila Turner	1
Erica Williamson	1

### ND'S FIRST SUBSTITUTION

Brittany Mallory	10
Devereaux Peters	7
Skylar Diggins	4
Erica Williamson	2

#### **BENCH POINTS** 269 (14.2 ppg.) Opponents

Natalie Novosel

Erica Solomon

Notre Dame

10

1 (1)

1

SHOT CLOCK VIOLATIONS Opponents 13 Notre Dame 6

543 (28.6 ppg.)

JUMP BALLS CONTROLLED							
Opponents	13						
Notre Dame	6						
Becca Bruszewski	5/18 (.278)						
Erica Williamson	1/1 (1.000)						

#### FIRST SCORE **Opponents** 8 Notre Dame 10

Drugsound

Becca Bruszewski	4
Ashley Barlow	2
Melissa Lechlitner	2
Skylar Diggins	1
Natalie Novosel	1

RUNS OF 10-0 OR BETTER	
Opponents	7
Notre Dame	20

LARGEST HALFTIME LEAD 29, 43-14 vs. Charlotte (12/20/09)

LARGEST HALFTIME DEFICIT 23, 42-19 at Connecticut (1/16/10)

LARGEST ND LEAD 59, 90-31 vs. Charlotte (12/20/09)

0

1

1

1

1

LARGEST ND DEFICIT 28, twice (52-24, 59-31 at Connecticut, 1/16/10)

LARGEST ND WIN 59, 90-31 vs. Charlotte (12/20/09)

LARGEST ND DEFEAT 24, 70-46 at Connecticut (1/16/10)

MOST CONSECUTIVE ND PTS 20 vs. Oklahoma (11/28/09)

MOST CONSECUTIVE OPP PTS 15 by Connecticut (1/16/10)

LONGEST WINNING STREAK 15 (11/15 - 1/12)

LONGEST LOSING STREAK 1 (1/16)

# LARGEST HOME CROWD

9,149 (sellout), twice (MR: vs. West Virginia, 1/24/10)

LARGEST ROAD CROWD 10,453 at Purdue (1/4/10)

LARGEST NEUTRAL CROWD 711 vs. Oklahoma (St. Thomas, U.S.V.I.) (11/28/09)

NOTE: totals may not add up to games played due to ties ... figures in parentheses by player totals are career totals (charges taken first tracked in '08-09)

# **Double-Figure Points**

	2009-10	Career
Ashley Barlow	13	71
Becca Bruszewski	7	30
Skylar Diggins	14	14
Melissa Lechlitner	7	40
Brittany Mallory	5	14
Fraderica Miller	1	1
Natalie Novosel	5	14
Devereaux Peters	1	16
Lindsay Schrader	13	69
Erica Solomon	-	7
Kaila Turner	1	1
Erica Williamson	3	21

# **Double-Figure Rebounds/Assists**

	2009-10	Career
Ashley Barlow	1	6
Becca Bruszewski	1	2
Devereaux Peters	-	1
Lindsay Schrader	5	20
Erica Solomon	-	1
Erica Williamson	-	6

# 5-5-5 Games (aka "Stat Sheet Stuffers")

	2009-10	Career
Ashley Barlow	2	9
Becca Bruszewski	1	1
Skylar Diggins	2	1
Melissa Lechlitner	-	4
Brittany Mallory	3	3
Natalie Novosel	1	1
Devereaux Peters	-	2
Lindsay Schrader	-	3
Erica Williamson	-	2
NOTE: At least 5 in three of		egories (points,

rebounds, assists, steals or blocks)

# **Double-Doubles**

	2009-10	Career
Ashley Barlow	-	4
Becca Bruszewski	1	2
19 pts/10 reb vs.	ArkPine Bluff	, 11/15
Devereaux Peters	-	1
Lindsay Schrader	5	16
12 pts/14 reb at M	Vichigan State,	11/19
18 pts/14 reb vs.	Vanderbilt, 12/	31
18 pts/13 reb vs.	South Florida,	1/12
12 pts/10 reb at L	ouisville, 1/19	
16 pts/12 reb vs.	West Virginia,	1/24
Erica Williamson	-	4

# Clutch Free Throws (final 5 min. + 0T)

	FT-FTA	Pct.
Becca Bruszewski	2-2	1.000
Alena Christiansen	2-2	1.000
Devereaux Peters	2-2	1.000
Erica Solomon	6-7	.857
Skylar Diggins	12-15	.800
Ashley Barlow	10-13	.769
Kaila Turner	3-4	.750
Natalie Novosel	5-7	.714
Melissa Lechlitner	4-6	.667
Lindsay Schrader	10-15	.667
Brittany Mallory	8-14	.571
Erica Williamson	9-19	.474
Fraderica Miller	1-5	.200
'09-10 Team Totals	74-112	.661





# The Last Time Notre Dame...

### SCORING

Player scored 25 points: Lindsay Schrader (26) at South Florida, 2/17/09

- Player scored 30 points: see 35 points
- Player scored 35 points: Charel Allen (35) vs. Oklahoma, 3/25/08 (@ West Lafayette, Ind.) Player scored 40 points: Ruth Riley (41) at Providence, 1/30/99
- Two players scored 20 points: Lindsay Schrader (23) and Becca Bruszewski (20) vs. Syracuse, 2/24/09 Three players scored 20 points: Danielle Green (28), Sheila McMillen (26), Ruth Riley (23) vs. West Virginia, 1/7/99
- Two players scored 25 points: Alicia Ratay (26) and Ruth Riley (26) at Rutgers, 2/19/00
- Player scored 25 points/3 consecutive games: Charel Allen (25 vs. DePaul, 2/11/07; 25 at Villanova, 2/13/07; 26 at Providence, 2/17/07)
- None in double figures: at Seton Hall, 2/8/04

One in double figures: Ashley Barlow (11) at Villanova, 1/24/09

Six in double figures: see eight in double figures

Seven in double figures: see eight in double figures

- Eight in double figures: Becca Bruszewski (19), Ashley Barlow (15), Skylar Diggins (14), Fraderica Miller (11), Lindsay Schrader (11), Brittany Mallory (10) and Natalie Novosel (10) vs. Arkansas-Pine Bluff, 11/15/09
- ND scored 50 points/half: see 55 points

ND scored 55 points/half: 55 (2nd half) vs. IPFW, 12/8/09

- ND scored 60 points/half: 61 (1st half) vs. Cleveland State, 11/26/02
- ND scored 100 points/BIG EAST game: 104 at Georgetown, 1/19/08
- ND scored 100 points/non-BIG EAST game: see 100 points/home game ND scored 100 points/home game: 102 vs. Arkansas-Pine Bluff, 11/15/09
- ND scored fewer than 15 points/half: 11 (1st half) at West Virginia, 1/13/08
- ND scored fewer than 20 points/half: 19 (1st half) at Connecticut, 1/16/10
- ND scored fewer than 50 points/game: 46 at Connecticut, 1/16/10

### FIELD GOAL SHOOTING

Player made every shot from the field (min. 7): Crystal Erwin (9-9) vs. Washington, 12/11/04 ND shot 55 percent/game: 57.8 (37-64) vs. IPFW, 12/8/09 ND shot 55 percent/consecutive games: 64.6 (42-65) at Boston College, 11/23/08; and 56.1 (32-57) vs. Georgia Southern, 11/25/08

ND shot 60 percent/game: 64.6 (42-65) at Boston College, 11/23/08

ND shot 65 percent/game: 68.0 (34-50) vs. Boston College, 2/12/97

ND shot 70 percent/game: 70.2 (40-57) vs. Xavier, 2/9/85 ND shot below 25 percent/game: 24.5 (13-53) at West Virginia, 1/13/08

ND shot below 30 percent/game: 26.9 (18-67) at Connecticut, 1/16/10

ND shot below 35 percent/game: see 30 percent/game

ND shot below 35 percent/game and won: 33.8 (22-65) at Michigan State, 11/19/09 ND shot 55 percent/half: 56.3 (18-32), 2nd half vs. Providence, 1/27/10

### ND shot 60 percent/half: see 65 percent/half

ND shot 65 percent/half: 66.7 (18-27), 2nd half vs. Georgetown, 1/10/09

ND shot 70 percent/half: 71.0 (22-31), 2nd half at Boston College, 11/23/08

ND shot 55 percent/both halves: 57.1 (16-28) and 58.3 (21-36) vs. IPFW, 12/8/09

ND shot below 25 percent/half: 22.9 (8-35), 1st half at Connecticut, 1/16/10 ND shot below 30 percent/half: see 25 percent/half

### THREE-POINT SHOOTING

Player made 4 three-pointers/half: Skylar Diggins (1st half) vs. Oklahoma, 11/28/09 (@ St. Thomas, U.S. Virgin Islands) Player made 5 three-pointers/half: Kellie Watson (1st half) vs. Michigan State, 11/29/08 Player made 5 three-pointers: see 6 three-pointers

Player made 6 three-pointers: Kellie Watson vs. Michigan State, 11/29/08

Player made 7 three-pointers: Alicia Ratay at Providence, 2/16/03

Player made 8 three-pointers: Sheila McMillen vs. St. John's, 2/28/98 (@ Piscataway, N.J.)

Player attempted 10 three-pointers: 10 by Megan Duffy vs. Tennessee, 12/31/05

ND made 10 three-pointers: 10 vs. Syracuse, 3/3/02 (@ Piscataway, N.J.) ND did not make a three-pointer: at Seton Hall, 1/3/09

ND attempted 20 three-pointers: 21 at Purdue, 1/4/10

ND shot 60 percent 3FG (min. 5 att.): 87.5 (7-8) at Boston College, 11/23/08

#### FREE THROW SHOOTING

Player made 10 for 10 or better: 12-12 by Charel Allen vs. Oklahoma, 3/25/08 (@ West Lafayette, Ind.)

- ND shot 90 percent (min. 10 att.): 91.7 (11-12) vs. Evansville, 11/19/08 ND shot below 50 percent (min. 10 att.): 33.3 (4-12) vs. Cincinnati, 1/31/09
- ND made 30 free throws: 30 (attempted 35) at South Florida, 2/17/09

ND made fewer than five FTs: 4 vs. Cincinnati, 1/31/09

ND attempted 40 free throws: 40 (made 25) at Eastern Michigan, 12/2/08

ND attempted fewer than 5 FTs: 3 (made 2) vs. Santa Clara, 3/21/91 (@ Amarillo, Texas)

### REBOUNDS

Player had 15 rebounds: Lindsay Schrader (15) vs. Cincinnati, 1/31/09

Player had 20 rebounds: Heidi Bunek (20) at DePaul, 1/20/88

Two players had double-figure rebounds: Lindsay Schrader (13) and Ashley Barlow (11) vs. South Florida, 1/12/10

2009-10 Notre Dame Women's Basketball

Three players had double-figure rebounds: Katryna Gaither (14), Beth Morgan (11) and Carey Poor (10) at Michigan State, 12/21/95

ND had 60 rebounds: 60 at Eastern Michigan, 12/2/08

ND had 25 offensive rebounds: 26 vs. Vanderbilt, 12/31/09

### DOUBLE-DOUBLES

20

Points & rebounds: Lindsay Schrader (16/12) vs. West Virginia, 1/24/10

Points & rebounds/consecutive games: Lindsay Schrader (12/10) at Louisville, 1/19/10; (16/12) vs. West Virginia, 1/24/10

Points & rebounds/3 consecutive games: Jacqueline Batteast (17/11) vs. Missouri State, 3/21/04; (27/12) vs. Middle Tennessee, 3/23/04; (22/12) vs. Penn State, 3/27/04 (@ Hartford, Conn.) Points & rebounds/4 consecutive games: Jacqueline Batteast (14/11) vs. Virginia Tech, 1/10/04;

(23/11) vs. Connecticut, 1/13/04; (22/10) at West Virginia, 1/17/04; (12/10) at Syracuse, 1/21/04 Points & rebounds/5 consecutive games: Jacqueline Batteast (20/10) vs. Western Michigan,

12/12/01; (11/12) vs. Marquette, 12/22/01; (23/10) at Rice, 12/28/01; (25/14) vs. DePaul, 12/31/01; (12/13) at Miami (Fla.), 1/2/02

Points & assists: Megan Duffy (12/10) vs. West Virginia, 2/26/05

Points & assists/consecutive games: Niele Ivey (12/10) at Valparaiso, 11/17/00; (14/11) vs. Arizona 11/20/00

Two players had double-doubles: Ashley Barlow (20p/12r) and Charel Allen (14p/11r) vs. SMU, 3/23/08 (@ West Lafayette, Ind.)

Three players had double-doubles: Crystal Erwin (14p/10r), Megan Duffy (14p/10a) and Jacqueline Batteast (10p/10r) vs. St. John's, 1/26/05

15 points and 15 rebounds: Lindsay Schrader (19/15) vs. Cincinnati, 1/31/09 20 points and 10 rebounds: Lindsay Schrader (26/11) at South Florida, 2/17/09

20 points and 20 rebounds: Heidi Bunek (25/20) at DePaul, 1/20/88

### TRIPLE-DOUBLES

Points, rebounds, assists: Sara Liebscher (17p/12r/10a) vs. Detroit, 2/15/90 Points, assists, steals: Mary Gavin (11p/14a/10s) vs. Marquette, 1/31/87

### ASSISTS

Player had 10 assists: Megan Duffy vs. West Virginia, 2/26/05 Player had 10 assists/consecutive games: Megan Duffy (11 vs. Rutgers, 1/23/05; 10 vs. St. John's, 1/26/05) Player had 15 assists: Mary Gavin (17) at Marguette, 2/28/87

ND had 30 assists: 31 vs. Arkansas-Pine Bluff, 11/15/09

ND had fewer than 10 assists: 7 at Connecticut, 1/16/10

ND had fewer than 5 assists: 3 vs. Villanova, 3/8/09 (@ Hartford, Conn.)

### BLOCKED SHOTS

Player blocked 5 shots: Erica Williamson vs. Syracuse, 2/24/09 Player blocked 6 shots: Teresa Borton vs. Michigan State, 12/2/04 Player blocked 10 shots: Amanda Barksdale (11) vs. Boston College, 2/10/02 ND blocked 10 shots: 10 vs. Vanderbilt, 12/31/09 ND blocked 15 shots: 16 vs. Boston College, 2/10/02 ND blocked 0 shots: vs. Villanova, 1/9/10

### STEALS

Player had 8 steals: Ashley Barlow vs. Cincinnati, 1/31/09 ND had 20 steals: 21 at UCF, 12/29/09

### TURNOVERS

- ND committed 25 or more: see 25 or more and won
- ND committed 25 or more and won: 26 vs. Charlotte, 12/20/09
- ND committed 30 or more: 30 at Colorado, 11/15/03
- ND committed fewer than 10: 9 vs. Villanova. 1/9/10
- ND committed 10 or fewer/consecutive games: 9 at Purdue, 1/4/10; 9 vs. Villanova, 1/9/10 ND committed fewer than 5: 3 at Maryland, 11/16/07

### MISCELLANEOUS

Led ND in points/rebounds/assists: Lindsay Schrader (16p/11r/5a) vs. St. John's, 3/7/09 (@ Hartford. Conn.)

Hit "last second" game-winning shot: Charel Allen (jumper/0:00.8 OT) at Bowling Green, 12/5/07 Four-point play: Becca Bruszewski (FG + 2 intentional foul FT) (6:08, 1st half) vs. IPFW, 12/8/09 Made shot from midcourt or beyond: Breona Gray (48 feet at 0:00, 1st half) at Seton Hall, 1/2/07 Played every minute: Melissa Lechlitner vs. St. John's, 1/17/09

Played more than 40 minutes: 41 by Charel Allen vs. Oklahoma, 3/25/08 (@ West Lafayette, Ind.) ND rallied from a 10-point deficit to win: trailed vs. West Virginia, 31-44 with 19:25 left in 2nd half and won, 74-66, 1/24/10

ND rallied from a 15-point deficit to win: trailed at Vanderbilt, 28-46 with 15:56 to play and won, 59-57, 12/30/08

ND scored 20 straight points: 20-0 run vs. Oklahoma, 11/28/09 (@ St. Thomas, U.S. Virgin Islands) ND scored 25 straight points: 27-0 run vs. Georgia Southern, 11/25/08

#### OVERTIME

ND played an OT game: at Michigan (L, 59-63), 12/10/08 ND played two overtimes: at UCLA (W, 93-91), 11/30/97 ND won an OT game: vs. Oklahoma (79-75), 3/25/08 (@ West Lafayette, Ind.) ND won an OT game at home: vs. Bowling Green (85-81), 11/13/06 ND won an OT game on the road: at Bowling Green (86-84), 12/5/07 ND lost an OT game: see played an OT game

RANKINGS

Played the No. 1 team in the AP poll: lost at Connecticut (70-46), 1/16/10 Played the No. 1 team in the ESPN/USA Today/WBCA poll: see played No. 1 team in AP poll Defeated top-10 opponent: vs. #10/9 Purdue (67-58), 12/6/06 Defeated top-10 opponent on the road: at #9/10 Connecticut (65-59), 1/30/05 Defeated top-10 opponent by double digits: vs. #6/7 Rutgers (63-47), 1/23/05





# The Last Time An Opponent...

### SCORING

Player scored 25 points: Danielle Robinson (26), Oklahoma, 11/28/09 (@ St. Thomas, U.S. Virgin Islands)

Player scored 30 points: Jene Morris (32), San Diego State, 11/26/09 (@ St. Thomas, U.S. Virgin Islands)

Player scored 35 points: Angela Simpson (37), Northwestern State, 3/24/95 (@ Amarillo, Texas) Two players scored 20 points: Tina Charles (23) and Maya Moore (20) at Connecticut, 1/16/10

Three players scored 20 points: Angela Simpson (37), Bridgette Williams (24) and Stephanie Shaw (22), Northwestern State, 3/24/95 (@ Amarillo, Texas)

Two players scored 25 points: Jene Morris (32) and Quenese Davis (25), San Diego State, 11/26/09 (@ St. Thomas, U.S. Virgin Islands)

None in double figures: Georgia Southern, 11/25/08 (three with eight points)

One in double figures: Maria Getty (10), Villanova, 1/9/10

Five in double figures: Janae Stokes (16), Jazmine Sepulveda (15), Porche Grant (14), Jessica Lawson (12) and Shantia Grace (11) at South Florida, 2/17/09

Six in double figures: Jannon Roland (21), Danielle McCulley (14), Jennifer Jacoby (12), Stacey Lovelace (12), Nicole Erickson (11) and Shannon Lindsey (11), Purdue, 11/30/94

Scored 50 points/half: 50 (2nd half), San Diego State, 11/26/09 (@ St. Thomas, U.S. Virgin Islands) Scored 55 points/half: see 60 points/half

Scored 60 points/half: 63 (2nd half), Northwestern State, 3/24/95 (@ Amarillo, Texas)

Scored 100 points/BIG EAST game: 106, Connecticut, 12/8/98

Scored 100 points/non-BIG EAST game: 103, Northwestern State, 3/24/95 (@ Amarillo, Texas) Scored fewer than 15 points/half: 14 (1st half), Charlotte, 12/20/09

Scored fewer than 20 points/half: 17 (2nd half), Charlotte, 12/20/09

Scored fewer than 40 points/game: 31, Charlotte, 12/20/09

### FIELD GOAL SHOOTING

Shot 50 percent/game: see 60 percent/game Shot 55 percent/game: see 60 percent/game Shot 60 percent/game: 60.0 (30-50), DePaul, 1/22/08 Shot below 25 percent/game: 24.5 (13-53), Charlotte, 12/20/09 Shot below 30 percent/game: see below 25 percent/game Shot 50 percent/half: 50.0 (13-26), 2nd half by Providence, 1/27/10 Shot 55 percent/half: 55.6 (15-27), 1st half at Purdue, 1/4/10 Shot 60 percent/half: 62.5 (15-24), 2nd half by Minnesota, 3/22/09 Shot 50 percent/half: 62.5 (15-24), 2nd half by Minnesota, 3/22/09 Shot 50 percent/half: 19.2 (5-26), 2nd half by South Carolina, 11/27/09 (@ St. Thomas, U.S. Virgin Islands) Shot below 20 percent/half: 24.0 (6-25), 1st half by Charlotte, 12/20/09 Shot below 30 percent/half: 25.0 (7-28), 2nd half by Charlotte, 12/20/09 Shot below 30 percent/both halves: 24.0 (6-25) and 25.0 (7-28) by Charlotte, 12/20/09

### THREE-POINT SHOOTING

Player made 5 three-pointers: Liz Repella, West Virginia, 1/24/10 Player made 6 three-pointers: Anne Boese, IPFW, 12/8/09 Player made 7 three-pointers: Angie Bjorklund, Tennessee, 1/5/08 Player attempted 10 three-pointers: Janae Stokes (14) and Jazmine Sepulveda (10) at South Florida, 2/17/09 Made 10 three-pointers: 11 by IPFW, 12/8/09 Did not make a three-pointer: 0 at LSU, 11/16/08 Shot 50 percent 3FG (min. 5 att.): ece 60 percent Shot 60 percent 3FG (min. 5 att.): 60.0 (9-15) by West Virginia, 1/24/10

FREE THROW SHOOTING

Player made 10 free throws: Epiphanny Prince (12), Rutgers, 1/27/09 Player made 15 free throws: Nok Duany (15) at Georgetown, 2/23/02 Player attempted 15 free throws: Candace Parker (17), Tennessee, 3/30/08 (@ Oklahoma City, Okla.) Player made 10 for 10 or better: Epiphanny Prince (12-12), Rutgers, 1/27/09 Shot 90 percent (min. 10 att.): 91.7 (11-12) by Valparaiso, 12/12/09 Shot 90 percent (min. 10 att.): 91.3 (4-12) by Charlotte, 12/20/09 Made 30 free throws: 32 (attempted 37) by Illinois, 11/24/98 Made fewer than five FTs: 1 (attempted 2) by Villanova, 1/9/10

Attempted 40 free throws: 45 (made 28) at South Florida, 1/13/07 Attempted fewer than 5 FTs: 2 (made 1) by Villanova, 1/9/10

#### REBOUNDS

Player had 15 rebounds: Shayla Scott (18) at Pittsburgh, 2/3/09

Player had 20 rebounds: Wendy Scholtens (20) at Vanderbilt, 1/8/89

Two players had double-figure rebounds: Tina Charles (13) and Maya Moore (11) at Connecticut, 1/16/10

Three players had double-figure rebounds: Aurora Adams (16), Brenda McCunn (11) and Paula Langseth (10), Hawaii, 3/22/81 (@ Anchorage, Alaska)

Had 50 rebounds: 56 by Pittsburgh, 2/10/08

Out-rebounded ND by 10 or more: 13 by Minnesota, 3/22/09 (UM 45, ND 32)

DOUBLE-DOUBLES

Points & rebounds: Tina Charles (23/13) and Maya Moore (20/11) at Connecticut, 1/16/10 Points & assists: Liad Suez-Karni (14/10), Villanova, 2/7/06

Two players had double-doubles: Tina Charles (23p/13r) and Maya Moore (20p/11r) at Connecticut, 1/16/10

Three players had double-doubles: Mary Raese (24p/10r), Mary Westerwelle (11p/10r) and Netra McGrew (10p/10a), Idaho, 3/21/86 (@ Amarillo, Texas)



15 points and 15 rebounds: Courtney Paris (24/16), Oklahoma, 3/25/08 (@ West Lafayette, Ind.) 20 points and 10 rebounds: Tina Charles (23/13) and Maya Moore (20/11) at Connecticut, 1/16/10 20 points and 20 rebounds: Wendy Scholtens (29/20) at Vanderbilt, 1/8/89

7. [ | ] | ; { 57 | ] 4 | . / [

### TRIPLE-DOUBLES

Points, rebounds, assists: Liad Suez-Karni (14p/10r/10a), Villanova, 2/7/06 Points, rebounds, steals: Diana Vines (23p/11r/12s) at DePaul, 1/24/89

#### ASSISTS

Player had 10 assists: Ketia Swanier (11), Connecticut, 1/27/08 Player had 15 assists: Veronica Pettry (16) at Loyola-Chicago, 2/18/89 Had 25 assists: 27, Connecticut, 3/2/99 (@ Piscataway, N.J.) Had 30 assists: 30 at Loyola-Chicago, 2/18/89 Had fewer than 10 assists: 9 by Providence, 1/27/10

#### BLOCKED SHOTS

Player blocked 5 shots: Courtney Paris (5), Oklahoma, 3/25/08 (@ West Lafayette, Ind.) Blocked 10 shots: see blocked 15 shots Blocked 15 shots: 16 at Connecticut, 1/27/07 Blocked 0 shots: at Louisville, 1/19/10

### STEALS

Player had 5 steals: Sarah Miles (5), West Virginia, 1/24/10 Player had 7 steals: Angel McCoughtry (8), Louisville, 2/11/09 Player had 10 steals: Katie Smrcka-Duffy (10), Georgetown, 1/29/00 Had 15 steals: 17, Arkansas-Pine Bluff, 11/15/09 Had 20 steals: 24, Georgetown, 1/29/00

#### TURNOVERS

Player committed 10 turnovers: Chanivia Broussard (13) and Yalonda McCormick (10), Miami (Fla.), 2/25/04

Committed 20 turnovers or more and won: 20 at Marquette, 1/13/09 Committed 25 turnovers or more: 26, Providence, 1/27/10 Committed 30 turnovers or more: 34, Villanova, 1/9/10 Committed 35 turnovers or more: 36 at UCF, 12/29/09 Committed 40 turnovers or more: 43, Charlotte, 12/20/09 Committed 5 turnovers or fewer: 5 at Villanova, 1/25/03 Committed 10 turnovers or fewer: 9 at Connecticut, 2/22/09

### MISCELLANEOUS

Led team in points/rebounds/assists: Angel Robinson (19p/9r/6a) at Marquette, 1/13/09 Hit "last second" game-winning shot: Mimi Riley (jumper/0:00.4) at Villanova, 1/12/02 Played every minute: Liz Repella, West Virginia, 1/24/10 Played more than 40 minutes: Jessica Minnfield (45) at Michigan, 12/10/08 Rallied from a 10-point deficit to win: Villanova, 3/8/09 (ND led 15-5 with 9:18 left in 1st half, VU won 58-47) (@ Hartford, Conn.) Led ND by 10 or more at halftime: 11 by West Virginia (42-31), 1/24/10 Led ND by 15 or more at halftime: see 10 or more Led ND by 25 or more points: 28 by Connecticut (59-31 at 8:15 of 2nd half), 1/16/10

# SCORING MARGINS — The Last Time...

ND won by 30-plus points: 35-at ND 81, Villanova 46, 1/9/10 ND won by 30-plus points on the road: 33-ND 85, at UCF 52, 12/29/09 ND won by 40-plus points: see 50 ND won by 50-plus points: 59-at ND 90, Charlotte 31, 12/20/09 ND won by 60-plus points: 78-ND 113, Liberty 35, 11/24/89 (@ Orlando, Fla.)

ND lost by 10-19 points: 11 — Villanova 58, ND 47, 3/8/09 (@ Hartford, Conn.) ND lost by 10-19 points at home: 10 — Rutgers 78, at ND 68, 1/27/09 ND lost by 20-29 points: 24 — at Connecticut 70, ND 46, 1/16/10 ND lost by 20-29 points: 24 — Tennessee 87, at ND 63, 1/5/08 ND lost by 30-plus points: 39 — at Tennessee 89, ND 50, 3/17/02





#4/7 Notre Dame 102, Ark.-Pine Bluff 57 November 15, 2009 Purcell Pavilion (Notre Dame, Ind.)

Player	min	fg-a	3fg-a	ft-a	reb	ast	pf	tp
Holmes	35	4-14	2-5	4-9	5	2	3	14
Smith	17	2-6	0-0	0-0	6	0	1	4
Okwumabua	21	1-4	0-0	0-0	5	3	3	2
Slaton	35	2-8	0-2	2-2	3	5	2	6
Brown	31	4-9	4-9	0-0	4	1	3	12
Hammond	7	0-3	0-2	0-0	0	0	3	0
Blanks	6	0-3	0-1	0-0	0	0	1	0
Walker	1	0-0	0-0	0-0	0	0	1	0
Vaughn	2	0-0	0-0	0-0	0	0	0	0
Jackson	23	3-8	0-2	0-2	5	3	2	6
Cooper	0+	0-1	0-0	0-0	0	0	0	0
Abrams	21	5-12	0-2	3-3	3	0	2	13
Gentry	1	0-0	0-0	0-0	0	0	0	0
Team					7			
Totals	200	21-68	6-23	9-16	38	14	21	57

Notre Dan	ne (1	02)					
Player	min	fg-a	3fg-a	ft-a	reb	ast	pf tp
Bruszewski	22	8-14	0-1	3-4	10	2	1 19
Barlow	16	5-8	2-3	3-3	5	2	3 15
Novosel	24	4-8	0-1	2-4	4	6	3 10
Lechlitner	23	0-6	0-1	0-0	4	6	0 0
Schrader	21	5-7	0-0	1-5	2	2	0 11
Diggins	23	6-10	1-2	1-3	8	5	1 14
Watson	13	0-3	0-3	0-0	1	1	2 0
Miller	20	5-8	0-0	1-2	7	2	3 11
Turner	11	1-2	0-1	0-0	1	2	02
Mallory	19	4-7	2-4	0-0	6	3	1 10
Williamson	8	4-6	0-0	2-4	5	0	2 10
Team					5		
Totals	200	42-79	5-16	13-25	58	31	16 102
ArkPine B Notre Dame		34 23 58 44		57 02			

FG Pct: Arkansas-Pine Bluff 30.9, Notre Dame 53.2. 3-PT FG Pct: Arkansas-Pine Bluff 26.1, Notre Dame 31.3. FT Pct: Arkansas-Pine Bluff 56.3, Notre Dame 52.0. Turnovers: Arkansas-Pine Bluff 40, Notre Dame 27. Blocked Shots: Arkansas-Pine Bluff 4(Abrams 2), Notre Dame 2. Steals: Arkansas-Pine Bluff 17 (Slaton 6), Notre Dame 21 (Mallory 6). Attendance: 9,080.

NOTES: Notre Dame had a school-record eight players score in double figures, eclipsing the old standard of seven double-digit scorers that was first set on Feb. 6, 1997 vs. Syracuse (90-73 win at the Joyce Center) and matched on Jan. 19, 2008, in a 104-86 win at Georgetown... Notre Dame improves to 25-8 (.758) all-time in season openers, including a 20-3 (.870) record in the Muffet McGraw era (1987-88 to present) and an active 15-game winning streak that mirrors the program's membership in the BIG EAST (1995-96 to present) ... The Irish also raise their record in home openers to 25-8 (.759), with a 19-4 (.826) mark in the McGraw era ... Arkansas-Pine Bluff was the 179th different opponent in the 31-year history of Notre Dame women's basketball, with the Irish moving to 40-5 (.889) against new opponents since joining the BIG EAST, and a 20-1 (.952) record since 2000-01 and a current 15-game winning streak ... Notre Dame now has won 18 consecutive home games vs. first-time opponents ... the Irish based the 100 point work for the 12th time is a phead bittery. topped the 100-point mark for the 13th time in school history, and the third time in less than two calendar years (104-86 at Georgetown on Jan. 19, 2008; 102-54 at Boston College on Nov. 23, 2008) ... Notre Dame hits the century mark at home for the first time since Nov. 26, 2002, when the Irish toppled Cleveland State, 107-65 ... Notre Dame's 45-point margin of victory was its third-largest in a season opener, topped only by a 113-35 win over Liberty at the UCF Rotary Classic in Orlando on Nov. 24, 1989, and a 98-50 win over Miami (Ohio) on Nov. 9, 2007, in the opening round of the Preseason WNIT at the Joyce Center Notre Dame's 31 assists were the most for the Irish in a single game since Nov. 20, 2000, when they also recorded 31 assists in a 95-65 win over Arizona at the Joyce Center; leading the way for Notre Dame on that night was current Irish assistant coach Niele Ivey, who had a double-double with 14 points and 11 assists ... Becca Bruszewski logged her second career double-double

Fraderica Miller posted new career highs with 11 points and seven rebounds ... Brittany Mallory saw her first action since suffering a torn ACL in her left knee on Dec. 10, 2008 at Michigan and had a career-high six steals ... Natalie Novosel earned her first career start and dished out a career-high six assists ... the crowd of 9,080 for the regular-season debut of the newly-renovated Purcell Pavilion was the 14th-highest attendance in arena history and the largest home crowd ever for a Notre Dame women's basketball season opener.



#5/6 Notre Dame 68, #21 Michigan State 67 November 19, 2009 Breslin Center (East Lansing, Mich.)

Notre Dan	ne (68	3)						
Player	min	fg-a	3fg-a	ft-a	reb	ast	pf	tp
Bruszewski	21	2-10	0-3	1-2	5	1	1	5
Barlow	34	4-10	3-5	7-10	7	2	0	18
Novosel	12	2-4	0-1	2-2	1	3	4	6
Lechlitner	34	2-9	1-3	2-2	3	2	2	7
Schrader	34	6-14	0-0	0-1	14	1	3	12
Solomon	10	1-3	0-0	0-0	2	0	2	2
Diggins	25	1-6	0-0	7-8	1	2	2	9
Miller	1	0-0	0-0	0-0	0	0	2	0
Mallory	17	2-6	1-3	0-0	2	1	1	5
Williamson	12	2-3	0-0	0-0	1	0	3	4
Team					8			
Totals	200	22-65	5-16	19-25	44	12	20	68

Michigan State (67)								
Player	min	`fg-a	3fg-a	ft-a	reb	ast	pf	tp
Jefferson	20	2-6	0-0	0-1	2	0	1	4
Johnson	34	5-7	1-2	3-4	12	3	5	14
DeHaan	25	7-16	0-1	6-9	8	1	1	20
Washington	18	2-2	0-0	0-0	1	1	0	4
Thomas, B.	30	0-7	0-1	2-2	1	1	2	2
Thomas, J.	11	4-7	0-0	0-0	3	0	4	8
Piechowski	4	0-0	0-0	0-0	1	1	0	0
Poole	21	3-5	0-2	2-4	1	0	2	8
Wilson	7	2-2	0-0	0-0	0	1	1	4
Keane	19	0-4	0-1	1-2	5	4	5	1
Aitch	11	1-8	0-0	0-0	6	1	1	2
Team					5			
Totals	200	26-64	1-7	14-22	45	13	22	67
Notre Dame Michigan St		41 27 33 34		68 67				

FG Pct: Notre Dame 33.8, Michigan State 40.6. 3-PT FG Pct: Notre Dame 31.3, Michigan State 14.3. FT Pct: Notre Dame 76.0, Michigan State 63.6. Turnovers: Notre Dame 17, Michigan State 9 (DeHaan 4). Steals: Notre Dame 6 (Williamson 2), Michigan State 9 (DeHaan 4). Steals: Notre Dame 9 (Barlow, Novosel, Lechlitner 2), Michigan State 6 (Keane 3). Technical Foul: Team (ND). At-tendance: 5 274 tendance: 5,274.

NOTES: Notre Dame picks up its first win over a ranked opponent since Feb. 8, 2009, when the Fighting Irish defeated visiting No. 25 DePaul, 62-59 at the former Joyce Center ... it's also the first road win for Notre Dame at a ranked team since Dec. 30, 2008, when the Fighting Irish capped aschool-record 18-point comeback for a 59-57 win at No. 20/19 Vanderbilt ... Notre Dame earns its first win at Michigan State since Dec. 21, 1998, when the Fighting Irish defeated the Spartans, 75-64 at the Breslin Center ... Notre Dame claims its second consecutive win over MSU and trims the Spartans' all-time series lead to 8-6 (Michigan State's record books add one more MSU win to the total in a game that was played before Notre Dame's program achieved varsity status in 1977-78)

before Notre Dame's program achieved varsity status in 1977-78 ... eight of the 14 series games between the Fighting Irish and Spartans have been decided by single digits, including a pair of overtime contests (both MSU wins) ... Notre Dame improves to 21-9 (.700) in its last 30 true road games, dating back to the start of the 2007-08 season ... the Fighting Irish have won 12 of their last 18 games against Big Ten Conference opponents, and are 39-48 (.448) all-time against Michigan schools, with a 33-8 (.805) record in the 23-year Muffet McGraw era ... fifth-year senior ouard Lindsay Schrader Longed the 12th career double-double guard Lindsay Schrader logged her 12th career double-double tying current assistant coach Niele lvey's school record for career double-doubles by a guard set from 1996-2001 ... Schrader's 14 rebounds were one off her career of 15 boards, set on Jan. 31, 2009 in a win over Cincinnati at the former Joyce Center ... Notre Dame's technical foul was assessed for having six players on the floor (substitute heard clock horn sound erroneously and stepped onto floor while game was in progress).



#5/6 Notre Dame 80, Iona 45 November 22, 2009 Purcell Pavilion (Notre Dame, Ind.)

lona (45)								
Player	min	fg-a	3fg-a	ft-a	reb	ast	pf	tp
Ford	22	27	2-4	2-2	2	3	3	8
lvkovic	25	2-3	0-1	3-6	2	2	4	7
McLean	32	4-5	0-0	2-2	6	1	4	10
Fregosi	26	0-1	0-0	0-0	2	3	0	0
Cook	36	5-13	2-6	0-0	10	0	3	12
Bacic	12	0-3	0-1	0-0	1	2	1	0
Paligoric	5	0-0	0-0	0-0	1	0	0	0
Scannell	2	0-0	0-0	0-1	0	0	0	0
Hubbard	6	1-5	1-2	0-0	0	0	0	3
Kochanek	4	1-1	1-1	0-0	0	0	0	3
Flagg	14	0-3	0-0	0-0	1	0	3	0
Schoof	2	0-0	0-0	0-0	0	0	0	0
Корр	2	0-0	0-0	0-0	0	0	0	0
Lutz	12	0-1	0-1	2-2	0	0	2	2
Team					5			
Totals	200	15-42	6-16	9-13	30	11	20	45
Notre Dar	no (80							
			<b>3fm</b> o	ft-a	rah	t	nf	t.n
Player	min	fg-a	3fg-a	n-a	reb	ast	pf	tp

Player	min	fg-a	3fg-a	ft-a	reb	ast	pf	tp
Bruszewski	21	4-6	2-2	4-6	3	1	1	14
Barlow	23	3-11	1-6	1-2	5	3	1	8
Novosel	23	2-7	1-1	3-4	3	0	2	8
Lechlitner	27	3-7	1-3	0-0	2	4	2	7
Schrader	19	3-6	0-0	0-1	9	4	1	6
Solomon	9	0-2	0-0	0-0	0	1	1	0
Diggins	25	4-12	1-3	8-10	4	3	3	17
Miller	11	1-1	0-0	0-1	1	1	0	2
Turner	12	1-4	0-2	0-0	1	1	1	2
Mallory	15	4-6	1-2	0-0	4	3	4	9
Christiansen	5	1-1	1-1	0-0	1	0	1	3
Williamson	10	2-3	0-0	0-0	1	0	1	4
Team					7			
Totals	200	28-66	8-20	16-24	41	21	18	80
lona Notre Dame	•	24 21 38 42		45 80				

FG Pct: Iona 35.7, Notre Dame 42.4. 3-PT FG Pct: Iona 37.5, Notre Dame 40.0. <u>FTPet</u>: Iona 69.2, Notre Dame 66.7. <u>Introverse</u>: Iona 33, Notre Dame 15. <u>Blocked Shots</u>: Iona 4, Notre Dame 2. <u>Steals</u>: Iona 6 (Cook 3), Notre Dame 21 (Barlow, Novosel 5). Attendance: 8,511.

NOTES: Notre Dame posts its second 35-point win in three games this season, having defeated Arkansas-Pine Bluff by 45 points (102-57) back on Nov. 15 at Purcell Pavilion ... the Fighting Irish tied their season high by forcing 33 opponent turnovers, having also reached that mark against UAPB ... similarly, Notre Dame tied the 21-steal total it originally posted against Arkansas-Pine Bluff

... Iona's 45 points are the fewest allowed by Notre Dame since March 7, 2009, when the Fighting Irish ousted St. John's, 62-45, in the second round of the BIG EAST Conference Championship in Hartford, Conn. ... it's the fewest points allowed by Notre Dame in a regular season game since Dec. 20, 2008, when the Fighting Irish toppled Loyola-Chicago, 89-45 at the former Joyce Center ... Notre Dame also extends its run of success against New York

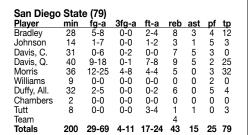
schools, rising to 46-4 (.920) all-time against the Empire State, including a 25-0 record at home; what's more 22 of those 25 home wins have been by double digits ... the Fighting Irish are 3-0 all-time against Iona (2-0 at home), and 7-0 all-time against Metro Atlantic Athletic Conference teams (3-0 at home) ... freshman guard Skylar Diggins scored a career-high 17 points, the highest output for a Notre Dame reserve to date in this young season ... sophomore guard Natalie Novosel tied her career high with five steals against Iona, having first set that mark at Providence on Feb. 28, 2009 .... sophomore guard Fraderica Miller also tied her Feb. 28, 2009 ... sophomore guard Fraderica Miller also tied her career high with three steals, after having three thefts on Dec. 20, 2008 vs. Loyola-Chicago ... senior guard/tri-captain Ashley Barlow registered at least five steals for the ninth time in her career ... Barlow now has 210 career steals, moving her past both Charel Allen (206 from 2004-08) and Katryna Gaither (207 from 1993-97) into seventh place on the Notre Dame career charts ... senior walk-on guard Alena Christiansen knocked down her first career backet a threa-pointer with 12 seconds to play. basket, a three-pointer with 12 seconds to play.







#5/6 Notre Dame 84, #23/24 San Diego State 79 Paradise Jam - Island Division November 26, 2009 Sports & Fitness Ctr. (St. Thomas, U.S.V.I.)



### Notre Dame (84)

Player	min	Íg-a	3fg-a	ft-a	reb	ast	pf	tp
Bruszewski	16	3-5	0-1	1-3	0	1	4	Ż
Barlow	23	3-6	0-1	1-2	7	3	1	7
Novosel	16	1-4	0-1	0-2	2	1	1	2
Lechlitner	35	3-6	0-1	2-4	4	6	2	8
Schrader	32	7-12	0-1	2-3	7	1	0	16
Solomon	12	1-7	0-0	4-7	4	1	2	6
Diggins	29	9-16	2-4	1-3	6	3	3	21
Miller	3	0-0	0-0	0-0	0	0	0	0
Mallory	21	4-5	1-2	6-8	2	1	3	15
Williamson	13	1-2	0-0	0-0	2	1	3	2
Team					6			
Totals	200	32-63	3-11	17-32	40	18	19	84
San Diego S Notre Dame		29 50 44 40		79 84				

FG Pct: San Diego State 42.0, Notre Dame 50.8. 3-PT FG Pct: San Diego State 36.4, Notre Dame 27.3. FT Pct: San Diego State 23., State 70.8, Notre Dame 53.1. Turnovers: San Diego State 23, Notre Dame 4 (Diggins 3). <u>Steals</u>: San Diego State 3 (Bradley 2), Notre Dame 4 (Diggins 3). <u>Steals</u>: San Diego State 3 (Bradley 2), Notre Dame 13 (Barlow, Novosel 3). <u>Technical Foul</u>: Team (SDSU). Attendance: 506.

NOTES: Muffet McGraw becomes the fourth Notre Dame coach (in any sport) to record 500 career wins at the helm of a Fighting Thish athletics program, joining fencing skippers Michael DeCioco (680-45 from 1962-86) and Yves Auriol (525-33 from 1986-2002), and baseball coach Jake Kline (558-449-5 from 1934-75) in the prestigious "Fighting Irish Five Hundred" coaching club ... Notre Dame earns its second win over a ranked opponent in a week having also won at No. 21 Michigan State (68-67) back on Nov. 19 ... Notre Dame evens its series record with San Diego State at 1-1, having last faced the Aztecs on March 21, 1981 at the Northern Lights Invitational in Anchorage, Alaska (a 71-34 SDSU win); the series hiatus of 28 years, eight months and five days is the longest in Notre Dame women's basketball history, with the two series games to date also being played on neutral courts nearly 5,000 miles apart ... the Fighting Irish improve to 9-2 (.818) against the current Mountain West Conference alignment (also 8-2 in the McGraw era, and 6-2 at road/neutral sites) ... Notre Dame moves to 22-14 (.611) all-time against California schools, with a 20-6 (769) mark in the 23-year McGraw era and 13-11 (542) record at road/neutral sites ... the Fighting Irish were playing on Thanksgiving Day for the first time in the program's 33-year history

... the Fighting Irish were playing a regular season game outside the continental United States for the first time since Dec. 1-3, 1995, when they participated in the Kona Women's Basketball Classic in Kona, Hawai'i ... senior guard Melissa Lechlitner and senior center Erica Williamson both appeared in their 100th caree games ... senior guard Ashley Barlow scored seven points against SDSU, giving her 1,155 career points and moving her into 19th place on the Notre Dame all-time scoring list, passing Courtney place on the Notre Dame all-time scoring list, passing Courtney LaVere (1,150 from 2002-06) ... junior guard Brittany Mallory scored a season-high 15 points, her best offensive output since returning from off-season ACL surgery, and her highest scoring night in almost exactly a year, when she chalked up a career-high Quesite is a borney inever Corecis Couthern (May C2000)

19 points in a home win over Georgia Southern (Nov. 25, 2008) ... freshman guard Skylar Diggins' season/career-high 21 points are the most for a Notre Dame rookie in a game since Feb. 26, 2007, when Barlow tossed in a (then) career-best 21 points at DePaul ... SDSU's technical foul was assessed after the Aztecs began the second half with a different starting lineup from the one submitted to the official scorekeeper.



#5/6 Notre Dame 78, South Carolina 55 Paradise Jam - Island Division November 27, 2009 Sports & Fitness Ctr. (St. Thomas, U.S.V.I.)

Notre Dame (78) ft-a reb ast pf tp Player min fg-a 3fg-a Bruszewski 0-1 0-1 0 11 11 5-9 4 4 4 2 27 6-11 0-0 12 Diggins Barlow 14 15 29 5-12 2-4 6 4 0 2-6 Lechlitner 28 6-12 2-4 1-2 0 3 3 1 Schrader 23 15 4-7 2-2 0-0 0-0 0-3 5-6 5 4 2 1 8 9 Solomon 8 0-1 0-0 0-0 4 0 0 Miller 0-0 1-2 0-0 0-0 2 1 4 17 0-0 Turner 0 3 3 0 0 3 2 0 Novosel 1 - 40-3 0-0 ż 1-5 0 Mallory 20 Christiansen 3 0-1 0-1 0-0 Õ 1 0 Williamson 15 1-2 0-0 2-4 1 2 3 4 Team 6 Totals 200 31-66 5-18 11-20 41 13 20 78

#### South Carolina (55) Player fg-a 3fg-a ft-a reb ast pf tp min

Stephens	15	0-1	0-0	2-2	3	1	2	2
May	4	1-2	0-0	0-0	1	ò	3	2
Kennedy	30	1-3	1-2	0-0	2	3	ĭ	3
Sutton	29	3-9	0-1	2-2	2	1	Ó	8
Nainima	27	4-10	2-6	5-7	1	2	2	15
Wilson	8	0-1	0-0	1-2	2	0	1	1
Falohun	16	0-0	0-0	0-0	1	0	4	0
Bone	28	5-14	0-0	4-4	8	0	1	14
Walker	10	1-5	0-0	2-4	2	0	1	4
Bruner	14	0-3	0-1	3-6	8	0	3	3
Newton	19	1-2	1-1	0-0	1	0	3	3
Team					3			
Totals	200	16-50	4-11	19-27	34	7	21	55
Notre Dame 44 34 – 78 South Carolina 37 18 – 55								

FG Pct: Notre Dame 47.0, South Carolina 32.0. 3-PT FG Pct: Notre Dame 27.8, South Carolina 36.4, **TP ct**: Notre Dame 55.0, South Carolina 70.4. **Turnovers**: Notre Dame 11, South Carolina 21. **Blocked Shots**: Notre Dame 4, South Carolina 2. Steals: Notre Dame 9 (Diggins 4), South Carolina 4 (Bruner 3). Attendance: 577.

NOTES: Notre Dame and South Carolina were meeting for the first time in 27 years, nine months and seven days, making it the second-longest hiatus between series games in Fighting Irish women's basketball history (topped only by the previous day's renewal of the San Diego State series) ... Notre Dame earns its first win in three tries against South Carolina ... the Fighting Irish also collect their third consecutive win over a Southeastern Conference collect their finite consecutive win over a southeastern conference opponent (all away from home) and are 6-7 in their last 13 games against the SEC ... the Fighting Irish held South Carolina to 18 second-half points (on 5-of-26 shooting, .192), the fewest by an opponent in one half since Nov. 25, 2008, when Georgia Southern scored just 17 first-half points at the former Joyce Center in a 85-20 blotto. Denewie: the Eichting lick percentilitied accessed low 38 Notro Barre win ... the Fighting Irish committed a season-low 11 turnovers, four fewer than their previous season low vs. Iona on Nov. 22 at Purcell Pavilion ... senior guard Melissa Lechlither scored a season-high 15 points, her best offensive day since last year's NCAA Tournament opener vs. Minnesota (16 points) ... senio guards Ashley Barlow and Lindsay Schrader both played in the 100th game of their careers, one day after Lechlitner and senior center Erica Williamson reached that landmark; this represents the first time in the 33-year history of the Notre Dame women's basketball program that four players have appeared in their 100th career game in the same season ... Schrader has 1,110 career points, moving into 21st place on the Fighting Irish career scoring Joints, howing parielle Green (1,106 from 1995-2000)... Barlow added a season-high four assists ... junior forward Becca Bruszewski logged her first career "point-a-minute" game with 11 points in 11 minutes (due to foul trouble); it's the first "point-a-minute" game for a Notre Dame player (min. 10 minutes played) since Nov. 23, 2009, when current explanement forward First Caleback 2008, when current sophomore forward Erica Solomon had 15 points in 14 minutes at Boston College ... freshman guard Skylar Diggins made her first career start, tallying 12 points, four rebounds and a season-high-tying four steals in 27 minutes.



Oklahoma (71)

Oklahoma

Notre Dame

7. [ | ] ] ; { 5] [ ] [ ] [ ] [ ] [

#5/6 Notre Dame 81, #20/17 Oklahoma 71 Paradise Jam - Island Division November 28, 2009 Sports & Fitness Ctr. (St. Thomas, U.S.V.I.)

Okianomia								
Player	min	fg-a	3fg-a	ft-a	reb	ast	pf	tp
Roethlisberge	er 32	4-10	2-5	1-1	6	3	2	11
Thompson	33	6-10	0-1	0-0	5	2	3	12
Olajuwon	25	4-10	0-0	3-4	7	0	2	11
Stevenson	35	1-6	0-4	0-0	4	4	2	2
Robinson	36	11-15	0-0	4-4	3	6	4	26
Willis	8	1-3	1-1	0-0	1	0	0	3
Cloman	3	0-0	0-0	0-0	0	0	1	0
Hartman	14	0-3	0-1	0-0	0	1	1	0
McFarland	14	3-4	0-0	0-3	3	0	1	6
Team					2			
Totals	200	30-61	3-12	8-12	31	16	16	71
Notre Dan								
Player	min	fg-a	3fg-a	ft-a	reb	ast	pf	tp
<u>Player</u> Bruszewski	<u>mìn</u> 20	<b>fg-a</b> 3-9	1-3	0-0	7	1	2	7
Player	min	fg-a			7 4		2 4	
Player Bruszewski Diggins Barlow	<u>min</u> 20 32 30	<b>fg-a</b> 3-9 6-12 4-8	1-3 4-6 1-3	0-0 0-0 3-3	7 4 6	1 4 0	2 4 1	7 16 12
Player Bruszewski Diggins Barlow Lechlitner	min 20 32 30 33	<b>fg-a</b> 3-9 6-12 4-8 2-8	1-3 4-6 1-3 1-3	0-0 0-0 3-3 0-0	7 4 6 1	1 4 0 4	2 4 1 2	7 16 12 5
Player Bruszewski Diggins Barlow Lechlitner Schrader	min 20 32 30 33 27	<b>fg-a</b> 3-9 6-12 4-8	1-3 4-6 1-3 1-3 0-0	0-0 0-0 3-3 0-0 5-8	7 4 6 1 6	1 4 0 4 0	2 4 1 2 2	7 16 12 5 11
Player Bruszewski Diggins Barlow Lechlitner	min 20 32 30 33	<b>fg-a</b> 3-9 6-12 4-8 2-8	1-3 4-6 1-3 1-3	0-0 0-0 3-3 0-0	7 4 6 1 6 4	1 4 0 4 0 2	2 4 1 2 3	7 16 12 5 11 7
Player Bruszewski Diggins Barlow Lechlitner Schrader	min 20 32 30 33 27	fg-a 3-9 6-12 4-8 2-8 3-7	1-3 4-6 1-3 1-3 0-0	0-0 0-0 3-3 0-0 5-8	7 4 6 1 6 4 2	1 4 0 4 0 2 1	2 4 1 2 2 3 2	7 16 12 5 11 7 8
Player Bruszewski Diggins Barlow Lechlitner Schrader Solomon Novosel Mallory	min 20 32 30 33 27 15 14 26	fg-a 3-9 6-12 4-8 2-8 3-7 3-6 3-5 6-12	1-3 4-6 1-3 1-3 0-0 0-0 0-1 1-3	0-0 0-0 3-3 0-0 5-8 1-1 2-2 2-3	7 4 6 1 6 4 2 7	1 4 0 4 0 2 1 5	2 4 1 2 2 3 2 2	7 16 12 5 11 7 8 15
Player Bruszewski Diggins Barlow Lechlitner Schrader Solomon Novosel Mallory Williamson	min 20 32 30 33 27 15 14	fg-a 3-9 6-12 4-8 2-8 3-7 3-6 3-5	1-3 4-6 1-3 1-3 0-0 0-0 0-1	0-0 0-0 3-3 0-0 5-8 1-1 2-2	7 4 6 1 6 4 2 7 0	1 4 0 4 0 2 1	2 4 1 2 2 3 2	7 16 12 5 11 7 8
Player Bruszewski Diggins Barlow Lechlitner Schrader Solomon Novosel Mallory	min 20 32 30 33 27 15 14 26	fg-a 3-9 6-12 4-8 2-8 3-7 3-6 3-5 6-12	1-3 4-6 1-3 1-3 0-0 0-0 0-1 1-3	0-0 0-0 3-3 0-0 5-8 1-1 2-2 2-3	7 4 6 1 6 4 2 7	1 4 0 4 0 2 1 5	2 4 1 2 2 3 2 2	7 16 12 5 11 7 8 15

FGPct: Oklahoma 49.2, Notre Dame 44.8. <u>3-PTFGPct</u>: Oklahoma 25.0, Notre Dame 42.1. <u>FT Pct</u>: Oklahoma 66.7, Notre Dame 76.5. <u>Turnovers</u>: Oklahoma 20, Notre Dame 19. <u>Blocked Shots</u>: Oklahoma 4 (Thompson 2), Notre Dame 2. <u>Steals</u>: Oklahoma 8 (Thompson 5), Notre Dame 9 (Barlow 3). Attendance: 711.

33 38 Ξ 81

41 40

NOTES: Notre Dame wins its first regular season tournament title since the 2005 Duel in the Desert (Gray Division) in Las Vegas ... Notre Dame set a Paradise Jam record with 243 points in the three-game tournament, one more than Tennessee's total (242) ... the Fighting Irish now have won 21 of their last 24 regular season tournament games, dating back to the 1996-97 season ... for the second time in school history, Notre Dame has defeated three ranked opponents in its first six games, having also done so in 1998-99 (#6 UCLA, 99-82; #6/4 Duke 84-57; #25/23 Illinois, 101-93) – all three in '38-99 came at home, un-like this year's trio of ranked wins, all of which came away from

like this year's trio of ranked wins, all of which came away from home (one road, two neutral) and all within a span of nine days ... Notre Dame improves to 6-8 (.429) all-time against the current Big 12 Conference alignment, including wins in six of their last eight games (all since the formation of the Big 12 in 1996-97 and all in tournament settings) ... the Fighting Irish rise to 2-1 all-time against Oklahoma, with all three series games coming on neutral floors (1986 at Seattle Times Husky Classic in Seattle 1. 57.5 (4.000) th MCA Chemistria the fighting in Mort , 57-54; 2008 at NCAA Championship second round in West Lafayette, Ind. - W, 79-75 OT) ... Notre Dame continues its run of success in the month of November, moving to 61-11 (.847) all-time in the penultimate month of the year, including an active 14-game winning streak ... the Fighting Irish forced 20 Oklahoma turnovers and now have forced at least 20 opponent turnovers in all six games this season ... freshman guard Skylar Diggins is the first regular-season tournament MVP for Notre Dame since Melissa D'Amico took home top individual honors at the 2005 Duel in the Desert (Gray Division) in Las Vegas; meanwhile, senior guard Melissa Lechliner earned her first career all-tournament team honor ... junior guard Brittany Mallory tied her career high with seven rebounds (previously set twice, most recently on Feb. 27, 2008 vs. South Florida) ... Mallory's 15 points also tied a season high that she set two days ago in a win over #23/24 San Diego Štate ... Notre Dame tied a season high with eight three-pointers and set a new season best with a .421 three-point percentage, having gone 8-20 (.400) in a win over Iona on Nov. 22 at Purcell Pavilion.







#5/6 Notre Dame 69, Eastern Michigan 59 December 2, 2009 Purcell Pavilion (Notre Dame, Ind.)

### Eastern Michigan (59)

Discourse			of	4 -		4		4
Player	min	fg-a	3fg-a	ft-a	reb	ast	pf	tp
Thomas	26	1-7	0-0	0-1	6	3	4	2
Redditt	34	2-9	0-0	0-0	6	0	4	4
Mahone	25	4-10	0-5	2-2	9	0	1	10
Schrock	37	2-7	0-1	5-9	6	4	2	9
James	29	8-21	0-4	5-5	5	2	4	21
Johnson	0+	0-0	0-0	0-0	0	0	0	0
Huntley-Rogers	23	3-8	2-4	2-4	2	0	2	10
Wills	4	0-1	0-1	0-0	0	0	0	0
Miller	21	1-2	0-0	1-2	6	1	2	3
Hairston	1	0-0	0-0	0-0	1	0	0	0
Team					4			
Totals	200	21-65	2-15	15-23	45	10	19	59

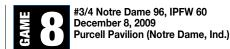
### Notre Dame (69)

Player	min	fg-a	<u>3fg-a</u>	ft-a	reb	ast	pf	tp
Bruszewski	22	6-8	1-2	1-3	6	1	5	14
Diggins	29	5-12	0-4	5-5	6	1	4	15
Barlow	27	1-5	1-3	2-2	5	3	2	5
Lechlitner	30	2-9	1-1	3-4	0	4	2	8
Schrader	33	7-13	0-0	1-2	7	1	1	15
Solomon	6	0-0	0-0	0-0	0	0	1	0
Miller	2	0-1	0-0	0-0	2	0	0	0
Novosel	32	2-5	0-0	3-4	8	5	2	7
Mallory	19	2-9	1-5	0-0	3	2	3	5
Team					6			
Totals	200	25-62	4-15	15-20	43	17	20	69
Eastern Michi Notre Dame		27 32 35 34		59 69				

FG Pct: Eastern Michigan 32.3, Notre Dame 40.3. 3-PT FG Pct: Eastern Michigan 13.3, Notre Dame 26.7. FT Pct: Eastern Michigan 65.2, Notre Dame 75.0. Turnovers: Eastern Michigan 21, Notre Dame 19. Blocked Shots: Eastern Michigan 6 (Redditt 3), Notre Dame 4 (Bruszewski 2). Steals: Eastern Michigan 11 (Thomas 4), Notre Dame 11 (Barlow 4). Attendance: 8,024.

NOTES: Notre Dame is off to a 7-0 start for the second consecutive season and the fourth time in the program's 33-year history, all in this decade (2000-01, 2004-05, 2008-09, 2009-10) ... the Fighting Irish improve to 4-0 all-time against Eastern Michigan (2-0 at home, where the teams were meeting for the first time since Dec. 15, 1982) ... Notre Dame is 35-14 (.714) all-time against the current Mid-American Conference alignment, with a 21-4 (.820) record at home; the Fighting Irish also rise to 20-5 (.800) against the MAC in the 23-year Muffet McGraw era (1987-88 to present) and 12-1 (.923) at home ... Notre Dame now has won 18 consecutive games against current MAC schools since an 87-64 loss to Northern Illinois on March 10, 1995, in the semifinals of the Midwestern Collegiate Conference (now Horizon League) Tournament, when both ND and NIU were members of that conference... the Fighting Irish have won 11 of their last 12 games against Michigan schools and are 54-20 (.730) all-time against the Great Lakes State, with a 34-8 (.810) record in the McGraw area ... the Fighting Irish have forced at least 20 turnovers in all seven games this season ... on the night she was honored in a post-game ceremony for logging her 500th win at Notre Dame, McGraw coached both her 700th career game at the University (now 503-197, .719) and her 300th contest at Purcell Pavilion (now 249-51, .830) ... Notre Dame has not trailed by more than five points at any time in its first seven games this season (56-51, 10:16 of 2nd half at #21 Michigan State on Nov. 19); since that MSU game, the largest Fighting Irish deficit has been one possession (three points) ... sophomore guard Natalie Novosel tied her career high with eight rebounds, matching the mark she set exactly one year ago in last year's 83-63 win at Eastern Michigan

... Novosel's five assists also were one off her career high, set on Nov. 15 vs. Arkansas-Pine Bluff at Purcell Pavilion, and her 32 Nov. 13 Vs. Arkansas-File built at Pulcell Pavilion, and the symphoto-minutes played were one shy of the personal-best total she had in last season's win at EMU ... Eastern Michigan came into the game shooting .394 from the three-point line (43-of-109) before the Notre Dame defense held the Eagles to a .133 three-point percentage (2-of-15) ... during the past six seasons (2004-09), Daradies have been been to the different from a conso Paradise Jam champions have traditionally suffered from a case of "island hangover", with three of 11 recent tournament winners losing in their next game after returning from the Virgin Islands (2004 - Rutgers lost at Old Dominion, 69-61; 2005 - Minnesota lost at New Mexico, 62-44; 2009 - Rutgers lost at home to Temple, 62-51), while four others won by 15 points or fewer (2006 - Mar-quette won at Wisconsin-Milwaukee, 74-63; 2007 - Wake Forest won at Northwestern, 60-45; 2008 - Wisconsin won at home vs. Wisconsin-Milwaukee, 71-69 in double overtime; 2009 - Notre Dame won at home vs. Eastern Michigan, 69-59).



IPFW (60)								
Player	min	fg-a	3fg-a	ft-a	reb	ast	pf	tp
Rosado	22	1-12	0-1	6-6	7	0	3	8
Ivanova	19	0-3	0-0	0-0	2	0	2	0
Reed	29	1-5	1-5	0-0	2	2	1	3
Zuppe	30	1-4	1-4	0-0	2	3	2	3
Boese	36	7-10	6-8	4-4	1	1	2	24
Haluska	12	1-4	0-1	1-2	4	2	1	3
Jones	2	0-1	0-0	0-0	0	0	1	0
Kline	4	2-2	2-2	0-0	0	0	1	6
Jackson	18	5-9	1-1	0-0	2	2	4	11
Hammond	4	0-0	0-0	0-0	1	0	0	0
Weinert	17	1-3	0-0	0-0	2	0	0	2
Gerhardt	7	0-0	0-0	0-0	0	0	0	0
Team					4			
Totals	200	19-53	11-22	11-12	27	10	17	60

### Notre Dame (96)

Notice Dame (50)										
Player	min	fg-a	3fg-a	ft-a	reb	ast	pf	tp		
Bruszewski	23	7-12	0-0	4-6	2	5	3	18		
Diggins	25	4-8	1-1	0-0	3	0	2	9		
Barlow	24	5-7	2-3	0-0	0	3	0	12		
Lechlitner	14	0-1	0-0	2-2	2	0	1	2		
Schrader	23	5-7	0-0	4-5	8	3	2	14		
Miller	16	3-4	0-0	0-0	6	2	1	6		
Turner	10	1-1	1-1	2-2	2	3	1	5		
Novosel	19	4-7	1-1	1-3	6	4	4	10		
Mallory	28	4-7	1-3	0-0	4	3	1	9		
Christiansen	5	0-2	0-2	0-0	1	0	1	0		
Williamson	13	4-8	0-0	3-7	4	2	1	11		
Team					1					
Totals	200	37-64	6-11	16-25	39	25	17	96		
IPFW		28 32		60 06						
Notre Dame		41 55	-	96						

FG Pct: IPFW 35.8, Notre Dame 57.8. 3-PT FG Pct: IPFW 50.0, Notre Dame 54.5. <u>FT Pct</u>: IPFW 91.7, Notre Dame 64.0. <u>Turnovers</u>: IPFW 31, Notre Dame 20. <u>Blocked Shots</u>: IPFW 2 (Weinert 2), Notre Dame 5 (Williamson 3). <u>Steals</u>: IPFW 11 (Zuppe 3), Notre Dame 22 (Bruszewski, Mallory 4). <u>Attendance</u>: 7,776.

NOTES: Notre Dame is off to an 8-0 start for the second time in school history, following a 23-0 debut in 2000-01, the season in which the Fighting Irish won their first national championship ... the Fighting Irish are 4-0 all-time against IPFW, and 7-0 all-time against the current Summit League alignment ... IPFW was the first of three in-state opponents for Notre Dame, with the Fighting Trish moving to 115-32 (782) all-time against Indiana schools and 56-11 (836) at Purcell Pavilion ... Notre Dame also has won 10 consecutive games against in-state opponents (six in a row at home) since a 54-51 loss at home to Indiana on Dec. 3, 2006 ... the Fighting Irish posted their third 35-point win of the season, having similarly defeated Arkansas-Pine Bluff (102-57) and Iona (80-45)

.. for the third time in four home games this season, Notre Dame forced at least 30 opponent turnovers ... the Fighting Irish also have caused at least 20 opponent turnovers in all eight games this season ... Notre Dame nabbed a season-high 22 steals, one shy of its high-water mark in its BIG EAST Conference era (1995-96 to present) ... Notre Dame shot a season-best .578 from the floor, its highest field goal percentage since Nov. 23, 2008, when the Fighting Irish connected at a blistering .646 clip in a 102-54 win at Boston College ... Notre Dame also posted a season-high .545 three-point percentage, its sharpest shooting effort from distance since going 7-for-8 (.875) outside the arc in the aforementioned win at BC ... the Fighting Irish scored 55 second-half points, their best total in the final 20 minutes since Jan. 19, 2008, when they

chalked up 56 second-half points in a 104-86 win at Georgetown ... junior forward Becca Bruszewski dished out a career-high five assists and tied her personal best with four steals ... sophomore guard Natalie Novosel came off the bench to tie her season high with 10 points ... senior center Erica Williamson dropped in a season-best 11 points and added a season-high three blocks ... freshman guard Kaila Turner notched a season-best five points (including her first career three-pointer) and three assists ... senior guard/tri-captain Ashley Barlow moved into 18th place on the Notre Dame career scoring list with 1,198 points, passing Krissi Davis (1,194 from 1987-91) ... Barlow also took over sole possession of sixth place on the school's career steals list with 223 thefts, passing Megan Duffy (220 from 2002-06) ... fifth-year senior guard/ tri-captain Lindsay Schrader jumped into a tie for 20th place on the Fighting Irish all-time scoring chart with former teammate Courtney LaVere (2002-06), with both players tallying 1,150 points under the Golden Dome ... sophomore guard Fraderica Miller tied her career highs with two assists and one block.



#3/4 Notre Dame 88, Valparaiso 47 December 12, 2009

Purcell Pavilion (Notre Dame, Ind.)

Valparaiso	(47)							
Player	min	fg-a	3fg-a	ft-a	reb	ast	pf	tp
Kenney	22	6-11	0-0	0-0	6	0	2	12
Varner	15	0-1	0-1	5-6	2	0	3	5
Zabielewicz	4	0-3	0-0	0-0	0	0	0	0
Gick	29	3-8	0-0	0-0	1	3	2	6
Adams	30	0-8	0-3	0-0	1	1	1	0
Ray	8	0-0	0-0	0-0	0	0	2	0
Richards	16	0-1	0-0	0-0	0	0	0	0
Thomas	3	0-0	0-0	0-0	0	0	0	0
Moore	24	5-11	1-2	5-5	4	0	3	16
Farris	27	1-8	1-3	0-0	6	2	2	3
Lange	5	0-1	0-0	0-0	1	0	1	0
Watts	17	2-6	0-1	1-1	5	0	4	5
Team					2			
Totals	200	17-58	2-10	11-12	28	6	20	47

### Notre Dame (88)

Player	min	Íg-a	3fg-a	ft-a	reb	ast	pf	tp
Bruszewski	22	5-8	0-1	1-2	7	3	3	11
Diggins	25	2-6	1-1	1-2	4	3	1	6
Barlow	21	2-6	2-4	5-8	6	3	2	11
Lechlitner	17	1-2	1-1	0-0	0	6	2	3
Schrader	20	3-5	0-0	3-3	8	2	1	9
Miller	15	2-2	0-0	0-1	4	2	4	4
Turner	14	1-4	0-2	1-2	1	0	0	3
Novosel	25	4-8	1-3	3-4	4	2	3	12
Mallory	20	7-13	3-5	5-7	3	1	2	22
Christiansen	6	0-1	0-1	0-0	1	0	0	0
Williamson	15	1-2	0-0	5-6	5	1	0	7
Team					3			
Totals	200	28-57	8-18	24-35	46	23	18	88
Valparaiso Notre Dame		22 25 45 43		47 88				

FG Pct: Valparaiso 29.3, Notre Dame 49.1. 3-PT FG Pct: Valparaiso 20.0, Notre Dame 44.4, <u>ET Pct</u>: Valparaiso 91.7, Notre Dame 68.6. <u>Turnovers</u>: Valparaiso 29, Notre Dame 22. <u>Blocked</u> <u>Shots</u>: Valparaiso 4 (Moore 2), Notre Dame 4 (Williamson 2). <u>Steals</u>: Valparaiso 9 (Varner, Gick, Richards 2), Notre Dame 17 (Miller 5). Attendance: 8,326.

NOTES: Notre Dame's current nine-game winning streak is its longest since a 10-game run from Nov. 20, 2007-Jan. 2, 2008

... the Fighting Irish improve to 23-0 all-time against Valpraiso (11-0 at home), with its 41-point margin being the largest in South Bend since Dec. 17, 1995 (90-44 ND win) ... the Fighting Irish also have held the Crusaders to fewer than 60 points in 21 of 23 series meetings, while topping that 60-point mark themselves in 16 of 23 series contests ... Notre Dame now is 116-21 (.784) all-time against in-state opponents, with a 57-11 (.838) home record and active 11-game winning streak (seven in a row at home) ... the Fighting Irish are 104-14 (.881) all-time against current Horizon League members, with a 53-5 (.914) record at Purcell Pavilion ... the Fighting Irish tied a school record with their fourth 35-point win of the season, matching last year's mark ... after allowing IPFW to make 11-of-22 three-pointers. Notre Dame clamped down at the three-point line against Valparaiso, holding the Crusaders to 2-of-10 from beyond the arc ... the Fighting Irish also held the Horizon League's top scorer, Valparaiso's Betsy Adams (17.1 ppg. at tipoff), scoreless in 30 minutes of action (0-8 FG, 0-3 3FG)... Notre Dame limited the Crusaders to an opponent season-low 22 points in the first half and held Valparaiso to an opponent 22 points in the inst rain and need valuatation to all opponent season-low .293 field goal percentage for the game. . Notre Dame tied its season high with eight three-pointers and set new season bests for free throws made and attempted ... Brittany Mallory becomes the sixth different player to lead the Fighting Irish in scoring this season, and the second to do so off the bench; Skylar Diggins scored a season-high 21 points (then the most by a Notre Dame player this year) as a reserve in an 84-79 win over #22/24 San Diego State on Nov. 26 at the Paradise Jam in the U.S. Virgin Islands ... Mallory not only set a new career high in scoring, but also tied a personal best for field goals made, set a new career high for field goal attempts and logged her first career "point-a-minute" game ... Mallory is the second Notre Dame player this season with a "point-a-minute" effort, following Becca Bruszewski's 11 points in 11 minutes vs. South Carolina on Nov. 27...Natalie Novosel scored a season-high 12 points... Fraderica Miller nabbed a career-high five steals ... for the third time this year, Melissa Lechlitner dished out a season-high six assists... Lindsay Schrader made her 100th career start, becoming the 12th player in school history to reach that milestone (and the first since Jacqueline Batteast in 2004-05).







#4 Notre Dame 90, Charlotte 31 December 20, 2009 Purcell Pavilion (Notre Dame, Ind.)

Charlotte (31)									
Player	min	fg-a	3fg-a	ft-a	reb	ast	pf	tp	
Floyd	30	2-10	0-1	0-0	3	1	1	4	
Spriggs	30	1-5	0-0	1-2	0	1	3	3	
Holmes	31	3-8	0-3	0-0	6	0	3	6	
McCallum	27	4-14	1-2	1-1	8	0	2	10	
Jones	21	1-7	0-2	0-0	6	0	5	2	
Hubbard	8	0-0	0-0	0-0	1	0	0	0	
Dowe	6	0-1	0-0	0-0	1	0	1	0	
Hargraves	5	0-0	0-0	0-0	0	0	0	0	
Forney	15	0-4	0-1	0-1	1	2	1	0	
Hailey	15	2-2	0-0	2-8	3	0	3	6	
McAdoo	5	0-0	0-0	0-0	0	0	1	0	
Coward	7	0-2	0-1	0-0	2	0	1	0	
Team					5				
Totals	200	13-53	1-10	4-12	36	4	21	31	

### Notre Dame (90)

Player	min	f	I-a	3fg-a	ft-a	reb	ast	pf	tp
Bruszewski	14	2	-3	0-0	0-0	3	2	0	4
Diggins	24	3-	12	1-5	2-2	6	5	2	9
Barlow	21	7.	12	3-4	2-3	8	1	2	19
Lechlitner	23	0	-4	0-0	2-2	3	0	0	2
Schrader	17	2	-6	0-0	0-0	6	0	0	4
Solomon	16	3	-6	0-1	2-2	0	1	3	8
Miller	13	1	-1	0-0	0-0	2	1	1	2
Turner	14	4	-7	1-3	2-4	4	1	0	11
Novosel	16	1	-4	0-1	6-6	2	1	4	8
Mallory	22	2	-6	2-5	2-2	4	7	0	8
Christiansen	5	1	-1	1-1	2-2	1	0	0	5
Williamson	15	3	-4	0-0	4-4	5	1	2	10
Team						5			
Totals	200	29	-66	8-20	24-27	49	20	14	90
Charlotte Notre Dame	•	14 43	17 47	Ξ	31 90				

FG Pct: Charlotte 24.5, Notre Dame 43.9. 3-PT FG Pct: Char-lotte 10.0, Notre Dame 40.0. FT Pct: Charlotte 33.3, Notre Dame 88.9. Turnovers: Charlotte 43, Notre Dame 26. Blocked Shots: Charlotte 4 (McAdoo 2), Notre Dame 3. Steals: Charlotte 32 (Corigon McCollume Ferrer) 20, Notre Dame 24 (Unrer F 13 (Spriggs, McCallum, Forney 3), Notre Dame 24 (Turner 5). Attendance: 8,821.

NOTES: Notre Dame posts the fourth-largest margin of victory in program history and its largest since Nov, 24, 1989, when the Fighting Irish set a school record in that category by defeating Liberty, 113-35, in the first round of the UCF Rotary Classic in Orlando, Fla. ... it also is Notre Dame's largest margin of victory at home in the 23-year Muffet McGraw era, dating back to Feb. 28, 1985 (a 99-36 win over Butler) ... the Fighting Irish opened the game on a 16-0 run, their largest game-opening surge since Dec. 13, 2003, when they scored the game's first 26 points (a school record for a game-opening run) in a 78-41 win over Dayton at the Joyce Center ... Notre Dame also set a school record with its fifth win this season by at least 35 points ... the Fighting Irish held Charlotte to 31 points, the fewest by a Notre Dame opponent since Feb. 13, 2002, when the Fighting Irish posted a 66-31 win over BIG EAST foe St. John's at the Joyce Center ... Notre Dame set new high-water marks in its BIG EAST Conference era (1995-96 to present) with 43 turnovers forced and 24 steals ... Charlotte's 43 turnovers were the most caused and 24 steals ... Charlotte's 43 turnovers were the most caused by the Fighting Irish in a single game since the Dec. 8, 1981 win over Saint Mary's (Ind.) (also 43), establishing a new high in the McGraw era ... Charlotte's four assists are the fewest by a Notre Dame opponent since Nov. 20, 2007, when Central Michigan had three helpers in a 94-41 Fighting Irish win in Mount Pleasant, Mich. ... Notre Dame's 24 steals were its highest total since tying the school record with 29 thefts at Saint Louis on Jan. 31, 1001 1991 ... the Fighting Irish defense held Charlotte to an opponent season-low .245 field goal percentage, the lowest by a Notre Dame foe since Nov. 25, 2008 (.214 by Georgia Southern); the Alter also connected on an opponent season-low 1-of-10, (ne 49ers also connected on an opponent season-low 1-of-10, (100) from the three-point line ... the Fighting Irish shot a season-best .889 (24-27) from the foul line and tied their season high with eight three-pointers ... Ashley Barlow scored a season-high 19 points and became Notre Dame's sixth different leading scorer in the past six games ... Kaila Turner scored a career-high 11 points, becoming the 10th different Notre Dame player to crack double figures this season ... Turner also set new career highs with five steals and four rebounds ... Brittany Mallory dished out a career-best seven assists ... Skylar Diggins tied her career high with five assists ... Alena Christiansen had new career highs with five points (1-1 3FG, 2-2 FT) and two steals ... Notre Dame drew 8,821 fans, the 17th-largest crowd in school history.





#3 Notre Dame 85, UCF 52 December 29, 2009 UCF Arena (Orlando, Fla.)

Player	min	fg-a	3fg-a	ft-a	reb	ast	pf	tp
Bruszewski	18	2-4	0-0	4-4	1	2	2	8
Diggins	26	4-10	0-2	4-5	4	0	2	12
Barlow	22	5-10	1-4	4-4	2	1	1	15
Lechlitner	23	1-3	0-1	1-2	1	6	1	3
Schrader	20	5-6	0-0	1-2	7	1	1	11
Solomon	5	0-1	0-0	1-2	0	0	1	1
Miller	10	1-1	0-0	0-2	2	0	1	2
Peters	10	1-2	0-0	0-0	2	0	2	2
Turner	11	1-2	0-0	0-0	0	1	1	2
Novosel	18	3-6	0-0	2-3	3	2	1	8
Mallory	18	6-11	0-1	4-7	4	0	3	16
Christiansen	6	1-3	0-1	0-0	1	0	0	2
Williamson	13	1-2	0-0	1-3	1	1	1	3
Team					5			
Totals	200	31-61	1-9	22-34	33	14	17	85

UCF (32)								
Player	min	fg-a	3fg-a	ft-a	reb	ast	pf	tp
Cannon	35	2-4	0-0	4-6	8	3	4	8
Daniels	31	5-9	0-0	0-1	4	0	4	10
Patrick	33	0-3	0-0	0-1	8	1	3	0
Wiley	11	3-5	0-1	0-0	0	1	3	6
White	27	4-9	2-4	2-3	3	0	4	12
Mealing	17	3-7	1-2	0-0	2	2	3	7
Carter	21	3-7	0-1	1-1	1	2	3	7
Kelly	5	0-0	0-0	0-0	0	0	0	0
Caldwell	18	1-5	0-1	0-0	1	0	1	2
Paige	2	0-0	0-0	0-0	0	0	0	0
Team					4			
Totals	200	21-49	3-9	7-12	31	9	25	52
Notre Dam UCF	-	14 41 29 23	-	35 52				

FG Pct: Notre Dame 50.8, UCF 42.9. 3-PT FG Pct: Notre Dame 11.1, UCF 33.3. FT Pct: Notre Dame 64.7, UCF 58.3. Turnovers: Notre Dame 17, UCF 36. Blocked Shots: Notre Dame 5 (Peters 2), UCF 3 (Mealing 2). <u>Steals</u>: Notre Dame 21 (Mallory 5), UCF 9 (Cannon, Patrick 3). <u>Attendance</u>: 809.

NOTES: Notre Dame's 11-game winning streak ties for the fifthlongest in school history, and longest since the 2000-01 Fighting Irish opened with their 23-game winning streak en route to the national championship ... The Fighting Irish record their largest win on the road since Nov. 20, 2007, when they posted a 94-41 win at Central Michigan ... Notre Dame is 22-9 (.710) in true road games since the start of the 2007-08 season, including a 2-0 mark this season ... the Fighting Irish improve to 2-0 all-time against UCF, having faced the Knights for the first time since Nov. 25, 1989 (an 81-61 Notre Dame win in Orlando) ... the Fighting Irish are 22-5 (815) all-time against Florida schools, with a 12-2 (857) record on the prediction of the 2000 for the since the season is the season of the 2000 for the season of the season are season as the season of the season on the road and a 15-3 (.833) record all-time when playing in the Sunshine State, regardless of the opponent ... Notre Dame moves to 22-11 (.667) all-time in its first game after the Christmas holiday with a 10-5 (.667) record on the road and 16-7 (.696) mark in the 23-year Muffet McGraw era; the Fighting Irish also now have won their last seven games coming off the Christmas break ... Notre Dame forced at least 30 opponent turnovers for the fifth time in 11 games this season, including the third time in four games ... in the past two games, the Fighting Irish have registered two of their highest opponent turnover marks in the past decade (43 vs. Charlotte on Dec. 20, 36 at UCF) ... the Fighting Irish logged at least 20 steals for the fifth time this season, and third in four games ... Notre Dame shot better than 50 percent from the floor for the fourth time this year ... all 13 Fighting Irish players in uniform cracked the scoring column ... junior guard Brittany Mallory chalked up her fifth double-figure scoring game of the season (she had nine In the first two years of her career combined), not bad considering Mallory has come off the bench in all 11 games to date ... senior guard/tri-captain Melissa Lechlitner tied her career high with four steals (achieved twice before, most recently vs. Western Kentucky on Nov. 13, 2007) and matched her season high with six assists

... senior guard/tri-captain Ashley Barlow moved into 15th place on Notre Dame's career scoring list with 1,243 points, passing Mary Beth Schueth (1,233 from 1981-85) ... Barlow also rose into fourth place on the Fighting Irish career steals list with 229 thefts, passing Karen Robinson (228 from 1987-91) ... fifth-year senior guard/tri-captain Lindsay Schrader made her 102nd career start, tying for ninth place on the program's all-time list with Letitia Bowen (1991-95) ... senior walk-on guard (and Fort Lauderdale native) Alena Christiansen tied her career highs with two steals and six minutes played — she had two thefts in Notre Dame's previous outing vs. Charlotte (Dec. 20) and six minutes of action in the game prior to that (Dec. 12 vs. Valparaiso)



#3 Notre Dame 74, #18/16 Vanderbilt 69 December 31, 2009 Purcell Pavilion (Notre Dame, Ind.)

Vanderbilt	(69)							
Player	min	fg-a	3fg-a	ft-a	reb	ast	pf	tp
Tuomi	33	4-10	0-0	0-3	9	4	2	8
Clarke	24	4-13	0-0	3-3	9	2	5	11
Lueders	30	3-6	2-5	0-0	8	1	2	8
Rhoads	40	7-15	1-1	3-3	2	2	2	18
Marsh	39	4-12	2-8	1-2	3	8	5	11
Mooney	21	5-10	0-1	0-2	1	2	1	10
Brown	9	1-1	0-0	0-0	0	0	3	2
Smith	4	0-0	0-0	1-2	2	0	0	1
Team					7			
Totals	200	28-67	5-15	8-15	41	19	20	69
Totals	200	28-67	5-15	8-15	41	19	20	69
Totals Notre Dan			5-15	8-15	41	19	20	69
			5-15 3fg-a	8-15 ft-a	41 reb	19 ast	20 pf	
Notre Dan	ne (74	4)			<b>reb</b>			<b>69</b> tp 3
Notre Dan Player	ne (74 min	l) fg-a	3fg-a	ft-a	reb	ast	pf	tp
Notre Dan <u>Player</u> Bruszewski Diggins Barlow	ne (74 <u>min</u> 13 33 32	<b>fg-a</b>	<b>3fg-a</b> 1-1	<u>ft-a</u> 0-0	<b>reb</b> 3 7 8	<b>ast</b> 0 4 2	<b>pf</b> 3 3 2	<b>tp</b> 3 15 8
Notre Dan <u>Player</u> Bruszewski Diggins	ne (74 <u>min</u> 13 33 32 33	<b>i)</b> <u>fg-a</u> 1-4 6-11	<b>3fg-a</b> 1-1 1-2	<b>ft-a</b> 0-0 2-3 1-1 0-0	<b>reb</b> 3 7 8 3	<b>ast</b> 0 4	<b>pf</b> 3 3 2 1	<b>tp</b> 3 15
Notre Dan <u>Player</u> Bruszewski Diggins Barlow	ne (74 <u>min</u> 13 33 32	<b>fg-a</b> 1-4 6-11 3-10	<b>3fg-a</b> 1-1 1-2 1-4	<b>ft-a</b> 0-0 2-3 1-1	<b>reb</b> 3 7 8	<b>ast</b> 0 4 2	<b>pf</b> 3 3 2	<b>tp</b> 3 15 8

Vanderbilt Notre Dame		34 35 40 34	Ξ	69 74					
Team <b>Totals</b>	200	27-72	7-17	13-24	4 56	19	17	74	
Williamson	8	0-0	0-0	0-0	4	0	1	0	
Mallory	19	2-8	2-5	2-5	5	5	0	8	
Novosel	8	0-3	0-1	1-2	0	1	1	1	
Peters	14	3-7	0-0	1-3	8	2	4	7	
Miller	1	0-0	0-0	0-0	0	1	0	0	
Solomon	4	0-0	0-0	0-0	0	1	0	0	
Schrader	35	6-16	0-0	6-10	14	0	2	18	
Lechlitner	33	6-13	2-4	0-0	3	3	1	14	

FG Pct: Vanderbilt 41.8, Notre Dame 37.5, <u>3-PT FG Pct</u>: Vanderbilt 33.3, Notre Dame 41.2. <u>FT Pct</u>: Vanderbilt 53.3, Notre Dame 54.2. <u>Turnovers</u>: Vanderbilt 14, Notre Dame 16. <u>Blocked</u> Shots: Vanderbilt 4 (Clarke 3), Notre Dame 10 (Peters 4). <u>Steals</u>: Vanderbilt 8 (Rhoads 3), Notre Dame 7 (Barlow, Lechlitner 2) Attendance: 9,149 (capacity).

NOTES: Notre Dame's 12-game winning streak ties for the fourth-longest in school history (first set by the 1989-90 squad), and it remains the longest since a school-record 23-game run to open the 2000-01 season ... the Fighting Irish knock off their fourth ranked opponent this season, while also toppling four Notre Dame has led by double figures in all four of its ranked on-non-conference foes for the second year in a row ... Notre Dame has led by double figures in all four of its ranked victories this season ... Notre Dame improves to 4-1 all-time against Vanderbilt, having won four in a row ... Notre Dame has won four consecutive games against Southeastern Conference opponents dating back to the start of last season, extending the Iongest run against the SEC in program history ... this was the first home win over an SEC opponent for the Fighting Irish since Dec. 19, 1993, when Notre Dame defeated LSU, 82-80 at Purcell Pavilion ... the Fighting Irish collected 26 offersive rebounds, their highest total since Nov. 26, 2001 (26 vs. Army at Purcell Pavilion) ... Notre Dame blocked a season-high 10 shots, its first time reaching double figures in that category since a 10-block night at St. John's on March 3, 2008 ... Notre Dame trailed by eight points three times in the first seven minutes, marking its largest deficit of the season (previously was five points, 56-51 with 10:16 left at Michigan State on Nov. 19) ... fifth-year senior guard/tri-captain Lindsay Schrader set a new school record for guards with her 13th career double-double, breaking the old mark previously held by current Fighting Irish assistant coach Niele lvey (1996-2001) ... the crowd of 9,149 marked the sev-enth sellout in program history and the first since the renovated Purcell Pavilion opened with the smaller capacity this season ... the crowd also was the 14th-largest in school history (the

... the crowd also was the 14th-largest in school history (the other 13 all came with the older and larger version of the Joyce Center with a capacity of 11,418) ... Notre Dame is 6-2 (.750) all-time when playing on New Year's Eve and has won five of the past six times it has played on Dec. 31 ... the Fighting Irish are 19-14 (.576) all-time in their final game of a calendar year ... for the second time in the program's 33-year history, Notre Dame closed out a decade with a victory, having previously lost in its final game of the 1970s (66-60 in overtime at home to Michigan on Dec. 8, 1979) and 1980s (70-61 at Temple on Dec. 29, 1988) before winning to end the 1990r (88-65 at home vs. Valcaraiso before winning to end the 1990s (88-65 at home vs. Val paraiso before winning to end the 1990s (88-65 at home vs. Val paraiso on Dec. 29, 1999) ... the Fighting Irish wrap up the decade of the 2000s with a 239-85 (.738) record, including a 134-20 (.870) mark at home and a 117-43 (.731) BIG EAST Conference regu-lar season record, with the 2001 national championship, 2001 BIG EAST regular season co-championship, five NCAA Sweet 16 appearances (2000, 2001, 2003, 2004, 2008) and the 2004 Preseason WNIT title highlighting the most successful 10-year span in program history.





#3 Notre Dame 79, Purdue 75 January 4, 2010 Mackey Arena (West Lafayette, Ind.)

Notre Dar	ne (79	3)						
Player	min	fg-a	3fg-a	ft-a	reb	ast	pf	tp
Williamson	16	0-1	0-0	1-2	6	1	2	1
Diggins	37	4-12	1-5	6-7	2	4	2	15
Barlow	33	4-9	2-6	3-4	8	1	1	13
Lechlitner	38	8-16	4-7	3-3	3	1	2	22
Schrader	27	6-8	0-0	3-4	2	4	2	15
Solomon	5	0-0	0-0	0-0	0	1	1	0
Miller	5	1-1	0-0	0-0	0	0	0	2
Peters	19	2-13	0-0	2-2	8	3	4	6
Novosel	4	0-1	0-0	0-0	1	0	2	0
Mallory	16	1-5	1-3	2-2	4	3	2	5
Team					2			
Totals	200	26-66	8-21	19-23	36	18	18	79
Purdue (7	5)							
Player	min	fg-a	3fg-a	ft-a	reb	ast	pf	tp
Woods	26	5-8	2-3	0-0	2	1	1	12
Jones	36	7-12	0-0	2-4	6	4	5	16
Howell	31	5-9	1-3	7-7	4	5	1	18
Ravburn	34	2-7	0-1	1-2	5	1	2	5

Notre Dame Purdue		36 43 39 36	Ξ	79 75					
Team <b>Totals</b>	200	27-55	4-10	17-25	9 37	20	16	75	
Wilson	10	0-1	0-0	0-0	1	2	0	0	
Guyton	3	1-1	0-0	1-1	0	0	3	3	
Ostarello	13	2-5	1-1	2-4	3	1	1	7	
Houser	14	2-4	0-0	4-7	3	1	1	8	
Malone	33	3-8	0-2	0-0	4	5	2	6	
Rayburn	34	2-7	0-1	1-2	5	1	2	5	
Howell	31	5-9	1-3	7-7	4	5	1	18	

FG Pct: Notre Dame 39.4, Purdue 49.1. 3-PT FG Pct: Notre Dame 38.1, Purdue 40.0. FT Pct: Notre Dame 82.6, Purdue 68.0. Turnovers: Notre Dame 9, Purdue 13. Blocked Shots: Notre Dame 6 (Peters 2), Purdue 2. Steals: Notre Dame 10 (Schrader 3), Purdue 3 (Malone 3). Attendance: 10,453.

NOTES: Notre Dame extends its season-opening win streak to 13 games, the second-longest to begin a season and fourth-longest overall run in program history (the last time the Fighting Irish had alonger success string was the start of the 2000-01 season when they won 23 in a row) ... Notre Dame earns its fourth consecutive series win over Purdue and fifth in six games, although the Boilermakers still lead the all-time series, 14-9 (the Fighting Irish had alonger success string was the start of the SOT conference in 1995-96)... after losing its first eight games to Purdue at Mackey Arena, Notre Dame has won its last two series games in West Lafayette, and four in a row overall in the building (counting 2008 NCAA Tournament first and second round wins over SMU and Oklahoma)... another series trend that continued – at least one of the two teams has scored 70 points in 150 of the 23 games, with the first team to reach that mark earning the win all 15 times... Notre Dame recorded its third-highest point total in the Purdue Purdue at Backey Arena, exceeding only by an 86-69 win in 2005 and a 87-83 loss in 1994, both at Purcell Pavilion ... the Fighting Irish won both of their games against Big David Sorte Pave and Mackey Arena, encomponents this year (also 68-67 at #21 Michigan State on Nov. 19) and have 13 of their last 19 against the Big Irish the there are the series context the score score core on the start of the two scores core score and the second round with the start the score score score the second round with the score s

... Notre Dame has won 12 consecutive games against in-state opponents since a 54-51 home loss to Indiana on Dec. 3, 2006 ... the Fighting Irish are 23-9 on the road in the past two-plus seasons (start of 2007-08 to present) ... Notre Dame committed a season-low nine turnovers (previous: 11 vs. South Carolina on Nov. 27 in the Virgin Islands) and its fewest in a game since Feb. 3, 2009 at Pittsburgh (also nine) ... for the first time all season, Notre Dame trailed at halftime ... the Fighting Irish faced their largest deficit of the season when Purdue moved out to a 23-13 lead with 9:20 left in the first half; it was the first time Notre Dame rallied from a double-digit deficit to win since Feb. 17, 2009, when the Fighting Irish trailed by 14 points (33-19) in the first half at South Florida, but came back to win, 86-79 ... Notre Dame tied its season high with eight three-pointers, hitting that mark for the fifth time this year (last vs. Charlotte on Dec. 20) ... Melissa Lechlitner scored a career-high 22 points, three more than her previous high set in last year's 62-51 win over Purdue at Purcell Pavilion ... Lechlitner also had a career-high four three-pointers and eight total field goals at Purdue ... Lindsay Schrader, who scored all 15 of her points in the second half after being saddled with first-half foul trouble, jumped two spots into 18th place on the Notre Dame career scoring list with 1,207 points, passing both Krissi Davis (1,194 from 1987-91) and Heidi Bunek (1,202 from 1985-89) ... Erica Williamson earned her first start of the season (52nd of her career) in place of Becca Bruszewski, who did not dress due to illness.

26



#3 Notre Dame 81, Villanova 46 January 9, 2010 Purcell Pavilion (Notre Dame, Ind.)

Villanova	(46)							
Player	min	fg-a	3fg-a	ft-a	reb	ast	pf	tp
Pearson	30	2-8	2-5	0-0	3	3	1	6
Elliott	22	2-5	2-3	0-0	5	0	2	6
Scanlon	19	2-3	0-1	0-0	2	2	1	4
Carey	23	0-2	0-1	0-0	2	2	2	0
Getty	33	4-8	2-4	0-0	1	3	1	10
Jonés	16	1-2	0-0	0-0	3	1	0	2
Dougherty	27	3-4	2-2	0-0	1	0	2	8
Suhey	8	2-4	1-2	0-0	1	0	0	5
Sweeney	22	2-5	0-1	1-2	9	3	4	5
Team					2			
Totals	200	18-41	9-19	1-2	29	14	13	46



Player	min	fg-a	3fg-a	ft-a	reb	ast	pf	tp
Bruszewski	18	3-5	1-1	0-0	1	1	0	Ż
Diggins	27	7-9	1-1	3-3	2	2	1	18
Barlow	25	3-3	1-1	0-0	3	2	2	7
Lechlitner	21	5-10	1-1	0-0	0	3	0	11
Schrader	19	2-5	0-0	1-2	3	2	1	5
Solomon	10	2-4	0-0	0-0	0	2	1	4
Miller	5	0-1	0-0	2-2	0	0	0	2
Peters	20	3-7	0-0	0-0	4	1	2	6
Turner	8	1-6	0-3	0-0	4	1	0	2
Novosel	20	2-5	0-0	2-2	1	1	0	6
Mallory	17	2-4	0-0	4-5	0	3	0	8
Christiansen	5	1-1	0-0	0-0	1	0	0	2
Williamson	5	1-1	0-0	1-2	1	0	0	3
Team					5			
Totals	200	32-61	4-7	13-16	25	18	7	81
Villanova Notre Dame	•	22 24 43 38		46 81				

FG Pct: Villanova 43.9, Notre Dame 52.5. 3-PT FG Pct: Villanova 47.4, Notre Dame 57.1. FT Pct: Villanova 50.0, Notre Dame 81.3. Turnovers: Villanova 34, Notre Dame 9. Blocked Shots: Villanova 2, Notre Dame 0. Steals: Villanova 6 (Carey, Sweeney 2), Notre Dame 19 (Barlow, Peters, Mallory 3). <u>Attendance</u>: 8,917.

**NOTES:** Notre Dame snaps a two-game series losing streak to Villanova, improving to 16-10 all-time against the Wildcats (8-2 at Purcell Pavilion) ... the Fighting Irish post their largest win ever against Villanova, topping the 64-33 victory they registered on Dec. 6, 2000, in South Bend ... Notre Dame scored 80 points against Villanova for only the third time in the series and the first time since Feb. 28, 1999 (83-53 wint and FAST Championship quarterfinals at Piscataway, N.J.) ... the Fighting Irish held the Wildcats to their lowest series point total since Jan. 24, 2004, when Notre Dame pulled out a memorable 38-36 win at Purcell Pavilion ... the Fighting Irish have forced 106 Villanova turnovers in the past five games, the Wildcats came into the contest ranked among the top five in the nation for fewest turnovers committed (they were second prior to Saturday's tipoff at 12.6 per game) ... Notre Dame moves to 11-4 (733) in BIG EAST poeners since joining the conference in 1995-96, including a 6-1 (.857) record when tipping off BIG EAST play at home (this was only the second time in nin eseasons the Fighting Irish opened conference action

When tupbling on bids EAST play at 10the (this was only the second at Purcell Pavilion) ... Notre Dame logs its largest margin of victory ever in any conference opener (BIG EAST, Midwestern Collegiate/ Horizon League, and North Star), with this margin exceeding its previous BIG EAST best (31) set in the 2000 win over Villanova ... the Fighting Irish held an opponent to fewer than 50 points for the fourth time this season, with Villanova's 46 points being the fewest yielded by Notre Dame in a BIG EAST opener since Jan. 2, 2005 (a 54-33 win over Seton Hall at Purcell Pavilion) ... Notre Dame registers its sixth 35-point win over the season, extending its school record in that category ... the Fighting Irish forced 304turnovers for the sixth time this season and have forced at least 29 turnovers in six of eight home games this year ... the Fighting Irish collected 19 steals, marking the 10th time that Notre Dame has nabbed double-digit steals (sixth with 19+ thefts)... conversely, the Fighting Irish tid their season best with only nine turnovers (at Purdue), posting back-to-back games with 10 turnovers or fewer for the first time since Feb. 2 & 10, 2008 at Cincinnati (10) and vs. Pittsburgh (9) ... Notre Dame shoots a season-best .571 (4-7) from the three-point line, topping the .545 (6-11) mark it posted against IPFW on Dec. 8... for the third time in five games, every Fighting Irish player in uniform got into the scoring column (12 vs. Charlotte on Dec. 20; 13 at UCF on Dec. 29) ... Notre Dame has had a different leading scorer in six of the past seven games, with only junior guard Brittany Mallory repeating with top scoring honors in that time (Valparaiso and UCF) ... the Fighting Irish earn their 100th BIG EAST win at Purcell Pavilion, improving to 100-17 (k855) all-time in BIG EAST play at the arena.



#3 Notre Dame 81, South Florida 64 January 12, 2010 Purcell Pavilion (Notre Dame, Ind.)

South Florida (64)

South Fiorida (04)										
Player	min	fg-a	3fg-a	ft-a	reb	ast	pf	tp		
Griffin	31	5-7	1-1	5-6	1	5	4	16		
Lawson	27	4-10	0-0	1-2	6	2	5	9		
Wynne	37	3-10	1-2	1-2	4	5	4	8		
Doomes-Stepher	ns 36	4-9	0-0	4-5	5	2	4	12		
Stokes	40-	3-11	2-6	0-0	4	2	2	8		
Conner	14	2-3	0-0	0-0	4	0	0	4		
English	4	1-1	0-0	1-2	0	0	0	3		
Johnson	2	0-0	0-0	0-0	0	0	0	0		
Dalembert	9	2-2	0-0	0-0	3	0	2	4		
Team					3					
Totals	200	24-53	4-9	12-17	30	16	21	64		

### Notre Dame (81)

Noue Dan											
Player	min	fg-a	3fg-a	ft-a	reb	ast	pf	tp			
Bruszewski	21	3-10	0-2	2-3	4	4	2	8			
Diggins	27	5-11	1-3	3-4	4	1	3	14			
Barlow	32	3-7	0-1	3-4	11	5	0	9			
Lechlitner	35	4-13	1-3	2-2	1	4	1	11			
Schrader	28	9-14	0-0	0-1	13	2	1	18			
Peters	12	1-1	0-0	0-2	4	2	3	2			
Turner	1	0-0	0-0	0-0	0	0	0	0			
Novosel	18	5-7	1-1	1-1	2	1	3	12			
Mallory	22	3-9	1-4	0-0	1	4	3	7			
Christiansen	1	0-0	0-0	0-0	0	0	0	0			
Williamson	3	0-0	0-0	0-0	1	2	0	0			
Team					6						
Totals	200	33-72	4-14	11-17	47	25	16	81			
South Florid		31 33 37 44		64 81							

FG Pct: South Florida 45.3, Notre Dame 45.8. <u>3-PT FG Pct</u>: South Florida 44.4, Notre Dame 28.6. <u>FT Pct</u>: South Florida 70.6, Notre Dame 64.7. <u>Turnovers</u>: South Florida 20, Notre Dame 14. <u>Blocked Shots</u>: South Florida 3, Notre Dame 2. <u>Steals</u>: South Florida 5 (Doomes-Stephens 2), Notre Dame 9 (Mallory 3). <u>At-</u> tendance: 8,097.

NOTES: Notre Dame extends its winning streak to 15 games, tying for the third-longest run in school history (also in 1990-91) tying for the third-longest run in school history (also in 1990-91) and trailing only streaks of 20 games (1999-2000) and 23 games (2000-01) in the program's record books ... the Fighting Irish improve to 6-2 all-time against South Florida (3-2 in BIG EAST regular-season play) and earn their third consecutive series win over the Bulls ... this was only the second in six series match-ups under the BIG EAST banner (including a 2006 conference tournament quarterfinal game) that was decided by double digits (Notre Dame won 92-49 on USF's last visit to Purcell Pavilion on Feb. 27, 2008) ... the Fighting Irish are 23-5 (.821) all-time against Florida schools (9-3 at home), including a 2-0 record this season (also won 85-52 at UCF on Dec. 29) ... Notre Dame has forced 20+ turnovers in 13 of 15 games this season ... the Fighting Irish grabbed 20+ offensive rebounds for the third time Fighting Irish grabbed 20+ offensive rebounds for the third time this season, having also done so against UAPB (25) and on Dec. 31 vs. Vanderbilt (26) ... for just the second time in nine home games this year, a Notre Dame opponent scored more than 60 points at Purcell Pavilion (Vanderbilt scored 69) ... the Fighting Irish notch the 675th win in the program's 33-year history, now sporting a 675-296 (.695) all-time record ... Notre Dame head coach Muffet McGraw earned her 599th career win, improving to 599-238 (.716) in 28 seasons as a collegiate coach, the past 23 at Notre Damé following a five-year stint at Lehigh (1982-87) .. Lindsay Schrader collected her third double-double of the season and the 14th of her career, tying her season-high point total set in the Vanderbilt win ... Schrader also moved into 10th place on Notre Dame's career rebounds list with 711 boards, passing Kelley Siemon (707 from 1997-2001) ... in addition, Schrader climbed into 17th place on the Fighting Irish all-time scoring chart with 1,230 points, supplanting Letitia Bowen (1,129 from 1991-95) on that list ... Schrader broke out of a tie for eighth place on Notre Dame's career starts list with her 106th assignment, easing by Mary Gavin (1984-88) in that category ... Ashley Barlow snared a season-high 11 rebounds and delivered a season-best five a season-best nive assists, both totals being one away from her career high in each category ... Barlow also picked up her second "5-5-5" game of the season and ninth of her career ... Natalie Novosel carne off the bench to tie her season high with 12 points, matching her output vs. Valparaiso on Dec. 12 ... Melissa Lechlitner scored in double figures for the fourth consecutive game, matching the longest double-digit scoring streak of her career (also Dec. 13-30, 2008) ... Lechtlier also dished out four assists, giving her 326 career helpers and moving her into a tie for 10th place on the Notre Dame all-time assist chart (with Laura Dougherty, who had 326 assists from 1981-85).







#1 Connecticut 70, #3 Notre Dame 46 January 16, 2010 Gampel Pavilion (Storrs, Conn.)

Notre Dame (46)									
Player	mìn	fg-a	3fg-a	ft-a	reb	ast	pf	tp	
Bruszewski	18	Ĩ-7	0-3	2-2	1	0	3	4	
Diggins	34	2-13	2-7	0-0	1	2	2	6	
Barlow	30	4-13	1-6	1-2	6	0	2	10	
Lechlitner	25	0-3	0-0	0-0	1	1	1	0	
Schrader	27	3-9	0-0	0-0	9	2	1	6	
Peters	21	6-11	0-0	0-2	8	0	3	12	
Turner	2	1-1	0-0	0-0	0	0	0	2	
Novosel	10	0-1	0-0	0-0	1	1	0	0	
Mallory	19	0-6	0-3	3-4	1	1	3	3	
Williamson	14	1-3	0-0	1-2	3	0	2	3	
Team					8				
Totals	200	18-67	3-19	7-12	39	7	17	46	

### Connecticut (70)

Player	min	Íg-a	3fg-a	ft-a	reb	ast	pf	tp
Moore	31	8-18	1-7	3-4	11	3	1	20
Charles	33	9-12	0-0	5-5	13	1	3	23
Hayes	30	0-4	0-2	0-0	2	8	2	0
Doty	33	3-9	1-7	0-0	4	1	0	7
Greene	31	5-11	0-0	3-4	4	2	3	13
Fernandes	2	0-0	0-0	0-0	0	0	0	0
Buck	1	0-0	0-0	0-0	0	0	0	0
Gardler	3	0-1	0-1	0-0	1	0	0	0
Dixon	17	0-1	0-1	3-4	5	3	0	3
Faris	9	0-0	0-0	0-0	0	0	1	0
McLaren	10	2-4	0-0	0-0	4	1	2	4
Team					1			
Totals	200	27-60	2-18	14-17	45	19	12	70
Notre Dame Connecticu		19 27 42 28		46 70				

FG Pct: Notre Dame 26.9, Connecticut 45.0. <u>3-PT FG Pct</u>: Notre Dame 15.8, Connecticut 11.1. <u>FT Pct</u>: Notre Dame 58.3, Connecticut 82.4. <u>Turnovers</u>: Notre Dame 19, Connecticut 18. <u>Blocked Shots</u>: Notre Dame 1, Connecticut 7 (Moore, Hayes <u>2). Steals</u>: Notre Dame 13 (Diggins 5), Connecticut 9 (Hayes, Greene 3). <u>Attendance</u>: 10,167 (*capacity*).

NOTES: Notre Dame sees its 15-game winning streak snapped. ending the third-longest string in school history (tied with a similar run in 1990-91) and the second-longest streak to start a season in program annals (the 2000-01 club was the last to have success strings of a longer length, opening 23-0) ... the Fighting Irish suffer their first road loss since last year's 76-66 loss at Connecticut, and fall to 23-10 on the road in the past two-plus seasons (2007-08 to present) ... entering the game, Notre Dame had not trailed by more than 10 points (23-13 at Purdue on Jan. 4) at any time all season ... the Fighting Irish were held to 46 points, their lowest scoring total since Jan. 24, Were held to 4b points, their lowest scoring total since Jan. 24, 2006 (a 69-43 loss at #10/9 Rutgers) ... Notre Dame also shot a season-low .269 from the field ... the Fighting Irish trailed at halftime for only the second time all year (also at Purdue on Jan. 4) ... Notre Dame posted double-digit steals for the 11th time this season ... the Fighting Irish collected at least 20 offensive rebounds for the fourth time this year ... Notre Dame drops to 2-14 all-time against top-ranked opponents ... the Fighting Irish europe d 20 is the origin a prior against the time against top and the second time against top and the second time against top and the second time against top the second time against top agains now are 4-23 in the series against Connecticut, with a 1-12 series record on the road ... junior forward Devereaux Peters became the seventh different leading scorer for Notre Dame this season,

and the seventh different scoring leader in the past nine games ... Peters tallied a season-high 12 points (her best output since Nov, 16, 2008, when she also scored 12 at #24/22 LSU in the State Farm Tip-Off Classic) and tied her season best with eight rebounds ... Peters' six field goals made also tied her career high that she set three times before (most recently in the LSU game last year) ... senior guard/tri-captain Ashley Barlow moved into a tie for 14th place on the Notre Dame career scoring list with 1,290 points, matching Megan Duffy's total from 2002-06 ... fifth-year senior guard/tri-captain Lindsay Schrader rose to 16th place on the Fighting Irish career scoring chart with 1,236 points, passing Mary Beth Schueth, who scored 1,233 points from 1981-85 freshman guard Skylar Diggins recorded a career-high five steals, after notching four on two other occasions this season (most recently vs. South Carolina on Nov. 27 at the Paradise Jam in the U.S. Virgin Islands).



#4/5 Notre Dame 78, Louisville 60 January 19, 2010 Freedom Hall (Louisville, Ky.)

Notre Dan	ne (78	3)						
Player	min	fg-a	3fg-a	ft-a	reb	ast	pf	tp
Bruszewski	25	2-6	0-0	1-2	6	7	4	5
Diggins	30	8-13	2-4	2-2	3	2	3	20
Barlow	33	6-13	2-8	4-4	7	3	2	18
Lechlitner	35	6-9	2-2	0-0	0	2	0	14
Schrader	32	5-6	0-0	2-3	10	2	0	12
Peters	15	2-5	0-0	2-2	5	0	4	6
Turner	0+	0-0	0-0	0-0	0	0	0	0
Novosel	18	0-3	0-1	3-4	2	0	2	3
Mallory	8	0-1	0-0	0-0	0	1	3	0
Christiansen	0+	0-1	0-0	0-0	0	0	0	0
Williamson	4	0-1	0-0	0-0	0	0	0	0
Team					0			
Totals	200	29-58	6-15	14-17	33	17	18	78
Louisville	(60)	fa-a	3fa-a	ft_a	roh	aet	nf	tn

Player	mın	tg-a	3tg-a	ft-a	reb	ast	pt	tp
Rainey	26	2-3	0-0	0-0	4	0	3	4
Reid	38	8-16	0-0	7-10	9	0	2	23
Hines	39	4-8	0-0	2-2	6	4	4	10
Harper	29	1-4	0-1	0-0	0	3	5	2
Burke	38	6-14	3-5	1-2	5	2	1	16
Rucker	11	1-3	0-0	0-0	1	0	2	2
Burton	14	1-2	0-0	1-2	1	0	1	3
Story	1	0-0	0-0	0-0	1	0	0	0
Taylor	4	0-1	0-1	0-1	0	0	1	0
Team					2			
Totals	200	23-51	3-7	11-17	29	9	19	60
Notre Dame Louisville		37 41 37 23		78 60				

GPct: Notre Dame 50.0, Louisville 45.1. 3-PT FG Pct: Notre Dame 40.0, Louisville 42.9. FT Pct: Notre Dame 82.4, Louisville 64.7. Turnovers: Notre Dame 15, Louisville 20. Blocked Shots: Notre Dame 3, Louisville 0. <u>Steals</u>: Notre Dame 7 (Peters 2), Louisville 3 (Burton 2). <u>Attendance</u>: 6,324.

NOTES: Notre Dame head coach Muffet McGraw becomes the 19th NCAA Division I coach to record 600 career wins, and ties former Saint Peter's coach Mike Granelli for 10th on the list of former Saint Peter's coach Mike Granelli for 10th on the list of fastest D-I coaches to 600 victories (both McGraw and Granelli hit the mark in game #839) McGraw now has a career record of 600-239 (.715) in her 28th season as a collegiate coach, including a 512-198 (.721) record in 23 years at Notre Dame ... the Fighting Irish now are 53-14 (.791) in "bounce back" games (first after a double-digit loss) since joining the BIG EAST Conference in 1995-96, with a 78-31 (.716) record in "bounce back" games during the McGraw era (1987-88 to present) ... Notre Dame ties its all-time series with Louisville at 4-4, while earning its third win in four tries at Louisville ... the 18-point margin is the largest by either team in the series (puryous: 69-54 ND win at Louisville decided Feb. 21, 1994), with the four prior BIG EAST matchups all decided by 10 points or fewer ... Notre Dame improves to 24-10 (.706) on the road during the past two-plus seasons (since the start of the 2007-08 campaign, including a 4-1 record this year ... the Fighting Irish forced at least 20 opponent turnovers for the 14th time in 17 games this season ... Notre Dame trailed by 12 points in the first half (33-21) before coming back for the victory, the second double-digit rally for the Fighting Irish this season (trailed by 10 at Device on the 4 before vibration 27 be. Natro Dame by 10 at Purdue on Jan. 4 before winning 79-75) ... Notre Dame shoots 50 percent or better from the field for the sixth time this ear ... the Fighting Irish posted at least four double-figure scorers in a dame for the ninth time this season (9-0 record) freshman guard Skylar Diggins registers her second 20-point game of the year, having tossed in a career-high 21 points against #23/24 San Diego State on Nov. 26 at the Paradise Jam in the U.S. Virgin Islands (ironically, that was the day McGraw earned her 500th win at Notre Dame) ... fifth-year senior guard Lindsay Schrader logs her fourth double-double of the season, and 15th of her career ... Schrader moves into a tie for ninth place on the Notre Dame career rebounds list with 730 boards, matching Krissi Davis' output from 1987-91 ... junior forward Becca Bruszewski dished out a career-high seven assists, two more than her previous best set on Dec. 8 vs. IPFW ... Bruszewski also earned her first career "5-5-5" game with five points, six rebounds and seven assists ... Bruszewski is the seventh different Fighting Irish player to lead the team in assists in a game this season ... senior guard/tri-captain Ashley Barlow takes over sole possession of 14th place on Notre Dame's career scoring list with 1,308 points, passing Megan Duffy (1,290 from 2002-06).



West Virginia

Notre Dame

\{{{}}*[*]*[*];{*[*]]*[*]}

#4/5 Notre Dame 64, #16/11 West Virginia 66 January 24, 2010 Purcell Pavilion (Notre Dame, Ind.)

West Virgi	nia (6	6)						
Player	min	fg-a	3fg-a	ft-a	reb	ast	pf	tp
Ali	12	1-2	0-0	0-0	3	0	3	2
Bussie	26	3-8	0-0	3-5	4	0	5	9
Miles	36	4-12	1-2	0-0	1	9	5	9
Repella	40	9-17	5-7	1-2	7	2	4	24
Campbell	35	4-9	2-4	2-2	9	0	3	12
House	34	3-8	1-2	1-2	4	4	1	8
Richards	3	0-1	0-0	0-0	1	0	0	0
Burton	14	1-2	0-0	0-1	4	0	1	2
Team					1			
Totals	200	25-59	9-15	7-12	34	15	22	66
Notre Dan	ne (74	4)						
Notre Dan Player	ne (74 min	4) fg-a	3fg-a	ft-a	reb	ast	pf	tp
Player Bruszewski			<b>3fg-a</b> 0-2	<b>ft-a</b> 2-2	reb 6	ast 0	<b>pf</b> 3	<u>tp</u> 8
Player Bruszewski Diggins	min	fg-a				0 3	3 3	
Player Bruszewski Diggins Barlow	<u>min</u> 26 30 36	<b>fg-a</b> 3-8 6-13 2-7	0-2 1-2 0-2	2-2 2-5 6-7	6 3 4	0 3 7	3 3 3	8 15 10
Player Bruszewski Diggins Barlow Lechlitner	<u>min</u> 26 30 36 31	<b>fg-a</b> 3-8 6-13 2-7 4-12	0-2 1-2 0-2 2-5	2-2 2-5 6-7 2-2	6 3 4 1	0 3 7 2	3 3 3 1	8 15 10 12
Player Bruszewski Diggins Barlow	min 26 30 36 31 32	fg-a 3-8 6-13 2-7 4-12 6-8	0-2 1-2 0-2 2-5 0-0	2-2 2-5 6-7 2-2 4-8	6 3 4 1 12	0 3 7 2 0	3 3 1 1	8 15 10 12 16
Player Bruszewski Diggins Barlow Lechlitner Schrader Peters	min 26 30 36 31 32 16	<b>fg-a</b> 3-8 6-13 2-7 4-12	0-2 1-2 0-2 2-5 0-0 0-0	2-2 2-5 6-7 2-2 4-8 0-0	6 3 4 1 12 3	0 3 7 2 0 0	3 3 1 1	8 15 10 12 16 0
Player Bruszewski Diggins Barlow Lechlitner Schrader Peters Novosel	min 26 30 36 31 32 16 11	fg-a 3-8 6-13 2-7 4-12 6-8 0-0 3-4	0-2 1-2 0-2 2-5 0-0	2-2 2-5 6-7 2-2 4-8 0-0 2-2	6 3 4 1 12 3 2	0 3 7 2 0 1	3 3 1 1 0	8 15 10 12 16 0 8
Player Bruszewski Diggins Barlow Lechlitner Schrader Peters Novosel Mallory	min 26 30 36 31 32 16 11 15	fg-a 3-8 6-13 2-7 4-12 6-8 0-0 3-4 1-3	0-2 1-2 2-5 0-0 0-0 0-0 0-1	2-2 2-5 6-7 2-2 4-8 0-0 2-2 3-3	6 3 1 12 3 2 4	0 3 7 2 0 0 1	3 3 1 1 0 1	8 15 10 12 16 0 8 5
Player Bruszewski Diggins Barlow Lechlitner Schrader Peters Novosel Mallory Williamson	min 26 30 36 31 32 16 11	fg-a 3-8 6-13 2-7 4-12 6-8 0-0 3-4	0-2 1-2 0-2 2-5 0-0 0-0 0-0	2-2 2-5 6-7 2-2 4-8 0-0 2-2	6 3 4 1 12 3 2 4 0	0 3 7 2 0 1	3 3 1 1 0	8 15 10 12 16 0 8
Player Bruszewski Diggins Barlow Lechlitner Schrader Peters Novosel Mallory	min 26 30 36 31 32 16 11 15	fg-a 3-8 6-13 2-7 4-12 6-8 0-0 3-4 1-3	0-2 1-2 2-5 0-0 0-0 0-0 0-1	2-2 2-5 6-7 2-2 4-8 0-0 2-2 3-3	6 3 1 12 3 2 4	0 3 7 2 0 0 1	3 3 1 1 0 1	8 15 10 12 16 0 8 5

FG Pct: West Virginia 42.4, Notre Dame 45.5. 3-PT FG Pct: West Virginia 60.0, Notre Dame 25.0. <u>FT Pct</u>: West Virginia 58.3, Notre Dame 72.4. <u>Turnovers</u>: West Virginia 20, Notre Dame 17. Blocked Shots: West Virginia 2, Notre Dame 1. <u>Steals</u>: West Virginia 13 (Bussie 5), Notre Dame 10 (Diggins, Barlow 4). <u>At</u>tendance: 9,149 (capacity).

Ξ 66

74

42 24

31

43

NOTES: Notre Dame and West Virginia came into the game as two of only seven teams in the country with one loss or fewer ... for the second consecutive season, the Fighting Irish have registered five wins over ranked opponents, their highest total since the 2004-05 season, when they had seven Top 25 victories ... WVU is the highest AP-ranked opponent (#16) Notre Dame has defeated since March 25, 2008, when the Fighting Irish downed 114 OUtborne 70.75 in guoretime in the creaned reund of the #14 Oklahoma, 79-75 in overtime in the second round of the NCAA Championship in West Lafayette, Ind. ... the Mountaineers are the highest ESPN/USA Today-ranked opponent (#11) Notre Dame has defeated since Dec. 6, 2006, when the Fighting Irish toppled ninth-ranked Purdue, 67-58 at Purcell Pavilion ... Notre Dame improves to 17-2 all-time against West Virginia, including a 10-0 record at Purcell Pavilion ... the past six series games all have been decided by 12 points or fewer, with the past three decided by single digits ... the Fighting Irish trailed at halftime for only the third time all season (also at Purdue and Connecticut) ... for the second consecutive game (and third time this year), Notre Dame rallied from a double-digit deficit to post a victory, coming back from a season-high 13-point deficit to win over WVU; the other double-digit comebacks were at Purdue (10 points) and at Louisville (12 points) ... Notre Dame forced 20+ turnovers for the 15th time in 18 games this season ... the Fighting Irish recorded double-digit steals for the 12th time this year ... Notre Dame is 10-0 this season when fielding at least four double-figure scorers ... the Fighting Irish registered a season-high five "old-fashioned" three-point plays in six opportunities ... Lindsay Schrader notched her second consecutive double-double, third in four games, fifth of the season and 16th of her career ... Schrader also jumped into a tie for eighth place on Notre Dame's career rebounding list with 742 boards, sharting that spot with Shari Matvey (1979-83) ... Ashley Barlow dished out a career-high seven assists, one on Feb. 24, 2009 vs. Syracuse) ... Barlow also moved into 13th place on the Notre Dame all-time scoring list with 1,318 career points, passing Margaret Nowlin, who scored 1,312 points from 1988-92 ... Barlow posted her 70th career double-digit scoring

game, tying her for 10th place in school history with Matvey and Sheila McMillen (1995-99) ... Melissa Lechlitner celebrated her 22nd birthday by scoring in double figures for the sixth time in seven games ... Notre Dame welcomed its second sellout crowd of the season (also Vanderbilt on Dec. 31) and eighth in the program's history ... all the proceeds (gate receipts and net concessions revenue) from the game, as well as the previous day's home men's basketball contest vs. DePaul, were donated by the Notre Dame athletics department to assist with Haitian earthquake relief (the Notre Dame SAAC also collected donations in the stands during both games, with the overall final donation total for the weekend being more than \$250,000).







Providence

Notre Dame

#3 Notre Dame 84, Providence 59 January 27, 2010 Purcell Pavilion (Notre Dame, Ind.)

▋〕 □ ; { 돈] ▌ ] ! \ ↓ ] Ĕ

Providenc	e (59)							
Player	min	fg-a	3fg-a	ft-a	reb	ast	pf	tp
Cournoyer	27	3-9	0-2	6-6	2	1	5	12
Marandola	27	6-10	2-4	4-4	6	1	4	18
Roberts	28	2-3	0-0	0-0	5	1	3	4
Hankins	26	5-9	0-0	0-0	2	0	3	10
Dorsey	9	1-5	0-2	0-0	2	1	3	2
McCabe	16	2-6	0-3	0-1	5	0	0	4
Hull	25	3-6	1-2	2-2	4	1	1	9
Hurd	8	0-1	0-1	0-0	1	1	1	0
Wells	12	0-3	0-2	0-0	2	1	0	0
Edwards	7	0-0	0-0	0-0	1	0	1	0
Clark	15	0-1	0-0	0-1	4	2	4	0
Team					1			
Totals	200	22-53	3-16	12-14	35	9	25	59
Nature Day								
Notre Dan Player	min	fg-a	3fg-a	ft-a	reb	ast	pf	tp
<b>Player</b> Bruszewski	<u>min</u> 20	<b>fg-a</b> 4-12	0-0	2-2	3	0	1	10
<b>Player</b> Bruszewski Diggins	<u>min</u> 20 28	<b>fg-a</b> 4-12 4-7	0-0 1-2	2-2 1-1	3 3	0 4	1	10 10
<b>Player</b> Bruszewski Diggins Barlow	<u>min</u> 20 28 22	<b>fg-a</b> 4-12 4-7 3-5	0-0 1-2 0-1	2-2 1-1 4-4	3 3 2	0 4 4	1 1 3	10 10 10
<b>Player</b> Bruszewski Diggins Barlow Lechlitner	<u>min</u> 20 28 22 29	fg-a 4-12 4-7 3-5 3-8	0-0 1-2 0-1 1-2	2-2 1-1 4-4 2-2	3 3 2 3	0 4 4 5	1 1 3 1	10 10 10 9
Player Bruszewski Diggins Barlow Lechlitner Schrader	min 20 28 22 29 24	fg-a 4-12 4-7 3-5 3-8 6-11	0-0 1-2 0-1 1-2 0-0	2-2 1-1 4-4 2-2 2-3	3 2 3 9	0 4 4 5 3	1 1 3 1 1	10 10 10 9 14
Player Bruszewski Diggins Barlow Lechlitner Schrader Peters	min 20 28 22 29 24 18	<b>fg-a</b> 4-12 4-7 3-5 3-8 6-11 4-7	0-0 1-2 0-1 1-2 0-0 0-0	2-2 1-1 4-4 2-2 2-3 0-2	3 2 3 9 4	0 4 4 5 3 0	1 1 3 1 1	10 10 10 9 14 8
Player Bruszewski Diggins Barlow Lechlitner Schrader Peters Turner	min 20 28 22 29 24 18 2	fg-a 4-12 4-7 3-5 3-8 6-11 4-7 0-0	0-0 1-2 0-1 1-2 0-0 0-0 0-0	2-2 1-1 4-4 2-2 2-3 0-2 0-0	3 2 3 9 4 0	0 4 5 3 0 1	1 3 1 1 0	10 10 10 9 14 8 0
Player Bruszewski Diggins Barlow Lechlitner Schrader Peters Turner Novosel	min 20 28 22 29 24 18 2 20	fg-a 4-12 4-7 3-5 3-8 6-11 4-7 0-0 4-7	0-0 1-2 0-1 1-2 0-0 0-0 0-0 1-1	2-2 1-1 4-4 2-2 2-3 0-2 0-0 3-6	3 2 3 9 4 0 4	0 4 5 3 0 1 5	1 3 1 1 0 1	10 10 10 9 14 8 0 12
Player Bruszewski Diggins Barlow Lechlitner Schrader Peters Turner Novosel Mallory	min 20 28 22 29 24 18 2 20 17	fg-a 4-12 4-7 3-5 3-8 6-11 4-7 0-0 4-7 1-4	0-0 1-2 0-1 1-2 0-0 0-0 0-0 1-1 1-2	2-2 1-1 4-4 2-2 2-3 0-2 0-0 3-6 0-0	3 2 3 9 4 0 4 1	0 4 5 3 0 1 5 1	1 3 1 1 0 1 3	10 10 9 14 8 0 12 3
Player Bruszewski Diggins Barlow Lechlitner Schrader Peters Turner Novosel Mallory Christianser	min 20 28 22 29 24 18 2 20 17 17 2	fg-a 4-12 4-7 3-5 3-8 6-11 4-7 0-0 4-7 1-4 0-1	0-0 1-2 0-1 1-2 0-0 0-0 0-0 1-1 1-2 0-1	2-2 1-1 4-4 2-2 2-3 0-2 0-0 3-6 0-0 0-0	3 3 2 3 9 4 0 4 1	0 4 5 3 0 1 5 1 0	1 3 1 1 0 1 3 0	10 10 9 14 8 0 12 3 0
Player Bruszewski Diggins Barlow Lechlitner Schrader Peters Turner Novosel	min 20 28 22 29 24 18 2 20 17	fg-a 4-12 4-7 3-5 3-8 6-11 4-7 0-0 4-7 1-4	0-0 1-2 0-1 1-2 0-0 0-0 0-0 1-1 1-2	2-2 1-1 4-4 2-2 2-3 0-2 0-0 3-6 0-0	3 2 3 9 4 0 4 1	0 4 5 3 0 1 5 1	1 3 1 1 0 1 3	10 10 9 14 8 0 12 3

FG Pct: Providence 41.5, Notre Dame 48.5. <u>3-PT FG Pct</u>: Providence 18.8, Notre Dame 44.4. <u>FT Pct</u>: Providence 85.7, Notre Dame 69.6. <u>Turnovers</u>: Providence 26, Notre Dame 17. <u>Blocked Shots</u>: Providence 6 (Clark 3), Notre Dame 1. <u>Steals</u>: Providence 7 (Hull 2), Notre Dame 11 (Diggins 3). <u>Attendance</u>: 7,708.

22 37 - 59 35 49 - 84

**NOTES:** Notre Dame improves to 18-0 all-time against Providence, including a 9-0 record against the Friars at Purcell Pavilion; PC and Cincinnati (5-0) are the two BIG EAST Conference programs the Fighting Irish have not lost to (with a minimum of five games played) ... Notre Dame has scored at least 80 points in 10 of the 18 series games with Providence, while holding the Friars to 60 points or fewer for the 12th time in the past 15 series games (after PC topped the 70-point mark in its first three matchups with the Fighting Irish in 1996 and 1997) ... Notre Dame has won 15 of the 18 series games with Providence by double figures, including eight of nine in South Bend ... the Fighting Irish fielded at least five double-figure scorers for the third time this season, and first since Dec. 8 vs. IPFW ... Notre Dame forced at least 20 opponent turnovers for the 15th time in 18 games this season (eighth 25-takeaway night), while logging double-digit steals for the 13th time this year ... sophomore guard Natalie Novosel tied her season high with 12 points, matching her output against Valparaiso (Dec. 12) and South Florida (Jan. 12) ... fifth-year senior guard/tri-captain Lindsay Schrader took over sole possession of eighth place on Notre Dame's career rebounding list player in six years to record three consecutive double-doubles. ... Schrader also narrowly missed becoming the first Fighting Irish player in six years to record three consecutive double-doubles. ... senior guard/tri-captain Ashley (742 from 1979-88) ... Schrader also narrowly missed becoming the first Fighting Irish player in six years to record three consecutive double-doubles. ... senior guard/tri-captain Ashley Barlow notched her 71st career double-digit scoring game, moving all alone into 10th place on the Fighting Irish all-time list (Matvey and Sheila McMillen [1995-99] each had 70 double-figures scoring nights) ... senior center Erica Williamson played a season-high 18 minutes and turned in her best offensive output since a 10-point mark year (2



# **Head Coach Muffet McGraw**

# 23rd season at ND (514-198, .722) • 28th season overall (602-239, .716)

"If we searched for an entire year, I don't think we would find anyone better suited for our program."

With those words, former Notre Dame athletics director **Gene Corrigan** announced the hiring of **Muffet McGraw** as the third head coach of the Irish women's basketball program on May 18, 1987. Corrigan may not have realized it at the time, but he also ushered in an era of unparalleled success in women's basketball at Notre Dame, brought to life on the shoulders of a 5-foot-6 dynamo who accepts nothing less than the very best from herself, her players and her program.

Ask anyone familiar with women's basketball about McGraw and her Notre Dame program and inevitably, you'll hear the same two words — consistency and excellence. And it's no wonder, when you consider what McGraw and the Irish have achieved in the past 22-plus years:

- The 2001 NCAA Championship, defeating Purdue in the title game, 68-66. McGraw is one of only eight active Division I coaches to guide her team to a national title.
- Two trips to the NCAA Final Four (1997 and 2001). McGraw is one of just 14 active Division I coaches to lead her team to multiple Final Four appearances.
- Seven NCAA Sweet 16 trips, all in the past 13 seasons (1997-2009). The Irish are one of only 11 programs in the nation that can make that claim.
- 19 seasons with 20-or-more victories, including 15 in the past 16 years (1993-2009). Notre Dame also has posted six 25win seasons and two 30-win campaigns in the past 12 years (1997-2008).
- 16 NCAA Tournament appearances, including a current string of 14 consecutive NCAA Tournament berths. During the present 14-year streak (1996-2009), Notre Dame has won at least one NCAA postseason game 12 times.
- 65 wins over ranked opponents, including 55 in the past 11plus seasons alone (1998-2010). In addition, 20 of those wins have come against top-10 opponents.
- 190 appearances in the Associated Press Top 25 poll, putting McGraw 13th among active Division I coaches and 22nd alltime on that list (through Jan. 25, 2010). Notre Dame also has spent 88 weeks ranked among the top 10 teams in the nation, all in the past 12-plus seasons (1997-2010).
- 11 top-four finishes in the BIG EAST Conference during Notre Dame's first 14 years in that league (1995-96 through 2008-09). The Irish also won a share of the 2001 BIG EAST regular-season title.
- 14 consecutive top-20 recruiting classes, dating to the incoming class of 1997. Notre Dame is one of just three programs in the nation that owns an active streak of that length.
- One of only four coaches in the 123-year history of Fighting Irish athletics to win 500 games at Notre Dame, joining fencing's Michael DeCicco and Yves Auriol, and baseball's Jake Kline.
- The winningest basketball coach (men's or women's) in school history, with noted men's skipper Richard "Digger" Phelps second on that list (393 wins).
- A perfect 100-percent graduation rate for all players entering the program since 1987 who have completed their athletic and academic eligibility at Notre Dame (a spotless 58-for-58 success rate, including current senior center **Erica Williamson**, who officially earned her diploma a full semester early on Jan. 3, 2010).

McGraw also ranks among the top 20 active NCAA Division I coaches with 602 career wins (reaching the 600-win milestone on Jan. 19, 2010, at Louisville in her 839th game, tying for 10th-fastest in Division I history) and a .716 all-time winning percentage.

Still, with all of those accomplishments in hand, McGraw has shown no signs of slowing down any time soon. In July 2008, the veteran head coach signed a contract extension that will keep her patrolling the Irish sidelines through the 2014-15 campaign.

"For more than 20 years, Muffet has led our program with integrity and passion, and, of course, to much success," said **Rev. John I. Jenkins, C.S.C.**, Notre Dame's president. "As we look forward to many more years together, I am confident that the excellence she has achieved on and off the court will continue."

Under McGraw's guidance, the past 14-plus seasons (1995-96 to 2009-10) have been the most successful in Notre Dame's history. The Irish have compiled an impressive 355-118 (.751) record, including a sparkling 181-57 (.761) regular-season mark in BIG EAST play, the second-best winning percentage in league history. Notre Dame also has averaged better than 24 victories per year during that span, with two 30-win seasons and six 25-win campaigns to its credit.

Success for McGraw also has meant coaching great players. During her illustrious career, the Notre Dame skipper has coached nine All-Americans, including 2001 consensus National Player of the Year **Ruth Riley**. She also has worked with five players who have been selected for USA Basketball National Teams, with those players going on to win a total of nine medals (highlighted by Riley's gold with the '04 U.S. Olympic Team). In addition, McGraw has coached 21 players who have earned all-conference recognition a total of 45 times, including 15 first-team picks who have been chosen a total of 26 times, and has helped shape several other national award winners, namely two Frances Pomeroy Naismith award recipients (**Niele Ivey** in 2001, **Megan Duffy** in 2006) and 2002 United States Basketball Writers Association (USBWA) National Freshman of the Year **Jacqueline Batteast**.

Another sign of McGraw's success has been her ability to prepare her players for the next level. No less than 18 Notre Dame cagers have gone on to play professionally (domestically or overseas), including nine who either have been drafted or signed as free agents with WNBA teams. The past nine years have seen the greatest influx of Irish talent into the WNBA, with seven Notre Dame players having been selected in the league's annual draft since 2001. Four of those players — Riley, Ivey, **Kelley Siemon** and **Ericka Haney** — were starters on the '01 Irish NCAA championship team, and five of the recent Irish WNBA draftees (Riley, Ivey, Batteast, Duffy and **Charel Allen**) earned All-America status during their careers at Notre Dame.

Dedicated to help grow and further the sport in any way possible, McGraw has helped groom 12 of her former players and/or assistant coaches who currently are serving as coaches at either the high school or college level. Of those dozen proteges, seven presently are Division I head coaches — 1988 Notre Dame graduate **Sandy Botham** (Wisconsin-Milwaukee), 1997 Notre Dame graduate and the school's all-time leading scorer **Beth (Morgan) Cunningham** (Virginia Commonwealth), **Bill Fennelly** (Iowa State), **Kevin McGuff** (Xavier), **Carol Owens** (Northern Illinois), 1991 Notre Dame graduate **Coquese Washington** (Penn State) and most recently, 1994 Notre Dame graduate **Kristin (Knapp) Cole** (New Hampshire). McGuff, Owens and Washington comprised McGraw's assistant coaching staff on the 2001 Irish NCAA national championship squad, while McGuff and Owens also were on staff for Notre Dame's run to the 1997 NCAA Final Four.

A native of West Chester, Pa., McGraw received her bachelor's degree in sociology from Saint Joseph's University (Pa.) in 1977. Following graduation, she coached for two seasons at Philadelphia's Archbishop Carroll High School where she guided her teams to a 50-3 record. McGraw then played point guard for one year with the California Dreams, a team in the since-folded Women's Professional Basketball League (WBL). She returned to her alma mater in 1980, serving as an assistant coach under **Jim Foster** (now the head coach at Chio State). Two years later, McGraw was named head coach at Lehigh University, her teams finishing 88-41 (.683) during her five-year tenure.

In 1986, she was inducted into the SJU Women's Basketball Hall of Fame, followed by her enshrinement into the Philadelphia Big Five Women's Hall of Fame in 1989. In November 2002, McGraw's alma mater came calling once again, inducting her into the SJU Athletics Hall of Fame. McGraw also was named an honorary alumna by the Notre Dame Alumni Association in 1997 and received an honorary monogram from the Notre Dame Monogram Club that same year.

McGraw and her husband, **Matt**, celebrated their 32nd wedding anniversary in 2009 and make their home in Granger, Ind. They are the proud parents of 19-year-old son **Murphy**, who is a sophomore at Indiana University.



Consensus National Coach of the Year, 2001

Naismith National Coach of the Year Finalist, 1997, 1998, 2001, 2005

Conference Coach of the Year, 1983,

1988, 1991, 2001

NCAA National Champion, 2001

NCAA Final Four 1997, 2001

NCAA Tournament 1992, 1994, 1996-2009

NIT 1989, 1991, 1995

<u>NOTE</u>: McGraw's complete bio, including year-by-year records/ results can be found on 72-77 of this year's Notre Dame women's basketball media guide.

# **\*1 Erica Solomon**

# Forward • 6-2 • So.-1V • Charleston, W.Va. (Detroit (Mich.) Country Day School)

# **Did You Know?**

- Nickname is "Rock" after her middle name (Raquel).
- Graduated from same high school that produced NBA standouts Chris Webber and Shane Battier, as well as former Irish All-America women's soccer player/current U.S. National Team member Kate (Sobrero) Markgraf, among others.
- One of seven Irish basketball players who also competed in another sport in high school — was a successful high jumper, setting school record in the event (5 ft., 6 in.).
- Ranks ninth in school history with 1.071 career blocks average.

# 2009-10 Highlights

- Collected four points, career-high-tying two assists and two steals in BIG EAST opener against Villanova.
- Played season-high 16 minutes against Charlotte, dropping in eight points.
- Turned in solid weekend at Paradise Jam, averaging 7.3 ppg. and 4.0 rpg. in three-game set.
- Tied career best with two assists, in addition to seven points, vs. #20/17 Oklahoma at Paradise Jam.
- Scored season-high nine points against South Carolina at Paradise Jam.
- Grabbed four rebounds in each of three games at Paradise Jam.
- Made season debut at #21 Michigan State after missing UAPB game with sprained ankle suffered in practice.

# **Solomon Game-by-Game**

		,								
2009-10MP	FG	3FG	FT	O-R	Α	т	в	s	Pts	
ArkPine BluffDi	d not p	lay (inju	ired)							
at Michigan St10	1-3	0-0	0-0	1-2	0	1	1	0	2	
lona9	0-2	0-0	0-0	0-0	1	0	1	1	0	
vs. San Diego St12	1-7	0-0	4-7	3-4	1	0	1	1	6	
vs. South Carolina 15	2-2	0-0	5-6	2-4	1	0	1	1	9	
vs. Oklahoma15	3-6	0-0	1-1	1-4	2	1	1	2	7	
Eastern Michigan6	0-0	0-0	0-0	0-0	0	2	1	0	0	
IPFWDi	d not p	olay								
ValparaisoDi	d not p	lay								
Charlotte16	3-6	0-1	2-2	0-0	1	3	0	0	8	
at Central Florida 5	0-1	0-0	1-2	0-0	0	0	0	0	1	
Vanderbilt4	0-0	0-0	0-0	0-0	1	0	0	0	0	P
at Purdue5	0-0	0-0	0-0	0-0	1	1	1	0	0	1
Villanova10	2-4	0-0	0-0	0-0	2	1	0	2	4	· ·
South Florida Di	d not p	lay								
at ConnecticutDi										R
at LouisvilleDi										1
West Virginia	•									·
Providence										
at Syracuse										A
at Rutgers										2
Pittsburgh										<u> </u>
at Cincinnati										
DePaul										F
at St. John's										6
at Georgetown										0
Marquette										
at Seton Hall										l F
Connecticut										1
* - game started										'
game started										
										3
										N
										3
										1
										1



# **Career Highs**

Points 15 at Boston College (11/23/08)

Rebounds 10 at Villanova (1/24/09)

## Assists

2, seven times (MR: vs. Villanova, 1/9/10)

Field Goals 6 at Pittsburgh (2/3/09)

Field Goal Attempts 11 at Pittsburgh (2/3/09)

3-Point Field Goals
None

**3-Point Field Goal Attempts** 1 vs. Charlotte (12/20/09)

### Free Throws 6, twice (MR: at EMU, 12/2/08)

### Free Throw Attempts 10 at Eastern Michigan (12/2/08)

Steals 3 at Valparaiso (12/13/08)

Blocked Shots 4 at Eastern Michigan (12/2/08)

Minutes Played 24, twice (MR: at USF, 2/17/09)

# Miscellaneous

Double-doubles	0
Double-figure scoring games .	7
20-point games	0
Double-figure rebound games	1
5-block games	
5-steal games	0

# Solomon's Career Statistics — All Games

Season	GP-GS	MinAvg.	FG-FGA	Pct.	3FG-3FGA	Pct.	FT-FTA	Pct.	Off	Def	Reb	Avg.	PF-DQ	Α	т	в	S	Pts	Avg.
2008-09	31-0	512-16.5	66-154	.429	0-0	.000	53-86	.616	70	68	138	4.5	75-0	21	44	38	17	185	6.0
2009-10	11-0	107-9.7	12-31	.387	0-1	.000	13-19	.684	7	7	14	1.3	18-0	10	9	7	7	37	3.4
TOTALS	42-0	619-14.7	78-185	.422	0-1	.000	66-105	.629	77	75	152	3.6	93-0	31	53	45	24	222	5.3

# Solomon's Career Statistics — BIG EAST Games

0010111				-			100												
Season	GP-GS	MinAvg.	FG-FGA	Pct.	3FG-3FGA	Pct.	FT-FTA	Pct.	Off	Def	Reb	Avg.	PF-DQ	Α	Т	в	S	Pts	Avg.
2008-09	16-0	260-16.3	33-73	.452	0-0	.000	18-35	.514	39	33	72	4.5	50-0	10	26	20	8	84	5.3
<u>2009-10</u>	1-0	10-10.0	2-4	.500	0-0	.000	0-0	.000	0	0	0	0.0	1-0	2	1	0	2	4	4.0
TOTALS	17-0	270-15.9	35-77	.455	0-0	.000	18-35	.514	39	33	72	4.2	51-0	12	27	20	10	88	5.2

# **\*4 Skylar Diggins**

Guard • 5-9 • Fr.-HS • South Bend, Ind. (Washington HS)

# **Awards/Honors**

- Preseason Naismith Trophy Watch List
- BIG EAST Preseason Freshman of the Year
- Paradise Jam Island Division MVP
- BIG EAST Freshman of the Week (Nov. 23, Jan. 11, Jan. 25)
   BIG EAST Weekly Honor Roll (Nov. 30)

# **Did You Know?**

- One of three McDonald's All-Americans (Peters, Schrader) and three former high school Miss Basketball selections (Schrader, Watson) on 2009-10 Irish roster.
- One of seven Irish basketball players who also competed in another sport in high school — was two-time all-conference selection in volleyball.
- Graduated sixth in her high school class (of 300 students) and has designs on a career as an orthopedic surgeon.
- Also a talented disc jockey, who often worked the tables during her spare time in high school.

# 2009-10 Highlights

- Leads team in scoring (13.3 ppg.), ranks second in steals (2.3 spg.), assists (2.6 apg.) and three-point percentage (.375), and third in free throw percentage (.762); also has two "5-5-5" games ... started past 15 games after coming off bench in first four.
- Had well-rounded effort vs. Providence with 10 points (4-7 FG), four assists, game-high three steals and three rebounds.
- Scored 15 points and nabbed team-high four steals vs. #16/11 West Virginia, tallying eight of team's first 11 points, then seven in a 2:06 span during second-half rally.
- Powered second-half surge for Irish at Louisville, scoring 15 of team-high 20 points (on 6-7 FG) in final 20 minutes.
- Had career-high five steals at #1 Connecticut.
- Registered 14 points and four rebounds in win over USF.
- Had sharp BIG EAST debut vs. Villanova with game-high 18 points (7-9 FG, 1-1 3FG, 3-3 FT).
- Chalked up 15 points, four assists and two steals in seasonhigh 37 minutes at Purdue ... had six points, steal and assist in 12-2 run bridging halftime to help Irish wipe out early 10-point deficit.
- Collected 15 points, seven rebounds (five offensive) and four assists against #18/16 Vanderbilt.
- Tallied 12 points, four rebounds and two steals in win at UCF.
- Packed stat sheet vs. Charlotte with nine points, six rebounds, five assists and three steals, her second "5-5-5" game of season.
- Shared team-high scoring honors vs. Eastern Michigan with 15 points, including go-ahead three-point play with 11:09 left and four key points in 8-0 run after final second-half media timeout.
- Named MVP of Paradise Jam Island Division after averaging 16.3 ppg., 4.7 rpg., 3.0 apg., with .538 FG% (21-39) and .545 3FG% (6-11) and leading Irish to three wins and tournament title.

# Diggins Game-by-Game

Diggins dame	;-ny-	uai	IIC						
2009-10MP	FG	3FG	FT	O-R	Α	т	в	s	Pts
ArkPine Bluff23	6-10	1-2	1-3	4-8	5	4	0	4	14
at Michigan St25	1-6	0-1	7-8	0-1	2	3	1	1	9
lona25	4-12	1-3	8-10	0-4	3	1	0	2	17
vs. San Diego St29	9-16	2-4	1-3	0-6	3	3	3	2	21
vs. South Carolina*27	6-11	0-1	0-0	2-4	2	1	0	4	12
vs. Oklahoma* 32	6-12	4-6	0-0	0-4	4	4	0	1	16
Eastern Michigan* 29	5-12	0-4	5-5	2-6	1	2	1	3	15
IPFW*25	4-8	1-1	0-0	1-3	0	3	0	2	9
Valparaiso*25	2-6	1-1	1-2	3-4	3	1	1	2	6
Charlotte*24	3-12	1-5	2-2	3-6	5	5	1	3	9
at Central Florida*26	4-10	0-2	4-5	2-4	0	5	0	2	12
Vanderbilt*	6-11	1-2	2-3	5-7	4	4	1	1	15
at Purdue*37	4-12	1-5	6-7	0-2	4	1	1	2	15
Villanova*27	7-9	1-1	3-3	1-2	2	3	0	2	18
South Florida*27	5-11	1-3	3-4	2-4	1	4	0	0	14
at Connecticut*	2-13	2-7	0-0	1-1	2	4	0	5	6
at Louisville*	8-13	2-4	2-2	2-3	2	3	1	0	20
West Virginia*	6-13	1-2	2-5	2-3	3	3	0	4	15
Providence*	4-7	1-2	1-1	0-3	4	3	1	3	10
at Syracuse									
at Rutgers									
Pittsburgh									

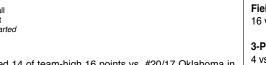
Pittsburgh at Cincinnati

DePaul

- at St. John's at Georgetown
- Marquette

at Seton Hall Connecticut

\* - game started



- Scored 14 of team-high 16 points vs. #20/17 Oklahoma in first half, connecting on all four three-point attempts in the period (finished 4-6 on 3FG).
- Made first career start vs. South Carolina at Paradise Jam, tallying 12 points and four steals.
- Dropped in season-high 21 points and added personal bests of 9-16 FG and three blocks in win over #23/24 San Diego State at Paradise Jam.
  - Scored 17 points (season-high 8-10 FT) in win over Iona.
- Made college debut vs. Arkansas-Pine Bluff with 14 points (10 in the first half), eight rebounds, five assists and four steals (her first "5-5-5" game).

# **Career Highs**

Points 21 vs. San Diego St. (11/26/09)

Rebounds 8 vs. Ark.-Pine Bluff (11/15/09)

## Assists

5, twice (MR: vs. Charlotte, 12/20/09)

Field Goals 9 vs. San Diego St. (11/26/09)

Field Goal Attempts 16 vs. San Diego St. (11/26/09)

# 3-Point Field Goals

4 vs. Oklahoma (11/28/09)

### **3-Point Field Goal Attempts** 7 at Connecticut (1/16/10)

Free Throws 8 vs. lona (11/22/09)

### Free Throw Attempts 10 vs. lona (11/22/09)

Steals 5 at Connecticut (1/16/10)

Blocked Shots 3 vs. San Diego St. (11/26/09)

Minutes Played 37 at Purdue (1/4/10)

# **Miscellaneous**

Double-doubles0
Double-figure scoring games .14
20-point games2
Double-figure rebound games0
5-assist games2
5-steal games1

# **Diggins' Career Statistics — All Games**

Season	GP-GS	MinAvg.	FG-FGA	Pct.	3FG-3FGA	Pct.	FT-FTA	Pct.	Off	Def	Reb	Avg.	PF-DQ	Α	т	в	S	Pts	Avg.
2009-10	19-15	536-28.2	92-204	.451	21-56	.375	48-63	.762	30	45	75	3.9	42-0	50	57	11	43	253	13.3
TOTALS	19-15	536-28.2	92-204	.451	21-56	.375	48-63	.762	30	45	75	3.9	42-0	50	57	11	43	253	13.3

# **Diggins' Career Statistics — BIG EAST Games**

Season	GP-GS	MinAvg.	FG-FGA	Pct.	3FG-3FGA	Pct.	FT-FTA	Pct.	Off	Def	Reb	Avg.	PF-DQ	Α	Т	в	S	Pts	Avg.
2009-10	6-6	176-29.3	32-66	.485	8-19	.421	11-15	.733	8	8	16	2.7	13-0	14	20	2	14	83	13.8
TOTALS	6-6	176-29.3	32-66	.485	8-19	.421	11-15	.733	8	8	16	2.7	13-0	14	20	2	14	83	13.8

steals (her first "5-5-5" gar

# **\*12 Fraderica Miller**

# Guard • 5-10 • So.-1V • Ellenwood, Ga. (The Marist School)

# Did You Know?

- First name is pronounced "fruh-DARE-uh-kuh" ... ٠ nickname is "Fred".
- Among team's most improved players this sea-٠ son, having already met or exceeded last year's production in nearly all categories.
- Shot team-high .636 (7-11) from floor and started ٠ twice on Notre Dame's 2009 European tour, while also finishing third on squad in steals (2.7 spg.).
- Also strong in the classroom, earning dean's list ٠ honors in spring 2009 with 3.667 semester GPA (she is enrolled in Notre Dame's Mendoza College of Business but has not yet declared a major).
- One of seven Irish basketball players who also ٠ competed in another sport in high school ran track & field, competing primarily in sprints (100m/200m/400m).

# 2009-10 Highlights

- Underwent arthroscopic surgery Jan. 18 to repair meniscus injury in left knee - timetable has not yet been established for her return.
- Had two points (first two FT of season) and two ٠ steals in BIG EAST opener vs. Villanova.
- Drove baseline for pretty reverse layup during five ٠ minutes of action at Purdue.
- Had steal, assist and forced shot clock violation ٠ in lone minute late in first half of win over #18/16 Vanderbilt.
- Nabbed career-high five steals vs. Valparaiso, adding four points and four rebounds in 15 minutes.
- Made the most of her 16 minutes vs. IPFW with ٠ six points, six rebounds, two steals, and careerhigh-tying two assists and one block.
- Collected four rebounds and first career blocked ٠ shot vs. South Carolina at Paradise Jam.
- Provided spark off bench vs. Iona with two points ٠ and three steals in 11 minutes.
- Enjoyed finest night of her career in season opener ٠ vs. Arkansas-Pine Bluff, logging personal bests in points (11), rebounds (7), field goals madeattempted (5-8), free throws made (1) and minutes played (20) ... also was her first career double-digit scoring night (scored 17 points all of last year).

# Miller's Career Statistics — All Games

Season	GP-GS	MinAvg.	FG-FGA	Pct.	3FG-3FGA	Pct.	FT-FTA	Pct.	Off	Def	Reb	Avg.	PF-DQ	Α	т	в	S	Pts	Avg.
2008-09	23-0	92-4.0	8-11	.727	0-0	.000	1-5	.200	6	7	13	0.6	25-0	8	5	0	15	17	0.7
2009-10	13-0	110-8.5	14-21	.667	0-0	.000	3-8	.375	15	13	28	2.2	13-0	9	16	2	15	31	2.4
TOTALS	36-0	202-5.6	22-32	.688	0-0	.000	4-13	.308	21	20	41	1.1	38-0	17	21	2	30	48	1.3

# Miller's Career Statistics — BIG FAST Games

	3 UUI U	U Juli	3403	Dia	LAUI UU	11163													
Season	GP-GS	MinAvg.	FG-FGA	Pct.	3FG-3FGA	Pct.	FT-FTA	Pct.	Off	Def	Reb	Avg.	PF-DQ	Α	Т	В	S	Pts	Avg.
2008-09	13-0	43-3.3	2-3	.667	0-0	.000	0-0	.000	2	4	6	0.5	10-0	5	2	0	7	4	0.3
2009-10	1-0	5-5.0	0-1	.000	0-0	.000	2-2	1.000	0	0	0	0.0	0-0	0	0	0	2	2	2.0
TOTALS	14-0	48-3.4	2-4	.500	0-0	.000	2-2	1.000	2	4	6	0.4	10-0	5	2	0	9	6	0.4

Miller Gan	ne-b	y-G	ame	)						
2009-10		FG	3FG	FT	O-R	Α	т	в	s	Pts
ArkPine Bluff		5-8	0-0	1-2	3-7	2	3	0	0	11
at Michigan St		0-0	0-0	0-0	0-0	0	0	0	0	0
lona		1-1	0-0	0-1	1-1	1	1	0	3	2
vs. San Diego St		0-0	0-0	0-0	0-0	0	0	0	0	0
vs. South Carolina		0-1	0-0	0-0	2-4	0	2	1	0	0
vs. Oklahoma		id not p	olay							
Eastern Michigan	2	0-1	0-0	0-0	1-2	0	1	0	0	0
IPFW	16	3-4	0-0	0-0	3-6	2	2	1	2	6
Valparaiso	15	2-2	0-0	0-1	2-4	2	3	0	5	4
Charlotte	13	1-1	0-0	0-0	2-2	1	2	0	1	2
at Central Florida.		1-1	0-0	0-2	1-2	0	1	0	1	2
Vanderbilt		0-0	0-0	0-0	0-0	1	0	0	1	0
at Purdue		1-1	0-0	0-0	0-0	0	1	0	0	2
Villanova		0-1	0-0	2-2	0-0	0	0	0	2	2
South Florida										
at Connecticut										
at Louisville										
West Virginia										
Providence	D	ia not p	nay (inju	irea)						
at Syracuse										
at Rutgers Pittsburgh										
at Cincinnati										
DePaul										
at St. John's										
at Georgetown										
Marquette										
at Seton Hall										
Connecticut										
* - game started										
game stanted										



# **Career Highs**

Points 11 vs. Ark.-Pine Bluff (11/15/09)

Rebounds 7 vs. Ark.-Pine Bluff (11/15/09)

## **∆**eciete

2, five times (MR: vs. Valpo., 12/12/09)

Field Goals 5 vs. Ark.-Pine Bluff (11/15/09)

### Field Goal Attempts 8 vs. Ark.-Pine Bluff (11/15/09)

**3-Point Field Goals** None

**3-Point Field Goal Attempts** None

### Free Throws 2 vs. Villanova (1/9/10)

### Free Throw Attempts 5 vs. Loyola-Chicago (12/20/08)

Steals 5 vs. Valparaiso (12/12/09)

**Blocked Shots** 1, twice (MR: vs. IPFW, 12/8/09)

**Minutes Played** 20 vs. Ark.-Pine Bluff (11/15/09)

Double-doubles0
Double-figure scoring games1
20-point games0
Double-figure assist games0
5-assist games0
5-steal games1

# **\*14 Devereaux Peters**

Forward • 6-2 • Jr.-1V • Chicago, III. (Fenwick HS)

# **Did You Know?**

- First name is pronounced "DEV-er-OH" ... nickname is "Dev".
- Has a 77-inch (6-foot-5) wingspan that, if turned vertically, would be taller than any player on Irish roster (senior center Erica Williamson is 6-foot-4).
- Peters' alma mater, Fenwick High School in Oak Park, Ill., holds a special place in Notre Dame athletics history, having produced numerous Irish greats in several sports — the most notable is 1953 Heisman Trophy John Lattner.
- One of two Irish players who had an uncle play professional football — Peters' uncle, Tom Seabron, played linebacker at Michigan and was a fifth-round draft pick of the San Francisco 49ers in 1979; Ashley Barlow's uncle, Ron, was a fullback at Kansas State and was selected by the New York Jets in the 1965 American Football League redshirt draft.
- Has registered two career "5-5-5" games, both as a rookie in 2007-08.
- Ranks third in school history with 1.74 career blocks average, and just outside Irish top 10 with 1.57 career steals average.

# 2009-10 Highlights

2008-09

2009-10

TOTALS

6-0

15-2

- Leads team in blocks (1.11 bpg.) and is third in rebounding (5.1 rpg.) ... second on tea with .516 field goal percentage in BIG EAST play.
- Offered boost off bench vs. Providence with eight ponts (4-7 FG) and four rebounds.
- Tallied six points, five rebounds and two steals at Louisville.
- Had best game since return from knee injury at #1 Connecticut, scoring team-high 12 points (6-11 FG) and grabbing eight rebounds.
- Played first BIG EAST game in 23 months vs. Villanova, finishing with six points, four rebounds and season-high three steals.

# Peters Game-by-Gam

) 1-2	0	1	2	1	2
3 3-8	2	0	4	1	7
2 4-8	3	1	2	2	6
0-4	1	1	0	3	6
2 2-4	2	1	1	0	2
2 5-8	0	1	0	2	12
2 3-5	0	0	1	2	6
0-3	0	2	0	0	0
2 1-4	0	2	0	0	8
e with six	(po	int	s. (	nar	10-
	3 3-8 2 4-8 0 0-4 2 2-4 2 5-8 2 3-5 0 0-3 2 1-4	3       3-8       2         2       4-8       3         0       0-4       2         2       2-4       2         2       5-8       0         2       3-5       0         0       0-3       0         2       1-4       0	3       3-8       2       0         2       4-8       3       1         0       0-4       1       1         2       2-4       2       1         2       5-8       0       1         2       3-5       0       0         0       0-3       0       2         2       1-4       0       2	3       3-8       2       0       4         2       4-8       3       1       2         0       0-4       1       1       0         2       2-4       2       1       1         2       2-4       2       1       1         2       2-4       2       1       1         2       3-5       0       0       1         0       0-3       0       2       0         2       1-4       0       2       0	3       3-8       2       0       4       1         2       4-8       3       1       2       2         0       0-4       1       1       0       3         2       2-4       2       1       1       0         2       2-5-8       0       1       0       2         2       3-5       0       0       1       2         0       0-3       0       2       0       0

- Packed stat sheet at Purdue with six points, gamehigh eight rebounds, three assists, two blocks and two steals ... also had defensive play of night, blocking Samantha Woods' game-tying three-point attempt in right corner with four seconds left.
- Continued return from knee surgery with seven points, eight rebounds and four blocks in 14 minutes against #18/16 Vanderbilt.
- Made first appearance in 13 months at UCF, playing 10 minutes (two points, two rebounds, two blocked shots).
- Missed first 10 games of season while rehabilitating from two-part surgery (February/May 2009) to repair torn ACL in left knee suffered on Nov. 23, 2008 at Boston College.



# **Career Highs**

Points 15 vs. Villanova (1/16/08)

Rebounds 12 vs. Connecticut (1/27/08)

Assists 4 vs. Saint Francis-Pa. (12/29/07)

Field Goals 6, four times (MR: at UConn, 1/16/10)

Field Goal Attempts 15 at Maryland (11/16/07)

3-Point Field Goals None

3-Point Field Goal Attempts None

Free Throws 8 at Richmond (1/2/08)

Free Throw Attempts 10 at Richmond (1/2/08)

### Steals 7 vs. Villanova (1/16/08)

Blocked Shots 5 vs. Miami-Ohio (11/9/07)

Minutes Played 34 at Maryland (11/16/07)

# **Miscellaneous**

Double-doubles	1
Double-figure scoring games	16
20-point games	0
Double-figure rebound games.	1
5-block games	1
5-steal games	1

# Peters' Career Statistics — All Games

102-17.0

263-17.5

Did not play (injured)

.516

.517

0-0

0-0

.000

.000

2-8

24-37

16-31

46-89

Season	GP-GS	MinAvg.	FG-FGA	Pct.	3FG-3FGA	Pct.	FT-FTA	Pct.	Off	Def	Reb	Avg.	PF-DQ	Α	Т	в	S	Pts	Avg.
2007-08	23-2	468-20.3	82-157	.522	0-0	.000	42-56	.750	57	72	129	5.6	78-5	23	40	45	39	206	9.0
2008-09	3-1	61-20.3	11-16	.688	0-0	.000	0-3	.000	3	10	13	4.3	6-0	5	4	6	5	22	7.3
2009-10	9-0	145-16.1	22-53	.415	0-0	.000	5-13	.385	19	27	46	5.1	24-0	8	9	10	11	49	5.4
TOTALS	35-3	674-19.3	115-226	.509	0-0	.000	47-72	.653	79	109	188	5.4	108-5	36	53	61	55	277	7.9
Peters	' Care	er Statis	tics —	RIG	EAST Gai	nec													
-								Det	0"	Def	Dah	A			-	P	•	Dia	A
Season		MinAvg.	FG-FGA	Pct.	3FG-3FGA	-	FT-FTA	Pct.	Off	Def	Reb	Avg.	PF-DQ	<u>A</u>		B	5	Pts	Avg.
2007-08	9-2	161-17.9	30-58	.517	0-0	.000	22-29	.759	18	34	52	5.8	37-4	8	15	13	16	82	9.1

.250

.649

11

29

17

51

28

80

4.7

5.3

14-0

<u>51-</u>4

3

11 22 15 23

2 7

34

116

5.7

7.7

# **\*15 Kaila Turner**

# Guard • 5-8 • Fr.-HS • Joliet, III. (Marian Catholic HS)

# **Did You Know?**

From the "if you can't beat 'em, join 'em" files, Turner's high school team advanced to the Illinois Class AA semifinals during her junior year (2007-08), only to be defeated by eventual champion Fenwick High School, which was led by her new Notre Dame teammate, junior forward Devereaux Peters (Turner's team came back to win the state third-place game).

# 2009-10 Highlights

- Notched assist in final minutes vs. Providence.
- Hit jumper late in game at Connecticut.
- Tied career high with four rebounds in BIG EAST debut against Villanova.
- Had best day of her young career in most recent outing vs. Charlotte, posting career highs of 11 points (4-7 FG), four rebounds and five steals in 14 minutes.
- Played career-high 14 minutes vs. Valparaiso, scoring three points.
- Chalked up five points (first career 3FG and FTs), three assists and two rebounds vs. IPFW.
- Picked up assist and steal in closing minutes of win over South Carolina at Paradise Jam.
- Saw 12 minutes of action vs. lona, collecting two points and an assist.
- Made college debut against Arkansas-Pine Bluff, knocking down a second-half jumper and dishing out a pair of assists in 11 minutes.

# **Turner Game-by-Game**

Turner Game-	by-Gan	1e						
2009-10MP	FG 3FG	i FT	O-R	Α	Т	в	s	Pts
ArkPine Bluff 11	1-2 0-1	0-0	0-1	2	2	0	0	2
at Michigan StD			0.1		4	^	0	0
lona12 vs. San Diego StD	1-4 0-2 id not play	0-0	0-1	1	1	0	0	2
vs. South Carolina4	0-0 0-0	0-0	0-0	1	0	0	1	0
vs. OklahomaD	id not play				-	-	·	2
Eastern MichiganD								
IPFW10	1-1 1-1		0-2	3	0	0	0	5
Valparaiso14	1-4 0-2		0-1	0	2	0	0	3
Charlotte14 at Central Florida11	4-7 1-3 1-2 0-0		1-4 0-0	1	3 1	0 0	5 0	11 2
VanderbiltD		. 0-0	0-0	'		0	0	2
at PurdueD								
Villanova8	1-6 0-3		0-4	1	0	0	1	2
South Florida1	0-0 0-0		0-0	0	0	0	0	0
at Connecticut2	1-1 0-0		0-0	0	0	0	0	2
at Louisville0+ West VirginiaD	0-0 0-0	0-0	0-0	0	0	0	0	0
Providence2	0-0 0-0	0-0	0-0	1	0	0	0	0
at Syracuse	0000	0-0	0-0		0	0	0	0
at Rutgers								
Pittsburgh								
at Cincinnati								
DePaul								
at St. John's								
at Georgetown Marquette								
at Seton Hall								
Connecticut								
* - game started								



# **Career Highs**

Points 11 vs. Charlotte (12/20/09)

Rebounds 4, twice (MR: vs. Villanova, 1/9/10)

Assists 3 vs. IPFW (12/8/09)

Field Goals 4 vs. Charlotte (12/20/09)

Field Goal Attempts 7 vs. Charlotte (12/20/09)

**3-Point Field Goals** 1, twice (MR: vs. Charlotte, 12/20/09)

**3-Point Field Goal Attempts** 3, twice (MR: vs. Villanova, 1/9/10)

Free Throws 2, twice (MR: vs. Charlotte, 12/20/09)

Free Throw Attempts 4 vs. Charlotte (12/20/09)

Steals 5 vs. Charlotte (12/20/09)

Blocked Shots None

Minutes Played 14, twice (MR: vs. Charlotte, 12/20/09)

# Miscellaneous

Double-doubles	.0
Double-figure scoring games	.1
20-point games	.0
Double-figure rebound games	
5-assist games	
5-steal games	.1

# **Turner's Career Statistics — All Games**

Season	GP-GS	MinAvg.	FG-FGA	Pct.	3FG-3FGA	Pct.	FT-FTA	Pct.	Off	Def	Reb	Avg.	PF-DQ	Α	Т	в	S	Pts	Avg.
2009-10	12-0	89-7.4	11-27	.407	2-12	.167	5-8	.625	1	12	13	1.1	5-0	11	9	0	7	29	2.4
TOTALS	12-0	89-7.4	11-27	.407	2-12	.167	5-8	.625	1	12	13	1.1	5-0	11	9	0	7	29	2.4

# Turner's Career Statistics — BIG EAST Games

Season	GP-GS	MinAvg.	FG-FGA	Pct.	3FG-3FGA	Pct.	FT-FTA	Pct.	Off	Def	Reb	Avg.	PF-DQ	Α	Т	в	S	Pts	Avg.
2009-10	5-0	13-2.6	2-7	.286	0-3	.000	0-0	.000	0	4	4	0.8	0-0	2	0	0	1	4	0.8
TOTALS	5-0	13-2.6	2-7	.286	0-3	.000	0-0	.000	0	4	4	0.8	0-0	2	0	0	1	4	0.8

# **\*20 Ashley Barlow**

Guard • 5-9 • Sr.-3V • Indianapolis, Ind. (Pike HS)

# **Awards/Honors**

- Midseason Wooden Award Top 20 List
- Preseason Naismith Trophy Watch List
- Preseason AP Honorable Mention All-American
- BIG EAST Preseason All-Conference Team
   BIO EAST Westwidtheren Bell (New 20, Dec. 24)
- BIG EAST Weekly Honor Roll (Nov. 23, Dec. 21)

# **Did You Know?**

- One of three returning team captains this year with Melissa Lechlitner and Lindsay Schrader.
- One of four players in school history to record 60+ steals in three consecutive seasons, along with Mary Gavin (1985-88), Coquese Washington (1989-93) and current assistant coach Niele Ivey (1997-2001) (Washington and Ivey only ones to do it in four consecutive seasons).
- Joins former All-America teammate Charel Allen (2004-08) as only Notre Dame players ever to amass 1,000 points, 500 rebounds, 200 assists and 200 steals in their careers.
- Ranks among top 10 in school history for career threepointers (111 - 7th), three-point attempts (328 - 7th), free throws (327 - 7th), free throw percentage (.800 - 6th), steals (246 - 4th), steals per game (2.16 - 4th) and double-figure scoring games (71 - 10th) ... ranks 13th all-time at Notre Dame with 1,328 points.
- Has posted nine career "5-5-5" games, including two this season (Iona and South Florida).
- Has missed only two games in college career (Dec. 2 & 7, 2008 vs. Eastern Michigan and Purdue, both due to concussion).

# 2009-10 Highlights

- Second on team in scoring (tied-11.6 ppg.), rebounding (career-high 5.6 rpg.), third in three-point percentage (.352), and tops in steals (2.4 spg.) and assist/turnover ratio (1.48).
- Dodged unfamiliar foul trouble to register 10 points and four assists in 22 minutes against Providence.
- Collected 10 points, career-high seven assists and team-high four steals in win over #16/11 West Virginia; also scored five points in 10-1 game-clinching run during final 2:21.
- Dropped in 18 points and tacked on seven rebounds at Louisville.
- Scored 10 points and added six rebounds at Connecticut.
- Stuffed stat sheet against South Florida with nine points, season-high 11 rebounds and five assists, logging her second "5-5-5" game of the year.
- Had perfect shooting day in BIG EAST opener vs. Villanova with seven points (3-3 FG, 1-1 3FG) and three steals.
- Notched 13 points (including game-clinching free throw with 2.6 seconds left) and game-high eight rebounds at Purdue.
- Had eight points and season-high-tying eight rebounds in win over #18/16 Vanderbilt.

# **Barlow's Career Statistics — All Games**

Season	GP-GS	MinAvg.	FG-FGA	Pct.	3FG-3FGA	Pct.	FT-FTA	Pct.	Off	Def	Reb	Avg.	PF-DQ	Α	т	в	S	Pts	Avg.
2006-07	32-3	810-25.3	110-254	.433	19-58	.328	90-109	.826	79	94	173	5.4	80-3	61	70	3	63	329	10.3
2007-08	34-32	898-26.4	136-290	.469	27-89	.303	111-138	.804	64	95	159	4.7	86-2	64	60	2	68	410	12.1
2008-09	29-28	955-32.9	127-317	.401	40-110	.364	74-95	.779	50	90	140	4.8	51-0	80	75	3	70	368	12.7
2009-10	19-19	513-27.0	72-162	.444	25-71	.352	52-67	.776	43	63	106	5.6	28-0	49	33	2	45	221	11.6
TOTALS	114-82	3176-27.9	445-1023	.435	111-328	.338	327-409	.800	236	342	578	5.1	245-5	254	238	10	246	1328	11.6

# Barlow's Career Statistics — BIG EAST Games

Dailov	<u>v 3 Ua</u>	ICCI JLA	<u>131103 -</u>	- DI	<u>u laji u</u>	ame	3												
Season	GP-GS	MinAvg.	FG-FGA	Pct.	3FG-3FGA	Pct.	FT-FTA	Pct.	Off	Def	Reb	Avg.	PF-DQ	Α	Т	В	S	Pts	Avg.
2006-07	16-2	408-25.5	62-137	.453	13-34	.382	35-49	.714	34	44	78	4.9	44-2	29	36	1	26	172	10.8
2007-08	16-14	433-27.1	55-133	.414	10-40	.250	55-69	.797	33	42	75	4.7	44-1	30	35	2	31	175	10.9
2008-09	16-16	533-33.3	67-172	.390	25-64	.391	48-64	.750	30	45	75	4.7	29-0	44	43	1	39	207	12.9
2009-10	6-6	178-29.7	21-48	.438	4-19	.211	18-21	.857	11	22	33	5.5	12-0	21	11	1	14	64	10.7
TOTALS	54-38	1552-28.7	205-490	.418	52-157	.331	156-203	.768	108	153	261	4.8	129-3	124	125	5	110	618	11.4

# **Barlow Game-by-Game**

<b>Barlow Game</b>	-DY-	Gall	ie						
2009-10MP	FG	3FG	FT	O-R	Α	т	в	s	Pts
ArkPine Bluff* 16	5-8	2-3	3-3	3-5	2	4	0	2	15
at Michigan St.*34	4-10	3-5	7-10	1-7	2	1	0	2	18
lona*23	3-11	1-6	1-2	2-5	3	2	0	5	8
vs. San Diego St.* 23	3-6	0-1	1-2	3-7	3	6	0	3	7
vs. South Carolina*29	5-12	2-6	2-4	4-6	4	0	0	0	14
vs. Oklahoma*30	4-8	1-3	3-3	2-6	0	1	0	3	12
Eastern Michigan* 27	1-5	1-3	2-2	0-5	3	1	0	4	5
IPFW*24	5-7	2-3	0-0	0-0	3	3	0	3	12
Valparaiso*21	2-6	2-4	5-8	1-6	3	1	0	3	11
Charlotte*21	7-12	3-4	2-3	5-8	1	1	0	1	19
at Central Florida*22	5-10	1-4	4-4	2-2	1	1	0	2	15
Vanderbilt*32	3-10	1-4	1-1	4-8	2	0	1	2	8
at Purdue*33	4-9	2-6	3-4	5-8	1	1	0	1	13
Villanova*25	3-3	1-1	0-0	0-3	2	1	0	3	7
South Florida*32	3-7	0-1	3-4	4-11	5	2	1	2	ç
at Connecticut* 30	4-13	1-6	1-2	1-6	0	3	0	2	10
at Louisville*33	6-13	2-8	4-4	2-7	3	2	0	1	18
West Virginia*	2-7	0-2	6-7	3-4	7	2	0	4	10
Providence*22	3-5	0-1	4-4	1-2	4	1	0	2	10
at Syracuse									
at Rutgers									
Pittsburgh									
at Cincinnati									
DePaul									
at St. John's									
at Georgetown									
Marquette									
at Seton Hall									
Connecticut									
* - game started									

- Logged 15 points at UCF, including pair of layups in 13-0 run at end of first half that sealed win.
- Set pace against Charlotte with game highs of 19 points (7-12 FG, 3-4 3FG) and eight rebounds.
- Tallied 11 points vs. Valparaiso, canning 100th career threepointer (8th player in ND history).
  - Chalked up 12 points (5-7 FG, 2-3 3FG) in win over IPFW.
- Piled up 12 points, six rebounds and team-high three steals in win over #20/17 Oklahoma at Paradise Jam.
- Didn't miss a beat vs. South Carolina at Paradise Jam with 14 points and team bests of six rebounds and four assists (no turnovers) ... also collected milestone 500th rebound (see note in previous section) in 100th career game.
- Had seven points, team-high seven rebounds and team-best three steals vs. #23/24 San Diego State at Paradise Jam before being sidelined with 6:19 left after cut over right eye (required seven stitches) caused by errant SDSU elbow.
- Posted ninth career five-steal game vs. Iona on the way to eighth career "5-5-5" game (first of season).
- Team-high 18 points at #21 Michigan State, including trio of three-pointers in opening five minutes.
- Efficient night in season opener vs. Arkansas-Pine Bluff with 15 points in 16 minutes.



# **Career Highs**

Points 23 vs. DePaul (1/22/08)

Rebounds 12 vs. SMU (3/23/08)

Assists 7 vs. West Virginia (1/24/10)

Field Goals 8, three times (MR: vs. DePaul, 1/22/08)

Field Goal Attempts 18, twice (MR: vs. Louisville, 2/11/09)

**3-Point Field Goals** 4 at Connecticut (2/22/09)

**3-Point Field Goal Attempts** 10 vs. Michigan State (11/29/08)

Free Throws 13 vs. Prairie View (12/28/06)

Free Throw Attempts 13 vs. Prairie View (12/28/06)

# Steals

8 vs. Cincinnati (1/31/09)

Blocked Shots 1, nine times (MR: vs. USF, 1/12/10)

Minutes Played 39 at Villanova (1/24/09)

Double-doubles4
Double-figure scoring games71
20-point games7
Double-figure rebound games6
5-assist games8
5-steal games9

# **\*21 Natalie Novosel**

# Guard • 5-11 • So.-1V • Lexington, Ky. (Lexington Catholic HS)

# Did You Know?

- One of most improved players on Irish roster, with ٠ highly-productive off-season including a sharper three-point shot and increased athleticism.
- Her 45 steals last season were eighth-most by Irish ٠ freshman, and marked third consecutive season a Notre Dame rookie had 40+ steals (Barlow 63/ Lechlitner 40 in 2006-07; Mallory 42 in 2007-08).
- Ranked third on team in scoring (11.3 ppg.) during ٠ May 2009 European tour, while also leading team in steals (3.3 spg.) and adding 5.0 rpg.
- Has a twin brother, Nathan, who is a sophomore ٠ on the men's basketball team at Division III University of Rochester (N.Y.); older sister, Shannon, just completed career at University of Evansville in 2009.

# 2009-10 Highlights

- Fourth on team in steals (1.74 spg.) ... started first four games (first starts of her career) ... has one "5-5-5" game this year.
- Ignited Notre Dame attack against Providence with ٠ season-high-tying 12 points (4-7 FG), game-high five assists and four rebounds in 20 minutes.
- ٠ Important contributor in win over #16/11 West Virginia with eight points (3-4 FG), including four in game-changing 16-3 second-half run.
- Made impact at defensive end of court at Louisville, fueling 16-4 run to end first half with three points and a steal.
- Matched season high with 12 points (5-7 FG, 1-1 3FG) against South Florida, including seven in 19-3 second-half run.
- Had productive BIG EAST opener vs. Villanova ٠ with six points and two steals.
- Added eight points and three steals at UCF.
- Had eight points (career-high 6-6 FT) and four ٠ steals against Charlotte.
- Notched season-high 12 points, along with four ٠ assists and three steals against Valparaiso.
- Returned to double digits in scoring column vs. ٠ IPFW (10 points), while adding six rebounds and four assists.

# Novosel Game-by-Game

NUVUSEI Udille	- 10 y	-uai	IIC						
2009-10MP	FG	3FG	FT	O-R	Α	т	в	s	Pts
ArkPine Bluff*24	4-8	0-1	2-4	2-4	6	7	0	4	10
at Michigan St.* 12	2-4	0-1	2-2	1-1	3	1	1	2	6
lona*23	2-7	1-1	3-4	1-3	0	1	1	5	8
vs. San Diego St.* 16	1-4	0-1	0-2	2-2	1	0	0	3	2
vs. South Carolina 17	1-4	1-2	0-0	0-3	0	1	0	0	3
vs. Oklahoma14	3-5	0-1	2-2	0-2	1	3	1	0	8
Eastern Michigan32	2-5	0-0	3-4	1-8	5	2	0	1	7
IPFW19	4-7	1-1	1-3	1-6	4	3	0	2	10
Valparaiso25	4-8	1-3	3-4	2-4	2	з	0	3	12
Charlotte 16	1-4	0-1	6-6	2-2	1	5	0	4	8
at Central Florida 18	3-6	0-0	2-3	1-3	2	1	1	з	8
Vanderbilt8	0-3	0-1	1-2	0-0	1	0	0	0	1
at Purdue4	0-1	0-0	0-0	1-1	0	0	0	0	0
Villanova20	2-5	0-0	2-2	0-1	1	0	0	2	6
South Florida18	5-7	1-1	1-1	0-2	1	2	0	1	12
at Connecticut10	0-1	0-0	0-0	0-1	1	1	0	0	0
at Louisville18	0-3	0-1	3-4	1-2	0	1	0	1	3
West Virginia 11	3-4	0-0	2-2	1-2	1	1	0	0	8
Providence20	4-7	1-1	3-6	3-4	5	3	0	2	12
at Syracuse									
at Rutgers									
Pittsburgh									
at Cincinnati									
DePaul									
at St. John's									
at Georgetown									
Marquette									
at Seton Hall									
Connecticut									
* - game started									
<ul> <li>Played seaso</li> </ul>	n-h	iah 3	32 m	inute	s v	s.	Fa	ast	ern

- Played season-high 32 minutes vs. Eastern Michigan, tying career best with eight rebounds, while adding seven points and five assists (her first career "5-5-5" game).
- Chalked up eight points off the bench in 14 minutes ٠ in win over #20/17 Oklahoma at Paradise Jam.
- Tossed in eight points and tied career high with five steals in win over lona.
- Made first career start in season opener vs. ٠ Arkansas-Pine Bluff, tallying 10 points, career-high six assists and four steals.



# **Career Highs**

Points 19 vs. Rutgers (1/27/09)

Rebounds 8, twice (MR: vs. E. Michigan, 12/2/09)

**∆**eciete

6 vs. Ark.-Pine Bluff (11/15/09)

Field Goals 7, twice (MR: vs. Louisville, 2/11/09)

Field Goal Attempts 11, twice (MR: vs. Louisville, 2/11/09)

**3-Point Field Goals** 1, six times (MR: vs. Providence, 1/27/10)

3-Point Field Goal Attempts 3 vs. Valparaiso (12/12/09)

Free Throws 6, twice (MR: vs. Charlotte, 12/20/09)

Free Throw Attempts 8, twice (MR: at DePaul, 1/6/09)

Steals 5, twice (MR: vs. lona, 11/22/09)

Blocked Shots 1, seven times (MR: at UCF, 12/29/09)

**Minutes Played** 

33 at Eastern Michigan (12/2/08)

# Miscellaneous

Double-doubles0
Double-figure scoring games14
20-point games0
Double-figure rebound games0
5-assist games3
5-steal games2

# Novosel's Career Statistics — All Games

Season	GP-GS	MinAvg.	FG-FGA	Pct.	3FG-3FGA	Pct.	FT-FTA	Pct.	Off	Def	Reb	Avg.	PF-DQ	Α	т	в	s	Pts	Avg.
2008-09	31-0	638-20.6	74-150	.493	1-10	.100	65-90	.722	44	45	89	2.9	57-0	47	60	3	45	214	6.9
2009-10	19-4	325-17.1	41-93	.441	6-16	.375	36-51	.706	19	32	51	2.7	36-0	35	35	4	33	124	6.5
TOTALS	50-4	963-19.3	115-243	.473	7-26	.269	101-141	.716	63	77	140	2.8	93-0	82	95	7	78	338	6.8

# Novosel's Career Statistics — BIG EAST Games

Season	GP-GS	MinAvg.	FG-FGA	Pct.	3FG-3FGA	Pct.	FT-FTA	Pct.	Off	Def	Reb	Avg.	PF-DQ	Α	Т	В	S	Pts	Avg.
2008-09	16-0	341-12.3	42-85	.494	0-1	.000	34-48	.708	22	22	44	2.8	34-0	28	30	2	29	118	7.4
2009-10	6-0	97-16.2	14-27	.519	2-3	.667	11-15	.733	5	7	12	2.0	6-0	9	8	0	6	41	6.8
TOTALS	22-0	438-19.9	56-112	.500	2-4	.500	45-63	.714	27	29	56	2.5	40-0	37	38	2	35	159	7.2

# **\*22 Brittany Mallory**

# Guard • 5-10 • Jr.-1V • Baltimore, Md. (McDonogh School)

# **Did You Know?**

- Nickname is "Chip", which she gained during summer school prior to her freshman year — its origin is a bit fuzzy and depends on which of her teammates you're talking to.
- Earned certificate of merit for participation in Notre Dame's Rosenthal Leadership Institute during the 2007-08 academic year.
- One of two ND players (along with Devereaux Peters) coming off torn ACLs in their left knees suffered in first month of 2008-09 season.
- ♦ One of seven Irish basketball players who also competed in another sport in high school — was a two-time honorable mention All-America lacrosse midfielder and was named to the 2006 high school All-Tewaaraton Team; in fact, she was actively recruited by several Division I schools to play lacrosse, but chose to focus solely on basketball at Notre Dame.

# 2009-10 Highlights

- Averaging career-high 8.2 points and 3.1 rebounds per game ... ranks third on team in steals (1.84 spg.), fourth in assists (2.4 apg.) and fifth in three-point percentage (.333) ... also has team-high three "5-5-5" games (first of her career) this season.
- Tallied five points and four rebounds in win over #16/11 West Virginia, hitting pair of FT with 8:51 left to give Irish lead and cap 13-point second-half comeback.
- Registered seven points, four assists and game-high three steals against South Florida.
- Played first BIG EAST game in 22 months against Villanova, collecting eight points and game highs of three assists (no turnovers) and three steals.
- Had seven points, four rebounds (three offensive) and three assists at Purdue.
- Good all-around effort vs. #18/16 Vanderbilt with eight points, five rebounds and team-high five assists ... hit two 3FG in 10 seconds midway through first half to erase early eight-point deficit.
- Led Irish with 16 points, four rebounds and five steals in 18 minutes at UCF.
- Packed stat sheet vs. Charlotte with eight points, career-high seven assists, four rebounds and four steals.
- Erupted for career-high 22 points (7-13 FG, 3-5 3FG) in 20 minutes vs. Valparaiso, also notching her first career "pointa-minute" game.
- Another balanced effort in win over IPFW with nine points, four rebounds and four steals in season-high 28 minutes.
- Could make solid argument for her inclusion on Paradise Jam Island Division All-Tournament Team after averaging 10.7 ppg., 4.0 rpg., with .500 FG% (11-22).
- Played 26 minutes off bench vs. #20/17 Oklahoma at Paradise Jam and responded with 15 points, career-high-tying seven rebounds, and season-best five assists.

# Mallory's Career Statistics — All Games

Season	GP-GS	MinAvg.	FG-FGA	Pct.	3FG-3FGA	Pct.	FT-FTA	Pct.	Off	Def	Reb	Avg.	PF-DQ	Α	т	В	s	Pts	Avg.
2007-08	33-0	533-16.2	64-187	.342	34-122	.279	46-57	.807	26	46	72	2.2	52-0	29	36	3	42	208	6.3
2008-09	7-3	154-22.0	21-45	.467	7-20	.350	8-13	.615	5	18	23	3.3	15-0	20	9	1	11	57	8.1
2009-10	19-0	358-18.8	52-127	.409	18-54	.333	33-46	.717	18	40	58	3.1	37-0	45	32	2	35	155	8.2
TOTALS	59-3	1045-17.7	137-359	.382	59-196	.301	87-116	.750	49	104	153	2.6	104-0	94	77	6	88	420	7.1

# Mallory's Career Statistics — BIG EAST Games

Indito	<u> </u>		10100																
Season	GP-GS	MinAvg.	FG-FGA	Pct.	3FG-3FGA	Pct.	FT-FTA	Pct.	Off	Def	Reb	Avg.	PF-DQ	Α	Т	в	S	Pts	Avg.
2007-08	16-0	246-15.4	30-73	.411	21-55	.382	24-30	.800	9	15	24	1.5	24-0	14	20	2	16	105	6.6
2008-09		C	id not play	(injured	1)														
2009-10	6-0	98-16.3	7-27	.259	2-10	.200	10-12	.833	2	5	7	1.2	13-0	11	5	0	9	26	4.3
TOTALS	22-0	344-15.6	37-100	.370	23-65	.354	34-42	.810	11	20	31	1.4	37-0	25	25	2	25	131	6.0

# **Mallory Game-by-Game**

manory Game	-ny-	uan	IC						
2009-10MP	FG	3FG	FT	O-R	Α	т	в	s	Pts
ArkPine Bluff19	4-7	2-4	0-0	2-6	3	2	1	6	10
at Michigan St17	2-6	1-3	0-0	1-2	1	4	0	1	5
lona15	4-6	1-2	0-0	3-4	3	1	0	2	9
vs. San Diego St21	4-5	1-2	6-8	1-2	1	2	0	0	15
vs. South Carolina 20	1-5	0-3	0-0	0-3	0	3	0	1	2
vs. Oklahoma26	6-12	1-3	2-3	3-7	5	1	0	0	15
Eastern Michigan 19	2-9	1-5	0-0	0-3	2	1	0	0	5
IPFW28	4-7	1-3	0-0	0-4	3	4	0	4	9
Valparaiso20	7-13	3-5	5-7	2-3	1	1	0	2	22
Charlotte22	2-6	2-5	2-2	0-4	7	2	0	4	8
at Central Florida 18	6-11	0-1	4-7	1-4	0	3	0	5	16
Vanderbilt19	2-8	2-5	2-5	0-5	5	2	1	0	8
at Purdue 16	1-5	1-3	2-2	3-4	3	1	0	1	5
Villanova17	2-4	0-0	4-5	0-0	3	0	0	3	8
South Florida22	3-9	1-4	0-0	1-1	4	1	0	3	7
at Connecticut19	0-6	0-3	3-4	1-1	1	1	0	1	3
at Louisville8	0-1	0-0	0-0	0-0	1	2	0	0	0
West Virginia15	1-3	0-1	3-3	0-4	1	1	0	0	5
Providence17	1-4	1-2	0-0	0-1	1	0	0	2	3
at Syracuse									
at Rutgers									
Pittsburgh									
at Cincinnati									
DePaul									
at St. John's									
at Georgetown									
Marquette									
at Seton Hall									
Connecticut									
* - game started									
J									

- Tallied season-high 15 points (4-5 FG, 1-2 3FG, career-high 6-8 FT) vs. #23/24 San Diego State at Paradise Jam ... made 5-6 FT in final 43 seconds to secure victory.
- Piled up nine points, four rebounds (three offensive), three assists and two steals vs. Iona.
- Saw first official action since December 2008 injury (torn ACL - left knee) with 19 minutes off bench in season opener vs. Arkansas-Pine Bluff, stuffing stat sheet with 10 points, six rebounds and career-high six steals.



# **Career Highs**

Points 22 vs. Valparaiso (12/12/09)

Rebounds 7, three times (MR: vs. Oklahoma, 11/28/09)

Assists 7 vs. Charlotte (12/20/09)

Field Goals 7, twice (MR: vs. Valparaiso, 12/12/09)

Field Goal Attempts 13 vs. Valparaiso (12/12/09)

**3-Point Field Goals** 4 vs. South Florida (2/27/08)

### **3-Point Field Goal Attempts** 8 at St. John's (3/3/08)

Free Throws

# 6, twice (MR: vs. SDSU, 11/26/09)

Free Throw Attempts 8 vs. San Diego St. (11/26/09)

Steals

6 vs. Ark.-Pine Bluff (11/15/09) Blocked Shots

1, five times (MR: vs. Vanderbilt, 12/31/09)

Minutes Played 34 at Michigan (12/10/08)

Double-doubles0
Double-figure scoring games14
20-point games1
Double-figure rebound games0
5-assist games4
5-steal games2

# **\*23 Melissa Lechlitner**

Guard • 5-7 • Sr.-3V • Mishawaka, Ind. (South Bend St. Joseph's HS)

# Awards/Honors

- Paradise Jam Island Division All-Tournament Team
- ٠ BIG EAST Weekly Honor Roll (Jan. 11)

# **Did You Know?**

- One of three returning team captains this year with Ashley ٠ Barlow and Lindsay Schrader.
- ٠ Exceptional student-athlete and Academic All-America candidate with 3.377 cumulative GPA as psychology major in Notre Dame's College of Arts and Letters; earned dean's list honors in spring 2007 with 3.75 semester GPA.
- Has designs on becoming a physical therapist, and has started internship in that field this semester (needs 80-150 hours to advance to next level of PT training).
- Has missed just one game in her college career (Jan. 2, 2007 - ankle injury).
- Ranks ninth in school history with 336 career assists.
- Has four career "5-5-5" games with 1.31 career assist/ ٠ turnover ratio.

# 2009-10 Highlights

- Averaging team-high 3.2 assists per game with 1.2 assist/ turnover ratio ... also leads team with .476 three-point percentage and .808 free throw percentage.
- Collected nine points and game-high five assists in win over ٠ Providence.
- Scored 10 of her 12 points against #16/11 West Virginia in ٠ second half, including huge three-pointer with 2:21 left and Irish up two, followed by steal that led to Ashley Barlow's three-point play 30 seconds later.
- Returned to double figures for fifth time in six games with 14 points (6-9 FG) at Louisville: scored nine points in 16-4 run to close first half that erased early 12-point deficit.
- Extended double-digit scoring streak to four games (tying career long) with 11 points and four assists vs. USF.
- Posted third consecutive double-figure scoring day with 11 points (5-10 FG) and game-high three assists vs. Villanova.
- Set the pace at Purdue with career-high 22 points (including personal-best 8-16 FG and 4-7 3FG), and canned trey with 6:23 left that put Irish ahead for good.
- Showed expert leadership in win over #18/16 Vanderbilt with 14 points, three assists and two steals ... also hit threepointer at halftime horn to highlight 12-0 run that crossed over the break and gave Irish lead for good.
- Matched season high with six assists against Valparaiso and at UCF
- Earned first career all-tournament honor at Paradise Jam with 9.3 ppg. and 3.7 apg. at event.
- Steady hand down stretch in win over #20/17 Oklahoma at Paradise Jam, playing turnover-free ball in second half.
- Chalked up 15 points (6-12 FG, 2-4 3FG) in win over South ٠ Carolina at Paradise Jam.

# Lechlitner's Career Statistics — All Games

Season	GP-GS	MinAvg.	FG-FGA	Pct.	3FG-3FGA	Pct.	FT-FTA	Pct.	Off	Def	Reb	Avg.	PF-DQ	Α	Т	в	S	Pts	Avg.
2006-07	31-0	744-24.0	68-198	.343	12-61	.197	47-62	.758	14	49	63	2.0	41-1	83	61	1	40	195	6.3
2007-08	34-1	753-22.1	71-201	.353	8-37	.216	36-47	.766	14	53	67	2.0	40-0	87	68	3	36	186	5.5
2008-09	31-31	1033-33.3	124-323	.384	22-65	.338	60-73	.822	17	64	81	2.6	55-0	106	77	2	38	330	10.6
2009-10	19-19	534-28.1	56-151	.371	20-42	.476	21-26	.808	5	28	33	1.7	21-0	60	50	3	27	153	8.1
TOTALS	115-51	3064-26.6	319-873	.365	62-205	.302	164-208	.788	50	194	244	2.1	157-1	336	256	9	141	864	7.5

high-tying six assists.

#21 Michigan State.

three steals.

lona.

# Lechlitner's Career Statistics — BIG EAST Games

Season	GP-GS	MinAvg.	FG-FGA	Pct.	3FG-3FGA	Pct.	FT-FTA	Pct.	Off	Def	Reb	Avg.	PF-DQ	Α	Т	В	S	Pts	Avg.
2006-07	15-0	389-25.9	46-114	.404	5-33	.152	22-30	.733	9	22	31	2.1	15-0	48	31	1	18	119	7.9
<u>2007-08</u>	16-1	361-22.6	37-105	.352	2-13	.154	18-23	.783	9	31	40	2.5	18-0	43	30	3	16	94	5.9
2008-09	16-16	551-34.4	58-168	.345	10-39	.256	38-46	.826	8	43	51	3.2	32-0	66	41	0	21	164	10.3
2009-10	6-6	176-29.3	22-55	.400	7-13	.538	6-6	1.000	2	4	6	1.0	4-0	17	18	1	6	57	9.5
TOTALS	53-23	1477-27.9	163-442	.369	24-98	.245	84-105	.800	28	100	128	2.4	69-0	174	120	5	61	434	8.2

# 

2009-10MP	FG	3FG	FT	O-R	Α	т	в	s	Pts
ArkPine Bluff*23	0-6	0-1	0-0	2-4	6	2	0	3	0
at Michigan St.*34	2-9	1-3	2-2	0-3	2	0	0	2	7
lona*27	3-7	1-3	0-0	0-2	4	2	0	1	7
vs. San Diego St.*35	3-6	0-1	2-4	0-4	6	4	0	1	8
vs. South Carolina*28	6-12	2-4	1-2	0-1	1	1	0	1	15
vs. Oklahoma*	2-8	1-3	0-0	1-1	4	5	0	1	5
Eastern Michigan* 30	2-9	1-1	3-4	0-0	4	6	0	2	8
IPFW*14	0-1	0-0	2-2	0-2	0	2	0	3	2
Valparaiso*17	1-2	1-1	0-0	0-0	6	2	1	0	З
Charlotte*23	0-4	0-0	2-2	0-3	0	2	0	1	2
at Central Florida*23	1-3	0-1	1-2	0-1	6	2	0	4	3
Vanderbilt*33	6-13	2-4	0-0	0-3	3	3	1	2	14
at Purdue*38	8-16	4-7	2-2	0-3	1	1	0	0	22
Villanova*21	5-10	1-1	0-0	0-0	3	1	0	0	11
South Florida*35	4-13	1-3	2-2	1-1	4	2	0	2	11
at Connecticut* 25	0-3	0-0	0-0	0-1	1	4	0	0	C
at Louisville*35	6-9	2-2	0-0	0-0	2	3	1	1	14
West Virginia*	4-12	2-5	2-2	0-1	2	5	0	1	12
Providence*	3-8	1-2	2-2	1-3	5	3	0	2	g
at Syracuse									
at Rutgers									
Pittsburgh									
at Cincinnati									
DePaul									
at St. John's									
at Georgetown									
Marquette									
at Seton Hall									
Connecticut									
* - game started									
3									
							_	_	
<ul> <li>Played in 100th State at Paradis</li> </ul>									

Scored seven points and added four assists in win over

Turnover-free 34 minutes to go along with seven points at

Managed game well in season-opening start vs. Arkansas-

Pine Bluff, dishing out game-high six assists and adding

# **Career Highs**

Points 22 at Purdue (1/4/10)

Rebounds 8 vs. Cincinnati (1/31/09)

Assists 9 vs. St. John's (1/16/07)

**Field Goals** 8 at Purdue (1/4/10)

**Field Goal Attempts** 19 at Marquette (1/13/09)

### **3-Point Field Goals** 4 at Purdue (1/4/10)

### 3-Point Field Goal Attempts 7, twice (MR: at Purdue, 1/4/10)

Free Throws 8 at Providence (2/17/07)

### Free Throw Attempts 9 at Providence (2/17/07)

# Steals

4, three times (MR: at UCF, 12/29/09)

**Blocked Shots** 2 vs. Marquette (2/13/08)

**Minutes Played** 

# 40, twice (MR: vs. St. John's, 1/17/09)

Double-doubles0
Double-figure scoring games40
20-point games1
Double-figure rebound games0
5-assist games22
5-steal games0

# **\*24 Lindsay Schrader**

Guard • 6-0 • 5th Yr. Sr.-3V • Bartlett, III. (Bartlett HS)

# **Awards/Honors**

- State Farm Wade Trophy Watch List
- BIG EAST Preseason All-Conference Team
- BIG EAST Weekly Honor Roll (Dec. 7, Jan. 4, Jan. 25)

# **Did You Know?**

- One of three returning team captains this year with Ashley Barlow and Melissa Lechlitner.
- Returns for fifth year of eligibility, granted by Notre Dame's Faculty Board on Athletics, after she missed 2006-07 season with torn ACL in right knee (suffered on fourth day of preseason practice).
- Future career plans include either becoming a college athletic director or opening a restaurant with her sister, Kristina.
- Only 12th player in program history to start 100 games in her career (has active string of 68 consecutive starts, beginning Jan. 16, 2008 vs. Villanova) ... also has not missed a game in college career (114 consecutive appearances and counting).
- Ranks among top 10 in school history for career rebounds (751 - 8th), field goal attempts (1,132 - 10th), minutes per game (28.6 - 7th), games started (110 - 8th) and doubledoubles by a guard (16 - 1st) ... also 16th at Notre Dame with 1.278 career points.
- Has posted three career "5-5-5" games.

# 2009-10 Highlights

- Leads team in rebounding (career-high 7.9 rpg./9.3 rpg. in BIG EAST), and ranks second in field goal percentage (career-high .557/.585 in BIG EAST) and scoring (11.6 ppg.) ... also has five double-doubles this season (three vs. ranked opponents).
- Barely missed another double-double vs. Providence, winding up with team highs of 14 points and nine rebounds.
- Rolled up fifth double-double of year (second in a row and third in four games) with game highs of 16 points (6-8 FG) and 12 rebounds vs. #16/11 West Virginia; 13 of her 16 points (and all eight FG attempts) came in second half.
- Posted fourth double-double of season with 12 points (5-6
- FG) and game-high 10 rebounds at Louisville.
  Gathered six points and team-high nine rebounds at #1
- Gathered six points and team-nigh nine rebounds at #1 Connecticut.
   Made fine of first six shafe ansight UOE as were to third.
- Made five of first six shots against USF on way to third double-double of season with game highs of 18 points (9-14 FG) and 13 rebounds.
- Shrugged off scoreless first half (due to foul trouble) at Purdue, scoring all 15 of her points (6-8 FG) after break, while adding four assists and season-high three steals ... also came up with clutch offensive rebound from missed free throw with 10.8 seconds left and Irish up by two (was fouled, made 1-2 FT).

# Schrader's Career Statistics — All Games

Season	GP-GS	MinAvg.	FG-FGA	Pct.	3FG-3FGA	Pct.	FT-FTA	Pct.	Off	Def	Reb	Avg.	PF-DQ	Α	Т	В	S	Pts	Avg.
2005-06	30-27	858-28.6	127-287	.443	4-7	.571	58-111	.523	36	126	162	5.4	55-1	52	57	11	33	316	10.5
2006-07		C	id not play	(injured	)														
2007-08	34-33	955-28.1	148-322	.460	1-2	.500	52-80	.650	71	139	210	6.2	44-1	73	63	4	54	349	10.3
2008-09	31-31	958-30.9	165-356	.463	1-3	.333	61-91	.670	63	165	228	7.4	45-1	67	72	14	43	392	12.6
2009-10	19-19	493-25.9	93-167	.557	0-1	.000	35-64	.547	49	102	151	7.9	23-0	32	35	3	12	221	11.6
TOTALS	114-110	3264-28.6	533-1132	.471	6-13	.462	206-346	.595	219	532	751	6.6	167-3	224	227	32	142	1278	11.2

Arkansas-Pine Bluff.

# Schrader's Career Statistics — BIG EAST Games

Season	GP-GS	MinAvg.	FG-FGA	Pct.	3FG-3FGA	Pct.	FT-FTA	Pct.	Off	Def	Reb	Avg.	PF-DQ	Α	Т	В	S	Pts	Avg.
2005-06	16-13	442-27.6	63-151	.417	2-5	.400	34-60	.567	19	64	83	5.2	25-0	28	27	5	16	162	10.1
2006-07		D	id not play	(injured	)														
2007-08	16-15	458-28.6	70-141	.496	0-0	.000	29-39	.744	29	71	100	6.3	22-1	36	31	3	23	169	10.6
2008-09	16-16	508-31.8	85-193	.440	0-2	.000	34-52	.654	35	93	128	8.0	23-1	31	40	8	20	204	12.8
2009-10	6-6	162-27.0	31-53	.585	0-0	.000	9-17	.529	17	39	56	9.3	5-0	11	9	1	1	71	11.8
TOTALS	54-50	1570-29.1	249-538	.463	2-7	.286	106-168	.631	100	267	367	6.8	75-2	106	107	17	60	606	11.2

# Schrader Game-by-Game

Schrader Gam	1 <b>e</b> -D	y-նն	ame						
2009-10MP	FG	3FG	FT	O-R	Α	т	в	s	Pts
ArkPine Bluff*21	5-7	0-0	1-5	1-2	2	2	0	1	11
at Michigan St.*34	6-14	0-0	0-1	4-14	1	4	1	1	12
lona*19	3-6	0-0	0-1	3-9	4	3	0	0	6
vs. San Diego St.*32	7-12	0-1	2-3	4-7	1	3	0	1	16
vs. South Carolina*23	4-7	0-0	0-3	1-5	2	0	0	1	8
vs. Oklahoma*27	3-7	0-0	5-8	3-6	0	0	0	1	11
Eastern Michigan* 33	7-13	0-0	1-2	1-7	1	3	0	0	15
IPFW*23	5-7	0-0	4-5	2-8	3	1	0	0	14
Valparaiso*20	3-5	0-0	3-3	0-8	2	6	0	0	9
Charlotte*17	2-6	0-0	0-0	1-6	0	1	0	з	4
at Central Florida*20	5-6	0-0	1-2	3-7	1	0	1	0	11
Vanderbilt*35	6-16	0-0	6-10	7-14	0	1	0	0	18
at Purdue*27	6-8	0-0	3-4	2-2	4	2	0	з	15
Villanova*19	2-5	0-0	1-2	0-3	2	0	0	0	5
South Florida*28	9-14	0-0	0-1	5-13	2	1	0	1	18
at Connecticut*27	3-9	0-0	0-0	3-9	2	3	0	0	6
at Louisville*32	5-6	0-0	2-3	1-10	2	3	0	0	12
West Virginia*32	6-8	0-0	4-8	4-12	0	0	1	0	16
Providence*24	6-11	0-0	2-3	4-9	3	2	0	0	14
at Syracuse									
at Rutgers									
Pittsburgh									
at Cincinnati									
DePaul									
at St. John's									
at Georgetown									
Marquette									
at Seton Hall									
Connecticut									
* - game started									

Led the way in win over #18/16 Vanderbilt with season highs

of 18 points and 14 rebounds, as well as two game-clinching

Efficient effort in win at UCF with 11 points (5-6 FG) and

Made 100th career start vs. Valparaiso, tallying game-high

Chipped in 14 points and game-high rebounds vs. IPFW.

Tied for team-high scoring honors vs. Eastern Michigan with

Slammed the door on comeback try by #20/17 Oklahoma at

Paradise Jam with all 11 of her points and five of six rebounds

Posted season-high 16 points and team-best seven re-

bounds in win over #23/24 San Diego State at Paradise

Snared team-high nine rebounds and shared game-high

Posted first double-double of season at #21 Michigan State

Tossed in 11 points (5-7 FG) in opening night victory over

free throws with 7.3 seconds remaining.

Nabbed season-high three steals vs. Charlotte.

15 points while also adding seven rebounds.

seven rebounds in 20 minutes.

honors with four assists vs. Iona.

with 12 points and 14 rebounds.

eight rebounds.

in second half.

Jam.

٠



# **Career Highs**

Points 29 vs. Boston College (3/19/06)

Rebounds 15 vs. Cincinnati (1/31/09)

Assists 6 vs. Connecticut (1/27/08)

Field Goals 12 vs. Boston College (3/19/06)

Field Goal Attempts 23 vs. Boston College (3/19/06)

3-Point Field Goals 1, six times (MR: at Charlotte, 12/28/08)

**3-Point Field Goal Attempts** 2 at Rutgers (1/24/06)

Free Throws 6, four times (MR: vs. Vanderbilt, 12/31/09)

## Free Throw Attempts 10, twice (MR: vs. Vanderbilt, 12/31/09)

# Steals

4 vs. Marquette (2/13/08)

Blocked Shots 3 vs. Connecticut (3/5/06)

Minutes Played

40, twice (MR: at Bowling Green, 12/5/07)

Double-doubles16
Double-figure scoring games69
20-point games6
Double-figure rebound games20
5-assist games7
5-steal games0

# **\*32 Becca Bruszewski**

Forward • 6-1 • Jr.-2V • Valparaiso, Ind. (Wheeler HS)

# Did You Know?

- Last name is pronounced "broo-SHEFF-skee" ... nickname is "Bruiser", due to her fearless, physical style of play and her penchant for leaving teammates and opponents black and blue after a practice or game.
- One of seven Irish basketball players who also competed ٠ in another sport in high school - was a three-time all-state volleyball middle blocker, who still holds school records for career kills (2,042) and blocks (452), as well as singleseason kills (657) and blocks (139).
- ٠ First Notre Dame women's basketball player from northwest Indiana, hailing from same area of state as Irish men's basketball All-America power forward Luke Harangody.

# 2009-10 Highlights

- Fourth on team in scoring (9.1 ppg.), rebounding (4.0 rpg.) and field goal percentage (.457) ... also has one "5-5-5" game (at Louisville).
- Possibly team's most efficient player despite logging just 19.5 minutes per game - were she to play a full 40 minutes, she would be averaging 18.6 ppg. and 8.2 rpg.
- Returned to double figures with 10 points against Providence.
- Collected eight points and six rebounds in win over #16/11 West Virginia.
- Notched first "5-5-5" game of career with five points, six rebounds and career-high seven assists (one turnover) at Louisville
- Piled up eight points, four rebounds and four assists in win over South Florida.
- Returned to starting lineup for BIG EAST opener vs. Villanova, scoring seven points.
- Did not play at Purdue (illness), snapping string of 43 con-٠ secutive starts and 48 consecutive games played ... third missed game of her career (out with surgically-repaired broken finger - Feb. 27 & March 1, 2008 vs. South Florida and Seton Hall).
- Chalked up 11 points, seven rebounds and three assists in win over Valparaiso.
- Led the way for Irish in win over IPFW with 18 points, ٠ career-high five assists and career-high-tying four steals in 23 minutes.
- Played only 22 minutes vs. Eastern Michigan due to foul ٠ trouble, but still scored 14 points (6-8 FG) and grabbed six rebounds.
- Snared game-high seven rebounds along with seven points in Paradise Jam victory over #20/17 Oklahoma.
- Posted first career "point-a-minute" game vs. South Carolina with 11 points in 11 minutes.
- Got Irish off and running in win over Iona, scoring 11 of her 14 points in first half.
- Led the way in season opener vs. Arkansas-Pine Bluff, recording second career double-double (19p/10r) in just 22 minutes ... also scored 500th career point in contest.

# **Bruszewski's Career Statistics — All Games**

Season	GP-GS	MinAvg.	FG-FGA	Pct.	3FG-3FGA	Pct.	FT-FTA	Pct.	Off	Def	Reb	Avg.	PF-DQ	Α	т	в	S	Pts	Avg.
2007-08	32-0	423-13.2	58-104	.558	1-2	.500	42-54	.778	37	43	80	2.5	58-0	13	31	10	16	159	5.0
2008-09	31-31	842-27.2	132-271	.487	21-56	.375	48-71	.676	31	125	156	5.0	88-2	52	53	15	33	333	10.7
2009-10	18-18	351-19.5	64-140	.457	6-23	.261	29-42	.690	33	39	72	4.0	42-1	31	26	6	16	163	9.1
TOTALS	81-49	1616-20.0	254-515	.493	28-81	.346	119-167	.713	101	207	308	3.8	188-3	96	110	31	65	655	8.1

# **Bruszewski's Career Statistics — BIG FAST Games**

DIGUE		<u>0 001001</u>	OLULIO																
Season	GP-GS	MinAvg.	FG-FGA	Pct.	3FG-3FGA	Pct.	FT-FTA	Pct.	Off	Def	Reb	Avg.	PF-DQ	Α	Т	В	S	Pts	Avg.
2007-08	14-0	171-12.2	21-35	.600	1-2	.500	21-24	.875	14	18	32	2.3	26-0	5	12	5	4	64	4.6
2008-09	16-16	458-28.6	73-158	.462	12-34	.353	30-40	.750	17	70	87	5.4	46-0	24	20	9	15	188	11.8
2009-10	6-6	128-21.3	16-48	.333	1-8	.125	9-11	.818	9	12	21	3.5	13-0	12	4	1	6	42	7.0
TOTALS	36-22	757-21.0	110-241	.456	14-44	.318	60-75	.800	40	100	140	3.9	85-0	41	36	15	25	294	8.2

Bruszewski G	ame	-by-	Gar	ne					
2009-10MP	FG	3FG	FT	O-R	Α	т	в	s	Pts
ArkPine Bluff*	8-14	0-1	3-4	6-10	2	1	0	0	19
at Michigan St.*21	2-10	0-3	1-2	2-5	1	3	0	0	5
lona*21	4-6	2-2	4-6	3-3	1	3	0	1	14
vs. San Diego St.* 16	3-5	0-1	1-3	0-0	1	1	0	2	7
vs. South Carolina* 11	5-9	0-1	1-1	3-4	0	3	1	0	11
vs. Oklahoma*20 Eastern Michigan*22	3-9	1-3 1-2	0-0 1-3	1-7	1	2 1	0 2	1	7 14
IPFW*23	6-8 7-12	0-0	4-6	1-6 2-2	5	1	2	1 4	14
Valparaiso*22	5-8	0-0	1-2	2-2	3	2	0	0	11
Charlotte*14	2-3	0-0	0-0	2-3	2	0	1	õ	4
at Central Florida* 18	2-4	0-0	4-4	0-1	2	0	0	1	8
Vanderbilt* 13	1-4	1-1	0-0	2-3	0	5	0	0	3
at Purdue D									
Villanova*18	3-5	1-1	0-0	1-1	1	0	0	1	7
South Florida*21	3-10	0-2	2-3	1-4	4	0	0	0	8
at Connecticut*	1-7	0-3	2-2	1-1	0	0	0	3	4
at Louisville*25	2-6 3-8	0-0 0-2	1-2 2-2	2-6 2-6	7 0	1 2	0 1	1	5 8
West Virginia*26 Providence*20	3-0 4-12	0-2	2-2	2-0	0	1	0	0	10
at Syracuse	412	00	22	20	Ū		Ŭ	0	10
at Rutgers									
Pittsburgh									
at Cincinnati									
DePaul									
at St. John's									
at Georgetown									
Marquette									
at Seton Hall Connecticut									
* - game started									
game stanted									



# **Career Highs**

Points 20, twice (MR: vs. Syracuse, 2/24/09)

Rebounds 12 vs. DePaul (2/8/09)

Assists 7 at Louisville (1/19/10)

**Field Goals** 9 at Boston College (11/23/08)

**Field Goal Attempts** 15 vs. Tennessee (3/30/08)

**3-Point Field Goals** 2, seven times (MR: vs. lona, 11/22/09)

3-Point Field Goal Attempts 6 vs. Minnesota (3/22/09)

### Free Throws 8 at South Florida (2/17/09)

Free Throw Attempts 12 vs. Syracuse (2/24/09)

# Steals

4, twice (MR: vs. IPFW, 12/8/09)

**Blocked Shots** 3 at Pittsburgh (2/3/09)

### **Minutes Played** 37 at Providence (2/28/09)

Double-doubles2	
Double-figure scoring games30	
20-point games2	
Double-figure rebound games2	
5-assist games2	
5-steal games0	

# **\*44 Alena Christiansen**

Guard • 5-7 • Sr.-SQ • Fort Lauderdale, Fla. (Cardinal Gibbons HS)

٠

# Did You Know?

- Walk-on who was added to roster midway through last season and has become a favorite of teammates and fans alike from the minute she first suited up for the Irish ... latest in tradition of Notre Dame walk-on success stories that also has included Karen Swanson (1999-2003), Anne Weese (2002-04) and Amanda Tsipis (2004-08).
- Outstanding student-athlete with a 3.508 cumulative GPA as a marketing major in Notre Dame's Mendoza College of Business; also named to dean's list in spring 2009 with 3.75 semester GPA.
- Spent first two years as member of Irish women's ٠ basketball team's Sixth Man Team (practice squad that is mostly comprised of male players).
- Competed in Notre Dame's world-famous Bookstore Basketball tournament in 2007 and 2008. leading team (nicknamed "Supreme Court") to '07 semifinals and '08 title game (losing in latter year to "Anthony Travel" team that included current Irish assistant coach Angie Potthoff-Barber and associate athletics director/women's basketball administrator Jill Bodensteiner); earned Sportsmanship Award after 2008 tournament.
- ٠ Extensive family legacy at Notre Dame and sister school Saint Mary's College, with nine different relatives having graduated from one of the two schools.
- Related to DeBartolo family, which has owned nu-٠ merous professional sports franchises, including NFL's San Francisco 49ers and NHL's Pittsburgh Penguins ... cousin is Jed York, currently 49ers team president, while godfather is Edward J. De-Bartolo, Jr., former 49ers owner.

# 2009-10 Highlights

- Hit late bucket and grabbed offensive rebound in BIG EAST opener vs. Villanova.
- Matched career best with two steals and six min-٠ utes, in addition to scoring two points at UCF.
- ٠ Had perfect shooting day vs. Charlotte (1-1 3FG, 2-2 FT), finishing with career highs of five points and two steals.
- Played career-high six minutes against Valparaiso, ٠ gathering one rebound.

# Christiansen's Career Statistics — All Games

Season	GP-GS	MinAvg.	FG-FGA	Pct.	3FG-3FGA	Pct.	FT-FTA	Pct.	Off	Def	Reb	Avg.	PF-DQ	Α	т	в	S	Pts	Avg.
2008-09	6-0	9-1.5	0-2	.000	0-1	.000	3-6	.500	1	0	1	0.2	1-0	0	0	0	2	3	0.5
2009-10	10-0	38-3.8	4-12	.333	2-8	.250	2-2	1.000	3	4	7	0.7	3-0	0	3	0	5	12	1.2
TOTALS	16-0	47-2.9	4-14	.286	2-9	.222	5-8	.625	4	4	8	0.5	4-0	0	3	0	7	15	0.9

# Christianson's Caroor Statistics — BIC EAST Camos

<u> </u>	<u>iaiistii</u>	<u>i ə uaite</u>	<u>fi Jlalis</u>	<u>buus</u>	<u>— Diù E</u>	HJI	<u>uaiii53</u>												
Season	GP-GS	MinAvg.	FG-FGA	Pct.	3FG-3FGA	Pct.	FT-FTA	Pct.	Off	Def	Reb	Avg.	PF-DQ	Α	т	В	S	Pts	Avg.
2008-09	4-0	3-0.8	0-0	.000	0-0	.000	2-2	1.000	0	0	0	0.0	0-0	0	0	0	0	2	0.5
2009-10	4-0	8-2.0	1-3	.333	0-1	.000	0-0	.000	1	1	2	0.5	0-0	0	2	0	0	2	0.5
TOTALS	8-0	11-1.4	1-3	.333	0-1	.000	2-2	1.000	1	1	2	0.3	0-0	0	2	0	0	4	0.5

2009-10MP	FG	3FG	FT	O-R	Α	т	в	s	Pts
ArkPine Bluff	Did not p	olay (inju	ired)						
at Michigan St	Did not p	olay							
lona5	1-1	1-1	0-0	1-1	0	0	0	0	Э
vs. San Diego St D	Did not p	olay							
vs. South Carolina 3	0-1	0-1	0-0	0-0	0	0	0	0	C
vs. OklahomaE	)id not p	olay							
Eastern Michigan	oid not p	olay							
IPFW5	0-2	0-2	0-0	1-1	0	0	0	1	C
Valparaiso6	0-1	0-1	0-0	0-1	0	0	0	0	C
Charlotte5	1-1	1-1	2-2	0-1	0	0	0	2	5
at Central Florida 6	1-3	0-1	0-0	0-1	0	1	0	2	2
VanderbiltE									
at PurdueE	)id not p	olay							
Villanova5	1-1	0-0	0-0	1-1	0	1	0	0	2
South Florida1	0-0	0-0	0-0	0-0	0	0	0	0	C
at ConnecticutE									
at Louisville 0+	0-1	0-0	0-0	0-0	0	0	0	0	C
West VirginiaE									
Providence2	0-1	0-1	0-0	0-1	0	1	0	0	C
at Syracuse									
at Rutgers									
Pittsburgh									
at Cincinnati									
DePaul									
at St. John's									
at Georgetown									
Marquette									
at Seton Hall									
Connecticut									
* - game started									

and one steal, while setting new personal highs

Saw action in final three minutes of win over South

Made season debut vs. Iona, connecting on first

field goal of her career, a three-pointer from the

deep left corner in front of the Irish bench (and

with two field goal/three-point attempts.

over a 6-3 post player) in final seconds.

Carolina at Paradise Jam.



# **Career Highs**

Points 5 vs. Charlotte (12/20/09)

Rebounds 1, eight times (MR: vs. Providence, 1/27/10)

### Assists None

Field Goals 1, four times (MR: vs. Villanova, 1/9/10)

Field Goal Attempts 3 at UCF (12/29/09)

3-Point Field Goals 1, twice (MR: vs. Charlotte, 12/20/09)

## **3-Point Field Goal Attempts** 2 vs. IPFW (12/8/09)

Free Throws 2, twice (MR: vs. Charlotte, 12/20/09)

## Free Throw Attempts 4 vs. Loyola-Chicago (12/20/08)

Steals 2, twice (MR: at UCF, 12/29/09)

**Blocked Shots** None

**Minutes Played** 6, twice (MR: at UCF, 12/29/09)

Double-doubles	.0
Double-figure scoring games	.0
20-point games	.0
Double-figure rebound games	.0
5-assist games	.0
5-steal games	.0

# **\*52 Erica Williamson**

# Center • 6-4 • Sr.-3V • Charlotte, N.C. (South Mecklenburg HS)

# Did You Know?

- Nickname is "E".
- ٠ President of Notre Dame's Student-Athlete Advisory Council (SAAC) for 2009-10 after serving as team's SAAC representative last year.
- Aiming for a career in sports broadcasting, and got started ٠ in that direction this past summer as intern in sports department at WSBT-TV (CBS affiliate) in South Bend.
- Also one of two "interns" for WBCA's national women's basketball podcast "Shootaround with Beth & Debbie," offering regular insights on 2009-10 season from a player's perspective.
- Academic All-America nominee (3.33 cumulative GPA) who ٠ graduated Jan. 3 (one semester early) with bachelor's degree in film, television & theater from Notre Dame's College of Arts and Letters (she posted perfect 4.0 GPAs in the fall and summer 2009 terms, on the heels of a 3.533 GPA in the spring of 2009); starting graduate work in spring.
- Only missed two games in college career (Nov. 19, 2006 vs. ٠ Western Michigan - knee injury; Dec. 2, 2009 vs. Eastern Michigan - coaches' decision).
- Ranks ninth in school history with 120 career blocked shots and 10th with 1.05 career blocks average.
- ٠ Has two career "5-5-5" games.

# 2009-10 Highlights

- Second on team in field goal percentage (.571) and third in blocks (0.8 bpg.) ... very efficient in her production (would be averaging 14.8 points per game if she played full 40 minutes).
- Provided major spark off the bench in win over Providence ٠ with eight points (3-4 FG) and three rebounds in season-high 18 minutes.
- Dished out season-high-tying two assists vs. USF.
- ٠ Made first start of year at Purdue, collecting season-high six rebounds in 16 minutes.
- Had two blocks and four rebounds against #18/16 Vander-٠ bilt.
- Registered 10 points (3-4 FG, 4-4 FT) and five rebounds vs. Charlotte.
- Chipped in seven points, five rebounds, two blocks and two ٠ steals against Valparaiso.
- Scored season-high 11 points, along with four rebounds and season-best three blocks in win over IPFW.
- Had four points and two assists in Paradise Jam win over South Carolina.
- Played in 100th career game in victory over #23/24 San ٠ Diego State at Paradise Jam.
- Added four points and a steal vs. Iona.
- Contributed 12 quality minutes off bench at #21 Michigan ٠ State, recording pair of blocks.

# Williamson's Career Statistics — All Games

Season	GP-GS	MinAvg.	FG-FGA	Pct.	3FG-3FGA	Pct.	FT-FTA	Pct.	Off	Def	Reb	Avg.	PF-DQ	Α	т	в	S	Pts	Avg.
2006-07	31-0	516-16.6	64-137	.467	0-0	.000	61-95	.642	59	104	163	5.3	79-1	12	40	39	18	189	6.1
2007-08	34-21	569-16.7	74-158	.468	0-0	.000	71-104	.683	75	75	150	4.4	65-0	20	34	38	13	219	6.4
2008-09	31-30	511-16.5	63-137	.460	0-0	.000	50-66	.758	47	87	134	4.3	56-0	21	33	29	14	176	5.7
2009-10	18-1	188-10.4	24-42	.571	0-0	.000	22-37	.595	12	31	43	2.4	25-0	11	11	14	6	70	3.9
TOTALS	114-52	1784-15.6	225-474	.475	0-0	.000	204-302	.675	193	297	490	4.3	225-1	64	118	120	51	654	5.7

# Williamson's Career Statistics — BIG EAST Games

Season	GP-GS	MinAvg.	FG-FGA	Pct.	3FG-3FGA	Pct.	FT-FTA	Pct.	Off	Def	Reb	Avg.	PF-DQ	Α	Т	В	S	Pts	Avg.
2006-07	16-0	277-17.3	30-71	.423	0-0	.000	33-48	.688	30	59	89	5.6	40-1	8	18	18	10	93	5.8
2007-08	16-13	312-19.5	37-82	.451	0-0	.000	49-70	.700	43	41	84	5.3	30-0	13	18	21	10	123	7.7
<u>2008-09</u>	16-16	289-18.1	45-77	.584	0-0	.000	27-37	.730	24	44	68	4.3	30-0	15	18	17	9	117	7.3
2009-10	6-0	47-7.8	5-9	.556	0-0	.000	4-7	.571	4	4	8	1.3	6-0	2	5	1	1	14	2.3
TOTALS	54-29	925-17.1	117-239	.490	0-0	.000	113-162	.698	101	148	249	4.6	106-1	38	59	57	30	347	6.4

#### •

			<b>Ie</b>					
FG	3FG	FT	O-R	Α	т	в	s	Pts
4-6	0-0	2-4	2-5	0	0	0	0	10
2-3	0-0	0-0	0-1	0	0	2	0	4
2-3	0-0	0-0	0-1	0	0	0	1	4
1-2	0-0	0-0	0-2	1	0	0	0	2
1-2	0-0	2-4	0-1	2	0	1	0	4
0-0	0-0	0-0	0-0	0	2	0	0	0
d not p	olay							
4-8	0-0	3-7	2-4	2	1	3	1	11
1-2	0-0	5-6	2-5	1	1	2	2	7
3-4	0-0	4-4	0-5	1	1	1	0	10
1-2	0-0	1-3	0-1	1	1	1	0	3
0-0	0-0	0-0	1-4	0	0	2	0	0
0-1	0-0	1-2	1-6	1	0	1	1	1
1-1	0-0	1-2	1-1	0	1	0	0	3
0-0	0-0	0-0	0-1	2	0	0	0	0
1-3	0-0	1-2	2-3	0	2	1	0	3
0-1	0-0	0-0	0-0	0	0	0	1	0
0-0	0-0	0-0	0-0	0	1	0	0	0
3-4	0-0	2-3	1-3	0	1	0	0	8
	4-6 2-3 2-3 1-2 1-2 0-0 1 not p 4-8 1-2 3-4 1-2 3-4 1-2 0-0 0-1 1-1 0-0 1-3 0-1 0-0	4-6         0-0           2-3         0-0           2-3         0-0           1-2         0-0           1-2         0-0           1-0         0-0           1-1         0-0           3-4         0-0           1-2         0-0           3-4         0-0           1-2         0-0           0-1         0-0           0-1         0-0           0-1         0-0           0-0         0-0           1-1         0-0           0-0         0-0           0-1         0-0           0-1         0-0           0-1         0-0           0-1         0-0           0-1         0-0	$\begin{array}{cccccccccccccccccccccccccccccccccccc$	$\begin{array}{cccccccccccccccccccccccccccccccccccc$	$\begin{array}{cccccccccccccccccccccccccccccccccccc$	$\begin{array}{cccccccccccccccccccccccccccccccccccc$	$\begin{array}{cccccccccccccccccccccccccccccccccccc$	$\begin{array}{cccccccccccccccccccccccccccccccccccc$

Played final eight minutes in season opener vs. Arkansas-٠ Pine Bluff, piling up 10 points and five rebounds ... would have been first "point-a-minute" game of career, but minimum 10 minutes needed.



# **Career Highs**

Points 21 vs. Georgetown (1/10/09)

Rebounds 18 at South Florida (1/13/07)

Assists 3 vs. South Florida (2/27/08)

**Field Goals** 9 at DePaul (1/6/09)

**Field Goal Attempts** 12 at Rutgers (2/19/08)

**3-Point Field Goals** None

3-Point Field Goal Attempts None

Free Throws 8 at Syracuse (2/16/08)

Free Throw Attempts 12 at Syracuse (2/16/08)

### Steals 3 at Syracuse (2/16/08)

**Blocked Shots** 5, twice (MR: vs. Syracuse, 2/24/09)

**Minutes Played** 36 vs. Oklahoma (3/25/08)

# Miscellaneous

Double-doubles ......4 Double-figure scoring games ..21 20-point games.....2 Double-figure rebound games.....6 5-block games ......2