

Notre Dame 2007-08 Men's Basketball

Notre Dame (13-3, 3-1 BIG EAST) vs.

(5/6) Georgetown (13-2, 3-1 BIG EAST)

Saturday, January 19, 2008 • 12:00 p.m. (EST) Verizon Center (20,600) • Washington, D.C.

MEDIA INFORMATION

Television: ESPN Regional: Mike Gleason (play-by-play analyst), Bob Wenzel (color analyst). Game will be shown locally in South Bend on WMYS (Channel 69), WBND (Channel 57) and WCWW (Channel 25).

Radio: Jack Nolan (play-by-play analyst)
LaPhonso Ellis (color analyst)

Notre Dame Sports Properties originates the Notre Dame Radio Network which includes: WLS 890 AM in Chicago, Ill. (Chicagoland area and Midwest); WZOW 97.7 FM and 102.3 FM in South Bend, Ind.; ESPN 950 AM in Indianapolis, Ind.; WLYV 1450 AM in Fort Wayne, Ind. and Northeast, Ind.; WLUV 96.7 AM in Rockford and DeKalb, Ill., and Beloit and Janesville, Wis.; WLUV 1520 AM in Rockford and DeKalb, Ill., and Beloit and Janesville, Wis.; WEFM 95.9 FM in Michigan City and Gary, Ind.; ESPN (WRSW) 1480 AM in Warsaw, Ind.; WAMW 107.9 FM and 1580 AM in Washington, Ind., Sirius Satellite Radio Channel 159 and www.und.com.

Real-Time Stats: Live in-game statistics are available for all home games, via the Notre Dame athletic website (www.und.com).

Notre Dame vs. Georgetown

- Notre Dame plays the first of two back-to-back BIG EAST road games as the Irish travel to Georgetown on Saturday, January 19 to face No. 5/6 Georgetown in the only regular-season meeting between the two schools. This marks the second straight year the Irish and Hoyas meet at the Verizon Center.
- The two teams met twice last year once during the regular season and in the semifinals of the BIG EAST Tournament. In the contest played during the regular season, the Hoyas handed the Irish a 66-48 setback. In the matchup at the BIG EAST Championship, Notre Dame came up short on the 84-82 battle.
- The Irish will be facing their second ranked opponent of the season in Saturday's matchup against the Hoyas
- Notre Dame rebounded on Tuesday night (January 15) from its 26-point loss at Marquette last Saturday with a come-from-behind 91-74 victory over Cincinnati. The Irish exploded for 64 second-half points (the most points by an Irish team in a half of a regulation game under head coach Mike Brey) and outscored the Bearcats 91-74 after trailing 34-27 at the break.
- Notre Dame's 26-point loss to the Golden Eagles (92-66) was the largest ever for an Irish team under head coach Mike Brey and the worst loss since since losing by 27 to Villanova (83-58) on January 16, 1999.
- Notre Dame began the conference season 2-0 following victories over West Virginia and Connecticut. It marked the fourth time since becoming a leage member in 1995-96 that an Irish team has started conference play 2-0. The other three times that Notre Dame has started off 2-0 in the BIG EAST was 1999-2000, 2003-04 and 2004-05.

2007-08 Schedule

53
56
50

U.S. VIRGIN ISLANDS PARADISE JAM -University of Virgin Islands - 5th place

(UVI	Sports and Fitness Center - Char	lotte Amalie, St. Thomas)
16	Monmouth	W, 76-33
18	Baylor	L, 64-68
19	Georgia Tech	L,69-70
24	YOUNGSTOWN STATE	W, 87-57
26	COLGATE	W. 94-63

DECEMBER

DECE	<u> MBEK</u>	
1	EASTERN MICHIGAN	W, 76-65
4	Kansas State! (ESPN)	W, 68-59
8	NORTHERN ILLINOIS	W, 108-62
22	SAN FRANCISCO	W, 84-78
29	BROWN	W, 87-54
31	NORTH FLORIDA	W, 77-58

JANUARY

DAINUE	<u>11\ 1</u>	
3	WEST VIRGINIA* (ESPN2)	W, 69-56
5	CONNECTICUT* (ESPN)	W, 73-67
12	at Marquette (15/16)*	L, 66-92
15	CINCINNATI* (ESPNU)	W, 91-74
19	at Georgetown*	12:00 p.m. (EST)
26	at Villanova*	12:00 p.m. (EST)
31	PROVIDENCE* (ESPN2)	7:00 p.m. (EST)

FEBRUARY

2	DEPAUL* (ESPNC)	6:00 p.m. (EST)
6	at Seton Hall*	7:30 p.m. (EST)
9	MARQUETTE* (ESPN)	12:00 p.m. (EST)
13	at Connecticut* (ESPNU)	7:00 p.m. (EST)
17	at Rutgers*	12:00 p.m. (EST)
21	PITTSBURGH* (ESPN/ESPN2)	7:00 p.m. (EST)
24	SYRACUSE* (CBS)	2:00 p.m. (EST)
28	at Louisville* (ESPN/ESPN2)	7:00 p.m. (EST)

MARCH

2	at DEPAUL*	1:00 p.m. (EST)
5	ST. JOHN'S*	7:30 p.m. (EST)
8	at USF* (ESPN360)	7:00 p.m. (EST)
12-15	BIG EAST Championship	Madison Square Garden
		(New York, NY)
20-23	NCAA Championship - First	and Second Rounds
27-30	NCAA Championship - Req	ionals

APRII

5 NCAA Final Four - Semifinals Alamo Dome (San Antonio, TX)
NCAA Championship - Final

! - Jimmy V Classic (Madison Square Garden)

* - BIG EAST Conference game

() - indicates Associated Press and ESPN/USA Today poll rankings at time of game





Associated Press

(Poll 11)

- 1. North Carolina
- 2. Memphis
- 3. Kansas
- 4. UCLA
- 5. Georgetown
- 6. Tennessee
- 7. Duke
- 8. Washington State
- 9. Indiana
- 10. Texas A&M
- 11. Michigan State
- 12. Butler
- 13. Marguette
- 14. Dayton
- 15. Pittsburgh
- 16. Vanderbilt
- 17. Wisconsin
- 18. Mississippi
- 19. Texas
- 20. Xavier
- 21. Miami (Fla.)
- 22. Arizona State
- 23. Rhode Island
- 24. Clemson 25. Villanova

- **ESPN/USA Today** (Poll 11)
- 1. North Carolina
- 2. Memphis
- 3. Kansas
- 4. UCLA 5. Duke
- 6. Georgetown
- 7. Tennessee
- 8. Washington State
- 9. Texas A&M
- 10. Indiana
- 11. Michigan State
- 12. Butler
- 13. Marguette
- 14. Vanderbilt
- 15. Mississippi
- 16. Pittsburgh
- 17. Wisconsin
- 18. Dayton
- 19. Texas
- 20. Xavier
- 21. Villanova
- 22. Rhode Island
- 23. Clemson
- 24. Miami (Fla.)
- 25. Arizona State
- *bold indicates 2007-08 opponents

- Notre Dame will be looking to snap a four-game losing streak to the Hoyas when it travels to Washington, D.C. The Hoyas lead the all-time series 13-10. The last Irish victory (70-64) in the series was at the Joyce Center on February 16, 2005. The last win for the Irish at the Verizon Center was on March 8, 2003, 86-80.
- · Notre Dame's win over Cincinnati on Tuesday night extended Notre Dame's school-record win streak to 31 games at the Joyce Center that includes 12 straight versus BIG EAST foes. The Irish finished with a perfect 8-0 record at home during the 2006-07 campaign during league play.
- Notre Dame's 12 consecutive wins at home versus conference foes is the longest for an Irish team since becoming a league member in 1995-96.
- After tying the school record of 24 straight victories against Eastern Michigan on December 1, the Irish broke the 30-plus year record with its win over Northern Illinois on December 8. The Irish have not lost at the Joyce Center since February 25, 2006 with an 80-72 setback to Marquette.
- · Notre Dame opened BIG EAST play with two home games which marked the first time since the joining the league that the Irish played its first two conference games at home.

Friendly Confines For Irish At Verizon Center

• Notre Dame is 8-3 all-time in games played at the Verizon Center (formerly the MCI Center) and 6-2 all-time under head coach Mike Brey (3-2 versus the Hoyas).

Games Results At the Verizon Center Under Brey:

1-27-01 vs. Georgetown	W	78-71
2-9-02 vs. Georgetown	W-4ot	116-111
12-7-02 vs. Maryland	W	79-67 (BB&T Classic)
12-8-02 vs. Texas	W	98-92 (BB&T Classic)
3-8-03 vs. Georgetown	W	86-80
1-23-05 vs. Georgetown	L	54-55
12-3-06 vs. Maryland	W	81-74
1-6-07 vs. Georgetown	L	48-66

TODAY'S PROBABLE STARTING LINEUP

2007-08 Statistics

No.	Player	Pos	Ht.	wt.	Yr.	PPG.	RPG	Notes
31	Rob Kurz	F	6-9	232	Sr.	13.8	8.3	Has registered six double-doubles following 17 pts./10 rebs. vs. Cincinnati
44	Luke Harnagody	F	6-8	251	Jr.	19.3	9.6	Averaging 24.3 points and 11.8 rebounds in BIG EAST play
2	Tory Jackson	G	5-11	193	So.	6.6	4.5	Has dished off 53 assists in last seven games (7.57 per game)
23	Kyle McAlarney	G	6-0	196	Jr.	14.9	2.1	Scored 20-plus points in five games
42	Ryan Ayers	G/F	6-8	210	Jr.	8.0	3.6	Fourth-leading scorer and has netted double figures in five contests

OFF THE BENCH

2007-08 Statistics

No.	Player	Pos	Ht.	Wt.	Yr.	PPG.	RPG	Notes
1	Tyrone Nash	G	6-8	220	Fr	1.6	2.3	Has played in eight games
5	Tom Kopko	G	6-2	180	Fr.	1.3	0.5	First year walk-on
13	Ty Proffitt	G	6-4	206	Fr.	2.0	8.0	Missed the first four games with a groin injury
20	Jonathan Peoples	G	6-3	215	So.	3.9	1.8	Has played in all 16 games; career-high 22 minutes vs. North Florida
21	Tim Abromaitis	F	6-8	224	Fr.	2.0	1.1	Career-high seven points vs. Northern Illinois
33	Zach Hillesland	F	6-9	233	Jr.	5.5	4.9	Missed North Florida game with a sprained ankle
34	Carleton Scott	F	6-7	198	Fr.			Has not played in a game this season
40	Luke Zeller	F/C	6-10	239	Jr.	4.8	2.8	Career-high 10 rebounds vs. Marquette
41	Tim Andree	F	6-8	210	So.	1.5	1.0	Second-year walk-on; Father Tim played basketball at ND (1979-83)



2007-08 BIG EAST STANDINGS

(through games of Jan. 16)

	Overall	BIG EAST
	Record	Record
Pittsburgh	15-2	3-1
Georgetown	13-2	3-1
Marquette	13-2	3-1
NOTRE DAME	13-3	3-1
Louisville	12-4	2-1
Syracuse	13-5	3-2
Cincinnati	8-9	3-2
DePaul	7-9	3-2
Villanova	12-3	2-2
West Virginia	12-4	2-2
Connecticut	11-4	2-2
Providence	11-5	2-2
USF	10-7	1-3
St. John's	7-8	1-3
Seton Hall	10-6	0-3
Rutgers	8-10	0-5

Players of the Week

Nov. 19 - Sam Young (PU)

Nov. 26 - Brian Laing (SHU)

Dec. 3 - Draelon Burns (DU)

Dec. 10 - Dominic James (MU)

Dec. 17 - Joe Alexander (WVU)

Dec. 24 - Levance Fields (PU)

Dec. 31 - Paul Harris (SU)

Jan. 7 - Luke Harangody (ND)

Jan. 14 - Deonta Vaughn (UC)

Rookies of the Week

Nov. 19 - Donte Green (SU)

Nov. 26 - Donte Green (SU)

Dec. 3 - Dominique Jones (USF)

Dec. 10 - Dominique Jones (USF)

Dec. 17 - DeJuan Blair (PU)

Dec. 24 - DeJuan Blair (PU)

Dec. 31 - Dar Tucker (DU)

Jan. 7 - Donte Greene (SU)

Jan. 14 - DeJuan Blair (PU)

Notre Dame Weekly Honor Roll Honorees

Luke Harangody (Nov. 26 and Dec. 10)

Kyle McAlarney (Dec. 3)

Rob Kurz (Dec. 31)

This And That

- Notre Dame will be facing its first top-five opponent since defeating No. 4/5 Alabama, 99-85, at the Joyce Center on Dec. 7, 2006.
- Notre Dame's last road win against a top-five opponent (not on a neutral court) was a 66-65 victory over No. 4/3 Syracuse at the Carrier Dome on Feb. 17, 1990.

Success On And Off The Court

• The 2007 fall semester grades are in and the Irish once again achieved great success in the classroom with the team compiling an overall 3.135 grade point average for the semester which marked the sixth time in eight semesters that the Irish finished with a combined 3.00 or better. Nine of 14 players earned a 3.000 or better — Tim Abromaitis (3.500), Tim Andree (3.479), Ryan Ayers (3.067), Luke Harangody (3.250), Zach Hillesland (3.654), Tory Jackson (3.333), Tom Kopko (3.733), Tyrone Nash (3.000) and Luke Zeller (3.500).

Series Record vs. Georgetown

• Georgetown has won four straight against the Irish and leads the all-time series 13-10. Since the two teams have faced each other in BIG EAST play (both regular season and tournament action), Notre Dame is 8-12 versus the Hoyas.

Notre Dame In The Top 20 Of NCAA Statistics

• Notre Dame ranks in the top five of the NCAA statistics in two categories: assists (5th-19.3) and rebounding margin (5th-10.3).

No Lineup Changes

· Notre Dame's starting lineup of fowards Rob Kurz and Luke Harangody and quards Ryan Avers, Tory Jackson and Kyle McAlarney have been the starting five in all 15 games for the Irish. In fact, only **Zach Hillesland** (one game vs. North Florida) and Ty Proffitt (four games vs. Long Island, Monmouth, Baylor and Georgia Tech) have missed games due to injury. Hillesland was held out of the Monday's game against North Florida with an ankle sprain, while Proffitt missed four games due to a groin injury suffered in practice.

Now That's Something To Talk About

• Notre Dame's current record-setting 31-game home win streak spans three seasons — the final two games played during the 2005-06 campaign, the entire 2006-07 season and 10 games in 2007-08. Here's a look at the dominance of the Irish during its present win streak:

	Notre Dame	<u>Opponents</u>
FG Percentage	877-1816 (.483)	727-1879 (.387)
3-FG Percentage	274-659 (.416)	195-596 (.327)
Points/Avg.	2,604 (84.0 ppg.)	1,964 (63.4 ppg.)

Margin of Victory +640 points (+20.6)

Notes: Notre Dame has shot .500 or better in 14 of 31 games

Notre Dame opponents have shot .500 or better in 3 of 31 games

24 wins by 10-plus points 13 wins by 20-plus points 9 wins by 30-plus points 5 wins by 40-plus points

1 win by 50-plus points



2007-08 Notre Dame Men's Basketball Teleconferences

10:00 a.m. (EST) Phone Number: (317) 263-8800 Passcode: 401575

Thursday, January 24, 2008 Tuesday, January 29, 2008 Thursday, February 7, 2008 Wednesday, February 20, 2008 Tuesday, February 26, 2008 Tuesday, March 4, 2008

2007-08 BIG EAST Teleconferences

Jan. 10, Jan. 24, Feb. 7 and Feb. 21

11:00 a.m.	Tom Crean (Marquette)
11:08 a.m.	Bob Huggins
	(West Virginia)
11:16 a.m.	Stan Heath (South Florida)
11:24 a.m.	Jim Clahoun (Connecticut)
11:32 a m	Norm Roberts (St. John's)

11:48 a.m. Bobby Gonzalez

11:40 a.m.

11:48 a.m.

11:56 a.m.

(Seton Hall)

Tim Welch (Providence)

Jim Boeheim (Syracuse)

Fred Hill (Rutgers)

11:56 a.m. Rick Pitino (Louisville)

Jan. 17, Jan. 31, Feb. 14 and Feb. 28

11:00 a.m.	Jay Wright (Villanova)
11:08 a.m.	Mike Brey (Notre Dame)
11:16 a.m.	Jerry Wainwright (DePaul)
11:24 a.m.	John Thompson, III
	(Georgetown)
11:32 a.m.	Mick Cronin (Cincinnati)
11:40 a.m.	Jamie Dixon (Cincinnati)

A Tale Of Two Halves

- The first and second halves for Notre Dame against Cincinnati in its 91-74 victory on Tuesday night couldn't have been more different than night and day. In the first half, the Irish trailed 34-27 at the break (the first time they had trailed at home at halftime this season) after shooting only 24.0 percent from the field (6-25). In the second-half, the Irish outscored the Bearcats 64-40 as they shot 69.2 percent (18-26) from the field, 66.7 percent (6-9) from three-point range and 84.6 percent (22-26) from the free throw line.
- Luke Harangody scored 24 of his game-high 25 points in the second half. It was the largest scoring output by and Irish player in a half since Chris Thomas scored 27 of 39 points in the second half of a 77-66 victory over Saint Louis on March 22, 2004.
- The 64 points in the second half were the most points by an Irish team in a half of a regulational game under head coach Mike Brey.
- The six first-half field goals matched the fewest ever scored by an Irish team in a half under Brey.

Staying Ahead

- Prior to last Saturday's loss at Marquette, Notre Dame had not trailed at halftime of a game this season and its largest deficit of the season was against Baylor at the Paradise Jam (67-62) with 13 seconds to play in the contest. Against the Golden Eagles, the Irish never led in the contest and trailed by as many as 30 points in the second half.
- Against Cincinnati on Tuesday night, the Irish only led for a combined 1:37 of the first half and did not take the lead for good until the 15:31 mark of the second half.
- In fact, up until that game, Notre Dame had only trailed for 6:13 of a possible 400 minutes in its first 10 home games.

Valuing The Basketball

• In its back-to-back wins over Colgate and Eastern Michigan, Notre Dame committed just eight and nine turnovers, respectively, marking the only time this season that the Irish had fewer than 10 turnovers in back-to-back contests. In the Irish win over Brown on December 29, the Irish had seven turnovers, including just one in the first half. Two of the strengths of Notre Dame basketball teams under head coach Mike Brey have been distributing and taking care of the basketball. The Irish are averaging 19.3 assists per game and 13.8 turnovers for a 1.39 assists-to-turnover ratio. Notre Dame has dished off 20 or more assists in six games this season. The 24 turnovers committed by Notre Dame in the loss at Marquette were the most ever for for an Irish team under head coach Mike Brey.

Double The Pleasure

- For the second time this season, **Luke Harangody** had a string of three consecutive double-doubles. His string started with his 29-point and 16-rebound performance against West Virginia, followed by 14 points and 10 boards against Connecticut and 29 points and 14 rebounds at Marquette. He posted three consecutive double-doubles for the first time in his career in wins over Kansas State, Northern Illinois and San Francisco. During the three-game streak, he had 19 points and a then career-high 14 boards versus Kansas State, netted 14 points and grabbed 12 boards versus Northern Illinois and finished with 23 points and 10 rebounds against San Francisco. He has eight double-doubles on the season and eight in the last 12 contests.
- Haranogdy registered his best performance ever in an Irish uniform with career-highs of 29 and 16 rebounds versus West Virginia. He connected on 11-16 shots from the field and made good on his first seven field goal attempts.
- For the second time in his career **Rob Kurz** registered back-to-back double-doubles with 15 points and 11 rebounds versus Brown and a season-high 23 points and career-high 13 boards against North Florida. Last season, Kurz had consecutive double-doubles



Notre Dame's Records in 2007-08 when ...

Played at the Joyce Center	. 11-0
Played on the road	0-1
Played at a neutral site	2-2
BIG EAST Conference record (all games)	3-1
Non-Conference record	.10-2
Leading at halftime	12-2
Trailing at halftime	1-1
Tied at halftime	
Playing an overtime game	
Shoots .500 or better	
Shoots .500 or less	
Opponent shoots .500 or less	
Shoots better than opponent	
Shoots worse than opponent	
Shoots same as opponent	
Makes more free throws than opponent	
Makes less free throws than opponent	
Same number of free throws	۰۰۰۷
Outrebounds opponents	
Outrebounded by opponents	
Has more turnovers than opponent	
Has fewer turnovers than opponent	
Had same number of turnovers	
Bench outscores opponent's bench	
Outscored by opponent's bench	
Bench points are the same	
Plays a ranked opponent	0-1
Makes 10 or more three-pointers	
No Notre Dame player fouls out	
One Notre Dame player fouls out	
Two or more Notre Dame players foul out	0-0
Wears White Uniforms	
Wears Blue Uniforms	
Wears Gold Uniforms	0-0
Wears Black Uniforms	
Plays in an In-Season Tournament	
Plays on Television	4-3
Plays in November	4-2
Plays in December	6-0
Plays in January	3-1
Plays in February	0-0
Plays in March	
Plays in Day Games	3-1
Plays in Night Games	
Plays on Sundays	
Plays on Mondays	
Plays on Tuesdays	
Plays on Wednesdays	
Plays on Thursdays	
Plays on Fridays	
Plays on Saturdays	
Final Margin is 5 points or less	
Final Margin is 6-10 points	
Final Margin is 11-20 points	
Final Margin is more than 20 points	
Has a player score 20-plus points	
Has a player score 20-plus points	
Scores 59 points or less	
Scores 70 70 points	
Scores 70-79 points	
Scoring 80-89 points	
000111U 3U-DIUS DUITIS	…ວ-ປ

versus Alabama, Elon and Portland. He has six doubles this season and 16 during his career.

• The last Irish player to register four consecutive double-doubles was Ryan Humphrey in 2001-02 when he ended his career a double-double in the final 11 games of his career.

Record-Setting Home Performance

• Notre Dame put an exclamation point on its record-setting 25th consecutive wins at the Joyce Center on December 8. In the 108-62 win over Northern Illinois, the 108 points were the most points scored by the Irish under head coach Mike Brey in a regulation games (ND scored 116 vs. Georgetown in a four overtime contest in 2002), while the 46-point margin of victory was the third-largest during the Brey era. In addition, Notre Dame shot a blistering 72.0 percent from the field in the first half which marked the best shooting performance by an Irish team in the first half under Brey. The Irish also owned a 52-27 advantage on the boards.

Tough Tory

• Tory Jackson suffered a cornea abrasion in his right eye late in the first half of Notre Dame's win over Connecticut on January 5. Jackson returned to play all 20 minutes of the second half and finished the game with 11 assists (matching a careerhigh), six points, seven rebounds and four steals. He hit two key free throws with 1:52 to play which gave the Irish a six-point lead.

McAlarney Shines On The Big Stage

• Staten Island native **Kyle McAlarney** made his return to New York City and Madison Square Garden a happy one on December 4 as he led his Irish to a 68-59 victory over Kansas State. McAlarney finished with 18 points in the contest on 6-13 shooting from the field (2-5 from three-point range). He scored 14 points in the second, including nine straight in the final 2:10 of the contest. McAlarney nailed a three-pointer with 1:30 to play and converted four key free throws down the stretch.

McAlarney Shines - Part II

• Kyle McAlarney netted a career-high 32 points in the win over Connecticut which was the first 30-plus performance of his career and the first time this season that an Irish player had topped the 30-point. He was 13-19 from the field and 6-7 from three-point range. The Notre Dame player to scored 30-plus points in a game was Russell Carter (32 points in a 71-68 loss to St. John's at Madison Square Garden on January 23, 2007).

Unstoppable Luke

• Luke Harangody leads the Irish in scoring and rebounding averaging 19.3 points and 9.6 rebounds. He leads the team with eight doubles and owns a 14-game double-figure scoring streak — the longest on the team and in his career. He has netted double figures in all but one game (Monmouth) and has finished with 10 or more rebounds in eight games. Harangody also tops the Irish with eight games of 20 or more points.

Twenty Something

- Luke Harangody's string of three consecutive games with 20-plus points ended against Colgate when he finished with 11 points and seven rebounds in 19 minutes of action. Prior to that game, he had registered 20-plus points in three consecutive games Baylor (22), Georgia Tech (22) and Youngstown State (25) for the first time in his career.
 - Kyle McAlarney also had a three-game 20-plus point outing streak of his own





Miscellaneous Irish Stats...

Career Games In Double Figures: Rob Kurz 38 Luke Harangody 37 Kyle McAlarney 21 Tory Jackson 13 Zach Hillesland 7 Luke Zeller 6 Ryan Ayers 6
Career Games With 20-Plus Points: Luke Harangody 11 Kyle McAlamey 6 Rob Kurz 5 Tory Jackson 2
Career Games With 10-Plus Rebounds: Rob Kurz
Career Games With 10-Plus Assists: Tory Jackson
Career Double-Doubles:Rob Kurz16Luke Harangody14Zach Hillesland3Tory Jackson1
Number of Career Games Led Irish In Rob Kurz Scoring 11 Rebounds 28 Blocks 38 Steals 12 Assists 7
Luke Zeller Rebounds 3 Blocks 11 Steals 2
Kyle McAlarney 20 Assists 6 Scoring 6 Steals 10
Ryan Ayers 6 Steals 6 Blocks 7 Rebounds 1
Zach Hillesland Rebounds 5 Blocks 7 Steals 3 Assists 1
Luke Harangody 12 Scoring 12 Rebounds 14 Steals 7 Blocks 9 Steals 3
Tory Jackson 29 Assists 27 Rebounds 1 Blocks 1
Jonathan Peoples Steals 3 Assists 1
Tyrone Nash Steals 1 Blocks 1
Tim Abromaitis Blocks

that came to an end against Kansas State. McAlarney registered his first 20-point outing of the season against Youngstown State when he tallied 23 points (a then career best). He followed that up with another career-high outing for the second time in as many games when tallied 25 points versus Colgate. In the Eastern Michigan outing, McAlarney led the Irish for the second straight game with a 21-point performance.

- The last Irish player to score 20-plus points in three consecutive outings was Russell Carter during the 2006-07 campaign when he netted 27 against Alabama, 21 versus Elon and 28 against Portland.
- The last Irish player to net 20-plus points in four consecutive outings was Chris Thomas in 2003-04 (his junior year) versus Pittsburgh (23 points), Connecticut (31 points), Seton Hall (26 points) and Syracuse (25 points).

One Is A Lonely Number

• **Rob Kurz** is the lone senior among the 14 players on this year's Irish roster. The last time Notre Dame had only one senior on the roster was during the 1983-84 when Cecil Rucker was the only senior member of that team that consisted of four juniors, five sophomores and three freshmen. The 1988-89 Irish squad featured no seniors on that team and was comprised of five juniors, two sophomores and five freshmen.

Elite Company

• Notre Dame joined an elite group last year when it registered its 1,600th win against Providence on February 15, 2007. In its 103rd season, Notre Dame has 1,618 victories. Only 12 other schools have reached the mark: Kentucky, North Carolina, Kansas, Duke, Syracuse, Temple, St. John's, Pennsylvania, Indiana, Utah and UCLA.

Eight Straight Postseason Appearances

• Notre Dame's appearance in last year's NCAA tournament field marks the fourth NCAA berth for the Irish in seven years. Since 2000, Notre Dame has appeared in either the NCAA or NIT tournaments each of the last eight years. The Irish played in the 2000 NIT and then earned consecutive NCAA tournament berths — 2001, '02, '03 — followed by NIT appearances in '04, '05 and '06. This current postseason streak matches the longest stretch since making eight straight from 1983-90 (NIT in 1983 and '84 and NCAA from 1985-90).

Four 20-Win Seasons Under His Belt

• Notre Dame's 24-8 campaign a year ago marked the fourth time in seven seasons under head coach Mike Brey that the Irish won 20-plus games. The 24 wins also equaled the most for Notre Dame during the Brey era. Notre Dame's 20-win campaigns under Brey have been in 2000-01 (20-10), 2001-02 (22-11) and 2002-03 (24-10). In the 102-year history of the program, Notre Dame teams have won 20 or more games on 31 occasions.

Monmouth Notables

- The 33 points allowed by Notre Dame were the fewest ever under head coach Mike Brey and the eight points in the second half were the fewest ever by an Irish team in a half since the inception of the three-point shot.
- The 33 points allowed were also the fewest given up by a Notre Dame team since January 4, 1950 in a 54-33 win at home against Butler. It also marked the fewest points scored by an Irish opponent in a road or neutral site game since Kentucky's 34-28 win over the Irish on December 29, 1981 in Louisville, Ky.
- The 43-point margin of victory was the matched the seventh-highest for an Irish team under Mike Brey.

"D" The Key Against Monmouth

• En route to its 76-33 victory over Monmouth on November 16, Notre Dame held the Hawks without a point in the final 10:31 of the contest and outscored Monmouth 23-0 down





Free-Throw Shooting in Final Five Minutes and Overtime:

Tim Andree	2-2 (1.000)
Tim Abromaitis	3-3 (1.000)
Ryan Ayers	4-5 (.800)
Luke Harangody	14-15 (.933)
Zach Hillesland	6-9 (.667)
Tory Jackson	6-12 (.500)
Rob Kurz	10-11 (.909)
Tom Kopko	0-1 (.000)
Kyle McAlarney	14-19 (.737)
Tyrone Nash	1-4 (.250)
Jonathan Peoples	5-6 (.833)
Ty Proffitt	0-0 (.000)
Carleton Scott	
Luke Zeller	1-3 (.333)
Total	
Opponents	29-42 (.690)

Irish On The Road Under Brey

	Away	<u>Neutral</u>	Overall
2007-08	0-1	2-2	3-3
2006-07	3-5	3-3	6-8
2005-06	4-7	0-2	4-9
2004-05	4-6	0-1	4-7
2003-04	6-5	2-1	8-6
2002-03	4-5	6-3	10-8
2001-02	8-4	5-3	13-7
2000-01	6-4	2-2	8-6
Totals	35-37	20-17	55-54
	(.486)	(.541)	(.505)

the stretch. In fact, the Irish held the Hawks to just eight points in the second half and just 11 points overall in the final 24:52 of the contest. Notre Dame also limited Monmouth to just nine field goal attempts (all misses) in the final 8:17 of the game.

Defense Shines In First Two Games ...

• While offense has always been a staple under head coach Mike Brey, Notre Dame's defense keyed Notre Dame's first two wins. The Irish allowed just 41.5 points per game and held opponents to 27.2 percent shooting from the field and 20.5 percent from three-point range. Notre Dame owned a +19.5 advantage on the boards and outscored its first two opponents a combined 82-35 in the second half.

But Defense Struggles Against Baylor And Georgia Tech

• In Notre Dame's last two outings, which resulted in losses to Baylor and Georgia Tech, the Irish allowed 138 points (69.0 ppg.) and allowed the Bears and Yellow Jackets to shoot a combined 51-115 (.443) from the field and 18-39 (.462) from three-point range. The Irish also were outrebounded in both contests.

Irish Offense Struggled Against Bears and Yellow Jackets

- Notre Dame struggled on offense in its two losses versus Baylor and Georgia Tech. Against the Yellow Jackets, the Irish were just 20-59 from the field (.339) and connected on just 7-19 (.368) from three-point range. In the second half, Notre Dame was only 8-28 from the field (.286).
- In the loss to Georgia Tech, the Irish hit on 40.7 percent of its shots (22-54) and were only 5-16 (.313) from three-point range.
- Notre Dame averaged just 12.0 assists in the two games and turned the ball over 29 times (14.5).

Lost Leads Down The Stretch

- Last Saturday's game against Marquette marked the first time all season that the Irish had trailed all 40 minutes of a game. In fact, heading into the contest, Notre Dame had trailed just 10:32 of a possible 560 minutes all season.
- Against Baylor, the Irish led by as many as 14 points in the first half after jumping out to a 8-0 lead. The Bears took their first lead (61-60) of the contest with 3:15 remaining in the contest. It also marked the first time Notre Dame had trailed in a game all season long. The Irish regained the lead briefly at 62-61 with 1:33 left on the clock before the Bears closed the game with a 7-2 run to close the game.
- In the loss to Georgia Tech, the Yellow Jackets grabbed a four-point lead early on, but Notre Dame's basket at the 16:54 mark would give the Irish the advantage until the final two seconds of the contest. The Yellow Jackets trailed by nine (62-53) with 5:11 to play before outscoring Notre Dame 17-7 down the stretch.
- In Notre Dame's win over Youngstown State, the Irish led by 25 with 11:41 left in the game, but were outscored 31-18 in the final 11-plus minutes of the contest before holding on for the 87-75 victory.
- In the Irish's win over San Francicso at the Joyce Center, the Irish led by 23 points with 7:24 left in the first half and led by only 14 at halftime, before winning by only eight points.

Quietly Goes About His Business

• Perhaps no player in the Irish lineup is as steady as **Rob Kurz**. The senior forward is the team's third-leading scorer and second-leading rebounder and has scored in double figures in all but four contests. He has recorded five double-doubles with a season-high 23 points and career-high 13 boards coming in wins over North Florida and West Virginia. Kurz is shooting 50.4 percent (63-125) from the field and 47.2 (17-36) from three-point range.



Series Record vs. Georgetown Notre Dame leads 13-10 Home: 6-5, Away: 4-5, Neutral: 0-3

Date	Site	Result	Score
1-5-48	Notre Dame, IN	W	77-69
1-15-74	Notre Dame, IN	W	104-77
3-19-89	Pittsburgh, PA*	L	74-81
1-15-96	Notre Dame, IN	L	69-74
2-3-96	Washington, D.C.#	L	53-70
1-7-97	Washington, D.C.#	L	57-70
2-7-98	Washington, D.C.&	L	56-76
2-25-98	Notre Dame, IN	W	79-69
2-10-99	Notre Dame, IN	L	53-62
3-4-00	Washington, D.C.&	W	77-54
1-27-01	Washington, D.C.&	W	78-71
3-4-01	Notre Dame, IN	L	72-79
1-21-02	Notre Dame, IN	L	73-83
2-09-02	Washington, DC&-4ot	W	116-111
2-2-03	Notre Dame, IN-2ot	W	93-92
3-8-03	Washington, D.C.&	W	86-80
2-4-04	Notre Dame, IN	W	61-48
1-23-05	Washington, DC&	L	54-55
2-16-05	Notre Dame, IN	W	70-64
1-24-06	Notre Dame, IN-2ot	L	82-85
3-9-06	New York, NY\$	L	63-67
1-6-07	Washington, D.C.&	L	48-66
3-9-07	New York, NY\$	L	82-84

*-NCAA Tournament

#-Game played at Capital Centre

&-Game played at Verizon/MCI Center

\$-BIG EAST Tournament

Scoring	Total	Average
Notre Dame	1677	72.9
Georgetown	1686	73.3

Current Win Streak: Georgetown, 4 games

Brey vs. Georgetown: 6-7

ND Biggest Win: 27 (104-77 on 1-15-74) Georgetown Biggest Win: 20 (76-56 on 2-7-98)

ND Biggest Win Streak: 4 (2002-04)

Georgetown Biggest Win Streak: 5 (from 1989-98)

Zach Attack Off The Bench

• As he was a year ago, junior forward **Zach Hillesland** has been a spark for the Irish off the bench. He is averaging 5.5 points and 4.9 rebounds and has scored in double figures in two games and grabbed five or more rebounds in 10 of the 14 contests he has played. He recorded back-to-back double-figure scoring outings for the first time in his career against Georgia Tech (12 points) and Youngstown State (10 points). He had a season-high nine boards in the win over Kansas State. Hillesland is shooting 43.1 percent (25-58) from the field.

'AYERS' Ball

• Junior **Ryan Ayers** is off to the best start in his career shooting 44.3 percent from the field (43-97) and 48.4 percent (30-62) from three-point range. His 8.0 points per game also mark a career best. Last year, he began the season 0-12 from the field before hitting his first field goal in the sixth game of the year. Heading into this season, he owned a 38.5 career field goal percentage and 37.5 percent mark from three-point range. Ayers netted a career-high 13 points against Monmouth and Brown and has reached double figures in four games.

Zeller Matches Career High Against Colgate

• Luke Zeller had his second double-figure scoring outing of the season and the sixth of his career in Notre Dame's win over Colgate on November 26. He matched his careerhigh with 14 points as he finished 5-8 from the field and 4-5 from three-point range in 16 minutes off the bench. In addition, Zeller grabbed four rebounds in the contest. He is averaging 5.8 points and 2.7 rebounds this season.

Zeller On The Boards

• **Zeller** had his best rebounding effort of his career as he registered 10 rebounds against Marquette on Saturday which marked a career-high for the Irish junior. His previous career-best had been nine rebounds on three occasions.

The Irish All-Time

• The 2007-08 men's basketball campaign marks the 103rd season of basketball and 13th as a member of the BIG EAST Conference. In 102-plus seasons, Irish teams have posted a 1618-888 record for a .646 winning percentage. In BIG EAST play, Notre Dame owns a 104-100 (.510) record all-time in conference regular-season play.

Always In It

• Since the 2005-06 campaign, Notre Dame's 25 losses have been by a combined 147 points for an average of 5.9 points per game. The 14 setbacks in '05-'06 were by a total of 59 points (4.2 points). The only double-digit loss was to North Carolina State (61-47). The Irish suffered 10 BIG EAST losses during the regular season and those were by a combined 35 points (3.5).

Putting Up The Points And Winning Impressively

• Notre Dame averaged 81.0 points per game last season, the best points per game average ever under Mike Brey, and are once again near that point total at 79.4 ppg. Notre Dame has topped 80-plus points on seven occasions, 90-plus points three times and the century mark once.

Home Cookin'

• Notre Dame's 18-0 record at home last season marked just the third time since the opening of the Joyce Center in 1968-69 that an Irish team finished undefeated at home during the regular season. It also marked the most wins ever for a Notre Dame team in a single season. Only two other Notre Dame squads ever completed a season





undefeated at home — the 1973-74 and 1985-86 squads both finished their campaigns with identical 15-0 records. The Irish were the only BIG EAST team to finish the season undefeated at home. Dating back to the 2005-06 campaign, Notre Dame has won 31 consecutive games at home following the win over Connecticut on January 5 — an active streak that is third among all Division I teams and is the longest in school history as well as the longest during Mike Brey's tenure.

• Notre Dame's current streak dates back to the final two games of the 2005-06 campaign as Irish defeated DePaul (66-61) in the regular-season finale and Vanderbilt (79-69) in the first round of the NIT. Notre Dame's last loss at home was an 80-72 set-back to Marquette on February 25, 2006.

Current NCAA Division I Home Court Win Streaks:

41	10. Texas A&M	15
40	11. Georgetown	14
31	12. Missouri	13
27	Pittsburgh	13
24	14. Drake	12
23	Marquette	12
18	Vanderbilt	12
17		
17		
	40 31 27 24 23 18 17	40 11. Georgetown 31 12. Missouri 27 Pittsburgh 24 14. Drake 23 Marquette 18 Vanderbilt

Joyce Center Streakin'

- Notre Dame broke the Joyce Center home win streak mark on December 8 with its 108-62 win over Northern Illinois. Here's a look at the Joyce Center streaks:
 - 3` Began with a 66-61 win over DePaul on 3/4/06 (current streak)
- **24** Began with a 94-68 win over Xavier on 2/3/73 and ended with a 94-84 loss to Indiana on 12/11/74
- 22 Began with an 88-68 win over Pittsburgh on 1/26/77 and ended with a 69-68 overtime loss to DePaul on 2/12/78
- **16** Began with a 92-70 win over Fairfield on 12/9/82 and ended with a 51-47 loss to UCLA on 12/3/83
- **16** Began with an 89-76 win over West Virginia on 2/20/02 and ended with a 87-79 loss to Connecticut on 2/24/03.

Keeping It Close

• In the 81 losses suffered by Irish teams in Mike Brey's seven seasons, only 20 have been by 10 or more points and have been by a combined 546 for an average of 6.7 points per game. Notre Dame's 26-point loss (92-66) to Marquette on last Saturday was the largest ever for an Irish team under Brey.

BIG EAST Formula For Success Under Brey

• Since his arrival at Notre Dame, Mike Brey has led Notre Dame to a 69-47 (.595) record in BIG EAST regular-season games and a 3-7 mark in tournament play for an overall record of 72-54 (.571) against league foes. In Brey's first season, the Irish posted their first-ever winning record in BIG EAST play and won the BIG EAST West Division title with an 11-5 mark. Prior to Brey's arrival at Notre Dame, Irish teams had a 35-53 (.398) regular-season record since joining the league in 1995-96.

286 And Counting

• Heading into today's game against Georgetown, Notre Dame has hit at least one three-pointer in 286 straight games, a mark that dates back to the 1998-99 campaign. The last time an Irish team failed to hit a three-pointer was a 101-70 loss to Connecticut at the Hartford Civic Center on Jan. 12, 1999 as Notre Dame finished 0-7 from beyond the arc in the game. The 2005-06 Irish squad set the single-season record with 288 three-pointers and fell just one field goal short of that mark (287) in 2006-07.





The Joyce Center Renovation

On October 6, 2006, plans for the renovation of the Joyce Center arena — home to Notre Dame basketball — were announced and are scheduled to begin in September 2008.

The University has selected the architects for the project, and they currently are in the process of completing final design plans.

The first phase of the project, to begin next September, involves construction of a new three-story structure at the south end of the arena. That structure will include a new two-story lobby, the Notre Dame ticket operations (approximately 4,500 square feet) and a varsity shop to sell apparel and souvenirs (approximately 3,000 square feet), in addition to a new club seating and hospitality area.

Replacement of the Joyce Center arena seating, including installation of chair-back seating throughout the arena, is expected to take place after the University's Commencement Exercises in May 2009. The project is scheduled for completion in January 2010. The arena is expected to re-open by mid-October 2009, in time for the start of the basketball season.

The University announced last October that this \$26.3 million project has received a \$12.5 million leadership gift from Notre Dame alumnus and Trustee Philip J. Purcell III. A month later, another major gift of \$5 million came from Notre Dame graduate Vincent J. Naimoli.

The arena will be named Purcell Pavilion at the Joyce Center -- and the new club/hospitality area and two outdoor patios will be named for the Naimoli family.



Home Sweet Home

• Since the inaugural season in 1968-69 at the Joyce Center, Notre Dame owns a 485-141 record all-time for a .775 winning percentage. The Irish are 100-27 (.787) at the Joyce Center during Mike Brey's seven-plus seasons, and since the 1996-97 campaign, they own a 146-43 mark for a .772 winning percentage.

Over The Century Mark

• Notre Dame topped the 100-point mark for the first time in 2007-08 against Northern Illinois with a 108-62 victory against the Huskies. It marked the ninth time during head coach Mike Brey's tenure that the Irish have reached the 100-point mark.

Road Warriors

• In Mike Brey's seven-plus seasons, his Irish teams have compiled a road record of 55-54 (.505) that includes a 35-37 (.486) in true road games and a 20-17 mark (.541) in neutral site contests.

Team Basketball

• Under Irish head coach Mike Brey, Notre Dame always has done a good job of distributing the basketball and shown great un-

selfishness as a team. That was again evident against Long Island in the season opener when the Irish dished off 28 assists on 35 baskets (a 0.8 assists-to-basket ratio). Notre Dame also enjoyed a strong assist-to-basket ratio versus Youngstown State (24 assists and 32 baskets), Colgate (25 assists on 32 baskets), Northern Illinois (27 assists on 36 baskets), Brown (23 assists on 30 baskets), North Florida (24 assists on 25 baskets) and Cincinnati (18 assists on 24 baskets). Through 16 games, the Irish are averaging 19.3 assists per game and have dished off 308 assists on 441 baskets for a 0.70 assist-to-basket ratio.

A BIG EAST Family

• The Kurz family name is familiar name in BIG EAST circles this season. **Rob Kurz'** younger sister, Laura, is a member of the Villanova women's basketball team. She played for two years (2004-06) at Duke before transerring to Villanova. After sitting out last season, the junior forward is posting identical numbers as her older brother Rob. Rob is currently the third-leading scorer for the Irish (13.8 ppg.) and second-leading rebounder (8.3), while Laura is the Wildcats' second-leading scorer (14.1 ppg.) and top rebounder (6.9).





Head Coach Mike Brey 2007 BIG EAST Coach of the Year

8th season at Notre Dame • 155-81 (.656) 13th season as a head coach • 254-131 (.660)

- Named the 17th head coach at the University of Notre Dame on July 14, 2000
- A 21-year veteran of the college ranks...
 - University of Notre Dame (head coach) 2000-07 (eighth season)
 - University of Delaware (head coach) 1995-2000 (five seasons)
 - Duke University (assistant coach) 1987-95 (eight seasons)

	<u>Overall</u>	BIG EAST (regular season)
2000-01	20-10	11-5 (1st place-West Division)
2001-02	22-11	10-6 (2nd place-West Division)
2002-03	24-10	10-6 (t3rd place-West Division)
2003-04	19-13	9-7 (7th place)
2004-05	17-12	9-7 (6th place)
2005-06	16-14	6-10 (t11th place)
2006-07	24-8	11-5 (4th place)
2007-08	13-3	3-1
	155-81 (.657)	69-47 (.595)

- Has guided six of his 12 teams to NCAA tournament play; 10 of those teams have advanced to the postseason (four NIT appearances)
- In his first season, led Notre Dame to the 2000-01 BIG EAST West Division championship (its first league regular-season title in school history). In 2002-03, guided the Irish to their first Sweet 16 appearance since 1987
- He is only coach in the program's history to lead his teams to three consecutive 20-win seasons and three straight NCAA tournament appearances in his first three seasons
- Spent eight years as an assistant coach under Mike Krzyzewski at Duke and during that time the Blue Devils advanced to the Final Four six times and won national championships in both 1991 and '92. While there, Duke compiled a 216-65 record
- Played at DeMatha High School under legendary coach Morgan Wootten and graduated from there in 1977. Also served as an assistant coach for Wootten from 1982-87
- Received DeMatha High School's Distinguished Alumnus Award in October 2003
- Awarded an honorary monogram by the Notre Dame Monogram Club in December of 2006 and inducted in University of Delaware Athletic Hall of Fame in November of 2007

- Recipient of 2003 Coaches vs. Cancer Champion Award in recognition of his fund-raising efforts for the Coaches vs. Cancer Program and a member of the CVC National Council
- Along with wife Tish received the Distinguised Service Award and the 2007 March of Dimes Franklin D. Roosvelt Award in 2,000. The couple has raised more than \$1 million for the South Bend/Michiana area.

Mike Brey vs. Ranked Opponents:

Overall: 21-44 at Notre Dame: 21-38

(2007-08: 0-1; 2006-07: 4-2; 2005-06: 1-7; 2004-05: 2-5; 2003-04: 2-8;

2002-03: 5-6; 2001-02: 3-6; 2000-01: 4-3)

at Delaware: 0-6

Mike Brey in Overtime Games at Notre Dame:

Overali: 3-5	
at Georgetown (2/9/02)	116-111 (4 OT)
at Boston College (1/25/03)	101-96
vs. Georgetown (2/1/03)	93-92 (2OT)
at Pittsburgh (1/4/06)	97-100 (2OT)
vs. Georgetown (1/24/06)	82-85 (2OT)
at Louisville (2/4/06)	86-89
at Connecticut (2/21/06)	74-75
at Michigan (3/20/06)	84-87 (2OT)

Mike Brey Among BIG EAST's Best

Since his arrival, Mike Brey has compiled a 72-54 (.571) record in BIG EAST games (69-47 in regular season and 3-7 in tournament contests). Here's how the Irish coach ranks against some of the BIG EAST's best (both past and present)....

Jim Calhoun (UConn: 1986-)	256-143 (.642)
Mick Cronin (UC: 2006-	5-16 (.238)
Jerry Wainwright (DU: 2005-)	17-21 (.447)
John Thompson (GU: 1979-99)	231-123 (.653)
John Thompson III (GU: 2004-)	40-20 (.667)
Rick Pitino (PC: 1985-87 and UL (2005-)	56-51 (.523)
Paul Evans (UP: 1986-94)	76-70 (.524)
Ben Howland (UP: 1999-03)	46-29 (.613)
Jamie Dixon (UP: 2003-)	55-24 (.696)
Tom Crean (MU: 2005-)	24-15 (.615)
Pete Gillen (PC: 1994-98)	38-43 (.469)
Tim Welsh (PC: 1998-)	68-90 (.430)
Fred Hill (RU: 2006-)	3-18 (.143)
Lou Carnesecca (SJU: 1979-92)	139-80 (.635)
Mike Jarvis (SJU: 1998-03)	57-36 (.613)
Norm Roberts (2004-)	15-37 (.288)
P.J. Carlesimo (SH: 1982-94)	90-130 (.409)
Tommy Amaker (SH: 1997-01)	35-39 (.473)
Louis Orr (SH: 2001-06)	39-47 (.453)
Bobby Gonzalez (SH: 2000-	4-15 (.211)
Robert McCullum (USF: 2005-)	4-28 (.125)
Jim Boeheim (SU: 1979-)	336-183 (.647)
Rollie Massimino (VU: 1979-92)	123-92 (.572)
Steve Lappas (VU: 1992-01)	96-79 (.559)
Jay Wright (VU: 2001-)	63-49 (.563)
John Beilien (WVU: 2002-)	40-44 (.476)
Gale Catlett (WVU: 1995-02)	49-78 (.386)



Notre Dame 2007-08 Men's Basketball

Notre Dame Under Brey ...

	Overall (057)	2007-08
Overall	155-81 (.657)	13-3 (.813)
At Home	100-27 (.787)	11-0 (1.000)
On the Road	35-37 (.486)	0-1 (.000)
Neutral Site	20-17 (.541)	2-2 (.500)
vs. BIG EAST (all games)	72-54 (.571)	3-1 (.750)
BIG EAST GAMES (regular season)	69-47 (.595)	3-1 (.750)
Home	43-16 (.729)	3-0 (1.000)
Road	26-31 (.456)	0-1 (.000)
Non-Conference Teams (regular season)	76-20 (.792)	10-2 (.833)
Home	56-9 (.862)	8-0 (1.000)
Road	8-5 (.615)	0-0 (.000)
Neutral	12-6 (.667)	2-2 (.500)
Notre Dame Shoots 50% or better	59-2 (.967)	5-0 (1.000)
Notre Dame Shoots less than 50%	96-79 (.548)	8-3 (.727)
Hold opponent to less than 50%	136-62 (.689)	13-3 (.812)
Hold opponent to less than 40%	88-10 (.898)	8-0 (1.000)
Outrebounds opponent	92-29 (.760)	13-1(.929
Plays an overtime game	3-5 (.375)	0-0 (.000)
Plays a ranked opponent	21-38 (.356)	0-1 (.000)
Plays in November	30-5 (.857)	4-2(.667)
Plays in December	44-10 (.815)	6-0 (1.000)
Plays in January	34-27 (.557)	3-1 (.750)
Plays in February	29-21 (.580)	0-0 (.000)
Plays in March	18-18 (.500)	0-0 (.000)
Scores 50 points or less	0-3 (.000)	0-0 (.000)
Scores 50+ points	152-77 (.664)	13-3 (.813)
Scores 60+ points	147-64 (.697)	13-3 (.813)
Scores 70+ points	124-38 (.765)	11-0 (1.000)
Scores 80+ points	76-12 (.864)	7-0 (1.000)
Scores 90+ points	34-1 (.971)	3-0 (1.000)
Scores 100+ points	9-0 (1.000)	1-0 (.000)
Season openers	8-0 (1.000)	1-0 (1.000)
Season openers at the Joyce Center	8-0 (1.000)	1-0 (1.000)
Record in first home game	8-0 (1.000)	1-0 (1.000)
Records in first road game (includes neutral)	4-4 (.500)	1-0 (1.000)
- · · · · · · · · · · · · · · · · · · ·		
Records in BIG EAST openers at home	3-1 (.750)	1-0 (1.000)
Records in BIG EAST openers on the road	1-3 (.250)	0-0 (.000)
Best Record	24-8 (.750) (2006-07)	
Worst Record	16-14 (.533) (2005-06)	
Most BIG EAST wins in a season (regular season and tournament)	12 (2000-01)	
Most BIG EAST losses in a season	11 (2005-06)	
Longest home winning streak	31 (2006-07)	
Longest road winning streak (includes neutral) 5 (2000-01)	
Longest home losing streak	3 (2001-02)	
Longest road losing streak (includes neutral)	5 (2005-06)	

Irish Record Under Brey In Games Decided By

1 point	9-8
2 points	
3 points	
4 points	
5 points	3-5
6 points	8-3
7 points	
8 points	
9 points	
10 points	
11-15 points	33-12
16-20 points	19-3
21-30 points	
31-40 points	
41-50 points	10-0
50+points	0-0
Total	155-81

Winning BIG EAST Regular Seasons Since 2000-01

Team	# of Winning Seasons	NCAA Bids
NOTRE DAME	6	4
Pittsburgh	6	6
Syracuse	6	5
Connecticut	5	5
*Marquette	5	4
*Cincinnati	5	5
Georgetown	4	3
*Louisville	4	4
Villanova	3	3
Seton Hall	3	2
Providence	2	2
*DePaul	2	1
West Virginia	2	1
St. John's	1	1
*USF	1	0
Rutgers	0	0

^{*} includes years in Conference USA

10-Win BIG EAST Regular Seasons Since 2000-01

Team	# of Winning Seasons
Pittsburgh	6
Syracuse	5
Connecticut	5
NOTRE DAME	4
Georgetown	3
*Marquette	2
Villanova	2
Providence	2
Seton Hall	2
Louisville	1
West Virginia	1

^{*} joined BIG EAST in 2005-06





Notre Dame Highs and Lows Under Mike Brey

J	•
Notre Dame - Team Game H	ligh (1st Half)
Points	62 vs. Loyola-Chicago (11/22/00)
Field Cools Made	24 vs. IPFW (11/10/06)*
Field Goals Made	
	24 vs. Syracuse (1/30/07)
Field Goals Attempted	
	43 vs. Syracuse (1/30/07)
Field Goal Percentage	72.0% (18-25) vs. Northern Illinois (12/8/07)*
	10 vs. Louisville (2/4/06)
3 F I Field Goals Made	
	10 vs. Rider (12/28/06) *
	21 vs. Rider (12/28/06)*
3 PT Field Goals Percentage	80.0% (8-10) vs. Eastern Michigan (12/1/07)*
Free Throws Made	
Free Throw Percentage	
	29 vs. Connecticut (1/5/08)*
Offensive Rebounds	14 vs. Army (12/19/04)*
	14 vs. Providence (2/19/05)
Defensive Rehounds	24 vs. Northern Illinois (12/8/07)*
Applieto	10 vs. Caniaina (12/0/01)
ASSISIS	19 vs. Canisius (12/19/00)*
Steals	12 vs. New Hampshire (11/16/01)*
Blocked Shots	
Turnovers	14 vs. Monmouth` (11/16/07)
Fouls	11 vs. Villanova (1/8/05*)
i oulo	11 vs. vilianova (1/0/05)
N	1. 1 (0 111 10
Notre Dame – Team Game I	
Points	
Field Goals Made	24 vs. Pittsburgh (1/4/06)
	63 vs. Georgetown (2/9/02)
Field Goal Percentage	72.0% vs. Lafayette (11/14/06)
2 DT Field Ocal- Made	
3 PT Field Goals Made	
3 PT Field Goals Attempted	24 vs. Pittsburgh (1/4/06)
3 PT Field Goals Percentage	75.0% (6-8) vs. Connecticut (2/21/05)
Free Throws Attempted	30 vs. Seton Hall (2/18/06)
Free Throws Attempted	30 vs. Seton Hall (2/18/06)
Free Throws Attempted	
Free Throws Attempted Free Throw Percentage	
Free Throws Attempted Free Throw Percentage	
Free Throws Attempted Free Throw Percentage Total Rebounds	
Free Throws Attempted Free Throw Percentage Total Rebounds Offensive Rebounds	
Free Throws Attempted Free Throw Percentage Total Rebounds Offensive Rebounds Defensive Rebounds	
Free Throws Attempted Free Throw Percentage Total Rebounds Offensive Rebounds Defensive Rebounds Assists	
Free Throws Attempted Free Throw Percentage Total Rebounds Offensive Rebounds Defensive Rebounds Assists Steals	
Free Throws Attempted Free Throw Percentage Total Rebounds Offensive Rebounds Defensive Rebounds Assists Steals	
Free Throws Attempted Free Throw Percentage Total Rebounds Offensive Rebounds Defensive Rebounds Steals Blocked Shots	
Free Throws Attempted Free Throw Percentage Total Rebounds Offensive Rebounds Defensive Rebounds Steals Blocked Shots	
Free Throws Attempted Free Throw Percentage Total Rebounds Offensive Rebounds Defensive Rebounds Steals Blocked Shots Turnovers	
Free Throws Attempted Free Throw Percentage Total Rebounds Offensive Rebounds Defensive Rebounds Steals Blocked Shots Turnovers	
Free Throws Attempted Free Throw Percentage Total Rebounds Offensive Rebounds Defensive Rebounds Steals Blocked Shots Turnovers	
Free Throws Attempted Free Throw Percentage Total Rebounds Offensive Rebounds Defensive Rebounds Steals Blocked Shots Turnovers	
Free Throws Attempted Free Throw Percentage Total Rebounds Offensive Rebounds Defensive Rebounds Steals Blocked Shots Turnovers Fouls	
Free Throws Attempted Free Throw Percentage Total Rebounds Offensive Rebounds Defensive Rebounds Steals Blocked Shots Turnovers Fouls Notre Dame – Team Game F	
Free Throws Attempted Free Throw Percentage Total Rebounds Offensive Rebounds Defensive Rebounds Steals Blocked Shots Turnovers Fouls Notre Dame – Team Game Foints	
Free Throws Attempted Free Throw Percentage Total Rebounds Offensive Rebounds Defensive Rebounds Assists Steals Blocked Shots Turnovers Fouls Notre Dame – Team Game Hoints Field Goals Made	
Free Throws Attempted Free Throw Percentage Total Rebounds Offensive Rebounds Defensive Rebounds Assists Steals Blocked Shots Turnovers Fouls Notre Dame – Team Game Points Field Goals Made Field Goals Attempted	
Free Throws Attempted Free Throw Percentage Total Rebounds Offensive Rebounds Defensive Rebounds Assists Steals Blocked Shots Turnovers Fouls Notre Dame – Team Game Points Field Goals Made Field Goals Attempted	
Free Throws Attempted Free Throw Percentage Total Rebounds Offensive Rebounds Defensive Rebounds Assists Steals Blocked Shots Turnovers Fouls Notre Dame – Team Game Hoints Field Goals Made Field Goals Attempted Field Goal Percentage	
Free Throws Attempted Free Throw Percentage Total Rebounds Offensive Rebounds Defensive Rebounds Assists Steals Blocked Shots Turnovers Fouls Notre Dame – Team Game Hoints Field Goals Made Field Goals Attempted Field Goal Percentage	
Free Throws Attempted Free Throw Percentage Total Rebounds Offensive Rebounds Defensive Rebounds Assists Steals Blocked Shots Turnovers Fouls Notre Dame – Team Game Points Field Goals Made Field Goals Attempted Field Goals Attempted Field Goals Made 3 PT Field Goals Made	
Free Throws Attempted Free Throw Percentage Total Rebounds Offensive Rebounds Defensive Rebounds Assists Steals Blocked Shots Turnovers Fouls Notre Dame – Team Game Points Field Goals Made Field Goals Made Field Goals Made 3 PT Field Goals Attempted 3 PT Field Goals Attempted	
Free Throws Attempted Free Throw Percentage Total Rebounds Offensive Rebounds Defensive Rebounds Assists Steals Blocked Shots Turnovers Fouls Notre Dame – Team Game Points Field Goals Made Field Goals Attempted Field Goals Percentage 3 PT Field Goals Attempted 3 PT Field Goals Attempted 3 PT Field Goals Percentage 3 PT Field Goals Percentage	
Free Throws Attempted Free Throw Percentage Total Rebounds Offensive Rebounds Defensive Rebounds Assists Steals Blocked Shots Turnovers Fouls Notre Dame – Team Game Points Field Goals Made Field Goals Attempted Field Goal Percentage 3 PT Field Goals Attempted 3 PT Field Goals Attempted 3 PT Field Goals Percentage Free Throws Made	
Free Throws Attempted Free Throw Percentage Total Rebounds Offensive Rebounds Defensive Rebounds Assists Steals Blocked Shots Turnovers Fouls Notre Dame – Team Game Points Field Goals Made Field Goals Attempted Field Goal Percentage 3 PT Field Goals Attempted 3 PT Field Goals Attempted 3 PT Field Goals Percentage Free Throws Made	
Free Throws Attempted Free Throw Percentage Total Rebounds Offensive Rebounds Defensive Rebounds Assists Steals Blocked Shots Turnovers Fouls Notre Dame – Team Game Points Field Goals Made Field Goals Attempted Field Goals Percentage 3 PT Field Goals Attempted 3 PT Field Goals Attempted 3 PT Field Goals Percentage Free Throws Made Free Throws Attempted	
Free Throws Attempted Free Throw Percentage Total Rebounds Offensive Rebounds Defensive Rebounds Assists Steals Blocked Shots Turnovers Fouls Notre Dame – Team Game Points Field Goals Made Field Goals Attempted Field Goals Percentage 3 PT Field Goals Attempted 3 PT Field Goals Attempted 3 PT Field Goals Percentage Free Throws Made Free Throws Attempted	
Free Throws Attempted Free Throw Percentage Total Rebounds Offensive Rebounds Defensive Rebounds Steals Blocked Shots Turnovers Fouls Notre Dame – Team Game I Points Field Goals Made Field Goals Attempted Field Goals Attempted 3 PT Field Goals Attempted 3 PT Field Goals Attempted 3 PT Field Goals Percentage 7 Pried Goals Percentage 7 Pried Goals Percentage 8 Pried Goals Attempted 8 Pried Goals Percentage 8 Pried Goals Percentage	
Free Throws Attempted Free Throw Percentage Total Rebounds Offensive Rebounds Defensive Rebounds Assists Steals Blocked Shots Turnovers Fouls Notre Dame – Team Game Points Field Goals Made Field Goals Made Field Goals Percentage 3 PT Field Goals Attempted 3 PT Field Goals Attempted 3 PT Field Goals Percentage Free Throws Made Free Throws Attempted Free Throw Percentage Total Rebounds	
Free Throws Attempted Free Throw Percentage Total Rebounds Offensive Rebounds Defensive Rebounds Steals Blocked Shots Turnovers Fouls Notre Dame – Team Game Points Field Goals Made Field Goals Made Field Goals Attempted 3 PT Field Goals Attempted 3 PT Field Goals Attempted 3 PT Field Goals Percentage Tried Goals Percentage Free Throws Made Free Throws Attempted Free Throw Percentage Total Rebounds Offensive Rebounds	
Free Throws Attempted Free Throw Percentage Total Rebounds Offensive Rebounds Defensive Rebounds Steals Blocked Shots Turnovers Fouls Notre Dame – Team Game Points Field Goals Made Field Goals Made Field Goals Attempted 3 PT Field Goals Attempted 3 PT Field Goals Attempted 3 PT Field Goals Percentage Tried Goals Percentage Free Throws Made Free Throws Attempted Free Throw Percentage Total Rebounds Offensive Rebounds	
Free Throws Attempted Free Throw Percentage Total Rebounds Offensive Rebounds Defensive Rebounds Steals Blocked Shots Turnovers Fouls Notre Dame – Team Game Points Field Goals Made Field Goals Made Field Goals Attempted 3 PT Field Goals Attempted 3 PT Field Goals Attempted 3 PT Field Goals Percentage Tree Throws Made Free Throws Made Free Throws Percentage Total Rebounds Offensive Rebounds Defensive Rebounds Defensive Rebounds	
Free Throws Attempted Free Throw Percentage Total Rebounds Offensive Rebounds Defensive Rebounds Steals Blocked Shots Turnovers Fouls Notre Dame – Team Game Points Field Goals Made Field Goals Made Field Goals Attempted 3 PT Field Goals Made 3 PT Field Goals Attempted 3 PT Field Goals Percentage 7 Pried Goals Percentage Free Throws Made Free Throws Made Free Throws Percentage Total Rebounds Offensive Rebounds Defensive Rebounds Defensive Rebounds Assists	
Free Throws Attempted Free Throw Percentage Total Rebounds Offensive Rebounds Defensive Rebounds Steals Blocked Shots Turnovers Fouls Notre Dame – Team Game Points Field Goals Made Field Goals Made Field Goals Attempted 3 PT Field Goals Made 3 PT Field Goals Attempted 3 PT Field Goals Percentage 7 Free Throws Made Free Throws Made Free Throws Percentage Total Rebounds Offensive Rebounds Defensive Rebounds Defensive Rebounds Steals	
Free Throws Attempted	
Free Throws Attempted	
Free Throws Attempted	

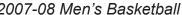
Notre Dame – Team Game Lows (1st Points	Half) 19 vs. Connecticut (2/21/04)*
Field Goals Made	
rielu Godis ividue	6 vs. Connecticut (2/21/04)6 vs. Cincinnati (1/15/08)*
Field Cools Attached	21 vs. Canisius College (12/22/01)
Field Coal December	21 vs. Carrisius College (12/22/01)
Pield Goal Percentage	18.8% (6-32) vs. Connecticut (2/21/04)
	0 vs. West Virginia (1/7/04)
3 PT Field Goals Attempted	5 on three occasions
3 PT Field Goals Percentage	0.0% (0-7) vs. West Virginia (1/7/04)*
	0.0% (0-10) vs. Michigan (12-3-05)* 0 on six occasions
Free Throws Made	0 on six occasions
	0 on five occasions
Free Throw Percentage	0.0% on five occasions
Total Rebounds	
	1 on three occasions
Defensive Rebounds	8 vs. Pittsburgh (2/12/05)
Assists	
	1 on three occasions
Blocked Shots	0 on 14 occasions
Turnovers	1 vs. Georgetown (3/4/04)*
Fouls	1 vs. Brown (12/29/07)*0 vs. Samford (12/30/04)*
Notre Dame - Team Game Lows (2nd	Half)
Field Goals Made	6 vs. Purdue (3/17/04)*
Tiold Godio Mado	6 vs. Harvard (11/19/04)*
Field Goals Attempted	19 vs. Georgetown (2/16/05)*
riela Godis Attemptea	19 vs. West Virginia (1/9/07)*
Field Goal Percentage	21 4% (6.28) vs. Hanvard (11/10/04)*
3 PT Field Goals Made	1 on oix occosions
2 DT Field Cools Manufed	3 vs. Indiana (12/8/04)
2 PT Field Coals Personters	
5 PT Field Goals Percentage	10.0% (1-10) vs. Seton Hall (1/12/03)*
	0 vs. Pittsburgh (1/12/04)
Free Throws Attempted	2 vs. Pittsburgh (1/12/04)
F	2 vs. West Virginia (2/1/06)
Free Throw Percentage	0.0% (0-2) vs. Pittsburgh (1/12/04)
lotal Rebounds	7 vs. Rutgers (3/1/03)
	2 vs. Charleston Southern (11/26/04)
	4 vs. Rutgers (3/1/03)
Assists	
	0 on three occasions
Blocked Shots	
	0 vs. West Virginia (3/10/04)
Fouls	3 vs. West Virginia (1/7/04)*
	3 vs. Hofstra (11/22/05)*
Notre Dame – Team Game Lows (Tota	
Points	48 vs. North Carolina St. (11/26/05)
	48 vs. Georgetown (1/6/07)
Field Goals Made	13 vs. Rutgers (3/1/03)
Field Goals Attempted	43 vs. West Virginia (1/9/07)
Field Goal Percentage	29.7% (19-64) vs. Connecticut (2/21/04)
3 PT Field Goals Made	1 vs. Pittsburgh (2/3/01)
3 PT Field Goals Attempted	8 vs. Pittsburgh (2/3/01)
3 PT Field Goals Percentage	
Free Throws Made	2 vs. Syracuse (1/14/02)
	4 vs. Pittsburgh (3/8/01)
Eros Throw Dercentose	
FIRE THIOW FEIGERIAGE	35.6% (6-17) vs. Syracuse (2/5/05)
	35.6% (6-17) vs. Syracuse (2/5/05)
Total Rebounds	35.6% (6-17) vs. Syracuse (2/5/05) 21 vs. Rutgers (3/1/03)
Total ReboundsOffensive Rebounds	35.6% (6-17) vs. Syracuse (2/5/05) 21 vs. Rutgers (3/1/03) 3 vs. DePaul (12/14/02)*
Total Rebounds Offensive Rebounds Defensive Rebounds	35.6% (6-17) vs. Syracuse (2/5/05) 21 vs. Rutgers (3/1/03) 3 vs. DePaul (12/14/02)*

Turnovers4 on three occasions



0 vs. Baylor (11/18/07)

^{*} Indicates game played at the Joyce Center, Notre Dame, Ind. # Indicates school record





Opponent Highs and Lows Under Mike Brey

Opponent – Team Game High (1s	t Half)
	53, Arizona (3/27/03)
Field Goals Made	
	43, Arizona (3/27/03)
	59.3% (16-27), on three occasions
3 PT Field Goals Made	
	9, Lehigh (11/27/06)*
3 PT Field Goals Attempted	19, Syracuse (1/11/06)*
	81.8% (9-11), Lehigh (11/26/06)*
Free Throws Made	14, Sacred Heart (11/18/00)*
Free Throws Attempted	19, Sacred Heart (11/18/00)*
Free Throw Percentage	100.0%, on seven occasions
Total Rebounds	33, Connecticut (2/21/04)
Offensive Rebounds	
Defensive Rebounds	21, on four occasions
Assists	
Steals	
	9, Marquette (1/12/08)
Blocked Shots	
Turnovers	16, Loyola (Chicago) (11/22/00)*
Fouls	16, Rutgers (2/14/01)
O	411-16
Opponent – Team Game High (2n	і d наіт)
	20, Pittsburgh (1/30/02)*
	41, Vermont (12/21/00)*
	24, Pittsburgh (2 OT) (1/4/06)
	39, Pittsburgh (2 OT) (1/4/06)
Froe Throw Percentage	100.0% (14-14), Morehead State (12/28/03)*
Defensive Rebounds	27, Georgetown (4 OT) (2/9/02)
	19, Pittsburgh (2 OT) (1/4/06)
	9, n two occasions
	15, New Hampshire (11/16/01)*
	20, Seton Hall (2/18/06)
1 Oui5	20, Geton Haii (2/10/00)
Opponent – Team Game High (To	
	111, Georgetown (4 OT) (2/9/02)
	41, Syracuse (3/4/03)*
	79, Vermont (12/21/00)*
	63.0% (29-46), American (12/21/03)*
3 PT Field Goals Made	14, Texas (12/7/02)
	14, Lehigh (11/27/06)*
3 PT Field Goals Attempted	35, Tennessee Tech (12/17/00) *
3 PT Field Goal Percentage	73.7% (14-19), Lehigh (11/27/06)*
Free Throws Made	30, Pittsburgh (2 OT) (1/4/06)
	46, Pittsburgh (2 OT) (1/4/06)
	.94.1% (16-17), Morehead State (12/28/03)*
Total Rebounds	59, Connecticut (2/21/04)
Offensive Rebounds	27, Loyola (Chicago) (11/22/00)*
	38, Pittsburgh (2 OT) (1/4/06)
	30, Pittsburgh (2 OT) (1/4/06)
	13, Niagara (12/21/05)*
	19, Connecticut (OT) (2/21/06)
	30, New Hampshire (11/16/01)*
Fouls	21 Calumbia (12/22/05)*

Fouls......31, Columbia (12/23/05)*

	2007-06 MEHS Baskelbal
Opponent – Team Game Lows (1st	
	12, The Citadel (11/19/06)*
	5, The Citadel (11/19/06)*
	19, Army (12/21/06)*
	20.7% (6-29), Pittsburgh (1/12/02)
3 PT Field Goals Made	0, on seven occasions
3 PT Field Goals Attempted	2, Georgetown (2/9/02)
3 PT Field Goal Percentage	0.0%, on seven occasions
	0, on 16 occasions
Free Throws Attempted	0, on eight occasions
	0.0%, on 15 occasions
	0, Lafayette (11/14/06)
	5, Fordham, (12/28/05)*
	2, on four occasions
	0, on five occasions
	0, on 17 occasions
	1, on two occasions
- Calo	1, 1 1000 digit (2/12/00)
Opponent – Team Game Lows (2nd	
	20, on four occasions
	13.0% (3-23), Monmouth (11/16/07)
	0, on seven occasions
	3, on five occasions
	0.0% on seven occasions
Free Throws Attempted	
	0.0% (0-1), Monmouth (1/25/01)
	7, American (12/21/03)*
	2, on six occasions
	0, on four occasions
	0, on 11 occasions
Fouls	4, Syracuse (1/14/02)
Opponent – Team Game Lows (Total	al)
Points	33, Monmouth (11/16/07)
	12, Bucknell (11/22/02)*
Field Goals Attempted	35, Rutgers (3/1/03)
Field Goal Percentage	21.1% (12-57), Bucknell (11/22/02)*
3 PT Field Goals Made	1, on three occasions
	8, St. John's (2/14/01)
3 PT Field Goal Percentage	
	0, Charleston Southern (11/26/04)*
	0, Charleston Southern (11/26/04)*
	0% (0-0), Charleston Southern (11/26/04)*
	19, Winston-Salem St. (11/29/06)*
	3, Army (12/19/04) *
Chondivo i toboundo	3, West Virginia (2/1/06)
Defensive Rehounds	13, Fordham (12/28/05)*
20.0110170 Roboulido	13, Winston-Salem St. (11/29/06)
Assists	5, Bucknell (11/22/02)*
Stools	1 Connecticut (3/11/04)



1, Eastern Michigan (12/1/07)*

^{*} Indicates game played at the Joyce Center, Notre Dame, Ind.







Notre Dame Highs and Lows in a BIG EAST Game

Notice Builteringing and	LOWS III a BIO EXOT Gaine
Notre Dame – BIG EAST Team Gar	
	61 vs. Syracuse (1/30/07)
Field Goals Made	24 vs. Syracuse (1/30/07)
	43 vs. Syracuse (1/30/07)
Field Goal Percentage	67.7% (21-31) vs. Pittsburgh (1/30/02)*
2 DT Field Cools Made	10 vo. Louisvillo (2/4/06)
3 PT FIEID Goals Made	
	10 vs. Syracuse (1/30/07)
3 PT Field Goals Attempted	20 vs. Louisville (2/4/06)
3 PT Field Goals Percentage	70.0% (7-10) vs.West Virginia (2/1/06)
Free Throws Made	11 vs. Connecticut (2/9/04)*
	29 vs. Connecticut (1/5/08)
Offensive Rebounds	14 vs. Providence (2/19/05)
Defensive Rebounds	19 vs. Georgetown (3/4/04)*
Assists	14 vs. Syracuse (1/11/06)*
Ctoolo	7 on three occasions
Blocked Shots	7 vs. Connecticut (2/9/04)*
	7 vs. West Virginia (1/19/05)
Turnovers	
Fouls	11 vs. Villanova (1/8/05)*
	` ,
Notre Dame – BIG EAST Team Gar	ne High (2nd Half)
	24 vs. Pittsburgh (1/4/06)
Field Goals Attempted	
Field Goal Percentage	69.2% vs. Cincinnati (1/25/08)*
3 PT Field Goals Made	
2 DT Field Coals Made	24 vs. Dittaburah (1/4/06)
3 PT Field Goals Attempted	24 vs. Pittsburgh (1/4/06)
3 PT Field Goals Percentage	71.4% (6-8) vs. Connecticut (2/21/05)
Free Throws Made	
Free Throws Attempted	
Free Throw Percentage	100.0% (13-13) vs. Villanova (1/8/05)*
Total Dahaunda	
off : D	
	27 vs. Georgetown (3/4/04)*
Assists	14 vs. Cinncinnati (1/15/08)*
Steals	6 vs. Villanova (1/17/07)
	4 vs. Connecticut (3/11/04)
Diocked Oriols	
_	vs. Villanova (1/8/05)*
Turnovers	13 vs. Marquette (1/12/08)
Fouls	26 vs. Pittsburgh (1/4/06)
Notre Dame – BIG EAST Team Gar	me High (Total)
Points	116 vs. Georgetown (2/9/02)
	41 vs. Georgetown (2/9/02)
Field Coal Descenters	
Field Goal Percentage	66.7% (34-51) vs. Pittsburgh (1/30/02)*
3 PT Field Goals Made	
	17 vs. Louisville (2/4/06)#
3 PT Field Goals Attempted	17 vs. Louisville (2/4/06)# 36 vs. Pittsburgh (1/4/06)
3 PT Field Goals Percentage	61.9% (13-21) vs. Providence (1/14/06)*
Eroo Through Mada	24 va Cinainnati (4/45/00)*
Free Throws Attempted	42 vs. Cincinnati (1/15/08)*
Free Throw Percentage	100.0% (19-19) vs. Villanova (1/14/03)#*
	64 vs. Georgetown (2/9/02)
Offensive Rehounds	24 vs. Seton Hall (1/8/01)
Defensive Dehausts	24 vo 14/24 Virginia (4/2/20)*
Deletisive Redourids	
	20 vs. St. John's (3/6/04)
Steals	10 on three occasions
Turnovers	26 vs. Pittsburgh (2/8/00)
Fouls	32 vs. Pittsburgh (2/6/00)
FUUI5	32 vs. Pillsburgn (1/4/06)
*Indicatos gamo played at the Joyce	Orante a Natura Demanda Indi

Fouls		32 vs. F
,	game played at the Joyce Center, school record	Notre Dame, Ind.

N / D DIO 5405 T O I	(4 (11 10
Notre Dame – BIG EAST Team Game L	.ows (1st Half)
Points	19 vs. Connecticut (2/12/04)*
Field Goals Made	6 vs. Connecticut (2/21/04)
	6 vs. Cincinnati (1/15/08)*
Field Goals Attempted	24 on four occasions
Field Goal Percentage	18.8% (6-32) vs. Connecticut (2/21/04)
3 PT Field Goals Made	0 vs West Virginia (1/7/04)
o i i i icia Godio Made	0 vs. Connecticut (1/12/00)
3 PT Field Goals Attempted	5 vo Virginio Took (1/20/04)
3 PT Field Goals Attempted	
	5 vs. West Virginia (1/3/08)*
3 PT Field Goals Percentage	8.3% (1-12) vs. Providence (1/21/03)
Free Throws Made	0 on five occasions
Free Throws Attempted	0 on five occasions
Free Throw Percentage	0.0% on five occasions
Total Rebounds	
Offensive Rebounds	0 on three occasions
Defensive Rebounds	
Assists	
Steals	
Blocked Shots	U on nine occasions
Turnovers	1 vs. Georgetown (3/4/04)*
Fouls	3 vs. DePaul (1/7/06)
Notre Dame - BIG EAST Team Game L	ows (2nd Half)
Points	
Field Goals Made	
Field Goals Attempted	
rield Goals Attempted	19 vs. West Virgnia (1/9/07)*
Field Goal Percentage	29 00/ (7 25) va Cyraeyaa (1/10/05)
Field Goal Percentage	20.0% (7-25) VS. Syracuse (1/10/05)
3 PT Field Goals Made	
3 PT Field Goals Attempted	
	7 vs. West Virginia (1/3/08)*
3 PT Field Goals Percentage	10.0% (1-10) vs. Seton Hall (1/12/03)*
Free Throws Made	0 vs. Pittsburgh (1/12/04)
Free Throws Attempted	
•	2 vs. West Virginia (2/1/06)
Free Throw Percentage	0.0% (0-2) vs. Pittsburgh (1/12/04)
Total Rebounds	7 vs. Putgers (3/1/03)
Offensive Rebounds	2 vo Dittohurah (2/0/02)*
Ollerisive Repourius	
D(: D)	3 vs. Boston College (2/8/05)*
Defensive Rebounds	4 vs. Rutgers (3/1/03)
Assists	
Steals	
	0 vs. Villanova (1/26/05)
Blocked Shots	0 on five occasions
Turnovers	
Fouls	3 vs. West Virginia (1/7/04)*
1 0010	0 vs. vvost virginia (1/7/04)
Notre Dame – BIG EAST Team Game L	ove (Total)
Notre Dame – BIG EAST Team Game L	.ows (Total)
Points	
Field Goals Made	13 vs. Rutgers (3/1/03)
Field Goals Attempted	
Field Goal Percentage	29.7% (19-64) vs. Connecticut (2/21/04)
3 PT Field Goals Made	0 vs. Connecticut (1/12/99)
3 PT Field Goals Attempted	6 vs. Seton Hall (2/6/99)
3 PT Field Goals Percentage	10.5% vs. Rutgers (2/14/02)
Free Throws Made	
1 100 THIOWS IVIAGO	2 vs. Most Virginia (2/1/02)
Free Throws Attempted	4 vs. Pittohurah (2/1/00)
Free Throw Personts To	4 vs. Pittsburgh (3/8/01)
Free Throw Percentage	
Total Rebounds	
Offensive Rebounds	
Defensive Rebounds	

 Blocked Shots.
 0 vs. Georgetown (1/6/07)

 Turnovers
 4 vs. Connecticut (2/9/04)*

3 vs. Georgetown (1/23/05)

4 vs. Connecticut (OT) (2/21/06)



Opponent Highs and Lows in a BIG EAST Game

Opponent – BIG EAST Team Game Hi	igh (1st Half) 54, Connecticut (1/12/99)
	22, Syracuse (3/4/03)*
Field Goals Attempted	
Field Goal Percentage	65.2% (15-23), Providence (2/21/96)*
3 PT Field Goals Made	9 on three occasions
3 PT Field Goals Attempted	19, West Virginia (2/2/00)*
0.07.5: 11.0 1.0	19, Syracuse (1/11/06)*
3 PT Field Goals Percentage	100.0% (5-5), Connecticut (2/8/97)*
Free Throws Made	21, Connecticut (1/12/99)
Free Throws Attempted	23, Connecticut (1/12/99)
Free Throw Percentage	100.0% (7-7), Connecticut (3/11/04)
	100.0% (8-8), Providence (3/2/02)*
	14, Georgetown (3/8/03)
Defensive Rebounds	21, Connecticut (3/11/04)
	21, Connecticut (2/21/04)
Assists	12, Villanova (1/17/07)
	14, Pittsburgh (1/6/03)
Fouls	14, Rutgers (1/31/04)
Opponent – BIG EAST Team Game Hi	igh (2nd Half)
	60, Georgetown (2/9/02)
	66.7 % (20-30), Pittsburgh (3/5/05)*
3 PT Field Goals Made	
3 PT Field Goals Attempted	20, Miami (2/23/02)
	83.3% (5-6), Boston College (3/1/97)
	24, Pittsburgh (1/4/06)
Free Throws Attempted	
Free Throw Percentage	100.0% (14-14), Miami (1/28/00)*
	30, Pittsburgh (1/4/06)
Offensive Rebounds	
	13, Virginia Tech (1/20/04)
Defensive Rebounds	
Assists	19, Pittsburgh (1/4/06)
Steals	8, Marquette (1/12/08)
	6, Syracuse (1/11/06)*
	6, Connecticut (1/5/08)*
Turnovers	10, Rutgers (1/31/04)
	20, Seton Hall (2/18/06)
	, , , , , , , , , , , , , , , , , , , ,
Opponent - BIG EAST Team Game Hi	igh (Total)
Points	111, Georgetown (2/9/02)
	41, Syracuse (3/4/03)*
Field Goals Attempted	87, Georgetown (1/7/97)
Field Goal Percentage	56.5% (34-60), Syracuse (1/17/04)*
	14, Syracuse (1/16/00)
3 PT Field Goals Attempted	36, Boston College (1/2/00)*
3 PT Field Goals Percentage	71.4% (5-7), Seton Hall (2/5/03)
	32, Connecticut (1/12/99)
Free Throw Percentage	94.4% (17-18), Miami (1/25/00)*
	32, Georgetown (1/7/97)
	30, Pittsburgh (1/4/06)
	24, Georgetown (2/10/99)*
Blocked Shots	19, Connecticut (OT) (2/21/06)
Turnovers	23, Villanova (1/6/02)*
Fouls	
1 VuiV	

	2001 CO MONO Backetban	
Opponent – BIG EAST Team Game		
Field Goals Made		
Field Goals Attempted		
Field Goal Percentage		
	0 on seven occasions	
3 PT Field Goals Attempted		
	0.0% (0-10), DePaul (2/20/07)*	
	0.0% (0-8), Connecticut (1/5/08)*	
Free Throws Made	0 on three occassions	
Free Throws Attempted	0, Rutgers (1/31/04)	
Troo Timowo / Klomptod	0, West Virginia (1/9/02)	
Free Throw Percentage		
	0, Virginia Tech (1/20/04)	
Bolonoivo Nobodindo	7, West Virginia (1/3/08)*	
Assists	2, South Florida (2/15/06)*	
	0, Connecticut (3/11/04)	
Otodio	0, Georgetown (3/4/04)*	
Blocked Shots	0 on six occasions	
	3, Pittsburgh (2/7/04)*	
1 ouis	5, i illəburgii (2/1/04)	
Opponent – BIG EAST Team Game Lows (2nd Half)		
Points	21, Rutgers (1/14/03)*	
Field Goals Made		
Field Goals Attempted	17, Boston College (1/9/96)	
Field Goal Percentage	22.7%, West Virginia (1/9/02)	
3 PT Field Goals Attempted		
3 PT Field Goals Percentage	0.0% (0-3), Connecticut (2/26/01)	
	0, Pittsburgh (12/6/97)	

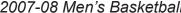
DT Field Ocale Made	
3 PT Field Goals Made	
3 PT Field Goals Attempted	
3 PT Field Goals Percentage	0.0% (0-3), Connecticut (2/26/01)
Free Throws Made	0, Pittsburgh (12/6/97)
	0, St. John's (1/23/07)
Free Throws Attempted	0. Pittsburgh (1/29/97)
, , , , , , , , , , , , , , , , , , ,	0, St. John's (1/23/07)
Free Throw Percentage	
	0.0% (0-0), St. John's (1/23/07)
Total Rebounds	
	9, Virginia Tech (2/22/03)*
Offensive Rebounds	
Defensive Rebounds	
Assists	
Steals	
	0, West Virginia (1/15/05)
Blocked Shots	
Turnovers	
Fouls	
	2, 33.1100tiout (2/2 1/00)
Opponent - BIG EAST Team Game Lows	(Total)
Opponent - Dio LAOT Team Game Lows	10 Coornels (2/4/04)*

Opponent – BIG EAST Team Game Lo	iws (Total)
Points	48, Georgetown (3/4/04)*
Field Goals Made	
Field Goals Attempted	
Field Goal Percentage	28.1% (18-64), Georgetown (3/4/04)*
3 PT Field Goals Made	1, Georgetown (2/7/98)
	1, South Florida (2/15/06)*
3 PT Field Goals Attempted	7, Seton Hall (2/5/03)
3 PT Field Goals Percentage	9.5% (2-21), Seton Hall (2/6/99)
Free Throws Made	2, Connecticut (2/12/00)*
Free Throws Attempted	3, Connecticut (2/12/00)*
Free Throw Percentage	
Total Rebounds	
Offensive Rebounds	
Defensive Rebounds	
Assists	
Steals	1, Connecticut (3/11/04)
Blocked Shots	0 on three occasions
Turnovers	
Fouls	11, Connecticut (3/11/04)

^{*} Indicates game played at the Joyce Center, Notre Dame, Ind.









The Last Time ...

Notre Dame recorded a	
	was on 12/29/07 - ND 87, Brown 54 (33 points)*
40-Point win	was on 12/8/07 - ND 108, Northern Illinois (46 points)*
	was on 12/28/06 - ND 101, Rider 51 (50 points)
30-Point loss	was on 1/7/99 - ND 62, Villanova 93 (31 points)*
Notre Dame shot	
	was on 12/8/07 - 62.1% (36-58) vs. Northern Illinois (ND 108 - Northern Illinois 62)
65% on FGs	was on 1/30/02 - 66.7% (34-51) vs. Pittsburgh (ND 89 - Pittsburgh 76)*
90% on F1s	was on 1/5/08 – 90.9% (10-11) vs. Connecticut (ND 73 - Connecticut 67)*
Notre Dame	
Won 10 games in a row	was from 11/24/07 thru 1/5/08 - 10 straight
	never
	was from 1/20/06 thru 2/4/06 - 5 straight was on 12/8/07 (ND 108 - Northern Illinois 62)*
	road
- Scored 100 points at a ne	utral sitewas on 3/12/78 (ND 100 - Houston 77) (NCAA First Round, Tulsa, OK)
- Scored 100 points and los	t
Allowed 100 points	was on 1/17/07 vs. Villanova (ND 87 – Villanova 102)
Scored less than 50 points	was on 1/6/07 vs. Georgetown (ND 48 - Georgetown 66)
Allowed less than 50 points	
	was on 3/20/06 vs. Michigan (ND 87 – Michigan 84 - 20T)
- Played in a Multi-Overtime	e Gamewas on 3/20/06 vs. Michigan (ND 87 – Michigan 84 - 2OT) was on 2/9/03 vs. Pittsburgh (ND 66 - Pittsburgh 64 - Torin Francis layup at 00:00.6)*
	was on 2/20/07 vs. DePaul (ND 78 – DePaul 54)* Colin Falls 19, Rob Kurz 15, Luke Harangody 13, Tory Jackson 13, Russell Carter 13
Had 6 double figure scorers	. was on 12/14/03 vs. DePaul (ND 82 - DePaul 69) Jordan Cornette 17, Chris Thomas 13, Colin Falls 12, Torin Francis 12, Chris Quinn 12, Rick Cornett 10
Had two double-figure rebounde	rswas on 1/5/08 vs. Connecticut (ND 73 - Connecticu 67) Luke Harangody 10, Rob Kurz 10*
Had two players with double-dou	ibles was on 1/5/08 vs. Connecticut (ND 73 - Connecticut 67) Luke Harangody (14 pts, 10 rebs), Rob Kurz (14 pts, 10 rebs)*
Had three players with double-do	publesnever
Had two 20-point scorers	
Had three 20-point scorers	
	was on 12/29/07 – 13-32 (40.6%) vs. Brown (ND 87 – Brown 54)* was on 12/29/07 – 7 turnovers vs. Brown (ND 87 - Brown 54)*
	was on 2/21/06 - 4 turnovers vs. Connecticut (ND 74 - Connecticut 75 - OT)
Committed 25 turnovers	was on 2/8/00 - 26 turnovers vs. Villanova (ND 69 - Villanova 86)
An Irish player had	
	was on 1/15/08 - Luke Harangody (25) vs. Cincinnati (ND 94 - Cincinnati 71)*
30+ points	was on 1/5/08 - Kyle McAlarney (32) vs. Connecticut (ND 73 - Connecticut 67)*
35+ points	was on 1/4/06 – Chris Quinn (37) vs. Pittsburgh (ND 97 - Pittsburgh 100 2OT)
	was on 1/3/08 - Luke Harangody (16) vs. West Virginia (ND 74 - West Virginia 56)*
a "triple double"	was on 1/15/08 - Rob Kurz (17 pts, 10 rebs) vs. Cincinnati (ND 91 – Cincinnati 74)*was on 11/16/01 - Chris Thomas (24 pts, 11 ast, 11 steals) vs. New Hampshire (ND 99 - New Hampshire 53)*
	was on 1/3/08 - Luke Harangody (29 pts, 16 rebs) vs. West Virginia (ND 69 - West Virginia 56)*
20 points and 20 rebounds	
10 assists	was on 1/5/08 - Tory Jackson (11) vs. Connecticut (ND 73 - Connecticut 67)*
10 blocks	was on 11/17/02 - Jordan Cornétte (11) vs. Belmont (ND 76 - Belmont 48)*#
10 steals	was on 11/16/01 - Chris Thomas (11) vs. New Hampshire (ND 99, New Hampshire 53)*#
An opposing player had	
25+ points	was on 12/22/07 - Manny Quezada (25), San Francisco (ND 84 - San Francisco 76)*
30+ points	was on 3-9-07 - Jeff Green (30), Georgetown (ND 82 - Georgetown 84)
35+ points	was on 2/1/03 - Mike Sweetney (38), Georgetown (ND 93 - Georgetown 92 2OT)
4U+ points	
10 rebounds	
a "double-double"	was on 3/6/07 - Terrance Roberts (20), Syracuse (ND 69 - Syracuse 63)was on 1/12/08 - Lazar Hayward (17 pts, 11 rebs), Marquette (ND 66 - Marquette 92)*
a "triple-double"	
	was on 3/16/07 - Torrell Martin (20 pts, 11 rebs) Winthrop (ND 64 - Winthrop 74)
20 points and 20 rebounds	was on 2/9/02 - Mike Sweetney (35 pts,20 rebs)Georgetown (ND 116 - Georgetown 111 - 4OT)
10 assists	was on 3/16/07 - Michael Jenkins (11), Winthrop (ND 64 - North Carolina 74)
10 blocks	was on 1/5/08 - Hasheem Thabeet (10), Connecticut (ND 73 - Connecticut 67)*
10 steals	
*indicates Notre Dame home gai	me; #school record; @Joyce Center record









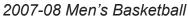
The Last Time In A BIG EAST Game...

N	The Last Time in A BIG EAST Game
Notre Dame Recorded a	never
	never never
	never
	was on 1/7/99 – ND 62, Villanova 93 (31 points)
	(* F*****)
Notre Dame Shot	
	was on 1/6/01 – 60.8% (31-51) vs. Rutgers (ND 87 - Rutgers 80)*
90% on F1s	was on 1/20/06 – 92.3% (12-13) vs. Marquette (ND 65 - Marquette 67)
Notre Dame	
	was from 2/15/07 thru 3/3/07 (5 straight)
	never
Lost 5 BIG EAST games in a row	was from 1/20/06 thru 2/4/04 (5 straight)
Scored 100 points	was on 1/30/07 (ND 103 - Syracuse 91)
	was on 1/30/07 (ND 103 - Syracuse 91)
	never
-Scored 100 points and lost	
Allowed less than 50 points	was on 3/4/04 vs. Georgetown (ND 61 - Georgetown 48)*
Played an Overtime game	was on 2/6/06 vs. Louisville (ND 89 - Louisville 86 - OT)
-Played in a Multi-Overtime Game	was on 1/24/06 vs. Georgetown (ND 82 - Georgetown 85 - 2OT)*
Won on a "last second" shot	was on 2/9/03 vs. Pittsburgh (ND 66 - Pittsburgh 64 - Torin Francis layup at 00:00.6)*
	. DePaul (ND 78- DePaul 54)* - Colin Falls 19, Rob Kurz 15, Luke Harangody 13, Tory Jackson 13, Russell Carter 13
	never
Had 7 double figure scorers	never
	was on 1/5/08 vs. Connecticut (ND 76 - Connecticut 63) - Luke Harangody 10, Rob Kurz 10*
Had three players with double doubleswas	s on 1/5/08 vs. Connecticut (ND 76 - Connecticut 63) - Luke Harangody (14 pts, 10 rebs), Rob Kurz (14 pts, 10 rebs)*never
Had two 30-point scorers	was on 2/18/06 vs. Seton Hall (ND 102 – Seton Hall 91) - Chris Quinn - 34, Colin Falls - 32
Had two 20-point scorers	was on 1-15-08 vs. Cincinnati (ND 91 - Cincinnati 74) - Luke Harangody - 25, Kyle McAlarney - 22*
	was on 3/8/07 vs. Syracuse (ND 89 - Syracuse 83) - Russell Carter 24, Luke Harangody 20, Colin Falls 23
Made 10 three-point field goals	was on 3/9/07 – 10-26 (38.5%) vs. Georgetown (ND 82 - Georgetown 84)
Committed 10 turnovers or less	was on 3/3/07 - 9 turnovers vs. Rutgers (ND 73- Rutgers 66)
Committed 5 turnovers or less	was on 2/21/06 - 4 turnovers vs. Connecticut (ND 74 - Connecticut 75 - OT)
	was on 2/8/00 - 26 turnovers vs. Villanova (ND 69 - Villanova 86)
Forced 25 turnovers	never
An Irish player had	
25+ points	was on 1/15/08 - Luke Harangody (25) vs. Cincinnati (ND 91 - Cincinnati 74)*
30+ points	was on 1/5/08 - Kyle McAlarney (32) vs. Connecticut (ND 73 - Connecticut 67)*
35+ points	was on 1/4/06 - Chris Quinn (37) vs. Pittsburgh (ND 97 - Pittsburgh 100 - 2OT)
40+ points	never
15 or more rebounds	was on 1/3/08 - Luke Harangody (16) vs. West Virginia (ND 69 - West Virginia 56)*
20 rebounds	
	was on 1/15/08 vs. Cincinnati (ND 91 - Cincinnati 74) - Rob Kurz (17 pts, 10 rebs)*never
20 noints and 10 rehounds	was on 1/12/08 - Luke Harangody (29 pts, 14 rebs) vs. Marquette (ND 66 - Marquette 92)*
20 points and 20 rebounds	
10 assists.	was on 1/5/08 - Tory Jackson (11) vs. Connecticut (ND 73 - Connecticut 67)*
	never
10 steals	never
An opposing player had	
20 - points	was on 2/8/07 - Wilson Chandler (25), DePaul (ND 66 - DePaul 67)
35+ noints	was on 3/9/07 - Jeff Green (30), Georgetown (ND 82 - Georgetown 84)was on 2/1/03 - Mike Sweetney (38), Georgetown (ND 93 - Georgetown 92 - 2OT)
40+ points	
15 rebounds	was on 2/3/07 - McHugh Mattis (16), South Florida (ND 63 - South Florida 69)
20 rebounds	was on 3/8/07 - Terrance Roberts (20), Syracuse (ND 89 - Syracuse 83)
a "double-double"	was on 1/12/08 - Lazar Hayward (17 pts, 11 rebs), Marquette (ND 66 - Marquette 92)*
a "triple-double"	was on 2/21/06 - Marcus Williams (18 pts, 10 rebs, 13 asts), Connecticut (ND 74 - Connecticut 75 - OT)
20 points and 10 rebounds	was on 3-9-07 - Jeff Green (30 pts, 12 rebs), Georgetown (ND 82 - Georgetown 84)
20 points and 20 rebounds	was on 2/9/02 - Mike Sweetney (35 pts,20 rebs), Georgetown (ND 116 - Georgetown 111 - 40T)
10 dosists	
	was on 1/5/08 - Hasheem Thabeet (10), Connecticut (ND 73 - Connecticut 67)*never
Note: Notre Dame began playing as a member of the	

Note: Notre Dame began playing as a member of the BIG EAST Conference in 1995-96.

* indicates Notre Dame home game; @ indicates Joyce Center record; # indicates school record









Rob Kurz #31 Forward • Senior • 6-9 • 232 Lower Gwynedd, Pa. (Penn Charter)

SENIOR SEASON (2007-08):

Has started all 16 contests for the Irish this season, has scored in double figures in 12 games and grabbed 10-plus boards in eight contests ... regis-

tered sixth double-double of the season with 17 points and 10 rebounds vs. Cincinnati (1/15) ... finished with 14 points and 10 boards vs. Connecticut (1/5) ... matched career-high 13 rebounds against West Virginia (1/3) ... recorded third double-double of the season vs. Brown (12/29) as he finished with 15 points and 11 boards ... posted second back-to-back doubledouble of his career when he finished with season-high 23 points and grabbed a career-high 13 boards against North Florida (12/31) ... had team high 17 points against Northern Illinois (12/8) ... netted a season high 20 points against Colgate (11/26) ... also brought down 10 rebounds against the Raiders to mark his second double-double of the season ... grabbed season high 11 rebounds vs. Youngstown State (11/24) ... played season high 31 minutes vs. Georgia Tech (11/19) ... was 3-of-5 behind the arc against the Yellow Jackets ... was perfect from the line (6-6) against Tech ... recorded 15 points against Monmouth in only 24 minutes of play (11/16) ... played 28 minutes vs. Long Island in season opener with a season high 19 points (11/12) ... recorded first double-double of the season (12th of career) ... was 8-of-12 from the field, tying career high eight field goals ... also finished with 10 rebounds vs. the Blackbirds ... recorded four blocked shots against Long Island, another season-high ... BIG EAST Weekly Honor Roll (12/31).

		Ca	reer S	tats	vs. Tł	ne BIG	EAS	ST			
				3Pt.							
Opponent	G-GS	Min.	FG-	FG-	FT-	Reb.	Α	PF	BS	ST	Pts.
			FGA	FGA	FTA						
Cincinnati	2-2	61/30.5	5-14	1-3	11-14	17/8.5	3	6	1	1	22/11.0
Connecticut	3-1	58/19.3	7-17	4-5	2-4	17/5.7	1	6	2	2	20/6.7
DePaul	4-2	112/28.0	15-24	7-8	5-8	25/6.3	7	7	4	3	42/10.5
Georgetown	5-4	127/25.4	12-29	4-9	15-15	30/6.0	4	10	4	4	40/8.0
Louisville	2-1	47/23.5	2-11	1-4	8-10	13/6.5	7	8	3	0	13/6.5
Marquette	4-3	105/26.3	9-25	2-10	5-7	16/4.0	2	7	3	2	27/6.8
Pittsburgh	1-0	15/15.0	2-2	0-0	2-2	2/2.0	0	3	0	0	6/6.0
Providence	4-2	77/19.3	10-23	0-3	5-12	19/4.8	1	7	5	1	28/7.0
Rutgers	2-1	40/20.0	5-9	1-1	4-5	8/4.0	3	5	1	0	15/7.5
St. John's	1-1	27/27.0	1-8	0-3	5-6	9/9.0	0	3	2	1	7/7.0
Seton Hall	2-1	46/23.0	5-7	1-2	15-19	10/5.0	2	6	3	0	26/13.0
South Florida	3-1	75/25.0	8-16	3-3	12-14	22/7.3	1	7	7	2	31/10.3
Syracuse	2-2	53/26.5	5-17	1-2	12-15	11/5.5	1	2	2	1	17/8.5
Villanova	3-3	67/22.3	7-19	0-3	7-10	21/7.0	0	9	2	3	21/7.0
West Virginia	4-2	77/19.3	3-10	0-0	10-13	25/6.3	2	5	3	0	16/4.0

Ca	reer Highs
Points	25 vs. Lehigh (11-27-06)
Field Goals8 vs. l	Lafayette (11-20-05) and Long Island (11-12-07)
Field Goals Attempted	13 vs. Alabama (12-7-06) and DePaul (2-8-07)
Field-Goal Percentage	1.000 on four occasions
Three-Point Field Goals	3 on four occasions
Three-Point Field Goals Attempted	.5 vs. Georgia Tech (11-19-07) and North Florida (12-31-07)
Three-Point Field Goal Percentage	1.000 on 10 occasions
Free Throws	12 vs. Lehigh (11-27-06)
Free Throws Attempted	13 vs. Lehigh (11-27-06) and Rider (12-28-06)
Free-Throw Percentage	1.000 on 24 occasions
Rebounds13 vs. Nor	th Florida (12-31-07) and West Virginia (1-3-08)
Assists	7 vs. Elon (12-16-06)
Blocked Shots	5 vs. Wofford (12-30-05)
Steals	3 on four occasions
Minutes	43 vs. Georgetown (1-24-06)

						Season St	ats									
		Total						Rebo	unds							
Орр.	Min.	FG-FGA	Pct.	3FG-FGA	Pct.	FT-FTA	Pct.	Off.	Def.	Total	PF	Α	TO	BLK	Stl.	Pts.
Long Island (S)	28	8-12	.667	1-3	.333	2-2	1.000	2	8	10	2	3	0	4	0	19
Monmouth (S)	24	5-9	.556	1-1	1.000	4-7	.571	2	3	5	2	3	4	1	0	15
Baylor (S)	27	2-11	.182	2-4	.500	7-8	.875	1	4	5	4	0	2	0	1	13
Georgia Tech (S)	31	3-6	.500	3-5	.600	6-6	1.000	2	3	5	4	4	3	2	1	15
Youngstown State (S)	26	3-5	.600	0-0	.000	2-3	.667	1	10	11	2	4	0	2	0	8
Colgate (S)	28	7-10	.700	0-2	.000	6-6	1.000	5	5	10	2	4	2	1	1	20
Eastern Michigan (S)	27	2-5	.400	0-0	.000	3-7	.429	2	4	6	3	4	2	3	0	7
Kansas State (S)	21	3-5	.600	0-1	.000	0-0	.000	0	3	3	2	0	4	1	1	6
Northern Illinois (S)	19	4-7	.571	2-2	1.000	7-8	.875	1	5	6	3	2	1	0	0	17
San Francisco (S)	29	5-9	.556	1-2	.500	1-1	1.000	2	6	8	2	3	1	0	3	12
Brown (S)	26	5-10	.500	0-2	.000	5-5	1.000	3	8	11	2	1	1	1	1	15
North Florida (S)	32	7-11	.636	3-5	.600	6-8	.750	3	10	13	4	4	3	1	2	23
West Virginia (S)	35	1-5	.200	0-0	.000	6-6	1.000	4	9	13	2	1	4	2	0	8
Connecticut (S)	31	5-12	.417	2-3	.667	2-2	1.000	5	5	10	4	1	2	2	1	14
Marquette (S)	25	3-8	.375	2-6	.333	3-4	.750	1	5	6	2	1	4	0	1	11
Cincinnati (S)	32	4-11	.363	1-3	.333	8-9	.889	4	6	10	3	3	2	1	1	17

							Career Sta	atistics									
					3-Point				Reb	ounds							
YEAR	G-S	MIN/AVG	FG-FGA	PCT.	FG-FGA	PCT.	FT-FTA	PCT.	0	D	TOT	AVG.	AST.	STL	BLK	PF-D	PTS/AVG
2004-05	14-0	66/4.7	5-14	.357	1-3	.333	8-14	.571	8	8	16	1.1	3	1	2	9-1	19/1.4
BIG EAST	4-0	4/1.0	0-0	.000	0-0	.000	0-0	.000	0	0	0	0.0	0	0	0	0-0	0/0.0
2005-06	30-12	638/21.3	61-131	.466	11-25	.440	58-75	.773	55	97	152	5.1	19	15	26	76-3	191/6.4
BIG EAST	16-5	339/21.2	32-71	.451	6-13	.462	33-44	.750	25	50	75	4.7	6	7	11	37-1	103/6.5
2006-07	31-30	868/28.0	113-226	.500	21-49	.429	145-179	.810	94	154	248	8.0	53	24	46	85-1	392/12.6
BIG EAST	15-14	434/28.9	45-107	.421	10-25	.400	56-77	.727	43	64	107	7.1	19	6	23	41-0	156/10.4
2007-08	16-16	441/27.6	67-136	.493	18-39	.462	68-82	.829	38	94	132	8.3	38	13	21	43-0	220/13.8
BIG EAST	4-4	123/30.8	13-36	.361	5-12	.417	19-21	.905	14	25	39	9.8	6	3	5	11-0	50/12.5
TOTALS	91-58	2013/22.1	246-507	.485	51-116	.440	279-350	.797	195	353	548	6.0	113	53	95	213-5	805/8.9
BIG EAST	39-23	900/23.1	90-214	.421	21-50	.420	108-142	.761	82	139	221	5.7	31	16	39	89-1	309/7.9





Ryan Ayers #42 Guard/Forward • Junior • 6-7 • 210 Blue Bell, Pa. (Germantown Academy)

JUNIOR SEASON (2007-08):

Has been in the starting lineup for all 16 games and has scored in double figures in five contests ... knocked down two free-throws near the end of

the second half to seal win over Connecticut (1/5) ... registered second double-figure scoring effort of the season (and third of his career) against Eastern Michigan (12/1) when he finished with 12 points, hitting 4-5 shots from the field, including 3-4 from three-point range ... finished with 11 points against Northern Illinois ... matched career-high with three assists vs. Youngstown State (11/24) ... netted a personal-best 13 points and five field goals against Monmouth (11/16) in addition to grabbing a career-high seven rebounds ... posted season-high 32 minutes against the Hawks ... matched career-high of 13 points against Brown (12/29) and also grabbed six boards ... followed that up with the first back-to-back double-figure scoring effort of his career when he finished with 10 points and six boards vs. North Florida (12/31) ... made first career season-opener start with the Irish against Long Island (11/12) and second of his career ... netted seven points and grabbed four rebounds vs. Cincinnati (1/15) in 30 minutes ... scored eight or more points in nine games.

		Ca	reer S	Stats v	vs. Tl	ne BIG	EAS	ST			
				3Pt.							
Opponent	G-GS	Min.	FG- FGA	FG- FGA	FT- FTA	Reb.	Α	PF	BS	ST	Pts.
Cincinnati	2-1	60/30.0	6-6	5-5	2-4	5/2.5	1	1	1	1	19/9.5
Connecticut	1-1	32/32.0	1-6	1-4	2-2	3/3.0	0	2	0	1	5/5.0
DePaul	3-0	28/9.3	2-4	2-4	0-0	3/3.0	1	0	0	0	3/1.0
Georgetown	2-0	14/7.0	0-1	0-1	0-0	0/0.0	0	0	0	1	0/0.0
Louisville	1-0	3/3.0	0-0	0-0	0-0	0/0.0	0	1	0	0	0/0.0
Marquette	4-1	18/10.3	1-6	0-4	2-2	4/1.0	1	2	0	3	4/1.0
Pittsburgh	1-0	6/6.0	0-0	0-0	0-0	0/0.0	0	1	0	0	0/0.0
Providence	2-1	21/10.5	2-4	1-1	0-0	2/1.0	1	2	0	1	5/2.5
Rutgers	2-0	13/6.5	2-3	2-3	0-0	1/0.5	0	1	0	0	6/3.0
St. John's	0-0	0/0.0	0-0	0-0	0-0	0/0.0	0	0	0	0	0/0.0
Seton Hall	2-0	17/8.5	2-2	2-2	0-0	1/0.5	1	0	0	0	6/3.0
South Florida	2-0	21/10.5	2-6	1-3	0-1	4/2.0	0	0	0	2	5/2.5
Syracuse	2-0	20/10.0	2-5	1-4	2-2	1/0.5	0	3	1	0	7/3.5
Villanova	2-0	18/9.0	2-5	2-5	2-3	1/1.0	0	1	1	0	8/4.0
West Virginia	3_1	41/137	3-5	3-5	2-2	5/1 7	Λ	1	1	Λ	11/3 7

Care	er Highs
Points13 vs.	Monmouth (11-16-07) and Brown (12-29-07)
Field Goals5 vs.	Monmouth (11-16-07) and Brown (12-29-07)
Field Goals Attempted	11 vs. Brown (12-29-07)
Field-Goal Percentage	1.000 on six occasions
Three-Point Field Goals	4 vs. Cincinnati (2-18-07)
Three-Point Field Goals Attempted	7 vs. San Francisco (12-22-07)
Three-Point Field Goal Percentage	1.000 on eight occasions
Free Throws	3 vs. Stony Brook (12-30-06)
Free Throws Attempted	4 vs. Stony Brook (12-30-06)
Free-Throw Percentage	1.000 on eight occasions
Rebounds 7 vs. Winston-Sa	lem St. (11-29-06) and Monmouth (11-16-07)
Assists	3 on three occasions
Blocked Shots	2 vs. Monmouth (11-16-07)
Steals	5 vs. Winthrop (3-16-07)
Minutes	

						Season St	ats									
		Total						Rebo	unds							
Орр.	Min.	FG-FGA	Pct.	3FG-FGA	Pct.	FT-FTA	Pct.	Off.	Def.	Total	PF	Α	TO	BLK	Stl.	Pts.
Long Island (S)	24	3-8	.375	2-4	.500	0-0	.000	0	4	4	3	1	0	1	1	8
Monmouth (S)	32	5-6	.833	3-4	.750	0-0	.000	2	5	7	0	3	1	2	0	13
Baylor (S)	27	3-6	.500	3-5	.600	0-0	.000	1	2	3	3	1	1	0	0	9
Georgia Tech (S)	18	1-3	.333	1-2	.500	0-0	.000	1	1	2	0	0	0	0	1	3
Youngstown State (S)	26	2-8	.250	2-5	.400	0-0	.000	2	1	3	1	3	2	0	1	6
Colgate (S)	20	3-7	.429	1-4	.250	2-2	1.000	0	2	2	1	0	1	0	1	9
Eastern Michigan (S)	27	4-5	.800	3-4	.750	1-1	1.000	0	1	1	0	0	0	0	0	12
Kansas State (S)	30	2-8	.250	1-2	.500	0-1	.000	1	2	3	2	2	0	1	2	5
Northern Illinois (S)	19	4-6	.667	2-4	.500	1-3	.333	1	3	4	1	3	0	0	1	11
San Francisco (S)	29	3-8	.375	3-7	.429	0-0	.000	0	3	3	0	0	1	1	0	9
Brown (S)	20	5-11	.455	3-6	.500	0-0	.000	4	2	6	3	2	0	1	0	13
North Florida (S)	28	3-6	.500	2-4	.500	2-2	1.000	1	5	6	1	2	2	1	2	10
West Virginia (S)	36	2-4	.500	2-4	.500	2-2	1.000	0	5	5	1	0	2	1	0	8
Connecticut (S)	32	1-6	.167	1-4	.250	2-2	1.000	0	3	3	2	0	1	0	1	5
Marquette (S)	23	0-3	.000	0-2	.000	0-0	.000	0	2	2	1	1	0	0	1	0
Cincinnati (S)	30	2-2	1.000	1-1	1.000	2-4	.500	1	3	4	0	1	1	0	1	7

Career Statistics																	
YEAR	G-S	MIN/AVG	FG-FGA	PCT.	3-Point FG-FGA	PCT.	FT-FTA	PCT.	Rebo	ounds	тот	AVG.	AST.	STL	BLK	PF-D	PTS/AVG
2005-06	18-0	123/6.8	6-22	.273	3-12	.250	4-4	1.000	3	9	12	0.7	3	3	2	11-0	19/1.1
BIG EAST	8-0	27/3.4	2-5	.400	1-2	.500	0-0	.000	0	1	1	0.3	Ō	3	0	5-0	5/0.6
2006-07	30-1	358/11.9	28-67	.418	18-48	.375	14-18	.778	9	32	41	1.4	13	15	5	29-0	88/2.9
BIG EAST	15-1	175/11.7	18-30	.600	15-25	.600	6-8	.750	2	11	13	0.9	3	3	3	12-0	57/3.8
2007-08	16-16	421/26.3	43-97	.443	30-62	.484	12-17	.706	14	44	58	3.6	19	12	8	19-0	128/8.0
BIG EAST	4-4	121/30.3	5-15	.333	4-11	.364	6-8	.750	1	13	14	3.5	2	3	1	4-0	20/5.0
TOTAL	64-17	902/14.1	77-186	.414	51-122	.418	30-39	.769	26	85	111	1.7	35	30	15	59-0	235/3.7
BIG EAST	27-4	323/12.0	25-50	.500	20-38	.526	12-16	.750	3	25	28	1.0	5	9	4	21-0	82/3.0





Zach Hillesland #33 Forward • Junior • 6-9 • 233 Toledo, Ohio (St. John's Jesuit)

JUNIOR SEASON (2007-08):

Versatile player that brings spark to the Irish off the bench ... has grabbed five or more rebounds in 10 of the 15 contests he has played ... was 6-of-8

from the line vs. Northern Illinois, matching a career record six free throws (12/8) ... followed Georgia Tech performance with a 10-point performance vs. Youngtown State (11/24) to record first back-to-back double-figure scoring effort of his career ... netted 12 points for the Irish against Georgia Tech (11/19) while playing a season-high 27 minutes ... finished with nine points and six rebounds in win over Monmouth (11/16) ... grabbed a season-high nine rebounds versus scored eight points and grabbed a season-high seven rebounds vs. Long Island (11/12) ... scored eight points and grabbed four rebounds against San Francisco (12/22) as he matched a career-best six free throws from the line ... matched season-high with four assists vs. Brown (12/29) ... missed the North Florida game (12/31) after suffering sprained ankle in previous outing vs. Brown.

		Ca	reer S	tats v	/s. Tl	ne BIG	EAS	ST			
Opponent	G-GS	Min.	FG-	3Pt. FG-	FT-	Reb.	Α	PF	BS	ST	Pts.
			FGA	FGA	FTA						
Cincinnati	2-0	32/16.0	3-7	0-0	4-6	6/3.0	5	9	0	1	10/5.0
Connecticut	1-0	19/19.0	1-4	0-0	0-0	5/5.0	1	3	0	0	2/2.0
DePaul	2-0	32/16.0	2-6	0-0	0-0	4/2.0	5	4	1	2	4/2.0
Georgetown	2-0	36/18.0	4-6	0-0	1-2	9/4.5	0	3	0	3	9/4.5
Louisville	1-0	9/9.0	2-2	0-0	2-3	2/2.0	1	0	0	1	6/6.0
Marquette	3-0	44/14.7	2-6	0-0	3-8	72.3	4	7	2	1	9/3.0
Pittsburgh	1-0	1/1.0	0-0	0-0	0-0	0/0.0	0	0	0	0	0/0.0
Providence	2-0	36/18.0	7-11	0-0	0-3	8/4.0	3	3	0	2	14/7.0
Rutgers	2-0	23/11.5	2-4	0-0	0-0	8/4.0	3	4	0	0	4/2.0
St. John's	1-0	32/32.0	3-8	0-0	0-3	6/6.0	1	2	0	1	6/6.0
Seton Hall	2-0	25/12.5	6-10	0-0	0-1	10/5.0	8	1	1	2	12/6.0
South Florida	2-1	40/20.0	5-8	0-0	3-4	6/3.0	6	5	3	1	13/6.5
Syracuse	2-1	47/23.5	6-10	0-0	6-6	14/7.0	7	6	2	2	18/9.0
Villanova	2-0	37/18.5	1-7	0-0	6-9	9/4.5	2	7	1	1	8/4.0
West Virginia	2-0	34/17.0	3-4	0-0	1-2	6/3.0	6	2	0	0	7/3.5

	Career Highs
Points	14 vs. Syracuse (1-30-07) and Provdience (2-15-07)
Field Goals	7 vs. Providence (2-15-07)
Field Goals Attempted	11 vs. Providence (2-15-07)
Field-Goal Percentage	1.000 on nine occasions
Three-Point Field Goals	
Three-Point Field Goals Attempted	d
Three-Point Field Goal Percentage	······
Free Throws	6 on three occasions
Free Throws Attempted 8 vs. N	Northern Illinois (12-8-07) and San Francisco (12-22-07)
Free-Throw Percentage	1.000 on seven occasions
Rebounds	12 vs. IPFW (11-10-06)
Assists	8 vs. Seton Hall (1-14-07)
Blocked Shots	2 vs. South Florida (1-21-07)
Steals3 vs. L	afayette (11-14-06) and Northern Illinois (12-8-07)
Minutes	34 vs. Syracuse (1-30-07) and Providence (2-15-07)

		Total						Rebo	unds							
Орр.	Min.	FG-FGA	Pct.	3FG-FGA	Pct.	FT-FTA	Pct.	Off.	Def.	Total	PF	Α	TO	BLK	Stl.	Pts.
Long Island	24	4-9	.444	0-0	.000	0-1	.000	2	5	7	1	3	1	1	1	8
Monmouth	15	3-6	.500	0-0	.000	3-3	1.000	3	3	6	1	0	2	0	2	9
Baylor	16	1-3	.333	0-0	.000	1-2	.500	2	3	5	1	1	1	0	0	3
Georgia Tech	27	4-5	.800	0-0	.000	4-6	.667	1	4	5	4	2	4	0	2	12
Youngstown State	18	4-5	.800	0-0	.000	2-3	.667	3	2	5	3	3	4	2	1	10
Colgate	18	0-3	.000	0-0	.000	4-4	1.000	2	2	4	3	2	2	0	0	4
Eastern Michigan	24	2-3	.667	0-0	.000	0-0	.000	2	4	6	0	1	0	0	0	4
Kansas State	22	0-4	.000	0-0	.000	0-0	.000	5	4	9	1	2	0	1	1	0
Northern Illinois	16	1-3	.333	0-0	.000	6-8	.750	0	5	5	1	4	1	0	3	8
San Francisco	22	1-1	1.000	0-0	.000	6-8	.750	0	4	4	3	1	2	1	2	8
Brown	20	2-4	.500	0-0	.000	0-0	.000	1	4	5	3	4	1	0	0	4
North Florida	DNP-Inj.															
West Virginia	20	2-3	.667	0-0	.000	1-2	.500	0	3	3	2	3	5	0	0	5
Connecticut	19	1-4	.250	0-0	.000	0-0	.000	1	4	5	3	1	1	0	0	2
Marquette	22	0-3	.000	0-0	.000	2-4	.500	0	2	2	3	2	2	1	0	2
Cincinnati	13	0-2	.000	0-0	.000	3-4	.750	1	2	3	4	2	0	0	0	3

Career Statistics																	
YEAR	G-S	MIN/AVG	FG-FGA	PCT.	3-Point FG-FGA	PCT.	FT-FTA	PCT.	Reb	ounds D	тот	AVG.	AST.	STL	BLK	PF-D	PTS/AVG
2005-06	13-0	29/2.2	3-6	.500	0-0	.000	2-2	1.000	0	3	3	0.2	3	0	0	5-0	8/0.6
BIG EAST	5-0	7/1.4	1-1	1.000	0-0	.000	0-0	.000	0	0	0	0.0	1	0	0	1-0	2/0.4
2006-07	32-4	628/19.6	70-121	.579	0-0	.000	44-76	.579	41	112	153	4.8	71	33	13	81-1	184/5.8
BIG EAST	16-2	339/21.2	40-76	.526	0-0	.000	20-36	.556	21	60	81	5.1	42	14	8	44-1	100/6.3
2007-08	15-0	296/19.7	25-58	.431	0-0	.000	32-45	.711	23	51	74	4.9	31	12	6	33-0	82/5.5
BIG EAST	4-0	74/18.5	3-12	.250	0-0	.000	6-10	.600	2	11	13	3.3	8	0	1	8-0	12/3.0
TOTALS	60-4	953/15.9	98-185	.530	0-0	.000	78-123	.634	64	166	230	3.8	105	45	19	119-1	274/4.6
BIG EAST	25-2	420/16.8	44-89	.494	0-0	.000	26-46	.565	23	71	94	3.8	51	14	9	53-1	114/4.6







Kyle McAlarney #23 Guard • Junior • 6-0 • 196 Staten Island, N.Y. (Moore Catholic)

JUNIOR SEASON (2007-08):

Recorded career-high 32 points in win over Connecticut (1/5) ... played 30-plus minutes in 15 of 16 games ... notched nine assists to lead the

team against West Virginia (1/3) ... his seven game double-figure scoring streak — which was halted by North Florida (12/31) — was the longest of his career ... topped 20-plus point mark for the fifth time this sason with 22 points vs. Cincinnati (1/15) ... reached double figures for the sixth straight game versus San Francisco (12/22) as he finished with 14 points ... scored Notre Dame's final nine points and finished with 18 points against Kansas State (12/4) ... named to the BIG EAST Weekly Honor Roll (12/3) ... recorded third consecutive 20-plus point outing vs. Eastern Michigan (12/1) hitting 8-10 from the field and 5-7 from beyond the arc ... set career-high 25 points, just two days after 23-point contest against Colgate (11/26) ... was 7-of-10 from behind the arc against the Raiders ... scored 23 points on 5-10 shooting from three-point range vs. Youngstown State (11/24) ... played 39 minutes against Baylor, a career high (11/18) ... posted 13 points against Monmouth (11/16).

Career Stats vs. The BIG EAST													
				3Pt.									
Opponent	G-GS	Min.	FG- FGA	FG- FGA	FT- FTA	Reb.	Α	PF	BS	ST	Pts.		
Cincinnati	1-1	39/39.0	7-10	5-8	3-4	1/1.0	3	0	0	0	22/22.0		
Connecticut	2-2	48/24.0	14-21	6-8	0-1	5/2.5	7	2	0	0	34/17		
DePaul	2-0	32/16.0	3-7	2-5	0-0	3/1.5	2	2	0	0	8/4.0		
Georgetown	2-0	27/13.5	1-7	0-4	0-0	2/1.0	1	0	0	0	2/1.0		
Louisville	1-1	33/33.0	2-7	2-6	2-2	3/3.0	4	3	0	0	8/8.0		
Marquette	3-3	106/35.3	12-27	5-14	1-1	9/3.0	13	6	0	3	30/10.0		
Pittsburgh	1-0	18/18.0	1-2	1-2	0-0	1/1.0	1	5	0	0	3/3.0		
Providence	2-1	59/29.5	7-10	6-7	3-3	5/2.5	6	1	0	0	23/11.5		
Rutgers	1-1	34/34.0	2-6	2-6	0-0	2/2.0	8	1	0	2	6/6.0		
St. John's	0-0	0/0.0	0-0	0-0	0-0	0/0.0	0	0	0	0	0/0.0		
Seton Hall	1-1	15/15.0	0-0	0-0	0-0	2/2.0	4	2	0	0	0/0.0		
South Florida	1-1	26/26.0	1-4	1-3	3-4	1/0.0	2	0	0	1	6/6.0		
Syracuse	1-0	20/20.0	1-3	1-2	0-0	3/3.0	3	0	0	0	3/3.0		
Villanova	1-0	22/22.0	3-7	3-5	4-4	3/3.0	0	2	0	0	13/13.0		
West Virginia	2-1	65/32 5	4-13	2-6	0-0	2/2 0	12	0	0	1	10/5 0		

Car	eer Highs
Points	
Field Goals	
Field Goals Attempted	
Field-Goal Percentage	1.000 on three occasions
Three-Point Field Goals	.7 vs. Rider (12-28-06) and Colgate (11-26-07)
Three-Point Field Goals Attempted	10 on three occasions
Three-Point Field Goal Percentage	1.000 on three occasions
Free Throws	6 on three occasions
Free Throws Attempted	8 vs. Youngstown State (11-24-07)
Free-Throw Percentage	1.000 on 15 occasions
Rebounds	5 vs. Kansas State (12-4-07)
Assists	12 vs. Lafayette (11-14-06)
Blocked Shots	
Steals 3 vs	s. Vanderbilt (3-15-06) and Portland (12-19-06)
Minutes	

		Total						Rebo	unds							
Орр.	Min.	FG-FGA	Pct.	3FG-FGA	Pct.	FT-FTA	Pct.	Off.	Def.	Total	PF	Α	TO	BLK	Stl.	Pts.
Long Island (S)	32	2-5	.400	1-3	.333	2-2	1.000	0	1	1	2	7	2	0	0	7
Monmouth (S)	30	5-12	.417	3-9	.333	0-0	.000	1	3	4	0	3	3	0	1	13
Baylor (S)	39	1-11	.091	1-4	.250	0-1	.000	0	4	4	4	3	2	0	0	3
Georgia Tech (S)	36	3-8	.375	1-4	.250	0-0	.000	1	1	2	1	4	3	0	2	7
Youngstown State (S)	33	6-13	.462	5-10	.500	6-8	.750	0	1	1	1	3	2	0	1	23
Colgate (S)	32	8-12	.667	7-10	.700	2-2	1.000	0	2	2	0	5	0	0	1	25
Eastern Michigan (S)	34	8-10	.800	5-7	.714	0-0	.000	0	1	1	2	4	2	0	1	21
Kansas State (S)	36	6-13	.462	2-5	.400	4-4	1.000	1	4	5	2	2	2	0	2	18
Northern Illinois (S)	27	6-10	.600	5-9	.556	0-0	.000	1	1	2	0	1	0	0	1	17
San Francisco (S)	37	3-10	.300	2-6	.333	6-7	.857	0	2	2	1	2	2	0	2	14
Brown (S)	30	4-11	.363	4-10	.400	0-0	.000	0	1	1	0	3	1	0	2	12
North Florida (S)	38	2-11	.182	1-9	.111	4-6	.667	0	2	2	0	2	1	0	1	9
West Virginia (S)	38	3-11	.273	1-4	.250	0-0	.000	0	1	1	0	9	1	0	1	7
Connecticut (S)	38	13-19	.684	6-7	.857	0-1	.000	0	4	4	1	5	0	0	0	32
Marquette (S)	33	3-8	.375	2-6	.333	0-0	.000	1	0	1	0	1	6	0	0	8
Cincinnati (S)	39	7-10	.700	5-8	.625	3-4	.750	0	1	1	0	3	5	0	0	22

							Career Sta	atistics									
YEAR	G-S	MIN/AVG	FG-FGA	PCT.	3-Point FG-FGA	PCT.	FT-FTA	PCT.	Reb	ounds D	тот	AVG.	AST.	STL	BLK	PF-D	PTS/AVG
2005-06	29-10	649/22.4	61-131	.466	40-93	.430	30-33	.909	11	37	48	1.7	72	16	1	37-1	192/6.6
BIG EAST	16-9	390/24.4	32-75	.427	22-55	.400	13-14	.929	8	27	35	2.2	48	6	0	23-1	99/6.2
2006-07	12-12	358/29.8	42-86	.488	26-56	.464	14-17	.824	7	20	27	2.3	65	13	0	6-0	124/10.3
BIG EAST	0-0	0/0.0	0-0	.000	0-0	.000	0-0	.000	0	0	0	0.0	0	0	0	0-0	0/0.0
2007-08	16-16	552/34.5	80-174	.460	51-111	.459	27-35	.771	5	29	34	2.1	57	15	0	14-0	238/14.9
BIG EAST	4-4	148/37.0	26-48	.542	14-25	.560	3-5	.600	1	6	7	1.8	18	1	0	1-0	69/17.3
TOTALS	57-36	1559/27.4	183-391	.468	117-260	.450	71-85	.838	23	86	109	1.9	194	44	1	57-1	554/9.7
BIG EAST	20-13	538/26.9	58-123	.472	36-80	.450	16-19	.842	9	33	42	2.1	66	7	0	24-1	168/8.4





Luke Zeller #40 Forward/Center • Junior • 6-10 • 239 Washington, Ind. (Washington)

JUNIOR SEASON (2007-08):

Recorded a career 10 rebounds against Marquette in 14 minutes of play (1/12)... career-high 3 blocked shots vs. North Florida (12/31) ... finished

with nine points on 3-4 from field and 2-2 from three-point range vs. Brown (12/29) in addition to grabbing four boards ... grabbed season-high five rebounds vs. Northern Illinois (12/8) ... nailed two key three-pointers in second half of win versus Kansas State (12/4) ... matched career high 14 points in just 16 minutes of play against Colgate (11/26) ... knocked down four-of-five three point shots vs. the Raiders ... was five-of-six (.833) against Long Island in the season opener, posting 12 points for the Irish (11/12) ... scored six points (all from three-point range) vs. Cincinnati (1/15).

		Ca	reer S	Stats v	vs. T	he BIG	EAS	ST			
				3Pt.							
Opponent	G-GS	Min.	FG- FGA	FG- FGA	FT- FTA	Reb.	Α	PF	BS	ST	Pts.
Cincinnati	2-0	14/7.0	2-4	2-4	0-0	1/0.5	0	1	0	0	6/2.0
Connecticut	2-0	15/7.5	2-7	1-6	0-0	4/2.0	0	1	1	1	5/2.5
DePaul	3-1	39/9.8	0-5	0-4	1-2	10/5.0	2	5	0	3	1/0.3
Georgetown	4-1	47/11.8	3-11	1-7	1-2	4/1.0	1	8	0	2	8/2.0
Louisville	2-1	25/12.5	4-8	2-5	0-0	7/3.5	2	5	0	0	10/5.0
Marquette	4-0	26/6.5	2-7	1-4	0-0	13/3.3	1	2	0	1	2/0.5
Pittsburgh	1-1	38/38.0	4-12	3-10	0-0	5/5.0	3	3	1	0	11/11.0
Providence	2-0	16/8.0	0-2	0-1	0-0	1/0.5	3	2	0	0	0/0.0
Rutgers	2-0	8/4.0	1-1	0-0	0-0	2/1.0	0	2	0	0	2/1.0
St. John's	1-0	9/9.0	0-1	0-1	0-0	1/1.0	0	3	0	0	0/0.0
Seton Hall	2-0	6/3.0	1-2	0-1	0-0	0/0.0	1	1	0	0	2/0.5
South Florida	3-0	32/10.7	3-8	1-6	0-0	8/2.7	1	0	1	0	7/2.3
Syracuse	3-0	43/14.3	4-11	5-8	0-0	12/4.0	2	6	3	0	13/4.3
Villanova	3-0	29/9.7	5-12	3-9	1-2	3/1.0	0	5	0	0	14/4.7
Most Virginia	3 2	26/8.7	1-2	0-1	0-0	2/1 በ	2	1	1	n	2/0.7

Care	er Highs
Points14	vs. Elon (12-16-06) and Colgate (11-26-07)
Field Goals	5 on four occasions
Field Goals Attempted	12 vs. Pittsburgh (1-4-06)
Field-Goal Percentage	1.000 on seven occasions
Three-Point Field Goals	4 vs. Colgate (11-26-07)
Three-Point Field Goals Attempted	
Three-Point Field Goal Percentage	1.000 on eight occasions
Free Throws	4 vs. Florida International (12-10-05)
Free Throws Attempted4 vs. Florida	International (12-10-05) and Lehigh (11-27-06)
Free-Throw Percentage	1.000 on five occasions
Rebounds	
Assists	3 on four occasions
Blocked Shots	3 vs. North Florida (12-31-07)
Steals	2 on three occasions
Minutes	

		Total						Rebo	unds							
Орр.	Min.	FG-FGA	Pct.	3FG-FGA	Pct.	FT-FTA	Pct.	Off.	Def.	Total	PF	Α	TO	BLK	Stl.	Pts.
Long Island	17	5-6	.833	2-3	.667	0-0	.000	0	3	3	0	1	0	0	1	12
Monmouth	19	1-4	.250	0-1	.000	0-0	.000	1	3	4	2	2	1	0	0	2
Baylor	15	2-4	.500	1-1	1.000	1-2	.500	1	2	3	0	0	0	0	0	6
Georgia Tech	8	0-1	.000	0-1	.000	0-0	.000	0	0	0	0	0	0	0	0	0
Youngstown State	15	2-4	.500	0-1	.000	0-0	.000	0	2	2	3	0	0	1	0	4
Colgate	16	5-8	.625	4-5	.800	0-0	.000	3	1	4	2	0	0	0	2	14
Eastern Michigan	13	1-2	.500	1-1	1.000	0-0	.000	0	2	2	2	0	1	0	0	3
Kansas State	9	2-4	.500	2-4	.500	0-0	.000	1	0	1	0	0	0	0	0	6
Northern Illinois	15	2-4	.500	1-3	.333	1-2	.500	1	4	5	1	2	0	0	0	6
San Francisco	12	0-2	.000	0-1	.000	0-2	.000	0	1	1	2	0	0	0	0	0
Brown	16	3-4	.750	2-2	1.000	1-1	1.000	2	2	4	1	0	0	0	0	9
North Florida	17	3-7	.429	1-2	.500	0-0	.000	2	1	3	3	1	0	3	1	7
West Virginia	7	0-0	.000	0-0	.000	0-0	.000	0	0	0	0	0	0	0	0	0
Connecticut	9	0-3	.000	0-3	.000	0-0	.000	0	2	2	1	0	0	1	1	0
Marquette	14	1-4	.250	0-2	.000	0-0	.000	4	6	10	0	1	1	0	1	2
Cincinnati	10	2-4	.500	2-4	.500	0-0	.000	1	0	1	0	0	0	0	0	6

							Career Sta	atistics									
YEAR	G-S	MIN/AVG	FG-FGA	PCT.	3-Point FG-FGA	PCT.	FT-FTA	PCT.	Rebo	ounds D	тот	AVG.	AST.	STL	BLK	PF-D	PTS/AVG
2005-06	27-9	371/13.7	32-88	.364	20-59	.339	8-17	.471	22	63	85	3.1	28	3	7	40-1	92/3.4
BIG EAST	14-3	165/11.8	13-42	.310	8-30	.267	2-4	.500	11	21	32	2.3	13	1	3	20-0	36/2.6
2006-07	32-16	398/12.4	46-94	.489	17-43	.395	12-18	.667	24	45	69	2.2	16	8	12	67-1	121/3.8
BIG EAST	16-3	150/9.4	14-33	.424	6-22	.273	1-2	.500	6	20	26	1.6	4	3	3	22-0	35/2.2
2007-08	16-0	212/13.3	29-61	.475	16-34	.471	3-7	.429	16	29	45	2.8	7	6	5	19-0	77/4.8
BIG EAST	4-0	40/10.0	3-11	.273	2-9	.222	0-0	.000	5	8	13	3.3	1	2	1	1-0	8/2.0
TOTALS	745-25	981/13.1	107-243	.440	53-136	.390	23-42	.548	62	137	199	2.7	51	17	24	126-2	290/3.9
BIG EAST	34-6	355/10.4	30-86	.349	16-61	.262	3-6	.500	22	49	71	2.1	18	6	7	43-0	79/2.3



2007-08 Men's Basketball





Luke Harangody #44 Forward • Sophomore • 6-8 • 251 Schererville, Ind. (Andrean)

SOPHOMORE SEASON (2007-08):

Leads team in scoring (19.3) and rebounding (9.6) ... despite suffering a torn ligament in his right thumb at the beginning of the season, has

been strong force inside for Notre Dame ... currently has a 14-game double-figure scoring streak and has scored in double figures in 15 of 16 contests and netted 20-plus points in eight games ... matched career high 29 points en route to eighth double-double (14 rebs.) this season against Marquette (1/12) ... nine of 29 points came from the line... scored 24 of his game-high 25 points against Cincinnati (1/15) in the second half ... was 13-15 from the charity stripe in the game, both career-highs ... posted seventh double-double of the season (14 pts., 10 rebs.) despite shooting only 5-23 from the field vs. Connecticut (1/5) ... scored career-high 29 points (7-8 in first half) in BIG EAST opener against West Virginia (1/3) ... also notched career-high 16 rebounds vs. the Mountaineers ... had 22 points vs. North Florida ... posted third consecutive double-double (a first in his career) with 23 points and 10 rebounds against San Francisco (12/22) ... recorded fourth double-double of the season vs. Northern Illinois with 14 points and 12 rebounds (12/8) ... finished with third double-double of season as he finished with 19 points and career-high 14 rebounds vs. Kansas State (12/4) ... tallied 18 points and grabbed seven rebounds against Eastern Michigan (12/1) ... recorded third consecutive 20-plus point outing vs. Youngstown State (11/24) ... with a career-high 25 points and registered second consecutive double-double with 13 boards vs. the Penguins ... scored 22 points in back-to-back outings against Baylor (11/18) and Georgia Tech (11/19) at the Paradise Jam ... recorded first double-double of the season against the Yellow Jackets with 11 rebounds ... also played 35 minutes for a career high against Georgia Tech ... led the Irish in points (22), rebounds (11), steals (3) and blocked shots (3) vs. the Yellow Jackets ... started first career home-opener against Long Island, posting 15 points ... named to all-tournament team at Paradise Jam ... two-time member of BIG EAST Weekly Honor Roll (11/26) and (12/10) ... BIG EAST Player of the Week (1/7).

		Ca	areer S	tats	vs. Tl	ne BIG	EAS	ST			
				3Pt.							
Opponent	G-GS	Min.	FG-	FG-	FT-	Reb.	Α	PF	BS	ST	Pts.
			FGA	FGA	FTA						
Cincinnati	2-2	57/28.5	11-22	0-0	14-17	15/7.5	5	6	0	2	36/18.0
Connecticut	0-0	0/0.0	0-0	0-0	0-0	0/0.0	0	0	0	0	0/0.0
DePaul	2-2	43/21.5	7-22	0-0	4-6	16/8.0	3	2	0	3	18/9.0
Georgetown	2-1	36/18.0	4-12	0-0	8-10	5/2.5	3	9	0	2	16/8.0
Louisville	1-0	21/21.0	7-11	0-0	1-1	6/6.0	0	1	0	0	15/15.0
Marquette	2-2	60/30.0	17-37	0-0	17-20	27/13.5	1	6	4	2	51/25.5
Pittsburgh	0-0	0/0.0	0-0	0-0	0-0	0/0.0	0	0	0	0	0/0.0
Providence	1-1	12/12.0	3-5	0-0	0-0	2/2.0	1	4	0	0	6/6.0
Rutgers	1-1	28/28.0	4-13	0-0	2-3	7/7.0	1	4	1	2	10/10.0
St. John's	1-1	12/12.0	0-2	0-0	1-2	3/3.0	0	3	0	0	1/1.0
Seton Hall	1-1	22/22.0	5-11	0-0	2-4	5/5.0	1	3	1	0	12/12.0
South Florida	2-2	41/20.5	5-13	0-0	4-5	14/7.0	1	7	1	0	14/7.0
Syracuse	2-2	63/31.5	15-33	0-0	11-12	24/12.0	0	7	1	1	41/20.5
Villanova	2-2	56/28.0	6-14	0-0	5-6	11/5.5	1	6	2	2	17/8.5
West Virginia	2-1	51/25.5	15-23	0-1	10-12	21/10.5	2	1	0	1	40/20.0

	Career Highs
Points	29 vs. West Virginia (1-3-08) and Marquette (1-12-08)
Field Goals	12 vs. Youngstown State (11-24-07)
Field Goals Attempted	
Field-Goal Percentage	
Three-Point Field Goals	
	empted 1 vs. West Virginia (1-3-08)
Three-Point Field Goal Pero	entage
Free Throws	13 vs. Cincinnati (1-15-08)
Free Throws Attempted	15 vs. Cincinnati (1-15-08)
Free-Throw Percentage	1.000 on 17 occasions
Assists	4 vs. Army (12-21-06) and Youngstown State (11-24-07)
Blocked Shots	3 vs. Georgia Tech (11-19-07) and Marquette (1-12-08)
Steals	3 on four occasions
Minutes	

						Season St	ats									
		Total						Rebo	unds							
Орр.	Min.	FG-FGA	Pct.	3FG-FGA	Pct.	FT-FTA	Pct.	Off.	Def.	Total	PF	Α	TO	BLK	Stl.	Pts.
Long Island (S)	24	7-12	.583	0-0	.000	1-4	.250	1	5	6	3	3	5	2	1	15
Monmouth (S)	22	4-6	.667	0-0	.000	0-0	.000	1	4	5	2	2	0	0	0	8
Baylor (S)	29	9-14	.643	0-0	.000	4-5	.800	5	3	8	3	0	4	0	1	22
Georgia Tech (S)	35	8-19	.421	0-0	.000	6-9	.667	5	6	11	2	1	3	3	3	22
Youngstown State (S)	27	12-17	.706	0-0	.000	1-2	.500	1	12	13	2	4	1	0	1	25
Colgate (S)	19	5-11	.455	0-0	.000	1-1	1.000	2	5	7	3	1	0	0	1	11
Eastern Michigan (S)	25	7-12	.583	0-0	.000	4-4	1.000	3	4	7	3	3	1	1	1	18
Kansas State (S)	31	9-19	.474	0-0	.000	1-1	1.000	7	7	14	3	1	2	0	1	19
Northern Illinois (S)	21	5-7	.714	0-0	.000	4-4	1.000	4	8	12	2	2	3	2	0	14
San Francisco (S)	28	8-17	.471	0-0	.000	7-9	.778	5	5	10	2	1	4	0	2	23
Brown (S)	21	6-10	.600	0-0	.000	1-2	.500	3	5	8	1	1	1	0	0	13
North Florida (S)	28	8-15	.533	0-0	.000	6-6	1.000	0	6	6	4	3	1	0	0	22
West Virginia (S)	32	11-16	.688	0-1	.000	7-8	.875	5	11	16	1	1	2	0	1	29
Connecticut (S)	28	5-23	.217	0-0	.000	4-4	1.000	5	5	10	3	0	2	2	0	14
Marquette (S)	31	10-17	.588	0-0	.000	9-11	.818	7	7	14	1	1	6	3	0	29
Cincinnati (S)	30	6-14	.429	0-0	.000	13-15	.867	1	6	7	4	1	3	0	1	25

							Career Sta	tistics									
					3-Point				Rebo	ounds							
YEAR	G-S	MIN/AVG	FG-FGA	PCT.	FG-FGA	PCT.	FT-FTA	PCT.	0	D	TOT	AVG.	AST.	STL	BLK	PF-D	PTS/AVG
2006-07	32-16	658/20.6	133-290	.459	0-1	.000	93-114	.816	85	112	197	6.2	38	28	15	83-3	359/11.2
BIG EAST	16-13	354/22.1	62-149	.416	0-0	.000	39-52	.750	46	60	106	6.6	13	13	7	45-1	163/10.2
2007-08	16-16	431/26.9	120-229	.524	0-1	.000	69-85	.812	55	99	154	9.6	25	13	13	39-0	309/19.3
BIG EAST	4-4	121/30.3	32-70	.457	0-1	.000	33-38	.868	18	29	47	12.8	3	2	5	9-0	97/24.3
TOTALS	48-32	1089/22.7	253-519	.487	0-2	.000	162-199	.814	140	211	351	7.3	63	41	28	122-3	668/13.9
BIG EAST	20-17	475/23.8	94-219	.429	0-1	.000	72-90	.800	64	89	153	7.7	16	15	12	54-1	260/13.0







Tory Jackson #2 Guard • Sophomore • 5-11 • 193 Saginaw, Mich. (Buena Vista)

SOPHOMORE SEASON (2007-08):

Has started 36 consecutive games ... recorded 11 assists to match career high against Connecticut (1/5) ... notched four steals against the Huskies

for a season high ... suffered a cornea abrasion in right eye of Connecticut in the first half, but returned to play the entire second half of contest ... dished off 10 assists against North Florida (12/31), in addition to grabbing a season-high nine rebounds ... had eight assists in 36 minutes vs. Cincinnati (1/15) ... recorded first career double-double with a season-high 15 points and 10 assists versus San Francisco (12/22), while also grabbing six rebounds and making three steals ... missed the second half of the Northern Illinois game (12/8) after suffering a sprained right elbow in the first half ... had a season-high 12 points vs. Kansas State (12/4) ... also had nine assists vs. Brown (12/29) and just one turnover in 26 minutes ... recorded seven assists against Colgate (11/26) ... had one of his best all-around outings to date with nine points, six rebounds and six assists vs. Youngstown State (11/24) ... scored 10 points against Georgia Tech (11/19) ... did not commit any turnovers against Baylor (11/18) ... started in first season-opener against Long Island, leading the Irish with eight assists.

		Ca	reer S	tats	vs. Th	ne BIG	EAS	ST			
				3Pt.							
Opponent	G-GS	Min.	FG-	FG-	FT-	Reb.	Α	PF	BS	ST	Pts.
			FGA	FGA	FTA						
Cincinnati	2-2	70/35.0	4-14	2-5	4-4	7/3.5	14	7	0	1	14/7.0
Connecticut	1-0	38/38.0	2-5	0-0	2-2	7/7.0	11	3	0	4	6/6.0
DePaul	2-2	76/38.0	11-18	1-3	2-4	13/6.5	9	2	0	2	25/12.5
Georgetown	2-2	74/37.0	10-24	1-3	4-5	12/6.0	8	5	0	1	25/12.5
Louisville	1-1	35/35.0	5-8	0-2	4-7	5/5.0	4	2	0	3	14/14.0
Marquette	2-2	66/33.0	9-20	1-3	8-15	10/5.0	10	7	0	5	27/13.5
Pittsburgh	0-0	0/0.0	0-0	0-0	0-0	0/0.0	0	0	0	0	0/0.0
Providence	1-1	35/35.0	3-7	1-3	3-4	1/1.0	4	4	1	4	10/10.0
Rutgers	1-1	37/37.0	1-5	0-2	4-4	6/6.0	9	3	0	1	6/6.0
St. John's	1-1	38/38.0	3-9	0-1	0-2	2/2.0	8	2	0	4	6/6.0
Seton Hall	1-1	36/36.0	2-6	0-1	0-0	4/4.0	5	4	0	1	4/4.0
South Florida	2-2	68/34.0	7-17	0-2	3-7	9/4.4	16	8	0	2	17/8.5
Syracuse	2-2	75/37.5	6-13	1-4	14-18	8/4.0	16	6	0	7	27/13.5
Villanova	2-2	65/32.5	3-12	1-6	6-6	4/2.0	12	7	0	4	13/6.5
West Virginia	2-2	50/25.0	5-12	2-4	0-3	6/3.0	8	5	0	4	12/6.0

Career Highs	
Points	21 vs. Marquette (2-24-07)
Field Goals	8 vs. Georgetown (3-9-07)
Field Goals Attempted	16 vs. Georgetown (3-9-07)
Field-Goal Percentage	1.000 on three occasions
Three-Point Field Goals2 vs. Cincinnati (2-18-0	7) and West Virginia (1-3-08)
Three-Point Field Goals Attempted	
Three-Point Field Goal Percentage	1.000 on three occasions
Free Throws	
Free Throws Attempted	
Free-Throw Percentage	1.000 on seven occasions
Rebounds	
Assists	07) and Connecticut (1-5-08)
Blocked Shots	1 on three occasions
Steals 5 vs. Winston-Salem St. (11-29	9-06) and Maryland (12-3-06)
Minutes	40 on three occasions

						Season Sta	ats									
		Total						Rebo	unds							
Орр.	Min.	FG-FGA	Pct.	3FG-FGA	Pct.	FT-FTA	Pct.	Off.	Def.	Total	PF	Α	TO	BLK	Stl.	Pts.
Long Island (S)	28	2-4	.500	0-1	.000	0-0	.000	0	6	6	1	8	3	1	2	4
Monmouth (S)	33	1-6	.167	1-4	.250	0-1	.000	1	5	6	1	4	3	1	3	3
Baylor (S)	27	2-8	.250	0-4	.000	2-3	.667	0	2	2	3	3	0	0	3	6
Georgia Tech (S)	37	3-11	.273	0-3	.000	4-8	.500	1	3	4	3	3	5	0	2	10
Youngstown State (S)	33	2-4	.500	0-0	.000	5-8	.625	4	2	6	2	6	6	0	1	9
Colgate (S)	28	2-3	.667	0-0	.000	0-0	.000	1	2	3	2	7	1	0	3	4
Eastern Michigan (S)	34	3-10	.300	1-3	.333	0-1	.000	1	1	2	1	4	1	0	0	7
Kansas State (S)	36	5-14	.357	0-4	.000	2-4	.500	1	2	3	1	5	7	0	2	12
Northern Illinois (S)	11	2-2	1.000	0-0	.000	0-2	.000	0	1	1	0	4	2	0	0	4
San Francisco (S)	35	6-11	.545	0-0	.000	3-5	.600	2	4	6	2	10	4	0	3	15
Brown (S)	26	1-6	.167	1-3	.333	1-2	.500	2	4	6	3	9	1	1	0	4
North Florida (S)	33	0-2	.000	0-1	.000	0-2	.000	1	7	8	5	10	3	1	2	0
West Virginian (S)	24	5-10	.500	2-3	.667	0-3	.000	2	2	4	4	2	6	0	1	12
Connecticut (S)	38	2-5	.400	0-0	.000	2-2	1.000	1	6	7	3	11	7	0	4	6
Marquette (S)	26	3-8	.375	0-2	.000	0-4	.000	2	1	3	5	3	2	0	3	6
Cincinnati (S)	36	1-5	.200	0-1	.000	2-2	1.000	2	3	5	4	8	4	0	1	4

Career Statistics																	
					3-Point				Reb	ounds							
YEAR	G-S	MIN/AVG	FG-FGA	PCT.	FG-FGA	PCT.	FT-FTA	PCT.	0	D	TOT	AVG.	AST.	STL	BLK	PF-D	PTS/AVG
2006-07	32-20	891/27.8	84-202	.416	13-54	.241	68-108	.630	35	70	105	3.3	139	59	1	80-1	249/7.8
BIG EAST	16-16	560/35.0	50-121	.413	7-31	.226	43-61	.705	20	42	62	3.9	96	28	1	44-1	150/9.4
2007-08	16-16	485/30.3	40-108	.367	5-29	.172	21-47	.447	21	51	72	4.5	97	30	4	40-2	106/6.6
BIG EAST	4-4	124/31.0	11-28	.393	2-6	.364	4-11	.364	7	12	19	4.8	24	9	0	16-1	28/7.0
TOTALS	48-36	1376/28.7	124-311	.389	18-83	.217	89-155	.574	56	121	177	3.7	236	89	5	120-3	355/7.4
BIG EAST	20-20	684/34.2	61-149	.409	9-37	.243	47-71	.662	27	54	81	4.2	120	37	1	60-2	178/8.9







Jonathan Peoples #20 Guard• Sophomore • 6-3 • 215 Bellwood, Ill. (St. Joseph)

SOPHOMORE SEASON (2007-08):

Reserve guard off the bench and serves as backup to McAlarney and Jackson ... season-high eight points vs. Brown (12/29) ... matched ca-

reer-high four assists vs. Northern Illinois (12/8) ... set career high assists with four against Colgate (11/26) ... posted career high 20 minutes against Baylor (11/18) ... was 3-of-4 from the field (2-of-2 from behind the arc) against Monmouth, posting a season high eight points (11/16) ... played a career-high 22 minutes vs. North Florida (12/31) and finished with six points ... finished with seven points in 10 minutes vs. Cincinnati (1/15).

Career Stats vs. The BIG EAST												
				3Pt.								
Opponent	G-GS	Min.	FG- FGA	FG- FGA	FT- FTA	Reb.	Α	PF	BS	ST	Pts.	
Cincinnati	1-0	16/8.0	4-5	1-1	3-4	2/1.0	1	1	0	2	12/6.0	
Connecticut	1-0	5/5.0	0-1	0-0	0-0	1/1.0	0	0	0	0	0/0.0	
DePaul	2-0	3/2.0	0-0	0-0	0-0	0/0.0	0	0	0	0	0/0.0	
Georgetown	1-0	11/11.0	2-4	1-2	0-0	0/0.0	0	0	0	0	5/5.0	
Louisville	1-0	8/8.0	0-0	0-0	0-0	0/0.0	0	0	0	1	0/0.0	
Marquette	2-0	21/10.5	1-4	0-0	2-2	4/2.0	2	2	0	0	4/2.0	
Pittsburgh	0-0	0/0.0	0-0	0-0	0-0	0/0.0	0	0	0	0	0/0.0	
Providence	1-0	4/4.0	0-0	0-0	0-0	0/0.0	0	0	0	0	0/0.0	
Rutgers	1-0	3/3.0	0-0	0-0	0-0	0/0/0	1	0	0	0	0/0.0	
St. John's	1-0	4/4.0	0-1	0-1	0-0	0/0.0	0	0	0	1	0/0.0	
Seton Hall	1-0	19/19.0	2-2	2-2	3-4	1/1.0	3	1	0	0	9/9.0	
South Florida	2-0	16/8.0	1-4	0-1	0-0	5/2.5	3	2	1	0	2/1.0	
Syracuse	1-0	4/4.0	1-2	1-1	0-0	1/1.0	2	0	0	0	3/3.0	
Villanova	2-0	18/9.0	0-3	0-2	0-0	1/0.5	0	1	0	3	0/0.0	
West Virginia	2-0	22/11 በ	1_2	0-0	0-0	4/2 N	3	2	Λ	1	2/1 0	

	Career Highs
Points	9 vs. Seton Hall (1-14-07)
Field Goals	3 vs. Monmouth (11-16-07) and Northern Illinois (12-8-07)
Field Goals Attempted	
Field-Goal Percentage	1.000 on eight occasions
Three-Point Field Goals	2 on three occasions
Three-Point Field Goals At	tempted 4 vs. Colgate (11-26-07) and Brown (12-29-07)
Three-Point Field Goal Per	centage1.000 on seven occasions
Free Throws	3 vs. Eastern Michigan (12-1-07) and Cincinnati (1-15-08)
Free Throws Attempted	4 on four occasions
Free-Throw Percentage	1.000 on five occasions
Rebounds	5 vs. South Florida (1-21-07)
Assists	4 vs. Colgate (11-26-07) and Northern Illinois (12-8-07)
Blocked Shots	1 vs. South Florida (1-21-07)
Steals	3 vs. Villanova (1-17-07)
Minutes	

		Total						Rebo	unds							
Орр.	Min.	FG-FGA	Pct.	3FG-FGA	Pct.	FT-FTA	Pct.	Off.	Def.	Total	PF	Α	TO	BLK	Stl.	Pts.
Long Island	15	2-6	.333	1-3	.333	0-0	.000	3	0	3	0	1	0	0	1	5
Monmouth	13	3-4	.750	2-2	1.000	0-0	.000	0	1	1	2	1	0	0	0	8
Baylor	20	0-2	.000	0-1	.000	22	1.000	2	1	3	3	2	0	0	1	2
Georgia Tech	8	0-1	.000	0-1	.000	0-0	.000	0	0	0	0	0	1	0	0	0
Youngstown State	18	1-2	.500	0-1	.000	0-2	.000	0	2	2	0	1	1	0	1	2
Colgate	18	1-8	.125	1-4	.250	1-2	.500	2	1	3	0	4	0	0	0	4
Eastern Michigan	16	0-1	.000	0-1	.000	4-4	1.000	1	0	1	1	2	1	0	0	4
Kansas State	15	1-5	.200	0-3	.000	0-0	.000	1	2	3	0	0	0	0	0	2
Northern Illinois	20	3-4	.750	1-2	.500	1-2	.500	0	1	1	1	4	2	0	0	8
San Francisco	8	1-1	1.000	1-1	1.000	0-0	.000	0	1	1	0	2	0	0	0	3
Brown	18	2-5	.400	2-4	.500	2-2	1.000	1	0	1	2	2	2	0	1	8
North Florida	22	2-5	.400	0-2	.000	2-3	.667	1	1	2	1	2	2	0	0	6
West Virginia	8	0-1	.000	0-0	.000	0-0	.000	0	1	1	1	0	0	0	0	0
Connecticut	5	0-1	.000	0-0	.000	0-0	.000	0	1	1	0	0	1	0	0	0
Marquette	20	1-4	.250	0-0	.000	2-2	1.000	2	2	4	2	2	2	0	0	4
Cincinnanti	10	2-3	.667	0-0	.000	3-4	.750	0	2	2	0	0	0	0	2	7

							Career Sta	atistics									
VEAD		MIN/AV/0	50 504	DOT	3-Point	DOT	FT FT4	ВОТ	Rebo	ounds	TOT	41/0	407	0.71	DLI	DE D	DTOUNG
YEAR	G-S	MIN/AVG	FG-FGA	PCT.	FG-FGA	PCT.	FT-FTA	PCT.	- 0	<u> </u>	TOT	AVG.	AST.	STL	BLK	PF-D	PTS/AVG
2006-07	26-0	166/6.4	16-34	.471	8-17	.471	8-10	.800	2	18	20	0.8	19	8	1	10-0	48/1.8
BIG EAST	16-0	110/6.9	9-19	.474	5-10	.500	3-4	.750	2	11	13	0.9	15	6	1	8-0	26/1.6
2007-08	16-0	234/14.6	19-53	.358	8-25	.320	17-21	.810	13	16	29	1.8	23	6	0	13-0	63/3.8
BIG EAST	4-0	43/10.8	3-9	.333	0-0	.000	5-6	.833	2	6	8	2.0	2	0	2	3-0	11/2.8
TOTALS	42-0	400/9.5	35-87	.402	16-42	.381	25-31	.806	15	34	49	1.2	42	14	1	23-0	111/2.6
BIG EAST	20-0	153/7.7	12-28	.429	5-10	.500	8-10	.800	4	17	21	1.1	17	6	3	11-0	37/1.9



0

0/0

0/0

0/0

0/0 0/0 0/0 0/0

0

0 0

0 0





Tim Abromaitis #21 Forward • Freshman • 6-8 • 224 Unionville, Conn. (Farmington)

FRESHMAN SEASON (2007-08):

Has seen game action five times as a newcomer ... set season high seven points in 13 minutes of play against Northern Illinois (12/8) ... recorded

three points and three rebounds in only four minutes of play against Monmouth (11/16) ... scored first collegiate points on only field goal attempt in season opener vs. Long Island (11/12) ... matched season-best with three rebounds vs. Brown (12/29).

Career Stats vs. The BIG EAST														
				3Pt.										
Opponent	G-GS	Min.	FG-	FG-	FT-	Reb.	Α	PF	BS	ST	Pts.			
			FGA	FGA	FTA									
Cincinnati	0-0	00/00	0-0	0-0	0-0	0/0	0	0	0	0	0/0			
Connecticut	0-0	00/00	0-0	0-0	0-0	0/0	0	0	0	0	0/0			
DePaul	0-0	00/00	0-0	0-0	0-0	0/0	0	0	0	0	0/0			
Georgetown	0-0	00/00	0-0	0-0	0-0	0/0	0	0	0	0	0/0			
Louisville	0-0	00/00	0-0	0-0	0-0	0/0	0	0	0	0	0/0			
Marquette	1-0	3/3.0	1-2	0-1	0-0	0/0	1	0	0	0	2/2.0			
Pittsburgh	0-0	00/00	0-0	0-0	0-0	0/0	0	0	0	0	0/0			
Providence	0-0	00/00	0-0	0-0	0-0	0/0	0	0	0	0	0/0			
Rutgers	0-0	00/00	0-0	0-0	0-0	0/0	0	0	0	0	0/0			
St. John's	0-0	00/00	0-0	0-0	0-0	0/0	0	0	0	0	0/0			

	Career Highs
Points	
Field Goals	
Field Goals Attempted	6 vs. Northern Illinois (12-8-07)
Field-Goal Percentage	1.000 vs Long Island (11-12-07)
Three-Point Field Goals	
Three-Point Field Goals Atter	mpted2 vs. Northern Illinois (12-8-07) and Brown (12-29-07)
Three-Point Field Goal Perce	ntage
Free Throws	2 vs. Northern Illinois (12-8-07) and Brown (12-29-07)
Free Throws Attempted	2 vs. Northern Illinois (12-8-07) and Brown (12-29-07)
Free-Throw Percentage	1.000 on three occasions
Rebounds	3 vs. Monmouth (11-16-07) and Brown (12-29-07)
Assists	1 on three occasions
Blocked Shots	
Steals	
Minutes	

Season Stats

Seton Hall

Syracuse

Villanova

South Florida 0-0

West Virginia 0-0

0-0 00/00

0-0 00/00

00/00

00/00

00/00

0-0

0-0 0-0 0-0 0/0

0-0

0-0

0-0 0-0

0-0 0-0

0-0

						ocason ot	uis									
		Total						Rebo	unds							
Орр.	Min.	FG-FGA	Pct.	3FG-FGA	Pct.	FT-FTA	Pct.	Off.	Def.	Total	PF	Α	TO	BLK	Stl.	Pts.
Long Island	4	1-1	1.000	0-0	.000	0-0	.000	0	0	0	0	0	0	0	0	2
Monmouth	4	1-2	.500	0-1	.000	1-1	1.000	1	2	3	0	0	1	0	0	3
Baylor	DNP															
Georgia Tech	DNP															
Youngstown State	1	0-0	.000	0-0	.000	0-0	.000	0	0	0	0	0	1	0	0	0
Colgate	4	0-3	.000	0-2	.000	0-0	.000	1	1	2	0	0	1	1	1	0
Eastern Michigan	DNP															
Kansas State	DNP															
Northern Illinois	13	2-6	.333	1-2	.500	2-2	1.000	0	1	1	3	1	0	0	0	7
San Francisco	DNP															
Brown	7	0-5	.000	0-2	.000	2-2	1.000	2	1	3	1	1	0	0	0	2
North Florida	1	0-0	.000	0-0	.000	0-0	.000	0	0	0	0	0	0	0	0	0
West Virginia	DNP															
Connecticut	DNP															
Marquette	3	1-2	.500	0-1	.000	0-0	.000	0	0	0	0	1	1	0	0	2
Cincinnati	DNP															

							Career Sta	atistics									
YEAR	G-S	MIN/AVG	FG-FGA	PCT.	3-Point FG-FGA	PCT.	FT-FTA	PCT.	Reb O	ounds D	тот	AVG.	AST.	STL	BLK	PF-D	PTS/AVG
2007-08	8-0	36/4.5	5-19	.263	1-8	.125	5-5	1.000	4	5	9	1.1	3	1	1	4-0	16/2.0
BIG EAST	1-0	3/3.0	1-2	.500	0-1	.000	0-0	.000	0	0	0	0.0	1	0	0	0-0	2/2.0
TOTALS	8-0	36/4.5	5-19	.263	1-8	.125	5-5	1.000	4	5	9	1.1	3	1	1	4-0	16/2.0
BIG EAST	1-0	3/3.0	1-2	.500	0-1	.000	0-0	.000	0	0	0	0.0	1	0	0	0-0	2/2.0









Tyrone Nash #1 Guard • Freshman • 6-7 • 220 Queens, N.Y. (Lawrence Woodmere Academy/ **Northfield Mount Hermon)**

FRESHMAN SEASON (2007-08):

Had season-high six points vs. Northern Illinois (12/8) ... recorded 11 minutes of play against Colgate (11/26) ... had one blocked shot and two assists (season highs) vs. the Raiders ... recorded six rebounds in just four minutes of play in the season opener against Long Island (11/12) .. also scored a basket in the final minutes of the contest with the Blackbirds ... finished with four rebounds and two points vs. Brown (12/29).

Career Stats vs. The BIG EAST												
				3Pt.								
Opponent	G-GS	Min.	FG- FGA	FG- FGA	FT- FTA	Reb.	A	PF	BS	ST	Pts.	
Cincinnati	0-0	00/00	0-0	0-0	0-0	0/0	0	0	0	0	0/0	
Connecticut	0-0	00/00	0-0	0-0	0-0	0/0	0	0	0	0	0/0	
DePaul	0-0	00/00	0-0	0-0	0-0	0/0	0	0	0	0	0/0	
Georgetown	0-0	00/00	0-0	0-0	0-0	0/0	0	0	0	0	0/0	
Louisville	0-0	00/00	0-0	0-0	0-0	0/0	0	0	0	0	0/0	
Marquette	1-0	3/3.0	1-1	0-0	0-0	0/0	0	0	0	0	2/2.0	
Pittsburgh	0-0	00/00	0-0	0-0	0-0	0/0	0	0	0	0	0/0	
Providence	0-0	00/00	0-0	0-0	0-0	0/0	0	0	0	0	0/0	
Rutgers	0-0	00/00	0-0	0-0	0-0	0/0	0	0	0	0	0/0	
St. John's	0-0	00/00	0-0	0-0	0-0	0/0	0	0	0	0	0/0	
Seton Hall	0-0	00/00	0-0	0-0	0-0	0/0	0	0	0	0	0/0	
South Florida	0-0	00/00	0-0	0-0	0-0	0/0	0	0	0	0	0/0	
Syracuse	0-0	00/00	0-0	0-0	0-0	0/0	0	0	0	0	0/0	
Villanova	0-0	00/00	0-0	0-0	0-0	0/0	0	0	0	0	0/0	
West Virginia	0-0	00/00	0-0	0-0	0-0	0/0	0	0	0	0	0/0	

Career Highs	
Points	6 vs. Northern Illinois (12-8-07)
Field Goals	3 vs. Northern Illinois (12-8-07)
Field Goals Attempted	5 vs. Long Island (11-12-07)
Field-Goal Percentage	1.000 on three occasions
Three-Point Field Goals	
Three-Point Field Goals Attempted	
Three-Point Field Goal Percentage	
Free Throws	1 vs. Colgate (11-26-07)
Free Throws Attempted	
Free-Throw Percentage	500 vs. Colgate (11-26-07)
Rebounds	6 vs. Long Island (11-12-07)
Assists	2 vs. Colgate (11-26-07)
Blocked Shots	
Steals	1 vs. Brown (12-29-07)
Minutes	. 18 vs. Northern Illinois (12-8-07)

		Total						Rebo	unds							
Орр.	Min.	FG-FGA	Pct.	3FG-FGA	Pct.	FT-FTA	Pct.	Off.	Def.	Total	PF	Α	TO	BLK	Stl.	Pts.
Long Island	4	1-5	.200	0-0	.000	0-0	.000	4	2	6	0	1	0	0	0	2
Monmouth	4	0-0	.000	0-0	.000	0-0	.000	0	0	0	0	1	0	0	0	0
Baylor	DNP															
Georgia Tech	DNP															
Youngstown State	3	0-0	.000	0-0	.000	0-0	.000	0	0	0	0	0	0	0	1	0
Colgate	11	0-2	.000	0-0	.000	1-2	.500	0	3	3	3	2	0	1	0	1
Eastern Michigan	DNP															
Kansas State	DNP															
Northern Illinois	18	3-3	1.000	0-0	.000	0-4	.000	1	4	5	2	1	2	0	0	6
San Francisco	DNP															
Brown	6	1-1	1.000	0-0	.000	0-1	.000	2	2	4	0	0	0	0	1	2
North Florida	2	0-0	.000	0-0	.000	0-0	.000	0	0	0	1	0	0	0	0	0
West Virginia	DNP															
Connecticut	DNP															
Marquette	3	1-1	1.000	0-0	.000	0-0	.000	0	0	0	0	0	0	0	0	2
Cincinnati	DNP															

							Career Sta	atistics									
YEAR	G-S	MIN/AVG	FG-FGA	PCT.	3-Point FG-FGA	PCT.	FT-FTA	PCT.	Reb O	ounds D	тот	AVG.	AST.	STL	BLK	PF-D	PTS/AVG
2007-08	8-0	51/6.4	6-12	.500	0-0	.000	1-7	.143	7	11	18	2.3	5	2	1	6-0	13/1.6
BIG EAST	1-0	3/3.0	1-1	1.000	0-0	.000	0-0	.000	0	0	0	0.0	0	0	0	0-0	2/2.0
TOTALS	8-0	51/6.4	6-12	.500	0-0	.000	1-7	.143	7	11	18	2.3	5	2	1	6-0	13/1.6
BIG EAST	1-0	3/3.0	1-1	1.000	0-0	.000	0-0	.000	0	0	0	0.0	0	0	0	0-0	2/2.0







Ty Proffitt #13 Guard • Freshman • 6-4 • 206 London, Ky. (South Laurel)

FRESHMAN SEASON (2007-08):

Missed the first four games of the season after suffering a groin injury in practice ... scored two points in four minutes of play against Colgate

(11/26) ... played in his first collegiate game vs. Youngstown State (11/24) finished with three points and two rebounds against Northern Illinois (12/8) ... scored two points and had a rebound and steal vs. Brown (12/29).

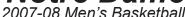
Career Stats vs. The BIG EAST														
				3Pt.										
Opponent	G-GS	Min.	FG-	FG-	FT-	Reb.	Α	PF	BS	ST	Pts.			
			FGA	FGA	FTA									
Cincinnati	0-0	00/00	0-0	0-0	0-0	0-0	0	0	0	0	0/0			
Connecticut	0-0	00/00	0-0	0-0	0-0	0-0	0	0	0	0	0/0			
DePaul	0-0	00/00	0-0	0-0	0-0	0-0	0	0	0	0	0/0			
Georgetown	0-0	00/00	0-0	0-0	0-0	0-0	0	0	0	0	0/0			
Louisville	0-0	00/00	0-0	0-0	0-0	0-0	0	0	0	0	0/0			
Marquette	0-0	00/00	0-0	0-0	0-0	0-0	0	0	0	0	0/0			
Pittsburgh	0-0	00/00	0-0	0-0	0-0	0-0	0	0	0	0	0/0			
Providence	0-0	00/00	0-0	0-0	0-0	0-0	0	0	0	0	0/0			
Rutgers	0-0	00/00	0-0	0-0	0-0	0-0	0	0	0	0	0/0			
St. John's	0-0	00/00	0-0	0-0	0-0	0-0	0	0	0	0	0/0			
Seton Hall	0-0	00/00	0-0	0-0	0-0	0-0	0	0	0	0	0/0			
South Florida	0-0	00/00	0-0	0-0	0-0	0-0	0	0	0	0	0/0			
Syracuse	0-0	00/00	0-0	0-0	0-0	0-0	0	0	0	0	0/0			
Villanova	0-0	00/00	0-0	0-0	0-0	0-0	0	0	0	0	0/0			
West Virginia	0-0	00/00	0-0	0-0	0-0	0-0	0	0	0	0	0/0			

	Career Highs
Points	3 vs. Northern Illinois (12-8-07) and Brown (12-29-07)
Field Goals	1 on three occasions
Field Goals Attempted	
Field-Goal Percentage	500 vs. Colgate (11-26-07) and Brown (12-29-07)
Three-Point Field Goals	1 vs. Northern Illinois (12-8-07) and Brown (12-29-07)
Three-Point Field Goals Atter	mpted 2 vs. Northern Illinois (12-8-07) and Brown (12-29-07)
Three-Point Field Goal Perce	ntage500 vs. Northern Illinois (12-8-07) and Brown (12-29-07)
Free Throws	
Free Throws Attempted	
Free-Throw Percentage	
Rebounds	
Assists	
Blocked Shots	
Steals	1 vs. Northern Illinois (12-8-07) and Brown (12-29-07)
Minutes	

						Season St	สเร									
		Total						Rebo	unds							
Орр.	Min.	FG-FGA	Pct.	3FG-FGA	Pct.	FT-FTA	Pct.	Off.	Def.	Total	PF	Α	TO	BLK	Stl.	Pts.
Long Island	DNP-Inj.															
Monmouth	DNP-Inj.															
Baylor	DNP-Inj.															
Georgia Tech	DNP-Inj.															
Youngstown State	1	0-0	.000	0-0	.000	0-0	.000	0	0	0	0	0	0	0	0	0
Colgate	4	1-2	.500	0-1	.000	0-0	.000	0	0	0	0	0	0	0	0	2
Eastern Michigan	DNP															
Kansas State	DNP															
Northern Illinois	10	1-3	.333	1-2	.500	0-0	.000	0	2	2	0	2	0	0	1	3
San Francisco	DNP															
Brown	4	1-2	.500	1-2	.500	0-0	.000	0	1	1	0	0	0	0	1	3
North Florida	DNP															
West Virginia	DNP															
Connecticut	DNP															
Marquette	DNP															
Cincinnati	DNP															

Career Statistics																	
YEAR	G-S	MIN/AVG	FG-FGA	PCT.	3-Point FG-FGA	PCT.	FT-FTA	PCT.	Reb O	ounds D	тот	AVG.	AST.	STL	BLK	PF-D	PTS/AVG
2007-08	4-0	18/4.5	3-7	.429	2-5	.400	0-0	.000	0	3	3	0.8	2	2	0	0-0	8/2.0
BIG EAST	0-0	0/0.0	0-0	.000	0-0	.000	0-0	.000	0	0	0	0.0	0	0	0	0-0	0/0.0
TOTALS	4-0	18/4.5	3-7	.429	2-5	.400	0-0	.000	0	3	3	0.8	2	2	0	0-0	8/2.0
BIG EAST	0-0	0/0.0	0-0	.000	0-0	.000	0-0	.000	0	0	0	0.0	0	0	0	0-0	0/0.0









Carleton Scott #34 Forward • Freshman • 6-7 • 194 San Antonio, Texas (James Madison)

FRESHMAN SEASON (2007-08):
Has not seen game time with the Irish this season.

Career Stats vs. The BIG EAST													
				3Pt.									
Opponent	G-GS	Min.	FG-	FG-	FT-	Reb.	Α	PF	BS	ST	Pts.		
0	0.0	00/00	FGA	FGA	FTA	0.0					0/0		
Cincinnati	0-0	00/00	0-0	0-0	0-0	0-0	0	0	0	0	0/0		
Connecticut	0-0	00/00	0-0	0-0	0-0	0-0	0	0	0	0	0/0		
DePaul	0-0	00/00	0-0	0-0	0-0	0-0	0	0	0	0	0/0		
Georgetown	0-0	00/00	0-0	0-0	0-0	0-0	0	0	0	0	0/0		
Louisville	0-0	00/00	0-0	0-0	0-0	0-0	0	0	0	0	0/0		
Marquette	0-0	00/00	0-0	0-0	0-0	0-0	0	0	0	0	0/0		
Pittsburgh	0-0	00/00	0-0	0-0	0-0	0-0	0	0	0	0	0/0		
Providence	0-0	00/00	0-0	0-0	0-0	0-0	0	0	0	0	0/0		
Rutgers	0-0	00/00	0-0	0-0	0-0	0-0	0	0	0	0	0/0		
St. John's	0-0	00/00	0-0	0-0	0-0	0-0	0	0	0	0	0/0		
Seton Hall	0-0	00/00	0-0	0-0	0-0	0-0	0	0	0	0	0/0		
South Florida	0-0	00/00	0-0	0-0	0-0	0-0	0	0	0	0	0/0		
Syracuse	0-0	00/00	0-0	0-0	0-0	0-0	0	0	0	0	0/0		
Villanova	0-0	00/00	0-0	0-0	0-0	0-0	0	0	0	0	0/0		
West Virginia	0-0	00/00	0-0	0-0	0-0	0-0	0	0	0	0	0/0		

Career Highs
Points
Field Goals
Field Goals Attempted
Field-Goal Percentage
Three-Point Field Goals
Three-Point Field Goals Attempted
Three-Point Field Goal Percentage
Free Throws
Free Throws Attempted
Free-Throw Percentage
Rebounds
Assists
Blocked Shots
Steals
Minutes

		Total						Rebou	unds							
Орр.	Min.	FG-FGA	Pct.	3FG-FGA	Pct.	FT-FTA	Pct.	Off.	Def.	Total	PF	Α	TO	BLK	Stl.	Pts.
Long Island	DNP															
Monmouth	DNP															
Baylor	DNP															
Georgia Tech	DNP															
Youngstown State	DNP															
Colgate	DNP															
Eastern Michigan	DNP															
Kansas State	DNP															
Northern Illinois	DNP															
San Francisco	DNP															
Brown	DNP															
West Virginia	DNP															
Connecticut	DNP															
Marquette	DNP															
Cincinnati	DNP															

							Career Sta	atistics									
YEAR	G-S	MIN/AVG	FG-FGA	PCT.	3-Point FG-FGA	PCT.	FT-FTA	PCT.	Reb O	ounds D	тот	AVG.	AST.	STL	BLK	PF-D	PTS/AVG
2007-08	0-0	0/0.0	0-0	.000	0-0	.000	0-0	.000	0	0	0	0.0	0	0	0	0-0	0/0.0
BIG EAST	0-0	0/0.0	0-0	.000	0-0	.000	0-0	.000	0	0	0	0.0	0	0	0	0-0	0/0.0
TOTALS	0-0	0/0.0	0-0	.000	0-0	.000	0-0	.000	0	0	0	0.0	0	0	0	0-0	0/0.0
BIG EAST	0-0	0/0.0	0-0	.000	0-0	.000	0-0	.000	0	0	0	0.0	0	0	0	0-0	0/0.0









Tim Andree #41 Forward • Sophomore • 6-7 • 210 Colts Neck, N.J. (Christian Brothers Academy)

SOPHOMORE SEASON (2007-08):

Returns as second-year walk-on ... saw game time against Monmouth at the Paradise Jam, scoring two points in only two minutes of play (11/16).

Career Highs	
Points	2 on four occasions
Field Goals	1 on three occasions
Field Goals Attempted	2 vs. Army (2-21-06)
Field-Goal Percentage 1.000 vs. Monmouth (11-16-07) a	and vs. Northern Illinois (12-8-07)
Three-Point Field Goals	
Three-Point Field Goals Attempted	
Three-Point Field Goal Percentage	
Free Throws	2 vs. Brown (12-29-07)
Free Throws Attempted	2 on two occasions
Free-Throw Percentage1.0	000 (2-2) vs. Brown (12-29-07)
Rebounds	3 vs. Northern Illinois (12-8-07)
Assists	
Blocked Shots	1 vs. Northern Illinois (12-8-07)
Steals	
Minutes	6 vs. Northern Illinois (12-8-07)

Season Stats

		Total						Rebo	unds							
Орр.	Min.	FG-FGA	Pct.	3FG-FGA	Pct.	FT-FTA	Pct.	Off.	Def.	Total	PF	Α	TO	BLK	Stl.	Pts.
Monmouth	2	1-1	1.000	0-0	.000	0-0	.000	0	0	0	0	0	0	0	0	2
Colgate	1	0-0	.000	0-0	.000	0-0	.000	0	0	0	0	0	0	0	0	0
Northern Illinois	6	1-1	1.000	0-0	.000	0-0	.000	1	2	3	1	1	0	1	0	2
Brown	3	0-0	000	0-0	000	2-2	1 000	0	1	1	1	Ω	Λ	0	Ω	2

							Career Sta	atistics									
					3-Point				Rebo	ounds							
YEAR	G-S	MIN/AVG	FG-FGA	PCT.	FG-FGA	PCT.	FT-FTA	PCT.	0	D	TOT	AVG.	AST.	STL	BLK	PF-D	PTS/AVG
2006-07	5-0	9/1.8	1-2	.500	0-0	.000	0-2	.000	1	0	1	0.2	0	0	0	1-0	2/0.4
BIG EAST	0-0	0/0.0	0-0	.000	0-0	.000	0-0	.000	0	0	0	0.0	0	0	0	0-0	0/0.0
2007-08	4-0	12/3.0	2-2	1.000	0-0	.000	2-2	1.000	1	3	4	1.0	1	0	1	2-0	6/1.5
BIG EAST	0-0	0/0.0	0-0	.000	0-0	.000	0-0	.000	0	0	0	0.0	0	0	0	0-0	0/0.0
TOTALS	9-0	21/2.3	3-4	.750	0-0	.000	2-4	.500	2	3	5	0.6	1	0	1	3-0	8/0.9
BIG EAST	0-0	0/0.0	0-0	.000	0-0	.000	0-0	.000	0	0	0	0.0	0	0	0	0-0	0/0.0



Tom Kopko #5 Guard • Freshman • 6-7 • 210 Chicago, III. (St. Laurence)

FRESHMAN SEASON (2007-08):

First-year walk on \dots recorded season-high five points against Northern Illinois (12/8) \dots saw game time against Monmouth at the Paradise Jam,

recording two rebounds in just two minutes of play (11/16).

Caree	er Highs
Points	5 vs. Northern Illinois (12-8-07)
Field Goals	
Field Goals Attempted	
Field-Goal Percentage	1.000 vs. Northern Illinois (12-8-07)
Three-Point Field Goals	
Three-Point Field Goals Attempted	
Three-Point Field Goal Percentage	1.000 vs. Northern Illinois (12-8-07)
Free Throws	
Free Throws Attempted	1 vs. Monmouth (11-16-07)
Free-Throw Percentage	
	2 vs. Monmouth (11-16-07)
Assists	
Blocked Shots	
Steals	
Minutes	5 vs. Northern Illinois (12-8-07)

		Total						Rebo	unds							
Орр.	Min.	FG-FGA	Pct.	3FG-FGA	Pct.	FT-FTA	Pct.	Off.	Def.	Total	PF	Α	TO	BLK	Stl.	Pts.
Monmouth	2	0-1	.000	0-1	.000	0-1	.000	1	1	2	0	0	0	0	0	0
Colgate	1	0-0	.000	0-0	.000	0-0	.000	0	0	0	0	0	0	0	0	0
Northern Illinois	5	2-2	1.000	1-1	1.000	0-0	.000	0	0	0	1	0	0	0	0	5
Brown	3	0-1	.000	0-1	.000	0-0	.000	0	0	0	0	0	0	0	0	0

							Career Sta	atistics									
YEAR	G-S	MIN/AVG	FG-FGA	PCT.	3-Point FG-FGA	PCT.	FT-FTA	PCT.	Rebo	ounds D	тот	AVG.	AST.	STL	BLK	PF-D	PTS/AVG
2007-08	4-0	11/2.8	2-4	.500	1-3	.333	0-1	.000	1	1	2	0.5	0	0	0	1-0	5/1.3
BIG EAST	0-0	0/0	0-0	.000	0-0	.000	0-0	.000	0	0	0	0.0	0	0	0	0-0	0/0.0
TOTALS	4-0	11/2.8	2-4	.500	1-3	.333	0-1	.000	1	1	2	0.5	0	0	0	1-0	5/1.3
BIG EAST	0-0	0/0.0	0-0	.000	0-0	.000	0-0	.000	0	0	0	0.0	0	0	0	0-0	0/0.0



2007-08 Box Scores

Joyce Center - Notre Dame, Ind.

Game 1

Baylor 68, Notre Dame 64 November 18, 2007

Game 3

University of the Virgin Islands Sports & Fitness Center — St. Thomas, USVI

		3-pt										
Baylor	FG-A	FG-A	FT-A	REB	PF	TP	Α	TO	BK	ST	MIN	
Aaron Bruce	5-12	3-6	1-2	3-1-4	2	14	1	2	0	1	27	
Kevin Rogers	1-3	0-0	0-1	2-3-5	5	2	1	3	1	2	13	
Josh Lomers	5-8	0-0	2-5	1-3-4	3	12	1	1	1	1	18	
Curtis Jerrells	3-8	2-5	9-10	2-5-7	0	17	2	4	1	1	30	
Henry Dugat	2-5	0-1	0-0	0-4-4	0	4	1	3	0	0	17	
LaceDarius Dunn	2-9	2-6	0-0	1-5-6	4	6	1	1	0	2	22	
Diibril Thiam	1-2	0-0	0-0	1-3-4	2	2	0	0	1	0	27	
Mark Shepherd	0-0	0-0	0-1	2-1-3	4	0	2	1	0	0	22	
Tweety Carter	5-11	1-4	0-1	2-1-3	1	11	2	0	0	1	24	
Team				1-0-1								
TOTALS	24-58	8-22	12-20	15-26-41	21	68	11	15	4	8	200	
EC0/ . 1 at 11 alf 10 20	400. 2nd Hal	f 10 00	120. Car	no 111.2 D	T0/ · 16	+ Half	E 11	257.	and L	Jolf 2	0 27	E . /

FG%: 1st Half 12-30, 400; 2nd Half 12-28, 429; Game .414; 3-PT%: 1st Half 5-14, .357; 2nd Half 3-8, .375; Game .364; FT%: 1st Half 3-8, .375; 2nd Half 9-12, .750; Game .600; Deadball: 4.

		3-pt									
Notre Dame	FG-A	FG-A	FT-A	REB	PF	TP	Α	TO	BK	ST	MIN
Rob Kurz	2-11	2-4	7-8	1-4-5	4	13	0	2	0	1	27
Luke Harangody	9-14	0-0	4-5	5-3-8	3	22	0	4	0	1	29
Tory Jackson	2-8	0-4	2-3	0-2-2	3	6	3	0	0	3	27
Kyl e McAlarney	1-11	1-4	0-1	0-4-4	4	3	3	2	0	0	39
Ryan Ayers	3-6	3-5	0-0	1-2-3	3	9	1	1	0	0	27
Jonathan Peoples	0-2	0-1	2-2	2-1-3	3	2	2	0	0	1	20
Zach Hillesland	1-3	0-0	1-2	2-3-5	1	3	1	1	0	0	16
Luke Zeller	2-4	1-1	1-2	1-2-3	0	6	0	0	0	0	15
Team				4-1-5							
TOTALS	320-59	7-19	17-23	16-22-38	21	64	10	10	0	6	200
FG%: 1st Half 12-31,	387; 2nd Half	8-28,	.286; Game	.339; 3-PT	%: 1st	Half (6-12, .	500; 2	2nd Ha	alf 1-7	7, .143; Ga

.368: FT%: 1st Half 8-9. .889: 2nd Half 9-144. .643: Game .739: Deadball: 3.

SCORE BY PERIODS	1	2	F
Baylor	32	36	68
Notre Dame	38	26	64
OFFICIALS: Jamie Luckie, Jim	Haney, Tim	Kelly	

TECHNICALS: None

ATTENDANCE: 2, 339

Notes: Luke Harangody matched his career-high with 22-point effort with a career-high nine field goals ... It marked the fourth 20-plus point outing of his career ... Notre Dame led for the entire game until the Bears took the lead with 3:15 remaining before the Irish regained the lead briefly ... With the score tied at 62-62, Baylor outscored the Irish 8-2 in the final 1:19 of the contest.

Notre Dame 82, Long Island 50 November 12, 2007

Long Island
Eugene Kotorobai
Ron Manigault 1-5 0-0 0-0 0-4 0-6 3-4 1-1 1-4 26 12 10 28 27 31 10 0-0 0-0 2-2 0-0 3-3 0-0 0-0 006212332 0 0 Aurimas Adomaitis Jaytornah Wisseh 0-3 2-9 2-0-2 0 1-10 3-8 1-1 1-5 1-3 0-1-1 0 David Hicks Kyle Johnson Alan Mozee 0-0-0 Tyrone Mattison 0-2-2 1-0-1 0 2 0 17 0 2 0 0 0 lke Udanoh 0-0 15 24 Ŏ 2 Kellen Allen 0-0 2-2 4-2-6 16 Team TOTALS

TURLS 18-65 6-24 8-9 13-24-37 12 50 13 12 4 3 200 FG%: 1st Half 9-34, .265; 2nd Half 9-31, .290; Game .277; 3-PT%: 1st Half 3-16, .188; 2nd Half 3-8, .375; Game .250; FT%: 1st Half 2-2, 1.000; 2nd Half 6-7, .857; Game .889; Deadball: 0.

REB 2-8-10 1-5-6 Notre Dame Rob Kurz <u>TP</u> 19 15 28 24 28 32 24 4 8-12 7-12 1-3 0-0 Luke Harangody 3 5 0-1 1-3 2-4 0-0 Tory Jackson Kyl e McAlarney 3 2 0 2-4 2-5 3-8 1-5 2-6 1-1 4-9 0-0 2-2 0-0 0-0 0-0 0-0 0-1 0-6-6 4 8 0-1-1 0-4-4 4-2-6 2 Ryan Ayers Tyrone Nash 8 2 5 2 ŏ Ó 0 0 0 0 0 0 1 1-3 0-0 3-0-3 15 4 Jonathan Peoples 0 1 Ö Ó Tim Abromaitis Zach Hillesland 0-0 2-5-7 8 0-3-3 Luke Zeller 5-6 2-3 0-0 0 12 1 0 0 1 Team TOTALS <u>leam</u> 1-1-∠
TOTALS 35-68 7-17 5-9 13-35-48 12 82 28 11 9 7 200
FG%: 1st Half 17-33, .515; 2nd Half 18-35, .514; Game .515; 3-PT%: 1st Half 3-8, .375; 2nd Half 4-9, .444; Game

.412; FT%: 1st Half 2-5, .400; 2nd Half 3-4, .750; Game .556; Deadball: 0.

SCORE BY PERIODS 1 2 Long Island 23 39 27 43 50 82 Notre Dame OFFICIALS: Mike Roberts, Glenn Mayborg, Doug Simmons TECHNICALS: None

ATTENDANCE: 8,873

Notes: Notre Dame extended its home win streak dating back to the 2005-06 campaign to 21 games ... Rob Kurz recorded his 12th career double-double with his 19 points and 10 rebounds ... Ryan Ayers made his second career start ... Luke Zeller scored in double figures for the fourth time in his career ... Note Dame improved to 8-0 under head coach Mike Brey and to 85-18 (.852) all-time ... Luke Harangody netted double figures for the 21st time in his career.

Notre Dame 76, Monmouth 33 November 16, 2007

Game 2 University of the Virgin Islands Sports & Fitness Center — St. Thomas, USVI Paradise Jam

		3-pt									
Monmouth	FG-A	FG-A	FT-A	REB	PF	TP	Α	TO	BK	ST	MIN
J Hett	1-4	0-2	0-0	1-1-2	2	2	2	3	0	1	30
George Barbour	0-2	0-0	0-0	0-1-1	3	0	0	0	0	0	15
Dutch Gaitley	0-0	0-0	0-0	0-2-2	0	0	1	1	1	1	17
Jhamar Youngblood	4-10	0-3	0-0	1-1-2	1	8	0	2	0	4	28
Whitney Coleman	2-7	1-5	2-2	0-0-0	1	7	2	5	0	0	28
Yaniv Simpson	0-1	0-1	0-0	0-0-0	1	0	0	0	0	0	3
Alex Nunner	2-6	2-4	0-0	0-3-3	1	6	1	0	0	1	18
K Schaefer	0-1	0-1	0-0	0-0-0	1	0	0	0	0	0	4
Rickie Crews	2-6	0-2	0-0	1-0-1	1	4	0	2	0	0	12
R.J. Rutledge	0-4	0-2	0-0	0-1-1	2	0	0	2	0	0	25
Nick DelTufo	2-6	00	2-3	0-1-1	2	6	0	0	1	0	14
Shawn Barlow	0-0	0-0	0-0	0-1-1	1	0	0	0	0	0	3
Adam Dobriansky	0-2	0-0	0-0	0-1-1	0	0	0	0	0	0	3
Team				1-2-3				1			
TOTALS	13-49	3-20	4-5	4-14-18	16	33	6	16	2	7	200

FG%: 1st Half 10-26, .385; 2nd Half 3-23, .130; Game .265; 3-PT%: 1st Half 2-9, .222; 2nd Half 1-11, .091; Game .150; FT%: 1st Half 3-3, 1.000; 2nd Half 1-2, .500; Game .800; Deadball: 1.

		3-pt										
Notre Dame	FG-A	FG-A	FT-A	REB	PF	TP	Α	TO	BK	ST	MIN	
Rob Kurz	5-9	1-1	4-7	2-3-5	2	14	3	4	1	0	24	
Luke Harangody	4-6	0-0	0-0	1-4-5	2	8	2	0	0	0	22	
Tory Jackson	1-6	1-4	0-1	1-5-6	1	3	4	3	1	3	33	
Kylé McAlarney	5-12	3-9	0-0	1-3-4	0	13	3	3	0	1	30	
Ryan Ayers	5-6	3-4	0-0	2-5-7	0	13	3	1	2	0	32	
Tyrone Nash	0-0	0-0	0-0	0-0-0	0	0	1	0	0	0	4	
Tom Kopko	0-1	0-1	0-1	1-1-2	0	0	0	0	0	0	2	
Jonathan Peoples	3-4	2-2	0-0	0-1-1	2	8	1	0	0	0	13	
Tim Abromitis	1-2	0-1	1-1	1-2-3	0	3	0	1	0	0	4	
Zach Hillesland	3-6	0-0	3-3	3-3-6	1	9	0	2	0	2	15	
Luke Zeller	1-4	0-1	0-0	1-3-4	2	2	2	1	0	0	19	
Tim Andree	1-1	0-0	0-0	0-0-0	0	2	0	0	0	0	2	
Team				2-1-3								
TOTALS	29-57	10-23	8-13	15-31-46	10	76	19	15	4	6	200	

FG%: 1st Half 13-27, .481; 2nd Half 16-30, .533; Game .509; 3-PT%: 1st Half 7-12, .583; 2nd Half 3-11, .273; Game .435; FT%: 1st Half 4-8, .500; 2nd Half 4-5, .800; Game .615; Deadball: 2.

SCORE BY PERIODS Monmouth Notre Dame 25 37 33 76 39 OFFICIALS: NA TECHNICALS: None

ATTENDANCE: 2,132

Notes: Notre Dame held Monmouth without a field goal in the final 10:31 of the contest and outscored the Hawks 23-0 down the stretch ... The Irish also held the Hawks to just 11 points in the final 24:52 of the game ... The 33 points were the fewest ever allowed under head coach Mike Brey and the fewest given up by a Notre Dame team since January 4, 1950 in a 54-33 win at home against Butler ... The 43-point margin of victory matched the seventh-highest for an Irish team under Brey.

Georgia Tech 70, Notre Dame 69 Game 4 November 19, 2007 University of the Virgin Islands Sports & Fitness Center - St. Thomas, USVI

		3-pt										
Georgia Tech	FG-A	FG-A	FT-A	REB	PF	TP	Α	TO	BK	ST	MIN	
Jeremis Smith	4-9	0-0	4-6	3-10-13	2	12	5	3	1	4	31	
Alade Aminu	5-11	0-0	1-3	3-2-5	4	11	1	4	0	0	28	
Lewis Clinch	4-7	4-5	0-0	0-1-1	2	12	1	2	0	0	25	
D'Andre Bell	2-3	0-0	0-0	0-0-0	4	4	3	1	0	0	17	
Anthony Morrow	5-12	2-5	0-0	1-4-5	1	12	1	0	0	2	29	
Matt Causey	4-7	3-5	0-0	0-0-0	3	11	5	3	0	2	23	
Lance Storrs	1-2	1-1	0-0	1-1-2	3	3	0	4	0	0	14	
Mouhammad Faye	1-4	0-1	0-0	0-0-0	1	2	0	1	0	0	13	
Gani Lawal	0-0	0-0	1-2	0-1-1	3	1	1	1	0	0	17	
Brad Sheehan	1-2	0-0	0-0	0-1-1	3	2	0	1	0	0	3	
Team				2-3-5								
TOTALS	27-57	10-17	6-11	10-23-33	26	70	17	20	1	8	200	
EC0/ - 1 at Llaff 12 20	464 2nd Hal	f 1 / 20	102. Cal	ma 171.2 D	T0/ · 16	+ LLalf	26 2	22. 2	nd Lla	If O	14 707	7.

FG%: 1st Half 13-28, .464; 2nd Half 14-29, .483; Game .474; 3-PT%: 1st Half 2-6, .333; 2nd Half 8-11, .727; Game .588; FT%: 1st Half 2-5, .400; 2nd Half 4-6, .667; Game .545; Deadball: 6.

		3-pt									
Notre Dame	FG-A	FG-A	FT-A	REB	PF	TP	Α	TO	BK	ST	MIN
Rob Kurz	3-6	3-5	6-6	2-3-5	4	15	4	3	2	1	31
Luke Harangody	8-19	0-0	6-9	5-6-11	2	22	1	3	3	3	35
Tory Jackson	3-11	0-3	4-8	1-3-4	3	10	3	5	0	2	37
Kyl e McAlarney	3-8	1-4	0-0	1-1-2	1	7	4	3	0	2	36
Ryan Ayers	1-3	1-2	0-0	1-1-2	0	3	0	0	0	1	18
Jónathán Peoples	0-1	0-1	0-0	0-0-0	0	0	0	1	0	0	8
Zach Hillesland	4-5	0-0	4-6	1-4-5	4	12	2	4	0	2	27
Luke Zeller	0-1	0-1	0-0	0-0-0	2	0	0	0	0	0	8
Team				2-1-3							
TOTALS	22-54	5-16	20-29	13-19-32	16	69	14	19	- 5	11	200

FG%: 1st Half 10-27, .370; 2nd Half 12-27, .444; Game .407; 3-PT%: 1st Half 3-9, .333; 2nd Half 2-7, .286; Game .313; FT%: 1st Half 9-12, .750; 2nd Half 11-17, .647; Game .690; Deadball: 2

SCORE BY PERIODS 2 Georgia Tech 30 40
Notre Dame 32 37
OFFICIALS: Ray Perone, Tony Dawkins, Tim Kelly
TECHNICALS: None 70 69

Notes: For the second consecutive game, Luke Harangody tossed in 22 points (matching his career-high) and grabbed 11 rebounds to record his seventh career double-double... Rob Kurz is the only Irish player who has scored in double figures in all four games... Georgia Tech's three-pointer with two seconds remaining in the contest was just its second lead of the game... Up to that point, the Yellow Jackets had not led since the 16-54 mark of the first half wheem Notre Dame went up 7-6.



2007-08 Box Scores

Notre Dame 87, Youngstown State 75 November 24, 2007 Joyce Center - Notre Dame, Ind.

Youngstown State	FG-A	3-pt FG-A	FT-A	REB	PF	TP	Α	то	вк	ST	MIN
John Barber	7-14	3-4	2-2	2-10-12	<u> </u>	19	- A	10	<u>DN</u>	31	35
					- !			Ş	Ŭ	ı	
Jack Liles	7-11	0-0	3-8	3-5-8	4	17	2	1	0	0	26
Vance Cooksey	5-15	3-6	0-0	0-2-2	2	13	8	4	0	2	36
Byron Davis	5-17	3-6	1-2	1-3-4	2	14	2	2	0	0	34
Vytas Sulskis	0-3	0-1	0-0	1-1-2	2	0	2	0	0	0	17
Dwight Holmes	1-1	0-0	0-0	0-0-0	1	2	0	1	0	0	5
George Cotal	0-0	0-0	0-0	1-0-1	1	0	0	0	0	0	5
Mikko Nieme	0-0	0-0	0-0	0-0-0	1	0	1	0	0	0	4
Alek Mrozik	0-0	0-0	0-0	0-0-0	1	0	0	0	0	0	1
Dan Boulder	1-3	0-0	0-2	1-1-2	2	2	1	0	0	0	14
Mel Johnson	3-6	2-4	0-0	2-0-2	4	8	1	1	0	4	23
Team				1-0-1							
TOTALS	29-70	11-21	6-14	12-22-34	21	75	20	12	0	7	200

FG%: 1st Half 11-31, .355; 2nd Half 18-39, .462; Game .414; 3-PT%: 1st Half 6-13, .462; 2nd Half 5-8, .625; Game .524; FT%: 1st Half 3-6, .500; 2nd Half 3-8, .375; Game .429; Deadball: 4.

		3-pt									
Notre Dame	FG-A	FG-A	FT-A	REB	PF	TP	Α	TO	BK	ST	MIN
Rob Kurz	3-5	0-0	2-3	1-10-11	2	8	4	0	2	0	26
Luke Harangody	12-17	0-0	1-2	1-12-13	2	25	4	1	0	1	27
Tory Jackson	2-4	0-0	5-8	4-2-6	2	9	6	6	0	1	33
Kyl e McAlarney	6-13	5-10	6-8	0-1-1	1	23	3	2	0	1	33
Rvan Avers	2-8	2-5	0-0	2-1-3	1	6	3	2	0	1	26
Tyrone Nash	0-0	0-0	0-0	0-0-0	0	Ó	0	0	Ó	0	3
Tv Proffitt	0-0	0-0	0-0	0-0-0	Ó	Ó	Ó	Ó	Ó	0	1
Jonathan Peoples	1-2	0-1	0-0	0-2-2	0	2	1	1	0	1	18
Tim Abromaitis	0-0	0-0	0-0	0-0-0	Õ	Ō	Ó	1	Õ	Ó	1
Zach Hillesland	4-5	0-0	2-3	3-2-5	3	10	3	4	2	Ĭ	18
Luke Zeller	2-4	0-1	0-0	0-2-2	3	4	Ō	Ô	1	Ò	16
Team		٠.		Ŏ-Ī-Ī	•	•	•	•	•	•	
TOTALS	32-58	7-17	16-24	11-33-44	14	87	24	17	5	7	200
FG%: 1st Half 21-34		f 11-24				t Half	6-10	600	2nd F	lalf 1	-7 143·

.412; FT%: 1st Half 5-8, .625; 2nd Half 11-16, .688; Game .667; Deadball: 1.

SCORE BY PERIODS 2 44 75 87

Youngstown State 31 44
Notre Dame 53 34
OFFICIALS: Bob Donato, Paul Faia, Bill Laubenstein
TECHNICALS: None
ATTENDANCE: 7,461

ATTENDANCE: 7,461

Notes: Notre Dame extended its home win streak dating back to the 2005-06 campaign to 22 games ... Luke Harangody's 25 points were a career high and marked the third straight game with 20-plus points (a first in his career) ... His 13 boards were one shy of a personal high as he recorded a double-double for the second consecutive outing ... Kyle McAlarney's 23 points were a career-high as he hit on a personal best five three-pointers ... Zach Hillesland registered double figures for the second time in as many games (the fault is easiered hould be held adulble figure pooring sufficiency). (the first time that he has registered back-to-back double-figure scoring outings).

Game	5

December 1, 2007 Joyce Center — N	,	ne, Ind							<u>G</u> a	<u>am</u>	<u>e 7</u>
Eastern Michigan	FG-A	3-pt FG-A	FT-A	REB	PF	TP	Α	то	вк	ST	MIN
Justin Dobbins	12-19	0-0	2-5	1-0-1	1	28	1	1	0	0	34
Carlos Medlock	3-8	2-6	0-0	1-2-3	0	8	6	0	0	0	33
William Cooper	0-5	0-0	0-0	1-1-2	0	0	1	2	1	0	13
Wendale Farrow	1-2	0-0	0-0	1-1-2	2	2	1	0	0	0	12
Jesse Bunkley	2-4	2-4	0-0	0-1-1	3	6	2	2	0	0	32
Tyler Jones	0-3	0-0	2-4	3-1-4	3	2	1	1	0	0	14
Járred Axon	1-4	1-3	0-0	0-0-0	2	3	1	0	0	0	17
Zane Gay	5-5	2-2	2-2	2-2-4	2	14	1	0	0	1	23
Travis Lewis	0-0	0-0	2-2	1-3-4	1	2	1	1	0	0	16
Kyle Dodd	1-2	0-0	0-0	0-1-1	1	2	0	1	1	0	6
Téam				1-3-4				1			
TOTALS	25-52	7-15	8-13	11-15-26	15	65	15	9	2	1	200

FG%: 1st Half 13-25, 520; 2nd Half 12-27, .444; Game .461; 3-PT%: 1st Half 2-6, .533; 2nd Half 5-9, .556; Game .467; FT%: 1st Half 4-4, 1.000; 2nd Half 4-9, .444; Game .615; Deadball: 2.

		3-pt									
Notre Dame	FG-A	FG-A	FT-A	REB	PF	TP	Α	TO	BK	ST	MIN
Rob Kurz	2-5	0-0	3-7	2-4-6	3	7	4	2	3	0	27
Luke Harangody	7-12	0-0	4-4	3-4-7	3	18	3	1	1	1	25
Tory Jackson	3-10	1-3	0-1	1-1-2	1	7	4	1	0	0	34
Kyl e McAlarney	8-10	5-7	0-0	0-1-1	2	21	4	2	0	1	34
Ryan Ayers	4-5	3-4	1-1	0-1-1	0	12	0	0	0	0	27
Jonathan Peoples	0-1	0-1	4-4	1-0-1	1	4	2	1	0	0	16
Zach Hillesland	2-3	0-0	0-0	2-4-6	0	4	1	0	0	0	24
Luke Zeller	1-2	1-1	0-0	0-2-2	2	3	0	1	0	0	13
Team				0-2-2							
TOTALS	27-48	10-16	12-17	9-19-28	12	76	18	9	4	2	200
FG%: 1st Half 16-26	615: 2nd Hal	f 11_22	500: Gan	ne 563·3_E	T% · 1c	t Half	8_10	$800 \cdot$	2nd F	alf 2	6 333

: Game .625; FT%: 1st Half 3-4, .750; 2nd Half 9-13, .692 Game .706; Deadball: 2.

SCORE BY PERIODS 2 Eastern Michigan 32 43 33 33 65 76 Notre Dame 43 33
OFFICIALS: Jim Haney, Jeff Clark, Todd Williams
TECHNICALS: None

Notre Dame 78 Fastern Michigan 65

ATTENDANCE: 9,277

Notes: Note Dame tied the school record for consecutive wins at the Joyce Center with its 24th straight victory ... Kyle McAlamey topped the 20-plus point mark for the third straight game with his 21-point effort ... Luke Harangody recorded double figures for the sixth time in seven games ... Ryan Ayers netted double figures for the second time in 2007-08 with his 12-point performance ... Notre Dame's 62.5 percent shooting from three-point range was the best for an Irish team under Mike Brey ... The Irish turned the ball over fewer than 10 times for the second straight game.

Notre Dame 94, Col November 26, 2007			<u>G</u>	<u>am</u>	<u>e 6</u>						
Joyce Center — No	tre Dar	ne, Ind									
Colgate	FG-A	FG-A	FT-A	REB	PF	TP	Α	TO	BK	ST	MIN
Kendall Chones	4-7	0-0	0-0	1-0-1	3	8	1	0	2	0	19
					<u>PF</u> 3	<u>TP</u>	A 1	TO	BK	ST	

Colgate	FG-A	FG-A	FT-A	REB	PF	TP	Α	TO	BK	ST	MIN
Kendall Chones	4-7	0-0	0-0	1-0-1	3	8	1	0	2	0	19
Kyle Roemer	3-7	3-6	4-6	1-2-3	1	13	3	2	0	1	31
Peter Minchella	2-5	0-0	2-2	0-2-2	3	6	0	2	1	0	21
Tim Pounds	0-1	0-0	1-2	0-0-0	3	1	1	1	0	0	11
Daniel Waddy	4-7	1-3	1-1	1-3-4	0	10	3	6	0	1	26
Kyle Chones	3-4	2-3	0-0	0-3-3	1	8	1	0	0	0	11
Alex Woodhouse	0-5	0-0	2-2	1-3-4	1	2	1	1	3	1	20
Joe Hoban	0-0	0-0	0-0	0-0-0	0	0	0	1	0	0	3
Trevaron Vinson	0-2	0-0	0-0	0-2-2	0	0	1	1	0	0	14
Willie Morse	2-6	2-5	0-0	0-2-2	1	6	1	1	0	0	24
Ben Jonson	1-3	0-0	2-2	1-2-3	1	4	1	0	1	0	15
Alex English	2-4	0-0	1-2	2-1-3	0	5	0	1	0	0	5
Team				1-0-1							
TOTALS	21-51	8-17	13-17	8-20-28	14	63	13	17	7	3	200

FG%: 1st Half 12-26, .462; 2nd Half 9-25, .360; Game .412; 3-PT%: 1st Half 6-11, .545; 2nd Half 2-6, .333; Game .471; FT%: 1st Half 3-5, .600; 2nd Half 10-12, .833; Game .765; Deadball: 2.

		3-pt										
Notre Dame	FG-A	FG-A	FT-A	REB	PF	TP	Α	TO	BK	ST	MIN	
Rob Kurz	7-10	0-2	6-6	5-5-10	2	20	4	2	1	1	28	
Luke Harangody	5-11	0-0	1-1	2-5-7	3	11	1	0	0	1	19	
Tory Jackson	2-3	0-0	0-0	1-2-3	2	4	7	1	0	3	28	
Kyl e McAlarney	8-12	7-10	2-2	0-2-2	0	25	5	0	0	1	32	
Ryan Ayers	3-7	1-4	2-2	0-2-2	1	9	0	1	0	1	20	
Tyrone Nash	0-2	0-0	1-2	0-3-3	3	1	2	0	1	0	11	
Tóm Kopko	0-0	0-0	0-0	0-0-0	0	0	0	0	0	0	1	
Ty Proffitt	1-2	0-1	0-0	0-0-0	0	2	0	0	0	0	4	
Jonathan Peoples	1-8	1-4	1-2	2-1-3	0	4	4	0	0	0	18	
Tim Abromaitis	0-3	0-2	0-0	1-1-2	0	0	0	1	1	1	4	
Zach Hillesland	0-3	0-0	4-4	2-2-4	3	4	2	2	0	0	18	
Luke Zeller	5-8	4-5	0-0	3-1-4	2	14	0	0	0	2	16	
Tim Andree	0-0	0-0	0-0	0-0-0	0	0	0	0	0	0	1	
Team				2-0-2								
TOTALS	32-69	13-28	17-19	18-24-42	16	94	25	8	3	10	200	

FG%: 1st Half 15-32, .469; 2nd Half 17-37, .459; Game .464; 3-PT%: 1st Half 6-13, .462; 2nd Half 7-15, .467; Game .464; FT%: 1st Half 10-11, .909; 2nd Half 7-8, .875; Game .895; Deadball: 1

SCORE BY PERIODS 33 46 Colgate 30 63 94 Notre Dame 46 48
OFFICIALS: Tony Green, Wally Rutecki, Tim Cloughtery
TECHNICALS: None

ATTENDANCE: 8,977

Notes: Kyle McAlarney scored a career-high 25 points as he connected on a career-high eight field goals and matched his career-best with seven three-pointers ... Luke Zeller scored in double figures for the second time as he matched his career-best with 14 points ... Rob Kurz posted second double-double of the season and 13th of his career as he netted 20-plus points for the first time this season .. Notre Dame won its 23rd straight game at home — second-longest win streak since the opening of the Joyce Center.

Notre Dame 68, Kansas State 59 December 4, 2007	Game 8
Madison Square Garden — New York, NY Jimmy V Classic	
3-pt	

Jillilly V Classic											
-		3-pt									
Kansas State	FG-A	FG-A	FT-A	REB	PF	TP	Α	TO	BK	ST	MIN
Andre Gilbert	2-7	0-3	0-0	2-1-3	5	4	3	2	0	1	28
Michael Beasley	8-20	0-3	3-5	3-10-13	1	19	1	5	3	1	35
Ron Anderson	1-2	0-0	0-0	1-0-1	1	2	0	0	0	0	8
Jacob Pullen	1-4	0-1	0-0	0-1-1	0	2	1	1	0	0	17
Blake Young	4-10	2-6	1-2	1-3-4	1	11	1	1	0	1	32
Fred Brown	0-1	0-1	0-0	0-0-0	0	0	0	0	0	0	3
Clent Stewart	2-7	1-5	0-0	2-4-6	2	5	3	2	0	1	30
Bill Walker	6-11	0-1	2-2	2-4-6	4	14	0	5	2	2	33
Chris Merriewether	1-1	0-0	0-0	1-0-1	0	2	0	0	0	0	5
Darren Kent	0-0	0-0	0-0	0-1-1	0	0	1	1	0	0	7
Luis Colon	0-1	0-0	0-0	0-0-0	0	0	0	0	0	0	2
Team				3-2-5				1			
TOTALS	25-64	3-20	6-9	15-26-41	14	59	10	17	5	6	200
FG%: 1et Half 15-37	405: 2nd Hali	f 10_27	370: Gar	me 301·3_P	T% · 1c	t Half	3_12	250.	2nd F	lalf ()	_8 _000

.150; FT%: 1st Half 1-3, .333; 2nd Half 5-6, .833; Game .667; Deadball: 3.

		υ-ρι										
Notre Dame	FG-A	FG-A	FT-A	REB	PF	TP	Α	TO	BK	ST	MIN	
Rob Kurz	3-5	0-1	0-0	0-3-3	2	6	0	4	1	1	21	
Luke Harangody	9-19	0-0	1-1	7-7-14	3	19	1	2	0	1	31	
Tory Jackson	5-14	0-4	2-4	1-2-3	1	12	5	7	0	2	36	
Kyl e McAlarney	6-13	2-5	4-4	1-4-5	2	18	2	2	0	2	36	
Ryan Ayers	2-8	1-2	0-1	1-2-3	2	5	2	0	1	2	30	
Jonathan Peoples	1-5	0-3	0-0	1-2-3	0	2	0	0	0	0	15	
Zach Hillesland	0-4	0-0	0-0	5-4-9	1	0	2	0	1	1	22	
Luke Zeller	2-4	2-4	0-0	1-0-1	0	6	0	0	0	0	9	
Team				2-1-3								
TOTALS	28-72	5-19	7-10	19-25-44	11	68	12	15	3	9	200	
	045 0 111		400 0	000 0 0	T0/ 4			004			0 =00	

FG%: 1st Half 16-42, .615; 2nd Half 12-30, .400; Game .389; 3-PT%; 1st Half 1-11, .091; 2nd Half 4-8, .500; Game .263; FT%: 1st Half 3-3, 1.000; 2nd Half 4-7, .571 Game .700; Deadball: 1.

SCORE BY PERIODS 2 Kansas State 34 36 25 32 Notre Dame 36 32 OFFICIALS: Mike Kitts, Bryan Kersly, Gary Maxwell 68

TECHNICALS: Kansas State-Michael Beasley; Notre Dame-None ATTENDANCE: 8,300

Notes: Klyle McAlarney scored Notre Dame's final nine points and registered double figures for the fourth straight game ... Luke Harangody registered his third double-double of the season with 19 points and a career-high 14 boards ... Zach Hillesland finished with a season-high nine rebounds ... Notre Dame improved to 51-38 (.573) all-time at Madison Square Garden.



Northern Illinois
Egan Grafel
Shaun Logan
Michael Patton

Jeremy Landers Darion Anderson Najul Ervin Jarvis Nichols Sean Smith Bristan Kelley Michael Hart

2007-08 Men's Basketball

Game 11

Game 12

2007-08 Box Scores

Notre Dame 108, Northern Illinois 62 December 8, 2007 Joyce Center - Notre Dame, Ind.

Game 9

	3-pt									
FG-A	FG-A	FT-A	REB	PF	TP	Α	TO	BK	ST	MIN
4-6	0-0	0-0	2-0-0	4	8	0	0	0	0	15
4-7	2-4	0-0	1-3-4	4	10	3	0	0	0	21
4-11	4-9	0-0	0-1-1	1	12	1	1	0	0	28 29
3-8	0-1	0-1	0-1-1	1	6	2	6	0	2	29
1-8	0-5	2-2	0-1-1	3	4	4	1	0	1	24
1-4	0-0	0-2	2-1-3	2	2	0	1	0	1	10
3-12	1-6	1-1	0-3-3	2	8	4	3	0	3	26
0-4	0-0	0-0	0-1-1	0	0	0	0	0	0	26 9
0-1	0-0	1-2	1-2-3	2	1	1	0	Ó	0	11
1-1	0-0	0-1	0-0-0	0	2	0	1	Ó	0	7
2-5	0-0	5-8	2-4-6	3	9	Õ	Ó	1	Ó	20
_ •		- 0	2-0-2	•	-	•	•	·	,	
23-67	7-25	0_17	10-17-27	22	62	15	13	1	7	200

TOTALS TOTALS 23-67 7-25 9-17 10-17-27 22 62 15 13 1 7 200 FG%: 1st Half 10-36, 278; 2nd Half 13-31, 419; Game .343; 3-PT%: 1st Half 2-12, .167; 2nd Half 5-13, .385; Game .280; FT%: 1st Half 3-7, .429; 2nd Half 6-10, .600; Game .529; Deadball: 1.

		3-pt									
Notre Dame	FG-A	FG-A	FT-A	REB	PF	TP	Α	TO	BK	ST	MIN
Rob Kurz	4-7	2-2	7-8	1-5-6	3	17	2	1	0	0	19
Luke Harangody	5-7	0-0	4-4	4-8-12	2	14	2	3	2	0	21
Tory Jackson	2-2	0-0	0-2	0-1-1	0	4	4	2	0	0	11
Kyl e McAlarney	6-10	5-9	0-0	1-1-2	0	17	1	0	0	1	27
Ryan Ayers	4-6	2-4	1-3	1-3-4	1	11	3	0	0	1	19
Týrone Nash	3-3	0-0	0-4	1-4-5	2	6	1	2	0	0	18
Tom Kopko	2-2	1-1	0-0	0-0-0	1	5	0	0	0	0	5
Ty Proffitt	1-3	1-2	0-0	0-2-2	0	3	2	0	0	1	10
Jonathan Peoples	3-4	1-2	1-2	0-1-1	1	8	4	2	0	0	20
Tim Abromaitis	2-6	1-2	2-2	0-1-1	3	7	1	0	0	Ó	13
Zach Hillesland	1-3	0-0	6-8	0-5-5	1	8	4	1	0	3	13 16
Luke Zeller	2-4	1-3	1-2	1-4-5	1	6	2	0	0	0	15
Tim Andree	1-1	0-0	0-0	1-2-3	1	2	1	Ó	1	Ó	6
Team				1-4-5							
TOTALS	36-58	14-25	22-35	11-41-52	16	108	27	11	3	6	200

FG%: 1st Half 18-25, 720; 2nd Half 18-33, 5-45; Game. 621; 3-PT%: 1st Half 8-12, 667; 2nd Half 6-13, .462; Game. 560; FT%: 1st Half 3-20, .650; 2nd Half 9-15, .600; Game. 629; Deadball: 7.

SCORE BY PERIODS 1 25 57 2 37 51 F 62 Northern Illinois Notre Dame 25, 31, 0 OFFICIALS: John Gaffney, James Breeding, William Bush TECHNICALS: None ATTENDANCE: 10,142 108

Notes: Note Dame won its 25th straight home game to set the Joyce Center win streak mark ... The 108 points scored by the Irish were the most by a Notre Dame team in regulation under head coach Mike Brey ... Luke Harangody registered his fourth double-double in six games ... Kyle McAlarney extended his double-figure scoring streak to a career-high five games .. Notre Dame's 72.0 percent shooting in the first half was the best percentage by an Irish team in a first half under Brey,

Notre Dame 84, San Francisco 76 Game 10 December 22, 2007 Joyce Center - Notre Dame, Ind.

		J-pt										
San Francisco	FG-A	FG-A	FT-A	REB	PF	TP	Α	TO	BK	ST	MIN	
Dior Lowhorn	7-15	2-4	4-5	1-8-9	1	20	3	4	0	1	33	
Danny Cavic	5-9	3-5	0-0	1-4-5	1	13	2	1	0	1	34	
Hyman Taylor	2-4	0-0	1-2	1-1-2	4	5	2	1	1	0	14	
Manny Quezada	11-24	1-6	2-2	4-3-7	3	25	5	2	0	2	39	
Myron Strong	3-8	0-3	1-2	0-3-3	5	7	3	4	0	3	38	
Jared Casey	1-3	0-0	2-2	0-1-1	4	4	0	0	0	0	17	
Christian Hérnandez	1-2	0-1	0-0	0-1-1	4	2	0	0	0	0	7	
James Morgan	0-3	0-0	0-0	0-1-1	2	0	0	1	0	0	8	
Dean Hadley	0-0	0-0	0-0	0-2-2	0	0	0	1	0	0	10	
Team				3-1-4								
TOTALS	30-68	6-19	10-13	10-25-35	24	76	15	14	1	7	200	

101ALS 30-68 6-19 10-13 10-25-35 24 /6 15 14 1 / 200 FG%: 151 Half 11-30, .367; 2nd Half 19-36, .500; Game .411; 3-17%; 1st Half 3-10, .300; 2nd Half 3-9, .333; Game .316; FT%: 1st Half 4-4, 1.000; 2nd Half 6-9, .667; Game .769; Deadball: 1.

		3-pt										
Notre Dame	FG-A	FG-A	FT-A	REB	PF	TP	Α	TO	BK	ST	MIN	
Rob Kurz	5-9	1-2	1-1	2-6-8	2	12	3	1	0	3	29	
Luke Harangody	8-17	0-0	7-9	5-5-10	2	23	1	4	0	2	28	
Tory Jackson	6-11	0-0	3-5	2-4-6	2	15	10	4	0	3	35	
Kyl e McAlarney	3-10	2-6	6-7	0-2-2	1	14	2	2	0	2	37	
Ryan Ayers	3-8	3-7	0-0	0-3-3	0	9	0	1	1	0	29	
Jónathán Peoples	1-1	1-1	0-0	0-1-1	0	3	2	0	0	0	8	
Zach Hillesland	1-1	0-0	6-8	0-4-4	3	8	1	2	1	2	22	
Luke Zeller	0-2	0-1	0-2	0-1-1	2	0	0	0	0	0	12	
Team				2-4-6								
TOTALS	27-59	7-17	23-32	11-30-41	12	84	19	14	2	12	200	_
FG%: 1st Half 16-33,	.486; 2nd Half	f 11-26,	.423; Gam	ie .458; 3-F	T%: 1s	t Half	5-10,	.500;	2nd F	lalf 2	-7, .286;	Ga

ame .412; FT%: 1st Half 6-8, .750; 2nd Half 17-24, .708; Game .719; Deadball: 5.

1 29 43 2 47 41 F 76 84 San Francisco San Flaticisco 29 47 70
Notre Dame 3 41 84
OFFICIALS: Brian O'Connell, Mike Roberts, Glenn Mayborg
TECHNICALS: None
ATTENDANCE: 8,048

SCORE BY PERIODS

Notes: Luke Harangody registered his third consecutive double-double for the first time in his career and topped the 20-plus point mark for the fourth lime... Tory Jackson notched his first career-high with a season-high 15 points and matched his personal-best with 10 assists ... Kyle McAlarney registered double figures for the sixth straight game for the longest double-figure scoring streak of his career. Notire Dame's 45.8 percent shooting from the field marked the eighth time this season that Irish have shot better than 45.0 percent in a game.

Notre Dame 87, Brown 54 December 29, 2007

Joyce Center - Notre Dame, Ind.

		3-pt									
Brown	FG-A	FG-A	FT-A	REB	PF	TP	Α	TO	BK	ST	MIN
Scott Friscke	0-1	0-0	0-0	1-3-4	1	0	2	0	0	0	14
Chris Skrelia	1-6	0-0	0-1	0-2-2	1	2	2	2	0	0	31
Mark MacDonald	0-3	0-0	1-2	0-1-1	1	1	1	0	0	0	11
Mark McAndrew	3-7	2-6	2-2	1-2-3	0	10	1	2	Ó	0	25
Damon Huffman	6-12	5-8	4-6	0-2-2	1	21	0	2	Ó	1	28
Chris Taylor	1-1	0-0	0-1	0-1-1	1	2	Ó	0	1	0	6
Steve Gruber	0-1	0-1	0-0	0-0-0	0	0	1	1	0	0	8
Adrian Williams	1-4	1-2	0-0	1-0-1	3	3	2	1	Õ	Õ	19
Sean Kane	2-4	2-3	0-0	0-0-0	Õ	6	0	Ó	Õ	Õ	4
Morgan Kelly	0-4	0-1	0-0	0-1-1	Ĭ	Ŏ	Ĭ	Õ	Õ	Ĭ	9
Peter Sullivan	2-5	1-2	1-2	1-1-2	2	6	1	Õ	Õ	Ó	18
Garrett Leffelman	1-2	0-0	0-0	1-1-2	1	2	Ò	Õ	Ō	Õ	7
Matt Mullery	0-2	0-0	1-2	0-3-3	4	ī	ž	ĭ	ž	ž	20
Team				1-2-3		•	_	•	-	-	
TOTALS	17-52	11-23	9-16	6-19-25	16	54	13	9	3	4	200

FG%: 1st Half 8-23, .348; 2nd Half 9-29, .310; Game .327; 3-PT%: 1st Half 5-9, .556; 2nd Half 6-14, .429; Game .478; FT%: 1st Half 6-9, .667; 2nd Half 3-7, .429; Game .563; Deadball: 4.

		3-pt									
Notre Dame	FG-A	FG-A	FT-A	REB	PF	TP	Α	TO	BK	ST	MIN
Rob Kurz	5-10	0-2	5-5	3-8-11	2	15	1	1	1	1	26
Luke Harangody	6-10	0-0	1-2	3-5-8	1	13	1	1	0	0	21
Tory Jackson	1-6	1-3	1-2	2-4-6	3	4	9	1	1	0	26
Kyl e McAlarney	4-11	4-10	0-0	0-1-1	0	12	3	1	0	2	30
Ryan Ayers	5-11	3-6	0-0	4-2-6	3	13	2	0	1	0	20
Tyrone Nash	1-1	0-0	0-1	2-2-4	0	2	0	0	0	1	6
Tom Kopko	0-1	0-1	0-0	0-0-0	0	0	0	0	0	0	3
Ty Proffitt	1-2	1-2	0-0	0-1-1	0	3	0	0	0	1	4
Jonathan Peoples	2-5	2-4	2-2	1-0-1	2	8	2	2	0	1	18
Tim Abromaitis	0-5	0-2	2-2	2-1-3	1	2	1	0	0	0	7
Zach Hillesland	2-4	0-0	0-0	1-4-5	3	4	4	1	0	0	20
Luke Zeller	3-4	2-2	1-1	2-2-4	1	9	0	0	0	0	16
Tim Andree	0-0	0-0	2-2	0-1-1	1	2	0	0	0	0	3
Team				2-1-3							
TOTALS	30-70	13-32	14-17	22-32-54	17	87	23	7	3	6	200

SCOKE DI PERIODS			
Brown	27	27	54
Notre Dame	48	39	87
OFFICIALS: Reggie Greenwood,	Paul Faia,	James	Breeding
TECHNICAL O. N.			

TECHNICALS: None ATTENDANCE: 8,386

SCODE DA DEDIODE

Notes: Note Dame dished off 20-plus assists for the fifth game ... Rob Kurz registered his third double-double of the season ... Ryan Ayers matched his career-best with 13 points ... Luke Harangody and Kyle McAlarney extended their double-figure scoring streaks to nine and seven games, respectively (both career bests).

Notre Dame 77, North Florida 58 December 31, 2007

Joyce Center - Notre Dame, Ind.

		3-pt										
North Florida	FG-A	FG-A	FT-A	REB	PF	TP	Α	TO	BK	ST	MIN	
DeVon James	2-6	2-2	2-4	3-3-6	3	8	0	1	0	2	29	
James Grimball	4-12	0-0	1-3	4-4-8	4	9	1	2	1	0	23	
Chris Timberlake	3-9	1-3	0-0	1-5-6	2	7	5	3	0	1	26	
Tom Hammonds	5-13	0-1	2-2	0-4-4	3	12	1	3	Ó	1	35	
Stan Januska	6-15	2-7	0-0	1-3-4	3	14	5	3	Ó	1	30	
Justin Cecil	3-6	2-4	0-0	1-3-4	Ó	8	Ó	0	Ó	1	28	
Jonson Yousefzadeh	0-0	0-0	0-0	0-0-0	Ó	Ó	Ó	1	Ó	0	1	
Cortez Rilev	0-3	0-0	0-0	0-1-1	4	Ó	3	1	Ó	Ó	10	
Germaine Sparkes	0-0	0-0	0-0	0-2-2	0	Ó	Ó	3	1	Ó	11	
Brent Wood	0-0	0-0	0-0	0-0-0	0	0	0	0	0	0	5	
Kyle Groothuis	0-0	0-0	0-0	0-0-0	0	0	0	0	0	0	2	
Team				1-2-3								
TOTALS	23-64	7-17	5-9	11-27-38	20	15	17	17	2	6	200	
	100. O I I I - IE	45 20	205. 0	. 250. 2 DT	TO/ . 4 - 4	11-14-0	F 40	nn. n	4 11-14		147.	. ^-

FG%: 1st Half 8-23. .308: 2nd Half 15-38. .395: Game .359: 3-PT%: 1st Half 2-5. .400: 2nd Half 5-12. .417: Game .412; FT%: 1st Half 0-0, .000; 2nd Half 5-9, .556; Game .556; Deadball: 1.

		o-pt										
Notre Dame	FG-A	FG-A	FT-A	REB	PF	TP	Α	TO	BK	ST	MIN	
Rob Kurz	7-11	3-5	6-8	3-10-13	4	23	4	3	1	2	32	
Luke Harangody	8-15	0-0	6-6	0-6-6	4	22	3	1	0	0	28	
Tory Jackson	0-2	0-1	0-2	1-7-8	5	0	10	3	1	2	33	
Kyl e McAlarney	2-11	1-9	4-6	0-2-2	0	9	2	1	0	1	38	
Ryan Ayers	3-6	2-4	2-2	1-5-6	1	10	2	2	1	2	27	
Týrone Nash	0-0	0-0	0-0	0-0-0	1	0	0	0	0	0	2	
Jónathan Peoples	2-5	0-2	2-3	1-1-2	1	6	2	2	0	0	22	
Tim Abromaitis	0-0	0-0	0-0	0-0-0	0	0	0	0	0	0	1	
Luke Zeller	3-7	1-2	0-0	1-2-3	3	7	1	0	3	1	17	
Team				0-1-1								
TOTALS	25-57	7-23	20-27	8-33-41	19	77	24	12	6	8	200	

150 h. 15

SCORE BY PERIODS 1 18 F 54 77 2 40 North Florida Notre Dame 27 50 OFFICIALS: Curtis Shaw, Mike Roberts, Ron Tyburski

TECHNICALS: North Florida Bench ATTENDANCE: 7,841

ATTENDANCE: 7,841

Motes: Notre Dame dished off 20-plus assists for the sixth game and second consecutive outlings... Rob Kurz registered his second consecutive double-double and fourth of the campaign with a season-high 23 points and career-best 13 boards... Tory Jackson had double figures in assists for the second time in three games and third time in his career ... Ryan Ayers' was in double figures for the second consecutive game for the first time in his career ... Lule Harangody topped the 2o-point mark for the fifth time this season ... Kurz grabbed his 500th career rebound.

Game 15



2007-08 Box Scores

Notre Dame 69, West Virginia 56 Game 13 January 3, 2008 Joyce Center - Notre Dame, Ind.

3-pt FG-A 0-2 0-0 4-12 0-3 0-2 0-0 0-1 0-0 0-2 1-3 West Virginia Da'Sean Butler FG-4 4-12 3-7 6-17 0-5 3-9 3-6 0-2 0-0 0-3 3-8 32 22 39 17 38 12 4 0-0 3-4 2-2 0-0 0-1 1-1 0-0 0-0 0-2 1-1 9 18 0 6 7 0200000002 Joe Alexander 022 Alex Ruoff Jamie Smalligan Darris Nichols Joe Mazzulla 0-1-1 0-0-0 0-2-2 1-0-1 Josh Sowards Ted Talkington 000 0000 0+ 14 22 Wellington Smith John Flowers 0 Team TOTALS

TOTALS 22-69 5-25 7-11 15-18-33 19 56 9 9 4 6 200 FG%: 1st Half 11-31, 355; 2nd Half 11-38, .289; Game .319; 3-PT%: 1st Half 3-13, .231; 2nd Half 2-12, .167; Game .200; FT%: 1st Half 3-5, .600; 2nd Half 4-6, .667; Game .636; Deadball: 2.

		3-pt										
Notre Dame	FG-A	FG-A	FT-A	REB	PF	TP	Α	TO	BK	ST	MIN	
Rob Kurz	1-5	0-0	6-6	4-9-13	2	8	1	4	2	0	35	
Luke Harangody	11-16	0-1	7-8	5-11-16	1	29	1	2	0	1	32	
lory Jackson	5-10	2-3	0-3	2-2-4	4	12	2	6	0	1	24	
Kyl e McAlarney	3-11	1-4	0-0	0-1-1	0	7	9	1	0	1	38	
Ryan Ayers	2-4	2-4	2-2	0-5-5	1	8	Ó	2	1	0	36	
Jonathan Peoples	0-1	0-0	0-0	0-1-1	1	0	Ó	0	0	0	8	
Zach Hillesland	2-3	0-0	1-2	0-3-3	2	5	3	5	0	0	20	
Luke Zeller	0-0	0-0	0-0	0-0-0	0	0	Ó	Ó	0	0	7	
Team				1-2-3								
TOTALS	24-50	5-12	16-21	12-34-46	11	69	16	20	3	3	200	_

101ALS 24-50 15-12 16-21 12-34-46 11 69 16 20 3 3 200 FG%: 1st Half 15-24, .625; 2nd Half 9-26, .346; Game .480; 3-PT%: 1st Half 3-5, .600; 2nd Half 2-7, .286; Game .417; FT%: 1st Half 4-5, .800; 2nd Half 12-16, .750; Game .762; Deadball: 1.

SCORE BY PERIODS 2 28 1 West Virginia 28 28
Notre Dame 37 32
OFFICIALS: Tim Higgins, Jim Haney, Wally Rutecki
TECHNICALS: None
ATTENDANCE: 8,327 56 69

Notes: Note Dame improved to 7-6 all-time in BIG EAST openers and 4-4 under head coach Mike Brey ... The Irish are now 24-8 all-time against West Virginia and have won 13 of the last 14 meetings ... Luke Harangody's 29 points and 16 rebounds were career bests and marked his sixth double-orbuble of the season ... Rob Kurz' 13 rebounds matched a career high and was the sixth game of the year in which he grabbed 10-plus rebounds ... Tory Jackson rached double figures for the fourth time ... Kyle McAlarney's nine assists were a season high ... Notre Dame's 20 turnovers marked a season high.

Notre Dame 73, Connecticut 67 Game 14 January 5, 2008 Joyce Center - Notre Dame, Ind.

		3-pt										
Connecticut	FG-A	FG-A	FT-A	REB	PF	TP	Α	TO	BK	ST	MIN	
Jeff Adrien	7-16	0-0	2-5	3-8-11	2	16	0	4	0	2	33	
Stanley Robinson	3-6	0-0	0-0	2-4-6	4	6	1	1	0	0	20	
Hasheem Thabeet	3-11	0-0	2-3	3-6-9	0	8	0	1	10	0	35	
Jerome Dyson	4-12	1-6	4-5	1-1-2	3	13	2	3	1	4	37	
A.J. Price	6-14	1-6	0-0	1-6-7	3	13	8	2	1	2	36	
Doug Wiggins	2-5	0-3	0-0	0-1-1	2	4	3	2	0	1	19	
Craig Austrie	0-2	0-2	0-0	0-0-0	0	0	0	0	0	0	9	
Gavin Edwards	2-3	0-0	3-4	3-2-5	2	7	0	0	0	1	11	
Team				1-2-3								
TOTALS	27-69	2-17	11-17	14-30-44	16	67	14	13	12	10	200	
EON/ . 4-411-15 4E 20	205. 0-411-1	140 04	207. 0-	204. 2 D	T0/.4.	411-16	00 /	nnn. n	L 1 1 1 .	-15 0 0	000	^

FG%: 1st Half 15-38, .395; 2nd Half 12-31, .387; Game .391; 3-PT%: 1st Half 0-8, .000; 2nd Half 2-9, .222; Game .118; FT%: 1st Half 2-4, .500; 2nd Half 9-13, .69.2; Game .647; Deadball: 3.

		3-pt									
Notre Dame	FG-A	FG-A	FT-A	REB	PF	TP	Α	TO	BK	ST	MIN
Rob Kurz	5-12	2-3	2-2	5-5-10	4	14	1	2	2	1	31
Luke Harangody	5-23	0-0	4-4	5-5-10	3	14	0	2	2	0	28
Tory Jackson	2-5	0-0	2-2	1-6-7	3	6	11	7	0	4	38
Kyl e McAlarney	13-19	6-7	0-1	0-4-4	1	32	5	0	0	0	38
Ryan Ayers	1-6	1-4	2-2	0-3-3	2	5	0	1	0	1	32
Jonathan Peoples	0-1	0-0	0-0	0-1-1	0	0	0	1	0	0	5
Zach Hillesland	1-4	0-0	0-0	1-4-5	3	2	1	1	0	0	19
Luke Zeller	0-3	0-3	0-0	0-2-2	1	0	0	0	1	1	9
Team				5-1-6							
TOTAL S	32-69	13-28	17-19	18-24-42	16	94	25	8	3	10	200

SCORE BY PERIODS 2 F Connecticut 32 35 67 Notre Dame 47 26 73

OFFICIALS: Ed Corbett, Pat Driscoll, John Gaffney TECHNICALS: None

ATTENDANCE: 10,505

Notes: Kyle McAlarney's 32 points marked a career-high as he connected on a personal-best 13 field goals ... Tory Jackson matched his personal best of 11 assistis ... Rob Kurz notched his fifth double-double of the season, while Luke Harangody recorded his fifth ... Notre Dame snapped a two-game losing streak to the Huskies ... The Irish began 2-0 in BIG EAST play for the fourth time since joining the league in 1995-96.

Notre Dame 66, Marquette 92

January 12, 2008

Bradlev Center - Milwaukee, Wis

Diauley Celilei -	wiiiwaune	e, wis										
-		3-pt										
Marquette	FG-A	FG-A	FT-A	REB	PF	TP	Α	TO	BK	ST	MIN	
Dwight Burke	0-4	0-0	0-0	4-0-4	4	0	2	1	0	1	14	
Lazar Hayward	6-11	2-3	3-4	3-8-11	2	17	0	3	0	4	28	
Dominic James	6-15	3-6	1-1	1-2-3	2	16	7	3	0	4	28	
Jerel McNeal	7-15	2-5	2-2	2-2-4	1	18	3	1	1	2	29	
Wesley Matthews	4-9	1-1	6-8	0-4-4	1	15	3	1	1	3	31	
Scott Christopherson	1-1	1-1	0-0	0-0-0	0	3	0	0	0	0	3	
Maurice Acker	1-4	0-2	0-0	0-1-1	3	2	5	2	0	1	14	
Patrick Hazel	0-1	0-0	0-0	0-0-0	0	0	0	0	0	0	3	
Dan Fitzgerald	0-1	0-1	0-0	0-2-2	1	0	1	0	0	1	15	
David Cubillan	4-7	3-5	0-0	1-1-2	0	11	2	1	0	1	15	
Lawrence Blackledge	3-3	0-0	0-0	1-0-1	4	6	0	0	2	0	14	
Ousmane Baro	2-2	0-0	0-0	0-2-2	5	4	0	0	0	0	10	
Team				1-1-2				1				
TOTALS	34-73	12-24	12-15	13-23-36	23	92	23	13	4	17	200	
EC9/- 1ct Half 17 //0	125. 2nd Hal	f 17 22	515: Car	no 166-3 D	T0/. · 1c	+ Half	5 12	382.	2nd L	Jalf 7	11 63	6.

FG%: 1st Half 17-40, .425; 2nd Half 17-33, .515; Game .466; 3-PT%: 1st Half 5-13, .385; 2nd Half 7-11, .636; Game .500; FT%: 1st Half 5-6, .833; 2nd Half 7-9, .778; Game .800; Deadball: 2.

		J-br									
Notre Dame	FG-A	FG-A	FT-A	REB	PF	TP	Α	TO	BK	ST	MIN
Rob Kurz	3-8	2-6	3-4	1-5-6	2	11	1	4	0	1	25
Luke Harangody	10-17	0-0	9-11	7-7-14	1	29	1	6	3	0	31
Tory Jackson	3-8	0-2	0-4	2-1-3	5	6	3	2	0	3	26
Kyl e McAlarney	3-8	2-6	0-0	1-0-1	0	8	1	6	0	0	33
Ryan Ayers	0-3	0-2	0-0	0-2-2	1	0	1	0	0	1	23
Tyrone Nash	1-1	0-0	0-0	0-0-0	0	2	0	0	0	0	3
Jónathan Peoples	1-4	0-0	2-2	2-2-4	2	4	2	2	0	0	20
Tim Abromitis	1-2	0-1	0-0	0-0-0	0	2	1	1	0	0	3
Zach Hillesland	0-3	0-0	2-4	0-2-2	3	2	2	2	1	0	22
Luke Zeller	1-4	0-2	0-0	4-6-10	0	2	1	1	0	1	14
Team				2-2-4							
TOTALS	23-58	4-19	16-25	19-27-46	14	66	13	24	4	6	200
FG%: 1st Half 14-29	483: 2nd Half	9-29	310: Game	397: 3-P1	Γ%: 1st	Half:	3-12 2	250:2	nd Ha	alf 1-7	7 143· C

.211; FT%: 1st Half 5-8, .625; 2nd Half 11-17, .692; Game .647; Deadball: 2.

SCORE BY PERIODS		1	2	F
Marguette		44	48	92
Notre Dame		36	30	66
OFFICIAL S. Mika Kitte	Doug Shows	Farl	Walton	

ts, Doug Shows, Earl Walton

TECHNICALS: None ATTENDANCE: 18,906

Notes: Luke Harangody's 29 points and 14 rebounds marked his third straight double-double and eighth overall as well as the seventh time this season with 20-plus points ... The 26-point loss was the worst ever for an Irish team under Mike Brey and the worst by a Notre Dame team since losing by 27 points to Villanova (85-58) on January 16, 1999 ... It also marked the largest margin of victory ever for a Marquette team in the 109 games played in the series ... The 24 turnovers were the most ever by a an Irish team under Brey.

Notre Dame 91, Cincinnati 74	Game 16
January 15, 2008	
Joyce Center - Notre Dame, Ind.	

		υ-ρι										
Cincinnati	FG-A	FG-A	FT-A	REB	PF	TP	Α	TO	BK	ST	MIN	
Rashad Bishop	3-7	1-3	1-1	2-1-3	2	8	2	0	0	0	17	
John Williamson	5-9	0-0	0-0	4-2-6	1	10	2	2	0	1	24	
Adam Hrycaniuk	1-7	0-1	0-0	0-3-3	4	2	1	1	0	0	19	
Deonta Vaughan	3-13	2-10	2-2	0-2-2	3	10	8	6	0	1	33	
Jamual Warren	2-6	0-2	0-1	0-5-5	1	4	3	3	0	3	28	
Marvin Gentry	3-5	1-3	0-0	2-3-5	2	7	3	0	0	0	16	
Marcus Sikes	2-5	0-3	4-4	2-1-3	3	8	1	1	0	0	19	
Larry Davis	4-7	2-5	0-0	0-0-0	1	10	1	0	0	1	12	
Darnell Wilks	0-0	0-0	0-0	0-0-0	0	0	0	0	0	0	1	
Alvin Mitchell	0-3	0-2	1-2	1-0-1	2	1	0	0	0	1	13	
Anthony McClain	3-5	0-0	0-0	0-0-0	5	6	0	0	0	0	5	
Kenny Belton	4-8	0-0	0-1	4-0-4	2	8	0	3	0	3	13	
Toom				211								

| 10TALS | 30-75 | 6-29 | 8-11 | 18-18-36 | 26 | 74 | 21 | 16 | 0 | 7 | 200 |
| FG%: 1st Half 14-38, .368; 2nd Half 16-37, .432; Game .400; 3-PT%: 1st Half 3-17, .176; 2nd Half 3-12, .250; Game .207; FT%: 1st Half 3-4, .750; 2nd Half 5-7, .714; Game .727; Deadball: 1.

		3-pt									
Notre Dame	FG-A	FG-A	FT-A	REB	PF	TP	Α	TO	BK	ST	MIN
Rob Kurz	4-11	1-3	8-9	4-6-10	3	17	3	2	1	1	32
Luke Harangody	6-14	0-0	13-15	1-6-7	4	25	1	3	1	1	30
Tory Jackson	1-5	0-1	2-2	2-3-5	4	4	8	4	0	1	36
Kyl e McAlarney	7-10	5-8	3-4	0-1-1	0	22	3	5	0	0	39
Ryan Ayers	2-2	1-1	2-4	1-3-4	0	7	1	1	0	1	30
Jónathán Peoples	2-3	0-0	3-4	0-2-2	0	7	0	0	0	2	10
Zach Hillesland	0-2	0-0	3-4	1-2-3	4	3	2	0	0	0	13
Luke Zeller	2-4	2-4	0-0	1-0-1	0	6	0	0	0	0	10
Team				1-6-7							
TOTALS	24-51	9-17	34-42	11-29-40	15	91	18	15	1	6	200

FG%: 1st Half 6-25, 240; 2nd Half 18-26, .692; Game .471; 3-PT%: 1st Half 3-8, .375; 2nd Half 6-9, .667; Game .529; FT%: 1st Half 12-16, .750; 2nd Half 22-26, .846; Game .810; Deadball: 6.

SCORE BY PERIODS	1	2	F
Cincinnati	34	40	74
Notre Dame	27	64	91

OFFICIALS: Curtis Shaw, Mike Roberts, Paul Janssen

TECHNICALS: None ATTENDANCE: 10,231

Notes: Luke Harangody's 24 points in the second half were the most by an Irish player in a half since Chris Thomas' 27 (finished with 39 points) against Saint Louis on March 22, 2004 ... Harangody's 25 points marked the eighth time this season with 20-plus points ... The 64 points were the most points scored by an Irish team under Mike Brey in a regulation game ... The six first-half field goals matched the fewest by an Irish team under Brey and in a BIG EAST game ... Kyle McAlarney topped the 20-plus point mark for the fifth time this season ... Rob Kurz registered his sixth double-double of the season.





2007-08 Game-By-Game Statistics

	Overall	5 /	3-Point	- .		5 .					_		
Opponent	FG-A	Pct.	FG-A	Pct.	FT-A	Pct.	O-D-Tot.	PF_	A	TO	<u>B</u>	<u>S</u>	<u>Pts</u>
Long Island	18-65	.277	6-24	.250	8-9	.889	13-24-37	12	13	12	4	3	50
Notre Dame	35-68	.515	7-17	.412	5-9	.556	13-35-48	12	28	11	9	7	82
Monmouth	13-49	.265	3-20	.150	4-5	.800	4-14-18	16	6	16	2	7	33
Notre Dame	29-57	.509	10-23	.432	8-13	.615	15-31-46	10	15	15	4	6	<u>76</u>
Baylor	24-58	.414	8-22	.364	12-20	.600	15-26-41	21	11	15	4	8	68
Notre Dame	20-59	.339	7-19	.368	17-23	.739	16-22-38	21	10	10	0	6	64
Georgia Tech	27-57	.474	10-17	.588	6-11	.546	10-23-33	26	17	20	1	8	70
Notre Dame	29-57	.509	10-23	.432	20-29	.690	13-19-32	16	14	19	5	11	69
Youngstown State	29-70	.414	11-21	.524	6-14	.429	12-22-34	21	20	12	0	7	75
Notre Dame	32-58	.552	7-17	.412	16-24	.667	11-33-44	14	24	17	5	7	87
Colgate	21-51	.412	8-17	.471	13-17	.766	8-20-28	14	13	17	7	3	63
Notre Dame	32-69	.464	13-28	.464	17-19	.895	18-24-42	16	25	8	3	10	94
Eastern Michigan	25-52	.481	7-15	.467	8-13	.615	11-15-26	15	15	9	2	1	65
Notre Dame	27-48	.563	10-16	.625	12-17	.706	9-19-28	12	18	9	4	2	76
Kansas State	25-64	.391	3-20	.150	6-9	.667	15-26-41	14	10	17	5	6	59
Notre Dame	28-72	.389	5-19	.263	7-10	.700	15-25-44	11	12	15	3	9	68
Northern Illinois	23-67	.343	7-25	.280	9-17	.529	10-17-27	22	15	13	1	7	62
Notre Dame	36-58	.621	14-25	.560	22-35	.629	11-41-52	16	27	11	3	6	108
San Francisco	30-68	.441	6-19	.316	10-13	.769	10-25-35	24	15	14	1	7	76
Notre Dame	27-59	.458	7-17	.412	23-32	.719	11-30-41	12	19	14	2	12	84
Brown	17-52	.327	11-23	.478	9-16	.563	6-19-25	16	13	9	3	4	54
Notre Dame	30-70	429	13-32	.406	14-17	.824	22-32-54	17	23	7	3	6	87
North Florida	23-64	.359	7-17	.412	5-9	.556	11-27-38	20	15	17	2	6	58
Notre Dame	25-57	439	7-23	.304	20-27	.741	8-33-41	19	24	12	6	8	77
West Virginia	22-69	.319	5-25	.200	7-11	.636	15-18-33	19	9	9	4	6	56
Notre Dame	24-50	.480	5-12	.417	16-21	.762	12-34-46	11	16	20	3	3	69
Connecticut	27-69	.391	2-17	.118	11-17	.647	14-30-44	16	14	13	12	10	67
Notre Dame	27-73	.370	9-17	.529	10-11	.909	17-31-48	17	18	14	5	7	73
Marquette	34-73	.466	12-24	.500	12-15	.800	13-23-36	23	23	13	4	17	92
Notre Dame	23-58	.397	4-19	.211	16-25	.640	19-27-46	14	13	24	4	6	66
Cincinnati	30-75	.400	6-29	.207	8-11	.727	18-18-36	26	21	16	0	7	<u>74</u>
Notre Dame	24-51	.471	9-17	.529	34-42	.810	11-29-40	15	18	15	1	5	91