

2007-08

Schedule

## men's Basket

2001 NOM Champions • 1997 NOM Final Four 6 NCAA Sweet 16 Berths • 14 NCAA Tourney Appearances

## 2007-08 ND Women's Basketball: Game 6

**◆TV**:

#22/24 Notre Dame Fighting Irish (4-1 / 0-0 BIG EAST) vs. Canisius Golden Griffins (3-1 / 0-0 MAAC)

**♦DATE**: November 27, 2007 **♦TIME**: 7:00 p.m. ET

Notre Dame, Ind.

Joyce Center (11,418) **♦SERIES** First meeting

♦RADIO: ESPN Radio 1490 AM

UND.com Sean Stires, p-b-p UND.com

**♦LIVE STATS**: UND.com **◆TICKETS**: (574) 631-7356



◆ MAAC: http://www.maacsports.com

## **Storylines**

◆AT:

- Notre Dame is coming off back-to-back 30-point wins for the first time since March 2001
- Canisius is the second of three first-time opponents on this year's Irish schedule.

fter a matchup with a familiar face in its last outing, No. 22/24 Notre Dame will see a brand-new opponent on Tuesday when it plays host to Canisius in a 7 p.m. (ET) contest at the Joyce Center. The Irish will be playing their second first-time opponent of the season, and will look to continue their recent run of success against new opponents, having won 10 in a row and 15 of the past 16 against first-time foes.

Notre Dame is coming off its third home win in as many tries this season, rolling past Boston College, 88-58 this past Saturday at the Joyce Center. The Irish opened the game on an 18-4 run and never looked back in handing the Eagles their worst loss in the 16-game series. Notre Dame also rang up a season-high 21 steals, its largest total in nearly a decade.

Junior guard Lindsay Schrader led another balanced offensive attack for the Irish with team highs of 16 points and eight rebounds. Senior guard Charel Allen added 15 points, a career-high eight assists and five steals for Notre Dame, which had five players score in double figures for the second consecutive game.

#### **Rankings**

- Notre Dame is ranked 22nd in this week's Associated Press poll and was 24th in last week's ESPN/USA Today poll.
- Canisius is not ranked.

## **Web Sites**

♦ Notre Dame: http://www.UND.com ◆ Canisius: http://www.gogriffs.com ♦ BIG EAST: http://www.bigeast.org

## **Setting The Standard**

Under the guidance of 21st-year head coach Muffet McGraw, Notre Dame has evolved into one of the country's leading women's basketball powers. The Irish have appeared in 14 NCAA Tournaments (including a current streak of 12 in a row) and advanced to the NCAA Sweet 16 six times in the past 11 years. Notre Dame also has reached the NCAA Women's Final Four twice, winning college basketball's ultimate prize with the 2001 national championship.

In its history, Notre Dame has developed nine All-Americans, nine WNBA players (including six draft picks in the past seven years) and four USA Basketball veterans (nine medals won). Now in their 31st season in 2007-08, the Irish own an all-time record of 617-279 (.689).

#### **Notre Dame Head Coach Muffet McGraw**

Saint Joseph's (Pa.) '77

- ◆ 21st season at Notre Dame
- 453-180 (.716) at Notre Dame.
- 541-221 (.710) in 26 years as head coach. **NOTES**
- ◆ 2001 consensus National Coach of the Year
- ◆ Four-time Naismith Coach of the Year finalist
- ◆ Four-time conference Coach of the Year
  - BIG EAST Conference (2001)
  - Midwestern Collegiate Conference (1991)
  - North Star Conference (1988)
  - East Coast Conference (@ Lehigh) (1983)

| N5  | Hillsdale (exhibition)                    | W, 96-64 |
|-----|---|----------|
| N9  | (24/rv) Miami (Ohio)1                     | W, 98-50 |
| N13 | (23/25) Western Kentucky <sup>1</sup>     | W, 78-59 |
| N16 | (23/25) @ Maryland (3/3)1                 | L, 59-75 |
| N20 | (23/24) @ Central Michigan                | W, 94-41 |
| N24 | (23/24) Boston College                    | W, 88-58 |
| N27 | Canisius                                  | 7:00 ET  |
| D2  | Michigan                                  | 2:00 ET  |
| D5  | @ Bowling Green                           | 7:00 ET  |
| D8  | @ Purdue <sup>BTN</sup>                   | 4:00 ET  |
| D12 | Valparaiso                                | 7:00 ET  |
| D21 | @ IUPUI                                   | 7:00 ET  |
| D29 | Saint Francis (Pa.)                       | 2:00 ET  |
| J2  | @ Richmond                                | 7:00 ET  |
| J5  | Tennessee <sup>CBS</sup>                  | 2:00 ET  |
| J8  | @ Louisville <sup>CSTV</sup>              | 7:00 ET  |
| J13 | @ West Virginia ESPNU                     | Noon ET  |
| J16 | <ul> <li>Villanova</li> </ul>             | 7:00 ET  |
| J19 | @ Georgetown <sup>BETV</sup>              | 2:00 ET  |
| J22 | <ul> <li>DePaul<sup>CSTV</sup></li> </ul> | 8:00 ET  |
| J27 | Connecticut <sup>ESPN2</sup>              | 7:00 ET  |
| J30 | Providence                                | 7:00 ET  |
| F2  | @ Cincinnati                              | 3:00 ET  |
| F10 | Pittsburgh <sup>ESPN2</sup>               | 2:00 ET  |
| F13 | Marquette <sup>CSTV</sup>                 | 7:00 ET  |
| F16 | @ Syracuse                                | 7:00 ET  |
| F19 |   | 8:00 ET  |
| F24 | @ DePaul <sup>ESPNU</sup>                 | 1:00 CT  |
| F27 | <ul> <li>South Florida</li> </ul>         | 7:00 ET  |
| M1  | Seton Hall                                | 2:00 ET  |
| МЗ  | • @ St. John's                            | 7:00 ET  |
| M8  | BIG EAST 1st Round <sup>2-BETV</sup>      | TBA      |
| M9  | BIG EAST Quarterfinal <sup>2-ESPNU</sup>  | TBA      |
| M10 | BIG EAST Semifinal <sup>2-ESPNU</sup>     | TBA      |
| M11 | BIG EAST Final <sup>2-ESPN2</sup>         | 7:00 ET  |
| M22 | NCAA 1st Round <sup>3-ESPN/ESPN2</sup>    | TBA      |
| M23 | NCAA 1st Round <sup>3-ESPN/ESPN2</sup>    | TBA      |
| M24 | NCAA 2nd Round <sup>3- ESPN/ESPN2</sup>   | TBA      |
| M25 | NCAA 2nd Round <sup>3- ESPN/ESPN2</sup>   | TBA      |
| M29 | NCAA Regional Semifinal <sup>4-ESPN</sup> | TBA      |
| M30 | NCAA Regional Semifinal <sup>4-ESPN</sup> | TBA      |
| M31 | NCAA Regional Final <sup>4-ESPN</sup>     | TBA      |
| A1  | NCAA Regional Final <sup>4-ESPN</sup>     | TBA      |
| A6  | NCAA Women's Final Four <sup>5-ESPN</sup> | TBA      |
| A8  | NCAA Championship Game <sup>5-ESPN</sup>  | TBA      |
|     |   |          |

4-1 / 0-0 BIG EAST

Southern Indiana (exhib.)

Hillsdale (exhibition)

W. 90-38

(x) - numbers before opponent are ND rankings in AP/ESPN-USA Today polls; numbers after opponent indicates its ranks

- = BIG EAST Conference game
- 1 = Preseason WNIT (semifinalist)
- 2 = BIG EAST Championship (Hartford, Conn.)
- 3 = First/second round games at: Albuquerque, Baton Rouge, Bridgeport, College Park, Des Moines, Norfolk, Stanford and West Lafayette
- 4 = Regionals at: Greensboro, New Orleans, Oklahoma City and Spokane
- 5 = NCAA Women's Final Four (Tampa, Fla.)

CBS = Game to be televised on CBS ESPN/ESPN2/ESPNU = Game to be televised on ESPN/ESPN2/ESPNU

CSTV = Game to be televised on College Sports Television BTN = Game to be televised on Big Ten Network

BETV = Game to be televised on BIG EAST TV package NOTE: All home games not scheduled for commercial TV broadcast will air live on UND.com



| No        | Name                              | Pos       | Ht       | Yr       | PPG          | RPG       | Other           | Notes   |
|-----------|-----------------------------------|-----------|----------|----------|--------------|-----------|-----------------|---|
| 33        | Melissa D'Amico                   | С         | 6-5      | Sr.      | 6.6          | 3.0       | 0.8 bpg         | • Team-best .750 FG%; 1st start vs. BC                    |
| _1        | Tulyah Gaines (C)                 | G         | 5-7      | Sr.      | 7.2          | 1.6       | 3.6 apg         | T-5th in BIG EAST with 3.0 A/TO ratio                     |
| 2         | Charel Allen (C)                  | G         | 5-11     | Sr.      | 12.2         | 5.0       | 3.4 apg         | <ul> <li>Career-high 8 assists/5 steals vs. BC</li> </ul> |
| 20        | Ashley Barlow                     | G         | 5-9      | So.      | 12.8         | 5.0       | 1.6 spg         | • 2nd career dbl-dbl (12p, 11r) at CMU                    |
| 24        | Lindsay Schrader                  | G         | 6-0      | Jr.      | 12.8         | 5.6       | 1.6 spg         | Team-high 16 pts, 8 rebs vs. BC                           |
| Off       | the Bench For the                 | Irish     |          |          |              |           |                 |   |
| <u>11</u> | Amanda Tsipis (C)                 | G         | 5-9      | Sr.      | 1.3          | 0.5       | 0.3 apg         | <ul> <li>Career-high 3 points vs. Miami (Ohio)</li> </ul> |
| 14        | Devereaux Peters                  | F         | 6-2      | Fr.      | 6.0          | 6.2       | 2.6 bpg         | 4th in BIG EAST in blocked shots                          |
| 22        | Brittany Mallory                  | G         | 5-10     | Fr.      | 6.4          | 2.6       | 1.8 spg         | Season-high 13 pts vs. BC                                 |
| 23        | Melissa Lechlitner                | G         | 5-7      | So.      | 8.0          | 1.6       | 2.6 apg         | Double-figure scorer in 3 of 5 games                      |
| 32        | Becca Bruszewski                  | F         | 6-1      | Fr.      | 5.8          | 3.2       | 0.8 apg         | • 11.5 ppg. in last 2 gms (13 pts at CMU)                 |
| 52        | Erica Williamson                  | С         | 6-4      | So.      | 4.6          | 4.2       | 1.2 apg         | Started first 4 games this season                         |
| Dronu     | nciations: Tulvah (tuh-LIF-uh): ( | haral (ch | uh_RFI ) | · Teinie | (SIP-ice). I | ochlitner | /I FCK-light-ne | or): Bruszowski (hron-SHEFE-skop): D'Amico (duh-ME-koh)   |



## A Quick Look At The Fighting Irish

Even after a 20-12 record and a trip to the second round of the NCAA Tournament in 2006-07, Notre Dame still continues to fly below the national radar. Head coach Muffet McGraw wouldn't want it any other way.

Last year, the Irish learned quickly that respect is something that isn't handed to you, but rather earned on the court. It's also a quality that takes time to develop and doesn't come from trophy cases or record books. So although Notre Dame was tabbed fifth in the preseason BIG EAST Conference balloting, it's not a great concern to McGraw and her charges. Instead, they focus on the things they can control and prefer to let the outside world judge them when the season is over.

This year could prove to be unlike any in recent memory for Notre Dame. For one, the Irish will roll out some impressive depth, going virtually two-deep at every floor position. In addition, Notre Dame's new offensive system (a Princeton-based set with four guards and a post) continues to evolve, building upon last year's 70.1 point-per-game average that was its highest since the 2000-01 NCAA national championship season.

Senior guard Charel Allen is the top returning scorer and rebounder for the Irish, leading the team in both categories last year (17.0 ppg., 6.2 rpg.). She also was a first-team all-BIG EAST and WBCA honorable mention All-America selection, and was a finalist for the 2007 USA U21

#### **LAST IRISH GAME**

#23/24 Notre Dame 88, Boston College 58 November 24, 2007 Joyce Center (Notre Dame, Ind.)

#### Boston College (58)

| Player     | min | fg-a  | 3fg-a | ft-a  | reb | ast | pf | tp |
|------------|-----|-------|-------|-------|-----|-----|----|----|
| Miles      | 12  | 2-4   | 1-1   | 0-0   | 1   | 2   | 1  | 5  |
| Swords     | 34  | 3-7   | 0-0   | 5-6   | 9   | 1   | 4  | 11 |
| Brown      | 29  | 3-9   | 0-3   | 2-2   | 4   | 1   | 4  | 8  |
| Thoman     | 13  | 1-2   | 0-0   | 0-0   | 1   | 1   | 3  | 2  |
| Picco      | 25  | 1-4   | 0-2   | 0-0   | 0   | 2   | 0  | 2  |
| Jones      | 10  | 0-0   | 0-0   | 0-0   | 1   | 2   | 1  | 0  |
| Pratt      | 4   | 0-1   | 0-1   | 0-0   | 1   | 0   | 0  | 0  |
| Kentish    | 2   | 0-0   | 0-0   | 0-0   | 0   | 0   | 0  | 0  |
| Rusin      | 19  | 2-4   | 0-0   | 1-2   | 3   | 0   | 1  | 5  |
| Johnson    | 26  | 0-5   | 0-1   | 7-8   | 3   | 3   | 4  | 7  |
| Whitehurst | 2   | 0-0   | 0-0   | 0-0   | 1   | 0   | 1  | 0  |
| Murphy     | 22  | 7-12  | 0-0   | 4-4   | 10  | 1   | 4  | 18 |
| Wilson     | 2   | 0-0   | 0-0   | 0-0   | 0   | 0   | 0  | 0  |
| Team       |     |       |       |       | 6   |     |    |    |
| Totals     | 200 | 19-48 | 1-8   | 19-22 | 40  | 13  | 23 | 58 |

#### Notre Dame (88)

| Player     | min | fg-a  | 3fg-a | ft-a  | reb | ast | pf | tp |
|------------|-----|-------|-------|-------|-----|-----|----|----|
| D'Amico    | 14  | 2-4   | 0-0   | 0-0   | 4   | 1   | 1  | 4  |
| Gaines     | 24  | 3-5   | 0-0   | 0-0   | 0   | 3   | 3  | 6  |
| Allen      | 29  | 5-12  | 0-2   | 5-6   | 1   | 8   | 1  | 15 |
| Barlow     | 24  | 4-9   | 1-3   | 4-4   | 7   | 3   | 2  | 13 |
| Schrader   | 28  | 7-12  | 0-0   | 2-6   | 8   | 1   | 1  | 16 |
| Tsipis     | 3   | 0-0   | 0-0   | 0-0   | 0   | 0   | 0  | 0  |
| Peters     | 18  | 2-4   | 0-0   | 0-0   | 2   | 3   | 3  | 4  |
| Mallory    | 14  | 4-10  | 2-6   | 3-4   | 1   | 0   | 1  | 13 |
| Lechlitner | 22  | 1-6   | 0-2   | 0-0   | 3   | 1   | 0  | 2  |
| Bruszewski | 11  | 4-5   | 0-0   | 2-5   | 5   | 0   | 3  | 10 |
| Williamson | 13  | 2-6   | 0-0   | 1-2   | 5   | 0   | 3  | 5  |
| Team       |     |       |       |       | 1   |     |    |    |
| Totals     | 200 | 34-73 | 3-13  | 17-27 | 37  | 20  | 18 | 88 |

Boston College 30 28 - 58 Notre Dame 46 42 - 88 Notre Dame

FG Pct: Boston College 39.6, Notre Dame 46.6. 3-PT FG Pct: Boston College 12.5, Notre Dame 23.1. FT Pct: Boston College 86.4, Notre Dame 63.0. Turnovers: Boston College 3, Notre Dame 13. Blocked Shots: Boston College 2, Notre Dame 2. Steals: Boston College 5 (Brown 2), Notre Dame 21 (Allen 5). Attendance: 5,960.

World Championship Team that struck gold this past summer in Moscow.

Allen's backcourt partner and classmate is point guard Tulyah Gaines. Now in her second full season at the helm of the Notre Dame offense, the speedy Gaines averaged 9.6 points per game along with team highs of 3.9 assists and 2.0 steals per contest. She also is a twoyear team captain who commands instant respect from teammates, coaches and oppo-

The Irish will benefit from the return of junior quard Lindsav Schrader, who missed the entire 2006-07 season with a torn ACL in her right knee. Schrader, who retains three years of athletic eligibility, was Notre Dame's secondleading scorer (10.5 ppg.) and top rebounder (5.4 rpg.) as a rookie in 2005-06 and will look to regain that form this season.

Last year saw Notre Dame break new ground by becoming the first school ever to put three players on the BIG EAST All-Freshman Team. Guards Ashley Barlow (10.3 ppg., 5.4 rpg.) and Melissa Lechlitner (6.3 ppg., 2.7 apg.) will provide a superb complement to the veteran Allen-Gaines tandem, while center Erica Williamson (6.1 ppg., 5.3 rpg., 1.3 bpg.) showed flashes of potential throughout her rookie season and is poised for increased development this year.

Headlining a three-player freshman class (ranked 11th nationally by Blue Star Basketball) is Devereaux Peters, a smooth 6-2 forward who was a consensus All-American as a senior last year at national powerhouse Fenwick High School in Oak Park, III. Fellow post Becca Bruszewski (Valparaiso, Ind.) finished third in last season's Indiana Miss Basketball voting and was a perennial all-state pick. And, guard Brittany Mallory (Baltimore, Md.) offers a perimeter shooting threat, as well as a cerebral player who will mesh well in the Irish offensive system.

#### **Potent Notables About The Irish**

Notre Dame is among the naseventh with 271 span.

Winningest Teams (1996-97 to present) tion's winningest 365 programs during 356 the past 11 sea-325 sons (1996-97 to 303 present), ranking 287 287 victories in that **♦271** 266 264

Notre Dame's incoming class of 2008 (next year's

freshmen) has an average ranking of 15th (peaking at No. 8 by Dan Olsen Collegiate Girls Basketball Report), marking the 12th consecutive season that the Irish attracted a Top 25 recruiting class. Notre Dame is one of only three schools (along with Connecticut and Tennessee) to have an active streak of that length.

Notre Dame has averaged 5,748 fans to its first two home games this season and has attracted 5,000-or-more fans to 97 of its last 99 home games, including three Joyce Center sellouts of 11,418 (most recently on Dec. 31, 2005 vs. Tennessee). Last season,

## **Notre Dame Sports Information**

C112 Joyce Center, Second Floor Notre Dame, IN 46556 phone (574) 631-7516 // fax (574) 631-7941 Chris Masters, Asst. Sports Information Director (WBB) masters.5@nd.edu // cell (574) 532-4166

#### **Media Services**

The official Notre Dame athletics web site contains schedules, rosters, updated statistics and historical information from previous seasons. High-resolution color headshots and action photos of Notre Dame players, coaches and staff are available upon request.

Official Notre Dame athletics web site:

• http://www.UND.com

#### **In-Season Interview Policy**

All requests for Notre Dame player, coach or staff interviews must be made through Chris Masters and 24 hours' notice is appreciated. Please be aware that student-athletes' academic obligations always take precedence before any interview requests.

Media members also may speak to Irish team personnel before or after practice sessions. While most practices are open to the media, some may be closed at the coaching staff's discretion - contact Chris Masters for the latest practice schedule and availability.

On game days, no interviews will be granted with any Notre Dame player or coach prior to competition.

#### **Credentials / Parking**

Season credentials will be issued to all media covering the Irish on a regular basis. Please note - any Notre Dame men's basketball season credentials also offer access to all Irish women's basketball games.

For single-game credentials, contact Chris Masters no less than 24 hours before tipoff. Credential requests must be submitted via fax on official letterhead. Passes are left at the media will call entrance (Gate 1) of the Joyce Center.

Parking is free for all Irish women's basketball games.

Credentials remain the property of the University of Notre Dame and may be revoked at any time.

#### **Game Notes**

Notre Dame's game notes package is completed and made available on-line through the official Irish athletics web site during the season, usually at least one day prior to tipoff. Notre Dame's game notes are in Adobe PDF format and will be distributed via electronic means only (e-mail or web). Fax distribution is by request only.

Please contact Chris Masters if you wish to be added to the e-mail distribution list for Notre Dame's regular women's basketball release.

#### **Gameday Services**

Gameday packages containing game notes, flipcards and other information will be available on press row prior to all home contests. A pre-game meal also is served in the arena level media room (exit court via Gate 8 ramp behind visitors' bench, make first right, enter first door on right) beginning 75 minutes before tipoff.

A bank of statistics monitors is located on press row for the media's convenience. Final statistics books include an official NCAA box score and play-by-play. Telephone, copier and fax services are available on a first-come, firstserved basis. The Jovce Center also offers wireless Internet capability- check with Chris Masters for access.

#### **Post-Game Press Conferences**

Following each Notre Dame home game, Irish head coach Muffet McGraw and selected players, followed by the visiting head coach and selected players, will be available to speak with the media. Post-game press conferences are held in the Joyce Center auditorium, located near Gate 1 on the first floor of the arena (exit floor via Gate 1 ramp to right of press row, go straight and turn right at WBB office).

Media members should submit player requests for post-game interviews to Chris Masters at the final media timeout of the second half.



Connecticut

Louisiana Tech

Old Dominion

NOTRE DAME

Texas Tech

UC Santa Barbara

through games of Nov. 25

Tennessee

Duke

Purdue

Around

Ħe

BEG

EAST



#### 2007-08 Standings

|                          | BIG I | EAST | Overall |   |
|--------------------------|-------|------|---------|---|
|                          | W     | L    | W       | L |
| (2/2) Connecticut        | 0     | 0    | 5       | 0 |
| (17/23) DePaul           | 0     | 0    | 4       | 0 |
| (15/17) West Virginia    | 0     | 0    | 5       | 1 |
| ♦(22/24) NOTRE DAME      | 0     | 0    | 4       | 1 |
| Villanova                | 0     | 0    | 4       | 1 |
| Cincinnati               | 0     | 0    | 3       | 1 |
| Georgetown               | 0     | 0    | 3       | 1 |
| Pittsburgh               | 0     | 0    | 3       | 1 |
| (5/7) Rutgers            | 0     | 0    | 3       | 1 |
| St. John's               | 0     | 0    | 3       | 1 |
| Providence               | 0     | 0    | 4       | 2 |
| Seton Hall               | 0     | 0    | 4       | 2 |
| Syracuse                 | 0     | 0    | 2       | 1 |
| Louisville               | 0     | 0    | 3       | 2 |
| South Florida            | 0     | 0    | 3       | 2 |
| Marquette                | 0     | 0    | 2       | 2 |
| Through games of Nov. 25 |       |      |         |   |

Through games of Nov. 25

(n) Rankings in Associated Press/ESPN-USA Today polls

#### **Player of the Week**

| Nov. 19 | Krystal Ellis, Marquette |
|---------|--------------------------|
| Nov. 26 | Laura Kurz, Villanova    |

#### Freshman of the Week

| Nov. 19 | Maya Moore, Connecticut |
|---------|-------------------------|
| Nov. 26 | Maya Moore, Connecticut |

#### **Upcoming BIG EAST Games**

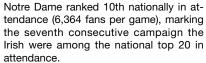
| 4:00p |
|-------|
| 8:00p |
|       |
| 7:00p |
| 7:00p |
|       |
| 7:00p |
| 7:30p |
|       |
| 5:15p |
| 7:00p |
| 7:00p |
| 7:00p |
| 8:00p |
|       |

| i riday, November 50                      |       |
|---|-------|
| Pittsburgh vs. Harvard                    | 1:00p |
| (Marchall Tournament - Huntington, W.Va.) |       |

Eriday Navambar 20

| 1 | turday, December 1                        |              |
|---|---|--------------|
|   | Pittsburgh vs. Marshall/Jackson State     |              |
|   | (Marshall Tournament - Huntington, W.Va.) | 11:00a/1:00p |
|   | Cincinnati at Xavier                      | 1:00p        |
|   | Syracuse vs. Eastern Kentucky             |              |
|   | (ULM Warhawk Classic - Monroe, La.)       | 1:00p        |
|   | Pennsylvania at Villanova                 | 1:00p        |
|   | West Virginia vs. St. Bonaventure         |              |
|   | (FAU Holiday Classic - Boca Raton, Fla.)  | 1:00p        |
|   | Boston University at St. John's           | 2:00p        |
|   | Providence at Rhode Island                | 3:30p        |
|   | Marquette at Wisconsin-Green Bay          | 4:00p        |
|   | Saint Peter's at South Florida            | 4:30p        |
|   |   |              |

All times Eastern and subject to change



- The Irish have become a regular fixture in the WNBA Draft in recent years, as six Notre Dame players have been selected in the past seven seasons. Megan Duffy was the most recent Irish player to be chosen, going to the Minnesota Lynx in the third round (31st overall pick) of the 2006 WNBA Draft. Duffy and Ruth Riley (San Antonio) both have been active in the league during the 2007 season, with Riley making her sixth playoff appearance (on her third different team) in a solid seven-year pro career. All told, seven Notre Dame alums have competed in WNBA regular-season play, with three of them combining to win four league championships - Riley won a pair of crowns with the Detroit Shock (2003 Finals MVP, 2006), Coquese Washington toiled for the 2000 Houston Comets, while Jacqueline Batteast was Riley's teammate on the '06 title-winning squad in Detroit.
- Notre Dame has been an elite program in the classroom as well. For the second year in a row, the Irish posted a perfect 100-percent Graduation Success Rate (GSR), according to figures released by the NCAA in October 2007. Notre Dame was one of 23 Division I-A programs to achieve this distinction, and one of only two BIG EAST schools (Syracuse was the other). Furthermore, since Muffet McGraw became the Irish head coach in 1987, every Notre Dame women's basketball player that has completed her athletic and academic eligibility at the University has graduated (a perfect 53-for-53 success rate).

### **A Quick Look At Canisius**

The past three seasons have seen some of the most impressive growth in the Canisius women's basketball program since the Golden Griffins elevated to NCAA Division I status in 1986-87. With three consecutive winning seasons, including a Metro Atlantic Athletic Conference (MAAC) title and NCAA Tournament berth in 2004-05, the bar has been set for all future teams at the Buffalo-based school.

Canisius is off to a 3-1 start this season, coming back from an opening-night loss at nationally-ranked West Virginia (76-49), with three consecutive victories over Colgate, Binghamton and Buffalo. The latter contest (a 70-62 CC win) was the first of a five-game road trip for the Golden Griffins, who will visit Wright State this weekend before opening MAAC play at Rider and Loyola (Md.) next week.

Canisius has made its living at the three-point line and this season appears to be no exception. The Golden Griffins have made at least one three-point field goal in 394 consecutive games (dating back to Jan. 1994), owning the longest active three-point streak in the nation and only 14 games shy of Cleveland State's record of 408 games that ended in February 2007.

Junior guard Amanda Cavo has been the top

player for Canisius this season, averaging 14.8 points per game with a .364 field goal percentage (including a team-high 12 three-pointers). The 2006 MAAC Rookie of the Year, Cavo tossed in a game-high 16 points (5-of-8 3FG) in last Saturday's win at Buffalo.

Sophomore guard Brittane Russell is second on the team in scoring (12.3 ppg.) while setting the pace for the Golden Griffins with 4.5 assists and a staggering 5.75 steals per game. Russell had nine steals in the win over Colgate, before chalking up 15 points and seven steals against Buffalo.

Head coach Terry Zeh is in his fourth season at Canisius, sporting a 58-36 (.617) record with the Golden Griffins. Tuesday will be his first-ever matchup with Notre Dame as a head coach, although he did see the Irish men's basketball team three times while an assistant coach at Canisius from 1997-2004 (ND won all three games in that time, two of which were played at the Joyce Center).

#### **The Notre Dame-Canisius Series**

Notre Dame will be facing Canisius for the first time in women's basketball on Tuesday night.

## **Other Notre Dame-Canisius Series Tidbits**

- Canisius is the second of three first-time opponents on Notre Dame's schedule this year. Back on Nov. 13, the Irish defeated Western Kentucky, 78-59 in the first-ever matchup between those two programs.
- Canisius will be the 175th different opponent in the 31-year history of Irish women's basketball. Notre Dame is scheduled to take on

a third first-time opponent on Dec. 29, when Saint Francis (Pa.) comes to the Joyce Center.

Notre Dame is 35-5 (.875) against firsttime opponents since joining the BIG EAST Conference in 1995-96, including an active 14game home win NCAA Tournament games in italics streak against

#### ND vs. First-Time Opponents Since '00-01

| 11/27/00     | Fordham*      | W, 89-44 |
|--------------|---------------|----------|
| 12/31/00     | Rice*         | W, 80-40 |
| 1/3/01       | Va. Tech      | W, 75-64 |
| 3/17/01      | Alcorn St.*   | W, 98-49 |
| 3/24/01      | Utah          | W, 69-54 |
| 11/21/01     | Colorado St.  | L, 66-72 |
| 11/26/01     | Army*         | W, 89-57 |
| 3/15/02      | New Mexico    | W, 58-44 |
| 3/25/03      | Kansas St.    | W, 59-53 |
| 11/14/03     | Auburn        | W, 77-64 |
| 3/23/04      | Middle Tenn.* | W, 59-46 |
| 12/17/05     | Arkansas St.  | W, 77-54 |
| 12/16/06     | IUPUI*        | W, 75-65 |
| 12/28/06     | Prairie View* | W, 94-55 |
| 3/18/07      | California    | W, 62-59 |
| 11/13/07     | W. Kentucky*  | W, 78-59 |
| * = home gai | me            |          |

new opposition. In addition, the Irish are 15-1 (.938) vs. new teams since the start of the 2000-01 season (8-0 at home) with a current 10-game overall winning streak.

Notre Dame is 40-3 (.929) all-time against New York schools, including a 21-0 record at home. Canisius is one of three Empire State institutions on this year's Irish

| ND vs. State of N.Y. |         |         |  |
|----------------------|---------|---------|--|
|                      | Overall | Home    |  |
| Army                 | 1-0     | 1-0     |  |
| <b>♦</b> Canisiu     | s 0-0   | 0-0     |  |
| Fordhan              | า 1-0   | 1-0     |  |
| Iona                 | 2-0     | 1-0     |  |
| St. John's           | 16-1    | 8-0     |  |
| Syracuse             | 20-2    | 10-0    |  |
| TOTAL                | 40-3    | 21-0    |  |
|                      | (.930)  | (1.000) |  |





schedule, with trips to Syracuse (Feb. 16) and St. John's (March 3) still to come.

- While Tuesday will be their first meeting in the sport of women's basketball, Notre Dame and Canisius have met often in men's basketball, with the Irish owning a 19-4 series lead on the Golden Griffins, including a 7-0 record at home. The most recent matchup between the schools occurred on Dec. 22, 2002, when Notre Dame downed Canisius. 93-75 at the Joyce Center behind 25 points from Matt Carroll (now with the NBA's Charlotte Bobcats) and a career-high 23 points from Dan Miller.
- Other sports in which the Irish have played head-to-head against Canisius include: men's ice hockey (ND swept six games from 1987-88 to 1990-91); men's lacrosse (ND swept four games from 1990-94); women's lacrosse (ND won both series matchups, played in each of the past two seasons); softball (ND won lone meeting, 15-0 at 1998 NFCA Leadoff Classic in Columbus, Ga.); and men's swimming & diving (ND won only matchup, 172-53 on Jan. 28, 2005 in Cleveland, Ohio).
- Canisius senior forward Marie Warner (sitting out this year after transferring from Utah) is the only Golden Griffins player who has faced Notre Dame before. While at Utah in 2005-06, she played five minutes and took one shot in a 68-55 loss to the Irish in the Duel in the Desert (Gray Division) championship game in Las Vegas.

#### **Notre Dame vs.**

#### The Metro Atlantic Athletic Conference

The Irish are 5-0 all-time against current Metro Atlantic Athletic Conference (MAAC) teams, although this will be just the second time Notre

Dame has matched up against a school from that league since 1992.

Canisius is the third MAAC team ever to play at the Joyce Center, but the second in three seasons. On Nov. 29, 2005, the Irish downed Iona, 74-55, in what was head coach Muffet McGraw's 700th game at Notre Dame (although she

| ND v              | ND vs. MAAC  |         |  |  |
|-------------------|--------------|---------|--|--|
|                   | Overall Home |         |  |  |
| <b>♦</b> Canisius | 0-0          | 0-0     |  |  |
| Fairfield         | 1-0          | 0-0     |  |  |
| Iona              | 2-0          | 1-0     |  |  |
| Loyola            | 2-0          | 1-0     |  |  |
| Manhattan         | 0-0          | 0-0     |  |  |
| Marist            | 0-0          | 0-0     |  |  |
| Niagara           | 0-0          | 0-0     |  |  |
| Rider             | 0-0          | 0-0     |  |  |
| St. Peter's       | 0-0          | 0-0     |  |  |
| Siena             | 0-0          | 0-0     |  |  |
| TOTAL             | 5-0          | 2-0     |  |  |
| (                 | 1.000        | (1.000) |  |  |

missed that contest due to illness).

The only other MAAC team to visit South Bend was Loyola (Md.), which dropped an 84-49 decision to the Irish on Dec. 21, 1991. Notre Dame is 2-0 all-time against both the Greyhounds and Iona, as well as 1-0 against Fairfield. Curiously, of the five previous Irish encounters with the MAAC, only the first Iona contest (Dec. 19, 1980 - a 69-65 Irish win in Philadelphia) took place prior to the arrival of head coach Muffet McGraw in 1987.

#### A November To Remember

Notre Dame's success during the past 13 years has been aided by its ability to get off to a good start. To wit - the Irish are 49-11 (.817) in No-

## **Notre Dame In the Polls**

| Associated Pres     | s Poll |      |       |          |
|---------------------|--------|------|-------|----------|
|                     |        |      | Weeks | Ranked   |
| Week                | Points | Rank | 07-08 | All Time |
| Preseason           | 131    | 24   | 1     | 140      |
| Nov. 12, 2007       | 112    | 23   | 2     | 141      |
| Nov. 19, 2007       | 119    | 23   | 3     | 142      |
| Nov. 26, 2007       | 231    | 22   | 4     | 143      |
| <b>SEASON HIGHS</b> | 231    | 22   |       |          |

#### ESPN/USA Today Coaches' Poll

|                     |        |      | Week: | <u>s Ranked</u> |
|---------------------|--------|------|-------|-----------------|
| Week                | Points | Rank | 07-08 | All Time        |
| Preseason           | 57     | _    | _     | 131             |
| Nov. 13, 2007       | 41     | 25   | 1     | 132             |
| Nov. 20, 2007       | 83     | 24   | 2     | 133             |
| <b>SEASON HIGHS</b> | 83     | 24   |       |                 |

vember games since they joined the BIG EAST Conference in time for the 1995-96 season. In addition, Notre Dame has won 31 of its last 39 games during the year's penultimate month.

#### **Thirty Deeds**

Three of Notre Dame's four wins this season have come by at least 30 points, while the Irish held a 32-point lead midway through the second half of the fourth victory (a 78-59 conquest of Western Kentucky on Nov. 13). This marks the first time in school history that Notre Dame has fashioned three 30-point wins in its first five games.

It's also the first time since the 2003-04 season that the Irish have logged at least three 30-point wins in a single season. And, the back-to-back 30-point wins over Central Michigan (94-41) and Boston College (88-58) are the first for Notre Dame since March 17 & 19, 2001, when it defeated Alcorn State (98-49) and Michigan (88-54) at the Joyce Center in the first two rounds of the NCAA Tournament.

That 2000-01 Irish squad — which went on to win the program's first national championship - holds the school record with 10 30-point victories.

## **Put A Tiger In Your Tank**

Less than two seasons after posting the program's lowest scoring output (64.5 ppg) since 1980-81, Notre Dame has reversed that trend in a big way.

The Irish currently lead the BIG EAST Conference in scoring at 83.4 points per game, having tallied at least 78 points in each of their four wins.

| ND Scoring<br>1st 5 Game  |         |
|---------------------------|---------|
| 85.8 ppg                  |         |
| <b>♦83.4 ppg</b> 82.6 ppg | 2007-08 |
| 82.0 ppg                  | 1989-90 |
| 79.4 ppg                  |         |

What's more, Notre Dame also has the secondhighest scoring average after five games in program history, topped only by the 1998-99 squad (85.8 ppg.), which went on to post a single-season school record with an 81.0-ppg. scoring average.

Notre Dame also ranks second in the conference in scoring margin, outpointing its opposition by 26.8 points per night.

#### **Spreading The Wealth**

One of the hallmarks of Notre Dame's squad this season is its balance and depth. That's been particularly evident through the first seven

# **National Polls Associated Press Poll**

| • N         | ovember 26, 2007: Pol | l #4     |       |       |        |
|-------------|-----------------------|----------|-------|-------|--------|
|             | Team                  |          | Rec   | Pts   | LW     |
| 1_          | ◆Tennessee (50)       |          | 4-0   | 1,250 | 1      |
|             | <b>♦</b> Connecticut  |          | 5-0   | 1,194 | 2      |
| 2<br>3<br>4 | ◆Maryland             |          | 8-0   | 1,155 | 3      |
| 4           | North Carolina        |          | 7-0   | 1,043 | 5      |
| 5           | ♦Rutgers              |          | 3-1   | 1,040 | 7      |
| 6           | Stanford              |          | 5-1   | 1,008 | 4      |
| 7           | Georgia               |          | 6-0   | 926   | 8      |
| 8           | LSU                   |          | 4-2   | 910   | 6      |
| 9           | Oklahoma              |          | 2-2   | 812   | 10     |
| 10          | Baylor                |          | 5-0   | 791   | 13     |
| 11          | Duke                  |          | 5-1   | 785   | 9      |
| 12          | California            |          | 4-1   | 596   | 12     |
| 13          | Texas A&M             |          | 4-1   | 579   | 11     |
| 14          | Arizona State         |          | 3-2   | 509   | 14     |
| 15          | ♦West Virginia        |          | 5-1   | 494   | 16     |
| 16          | George Washington     |          | 5-1   | 467   | 17     |
| 17          | <b>♦</b> DePaul       |          | 4-0   | 445   | 18     |
| 18          | Auburn                |          | 6-0   | 404   | 24     |
| 19          | Ohio State            |          | 5-1   | 377   | 15     |
| 20          | Michigan State        |          | 4-1   | 333   | 19     |
| 21          | Florida State         |          | 5-1   | 247   | 20     |
| 22          | NOTRE DAME            |          | 4-1   | 231   | 23     |
| 23          | Vanderbilt            |          | 4-1   | 173   | 25     |
| 24          | Texas                 |          | 4-2   | 89    | 21     |
| 25          | Wyoming               |          | 4-0   | 72    | _      |
| Oth         | ners Receiving Votes: | Oklahoma | State | 57,   | Pitts- |

burgh 41, Texas Tech 28, Georgia Tech 25, Marist 23, North Carolina State 23. ◆Purdue 19. Minnesota 19. Virginia 17, Old Dominion 12, Wake Forest 9, ◆Louisville 7, UCLA 7, Hartford 5, Illinois State 5, ◆Marquette 4, New Mexico 4, Penn State 4, Illinois 3, South Dakota State 3, Arkansas 2, Iowa State 1, Southern California 1, Utah Vallev State 1.

#### ESPN/USA Today Coaches' Poll

| • N | ovember 20, 2007: Poll #3     |                |         |          |
|-----|-------------------------------|----------------|---------|----------|
|     | Team                          | Rec            | Pts     | LW       |
| 1_  | ◆Tennessee (30)               | 3-0            | 774     | 1        |
| 2   | ◆Connecticut (1)              | 2-0            | 730     | 2        |
| 3   | <b>♦</b> Maryland             | 5-0            | 710     | 3        |
| 4   | Stanford                      | 3-0            | 652     | 5        |
| 5   | LSU                           | 3-1            | 640     | 4        |
| 6   | North Carolina                | 6-0            | 628     | 6        |
| 7   | ♦Rutgers                      | 2-1            | 584     | 7        |
| 8   | Duke                          | 3-0            | 529     | 9        |
| 9   | Georgia                       | 4-0            | 522     | 10       |
| 10  | Texas A&M                     | 2-0            | 483     | 11       |
| 11  | Oklahoma                      | 0-2            | 478     | 8        |
| 12  | Baylor                        | 4-0            | 422     | 13       |
| 13  | Arizona State                 | 2-1            | 383     | 14       |
| 14  | California                    | 3-0            | 368     | 15       |
| 15  | George Washington             | 3-1            | 328     | 12       |
| 16  | Ohio State                    | 4-0            | 326     | 16       |
| 17  | ♦West Virginia                | 3-0            | 243     | 20       |
| 18  | Michigan State                | 2-1            | 182     | 18       |
| 19  | Vanderbilt                    | 2-1            | 137     | 17       |
| 20  | <b>♦</b> Purdue               | 2-0            | 128     | 23       |
| 21  | Florida State                 | 4-1            | 124     | 19       |
| 22  | Texas                         | 2-1            | 109     | 22       |
| 23  | <b>♦</b> DePaul               | 3-0            | 104     | _        |
| 24  | NOTRE DAME                    | 2-1            | 83      | 25       |
| 25  | Auburn                        | 3-0            | 52      | _        |
| Oth | pers Receiving Votes: Wyoming | 1 18 <b>△M</b> | arauott | <u> </u> |

Others Receiving Votes: Wyoming 48, ◆Marquette 45, North Carolina State 42, Minnesota 29, Georgia Tech 25, ◆Louisville 20, Iowa State 20, Oklahoma State 18, ◆Pittsburgh 14, Gonzaga 13, Nebraska 13, Penn State 11, Middle Tennessee 8, Utah 8, Xavier 7, ◆Bowling Green 6. New Mexico 6. Marist 5. UCLA 4. Wisconsin 4. ◆Western Kentucky 3, Hartford 2, Southern California 2, BYU 1, Old Dominion 1, Tulane 1.

First-place votes shown in parentheses LW = last week

◆ = 2007-08 Notre Dame opponent



**Canisius Series** 





#### First Meeting

## THE TALE OF THE TAPE

|                           | ND      | CC      |
|---------------------------|---------|---------|
| Overall/conference record | 4-1/0-0 | 3-1/0-0 |
| AP/ESPN-USA Today rank*   | 22/24   | _       |
| SCORING                   |         |         |
| Points scored per game    | 83.4    | 65.5    |
| Points allowed per game   | 56.6    | 56.8    |
| Field goal percentage     | .472    | .431    |
| Three-point percentage    | .262    | .333    |
| Free throw percentage     | .659    | .582    |
| REBOUNDING                |         |         |
| Rebounds per game         | 42.6    | 40.0    |
| Opponent rebs. per game   | 39.4    | 42.2    |
| Rebounding margin         | +3.2    | (-2.2)  |
| OTHER                     |         |         |
| Assists per game          | 17.0    | 13.8    |
| Turnovers per game        | 11.6    | 20.3    |
| Assist/turnover ratio     | 1.47    | 0.68    |
| Blocked shots per game    | 5.0     | 2.8     |
| Steals per game           | 12.0    | 10.0    |
| . 5                       |         |         |

<sup>\* =</sup> AP rank from Nov. 26; ESPN/USA Today rank from Nov. 20



games of the season (counting the exhibitions), with six different players from all five floor positions and all four classes leading the team in scoring.

Sophomore center Erica Williamson set the pace in the exhibition opener vs. Southern Indiana, before senior point guard Tulyah Gaines shouldered the scoring load in the second exhibition vs. Hillsdale. Junior 3-guard Lindsay Schrader claimed top scoring honors in the season opener against Miami (Ohio), while sophomore shooting guard Ashley Barlow was the leading scorer in the win over Western Kentucky. Senior shooting guard Charel Allen took her turn at the front of the Irish scoring train with 16 points at No. 3 Maryland before freshman power forward Becca Bruszewski dropped in a game-high 13 points at Central Michigan. Schrader became the first repeat team scoring leader with her 16 points against Boston College this past Saturday.

This trend also extends to the rebounding column, where five different Notre Dame players have led the club in rebounding thus far — senior center Melissa D'Amico (USI), freshman forward Devereaux Peters (Hillsdale/WKU), Williamson (Miami-Ohio), Schrader (Maryland/Boston College) and Barlow (Central Michigan).

#### **Double Trouble**

Another example of Notre Dame's balance this season is seen in its point distribution. No fewer than nine of the 11 Irish players on this year's roster have scored in double figures at least once this season, with only sophomore center Erica Williamson and senior guard Amanda Tsipis yet to crack the 10-point mark.

#### **Protecting The Pill**

Notre Dame has gotten off to a strong start this season, thanks in large part to its ability to take care of the basketball. The Irish are averaging just 11.6 turnovers per game and have yet to commit more than 15 giveaways this year. On the flip side, Notre Dame is forcing 23.8 turnovers per night, resulting in a BIG EAST Conference-best +12.2 turnover margin (a full +5.2 better than secondplace Connecticut).

The Irish took ball protection to a new level in their loss at No. 3 Maryland on Nov. 16. Notre Dame set a school record with only three turnovers against the Terrapins, with two of those giveaways coming on offensive fouls. The previous school record for fewest turnovers was six, set on Feb. 12, 2006 at DePaul.

With only three turnovers, it's probably comes as no surprise that Maryland did not register a steal against Notre Dame. However, what is surprising is that it was the first time in the 31-year history of the Irish program that an opponent did not record a steal against Notre Dame. Several opponents had only one steal vs. the Irish, with the most recent being Boston College on March 19, 2006 in the first round of the NCAA Tournament (played at West Lafayette, Ind.).

#### **Keeping It On The Plus Side**

Notre Dame has registered a positive assist-toturnover ratio in four of its five games this season, only finding the red in its Nov. 13 win over Western Kentucky (12 assists, 15 turnovers).

For the year, the Irish rank second in the BIG EAST with a 1.47 assist-to-turnover ratio, trailing only second-ranked Connecticut (1.64). Notre Dame also has assisted on exactly half of its 170 field goals this year, ranking fifth in the conference with 17.00 assists per game.

#### **Off And Running**

Notre Dame has wasted little time in jumping ahead of its opponents this season. In three of their four wins,

the Irish have opened up a double-digit lead less than seven minutes into the game, while a 20-0

**ND First-Half Scoring Runs** Miami (Ohio) 30-4 (20:00 to 9:30) 18-5 (20:00 to 12:59) W. Kentucky @ Maryland 10-0 (18:47 to 15:47) @ C. Michigan 20-0 (5:37 to 1:04) Boston College 18-4 (20:00 to 13:57)

run late in the first half at Central Michigan put that victory on ice as well.

Even in its Ione defeat at third-ranked Maryland, Notre Dame made a statement early with a 10-0 run in the first five minutes of action and led by as many as five points in the first half before the Terrapins rallied back for the win.

#### (Nearly) Crowded House

Fewer than 1,000 tickets remain for Notre Dame's Dec. 2 home game against Michigan at the Joyce Center. Should those remaining tickets get snapped up, it would mark the fourth sellout in program history and the first since Dec. 31, 2005, when a capacity crowd of 11,418 fans watched the Irish battle top-ranked Tennessee to the wire before falling, 62-51.

Even if not another ticket is sold for the Michigan game, it already will go down as the fourth-largest crowd in school history and the fourth audience of 10,000 fans in the Notre Dame women's basketball record books.

#### **Polling Station**

Notre Dame is ranked 22nd in this week's Associated Press Top 25 poll, climbing one spot from the previous survey.

Notre Dame now has been ranked in the

AP poll for 143 weeks during the program's history, with every one of those appearances coming in the Muffet McGraw era. McGraw now ranks 14th among all active NCAA Division I head coaches for weeks in the AP poll, and with this week's poll selection, she moves into sole possession of 25th place all-time in that category, breaking a tie with retired Colorado mentor Ceal Barry.

| ٠.   | Ougo. (o)                |         |
|------|--------------------------|---------|
| 13.  | Blair (TAMU)             | 175     |
| 14.  | ♦McGraw (ND)             | 143     |
| 15.  | Larry (ODU)              | 127     |
|      |                          |         |
| All- | -Time D-I Coac           | hes     |
| 1.   | Summitt (Tenn)           | 526     |
| 2.   | Landers (UGa)            | 418     |
| 3.   | Conradt (Texas)          | 395     |
| 23.  | Washington (KU)          | 176     |
| 24.  | Blair (TAMU)             | 175     |
| 25.  | ♦McGraw (ND)             | 143     |
| NOT  | E: totals through Nov. 2 | 26 poll |

AP Poll Appearances

**Active D-I Coaches** 

1. Summitt (Tenn) 526

418

360

Landers (UGa)

Stringer (RU)

The Irish also appeared in the ESPN/USA Today coaches poll for the second consecutive week on Nov. 20, checking in at No. 24 after debuting 25th in the previous poll. The newest edition of that poll will debut hours before Notre Dame tips off with Canisius Tuesday night.



## **No Easy Road**

Notre Dame has always played a difficult schedule, using it as a means of preparation for future tests in both the BIG EAST Conference and the postseason. However, this year's slate could be one of the more rugged ones in recent memory.

With the addition of third-ranked Maryland to the docket in the Preseason WNIT semifinals, the Irish now will face four of the top five teams (including the top three) in the latest Associated Press poll. Still to come this season are No. 1 Tennessee (Jan. 5 at the Joyce Center), No. 2 Connecticut (Jan. 27 at the Joyce Center) and No. 5 Rutgers (Feb. 19 in Piscataway, N.J.). The top three teams in the poll have combined to win three of the past four national championships, with Tennessee currently holding the hardware.

#### **Leave The Driving To Us**

The Nov. 20 game at Central Michigan was the first of only four road contests for the Irish prior to the end of the calendar year. Even more notable — all four road games will be played no further than 200 miles from the Notre Dame campus, either within the state of Indiana or in neighboring states (Michigan or Ohio).

## Allen Named To Preseason WNIT All-Tournament Team

Senior guard **Charel Allen** earned a spot on the Preseason WNIT All-Tournament Team after averaging 13.3 points and 5.7 rebounds in Notre Dame's three tournament games. Allen is the fourth Irish player in history to be named to the squad, joining **Katryna Gaither** (1996), **Megan Duffy** (2004) and '04 Most Valuable Player **Jacqueline Batteast**.

#### Guess Who's Back ... Back Again?

Junior guard **Lindsay Schrader** looked very sharp in her return to action on Nov. 9 vs. Miami (Ohio). In her first meaningful game in nearly 20 months, Schrader scored exactly one point for every month she was out, finishing with 20 points on 10-of-12 shooting, converting her first six shots before the game was eight minutes old. The Bartlett, Ill., native wound up playing just 17 minutes against the RedHawks, resulting in the first "point-a-minute" game of her career.

## **Game #5 Recap: Boston College**

Notre Dame knocked Boston College out of its game plan with a pressing defense, forcing the Eagles into 33 turnovers.

The No. 23/24 Fighting Irish (4-1) got 41 points off the turnovers en route to an 88-58 victory Saturday. The Irish opened a 10-point lead in less than five minutes and the Eagles never got any closer.

"Our goal is to force a lot of turnovers," Notre Dame coach **Muffet McGraw** said. "But to have 21 steals, that's really the amazing stat. I thought we set the tone early with our defense."

Five Irish players scored in double figures, led by junior guard **Lindsay Schrader** with 16 points, senior guard **Charel Allen** with 15 and sophomore guard **Ashley Barlow** and freshman

guard **Brittany Mallory** with 13 each. Freshman forward **Becca Bruszewski** added 10 points.

Boston College coach **Cathy Inglese** said the bigger problem was the poor guard play by her inexperienced backcourt than the Irish defense, saying they tried to dribble out of trouble rather than pass.

"I think for some reason our guards were tentative with the ball," she said. "There were holes there and they would try to get through them, then all of a sudden they would collapse and we'd turn the ball over."

**Stefanie Murphy** led the Eagles (2-2) with 18 points and **Carolyn Swords** added 11 points and nine rebounds.

Allen scored six points to help Notre Dame take a 14-4 lead as Boston College struggled against full-court pressure, turning the ball over four times in the first 5 minutes. The Irish went ahead 38-20 when Mallory hit a 3-pointer with 4:13 left in the second half and led 46-30 at the half

"It was great to see that we could really go deep into our bench tonight and have a lot of success," McGraw said.

The Eagles scored two quick baskets by Murphy and **Mickel Picco** to start the second half and cut Notre Dame's lead to 46-34. But the Irish defense quickly forced four turnovers, sparking a 9-0 run to regain control.

McGraw said she was pleased the Irish responded without needing a timeout.

"I thought that was an important part of the game because they were making their run. We handled it, then we made our own. That was pretty much the game," she said.

#### **Noting The Boston College Game**

- Notre Dame posts its largest win in the 16game series with Boston College, topping an 80-51 victory on Jan. 6, 1996.
- The Irish improve to 11-5 all-time against the Eagles, including an 8-0 record at the Joyce Center.
- Notre Dame has yet to trail in any of its four wins this season, three of which have come by 30+ points (and ND had a 32-point lead midway through the second half of its 78-59 win over Western Kentucky on Nov. 13).
- The Irish now are 19-1 (.950) at home against current ACC members in the Muffet Mc-Graw era (1987-present).
- Notre Dame had five double-figure scorers for the second consecutive game.
- The Irish forced a season-high 33 turnovers, their best effort since Feb. 25, 2004, when they caused 37 turnovers in a 93-58 home win over #21/19 Miami (Fla.).
- Notre Dame had a season-high 21 steals, the most thefts for the Irish in a game since Dec. 13, 1997, when they had 22 steals in a 73-50 win over South Florida at the Joyce Center (school record is 29, set twice and most recently on Jan. 31, 1992 at Saint Louis).
- Notre Dame has not committed more than 15 turnovers in a game this season and has had a positive assist-to-turnover ratio in four of five games (only blemish was Nov. 13 vs. WKLI)
- Since Maryland made 12-of-20 three-point-

| 5 |                 |
|---|-----------------|
| 5 | Day of the Week |
| 1 | Sunday          |
| 5 | Monday          |
| 0 | Tuesday         |
| Ţ | Wednesday       |
| Š | Thursday        |
|   | Friday          |
| ~ | Saturday        |
| • |                 |
|   | Time of Game    |
|   |                 |

| Troditooday                               |            |
|---|------------|
| Thursday                                  | 0-0        |
| Friday                                    | 1-1        |
| Saturday                                  | 1-0        |
| <u> </u>                                  |            |
| Time of Game                              |            |
| Day games (before 6 p.m local time)       | 1-0        |
| Night games (6 p.m. or later local time)  | 1-0<br>3-1 |
|   |            |
| Location                                  |            |
| Home games                                | 3-0        |
| Road games                                | 1-1        |
| Neutral site games                        | 0-0        |
|   |            |
| Halftime score                            |            |
| Leading at the half                       | 4-0        |
| Tied at the half                          | 0-0        |
| Trailing at the half                      | 0-1        |
|   |            |
| Rebounding margin                         |            |
| Grab more rebounds than opponents         | 3-0        |
| Grab same number of rebounds as opponents | 0-0<br>1-1 |
| Grab fewer rebounds than opponents        | 1-1        |
|   |            |
| Field goal shooting                       |            |
| Higher pct. than opponent                 | 4-0        |
| Lower pct. than opponent                  | 0-1        |
| Shoot 45% or better                       | 3-0        |
| Shoot less than 45%                       | 1-1        |
| Hold opponent under 40%                   | 4-0        |
|   |            |
| Free throw margin                         |            |
| Make more free throws                     | 2-0        |
| Make same number of free throws           | 1-0        |
| Make fewer free throws                    | 1-1        |
|   |            |

| Turnovers                               |     |
|---|-----|
| Commit fewer turnovers                  | 4-1 |
| Commit same number of turnovers         | 0-0 |
| Commit more turnovers                   | 0-0 |
|   |     |
| Miscellaneous                           |     |
| Vs. Top 25 (AP or ESPN/USA Today polls) | 0-1 |
| On television                           | 0-0 |
| In white jerseys                        | 3-0 |
| In alternate white jerseys              | 0-0 |
| In blue jerseys                         | 1-1 |
| In green jerseys                        | 0-0 |
|   |     |
| Margin of Victory                       |     |
| 1-5 points                              | 0-0 |
| 6-10 points                             | 0-0 |
| 11-15 points                            | 0-0 |
| 16-20 points                            | 1-1 |
| 01                                      | 0.0 |

| 21+ points              | 3-0 |
|-------------------------|-----|
| In overtime games       | 0-0 |
| Conference Affiliation  |     |
| Atlantic Coast          | 1-1 |
| Atlantic 10             | 0-0 |
| BIG EAST                | 0-0 |
| Big Ten                 | 0-0 |
| Horizon League          | 0-0 |
| Metro Atlantic Athletic | 0-0 |
| Mid-American            | 2-0 |
| Northeast               | 0-0 |
| Southeastern            | 0-0 |
| Summit League           | 0-0 |
| Sun Belt                | 1-0 |
| Month                   |     |
| November                | 11  |

| MOULU    |     |
|----------|-----|
| November | 4-1 |
| December | 0-0 |
| January  | 0-0 |
| February | 0-0 |
| March    | 0-0 |
|          |     |





The BIG EAST Conference women's basketball coaches will hold five media teleconferences during the 2007-08 season. In a slight departure from last year, the teleconference schedule now features all 16 head coaches every other Thursday during conference play (including the final call which will occur prior to the BIG EAST Championship). Each head coach will be available for 5-8 minutes in a scheduled format. Media representatives wishing to participate in the teleconference should call (913) 981-5533 to enter the call. Notify the operator that you are part of the BIG EAST Women's Basketball Conference Call.

Teleconferences for this season will begin at 10 a.m. (ET) and will be held on: Jan. 10, Jan. 24, Feb. 7, Feb. 21 and March 6 (pre-championship).

Here is a complete listing of the times when each BIG EAST coach will be available (all times Eastern and subject to change):

10:00 a.m. - Quentin Hillsman, Syracuse 10:06 a.m. - Jose Fernandez, South Florida 10:12 a.m. - Muffet McGraw, Notre Dame

10:18 a.m. - Phil Seymore, Providence

10:24 a.m. - Jeff Walz, Louisville 10:30 a.m. - Harry Perretta, Villanova

10:30 a.m. - Harry Perretta, Villanova

10:36 a.m. - Phyllis Mangina, Seton Hall 10:42 a.m. - Agnus Berenato, Pittsburgh

10:48 a.m. - Geno Auriemma. Connecticut

10:54 a.m. - J. Kelley Hall, Cincinnati

11:00 a.m. - Terri Williams-Flournoy, Georgetown

11:06 a.m. - Doug Bruno, DePaul

11:12 a.m. - Mike Carey, West Virginia

11:18 a.m. - Kim Barnes Arico, St. John's

11:24 a.m. - Terri Mitchell, Marquette

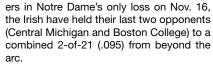
11:30 a.m. - C. Vivian Stringer, Rutgers

Once again this season, the coaches' teleconference will be available via the BIG EAST Conference web site. Users can listen to the question and answer session live or replayed in conjunction with CSTV Online — check the BIG EAST web site (www. bigeast.org) for details. A special replay number also is available 24 hours a day after the calls are completed. Dial (402) 222-9928 for the replay and enter the passcode 1461463.

**Top Joyce Center Crowds** 

| Rk.   | Date         | Opponent                   | Result     | Atten.  |
|-------|--------------|----------------------------|------------|---------|
| T1.   | 1/15/01      | #1 Connecticut             | W, 92-76   | 11,418* |
| T1.   | 2/24/01      | Georgetown                 | W, 65-53   | 11,418* |
| T1.   | 12/31/05     | #1 Tennessee               | L, 51-62   | 11,418* |
| 4.    | 2/10/02      | #16 Boston College         | W, 60-44   | 9,676   |
| 5.    | 3/19/01      | Michigan (NCAA)            | W, 88-54   | 9,597   |
| 6.    | 12/3/06      | Indiana                    | L, 51-54   | 9,494   |
| 7.    | 1/4/03       | #7 Purdue                  | L, 54-71   | 9,483   |
| 8.    | 1/26/02      | #16 Virginia Tech          | W, 64-57   | 8,878   |
| 9.    | 2/14/04      | Providence                 | W, 81-51   | 8,760   |
| 10.   | 1/13/04      | #4 Connecticut             | W, 66-51   | 8,574   |
| 11.   | 1/29/02      | Syracuse                   | W, 71-46   | 8,571   |
| 12.   | 3/17/01      | Alcorn St. (NCAA)          | W, 98-49   | 8,553   |
| 13.   | 1/20/03      | #3 Connecticut             | L, 53-72   | 8,265   |
| 14.   | 2/19/06      | #8 Connecticut             | L, 64-79   | 8,193   |
| 15.   | 1/12/92      | #2 Tennessee               | L, 82-85   | 8,134   |
| 16.   | 11/18/01     | Valparaiso                 | W, 42-35   | 7,960   |
| 17.   | 2/26/05      | West Virginia              | W, 82-57   | 7,935   |
| 18.   | 1/5/02       | Providence                 | W, 72-66   | 7,804   |
| 19.   | 2/26/02      | Villanova                  | L, 45-48   | 7,785   |
| 20.   | 2/19/02      | West Virginia              | W, 72-63   | 7,709   |
| * in: | dianton anno | aity around // rankings fr | om AD noll |         |

\* - indicates capacity crowd // rankings from AP pol. **Boldface** indicates game played this season



- Junior guard Lindsay Schrader became the first Irish player this season to lead the team in scoring more than once — Notre Dame had seen four different players lead it in scoring in its first four games.
- Senior guard Charel Allen moved into 19th place on the Irish all-time scoring list with 1,114 points, passing Danielle Green (1,106 from 1995-2000), who happened to be in attendance at Saturday's game.
- Allen also recorded a career-high eight assists, two more than her previous best that she set twice (most recently at Villanova on Feb. 13, 2007); in addition, Allen tied her career high with five steals, a mark she's set three times previously (most recently at Marquette on Jan. 23, 2007).
- Freshman guard Brittany Mallory scored a season-high 13 points, becoming the ninth different Notre Dame player to score in double digits this season.
- Longtime Notre Dame timekeeper Chuck Webber, who has been at the school for more than five decades working football, basketball and volleyball games (including nearly every one of the 381 Irish home women's basketball games since 1977), was presented with an honorary monogram by the Notre Dame Monogram Club at halftime of Saturday's game.

#### Irish Picked Fifth In BIG EAST Poll

Notre Dame was projected to finish fifth in the BIG EAST Conference this season, according to a preseason vote of the league's 16 head coaches that was announced Oct. 25 during BIG EAST Women's Basketball Media Day at the ESPNZone in New York City. The Irish collected 165 points, with Connecticut (15 first-place votes, 225 points), Rutgers (one first-place vote, 211 points), West Virginia (186 points) and Pittsburgh (169 points) joining Notre Dame in the top five.

Senior guard **Charel Allen** was one of 11 players selected to this year's Preseason All-BIG EAST Team. Allen averaged a team-high 17.0 points and 6.2 rebounds per game last season and ranked second in the BIG EAST with 19.3 points per game in league play. She went on to earn first-team all-BIG EAST and honorable mention All-America laurels. while helping the Irish go 20-12 and reach the second round of the NCAA Tournament.

#### **Half And Half**

During the past eight seasons, Notre Dame has been nearly unbeatable when it has the lead at halftime. The Irish are 128-12 (.914) since the start of the 2000-01 campaign when they go into the dressing room with the lead, including wins in 56 of their last 62 such contests. Notre Dame has opened this season with victories over Miami (Ohio), Western Kentucky, Central Michigan and Boston College after taking the lead to the locker room.

#### The Best Offense Is A Good Defense...

During the past 13 seasons, Notre Dame has discovered that a solid defensive effort can almost certainly guarantee a victory. In fact, since the beginning of the 1995-96 season (Notre Dame's first in the BIG EAST Conference), the Irish have an amazing 172-10 (.945) record when they hold their opponents to less than 60 points in a game. Notre Dame added to this trend in all four of its wins this season (Miami-Ohio, Western Kentucky, Central Michigan and Boston College).

## ...But Sometimes You Have To Score If You Want To Win

Not resting solely on its defensive laurels, Notre Dame also seemingly has found the magic mark when it comes to outscoring its opponents. During the past 13 seasons (1995-96 to present), the Irish are 103-3 (.972) when they score at least 80 points in a game. The only blemishes on that record are a pair of overtime losses to Texas A&M (88-84) and Michigan State (87-83) in 1995 and a 106-81 loss to Connecticut in 1998.

Notre Dame has topped the 80-point mark three times this season, winning all three contests (Miami-Ohio, Central Michigan and Boston College).

#### **Now That's A Home Court Advantage**

One of the hallmarks of Notre Dame's success has been its stellar play at home. In fact, the Irish have been virtually untouchable at home in recent years, winning 152 of their last 170 games (.894) at the 11,418-seat Joyce Center, including winning streaks of 51 and 25 games in that span. Notre Dame also has an 87-13 (.870) record in BIG EAST Conference play at the Joyce Center, sporting a 31-game league winning streak at home before it ended with a 48-45 loss to Villanova in the '02 home finale.

The Irish have been particularly strong when it comes to non-conference games at home, winning 67 of their last 72 non-BIG EAST contests (.931) at the Joyce Center, dating back to the 1994-95 season. Four of the losses in that span came at the hands of Big Ten Conference opponents — Wisconsin in 1996 (81-69), Purdue in 2003 (71-54), Michigan State in 2004 (82-73, ot) and Indiana in 2006 (54-51) — with the fifth defeat coming to Tennessee in 2005 (62-51). The Purdue loss also snapped a 33-game non-conference home winning streak which began after the UW setback.

Since its inaugural season in 1977-78, Notre Dame has played all of its games at the Joyce Center, posting a 302-79 (.793) record at the venerable facility. Three times (1999-2000, 2000-01 and 2003-04), the Irish went a perfect 15-0 at home, setting a school record for home wins in a season. For the third time in four years, and the second consecutive season, Notre Dame will equal the most regular-season home games (16) in school history. However, in 2004-05, the Irish played host to all four rounds of the Preseason WNIT before its regular 12-game home slate began. Notre Dame also will play at least two Preseason



WNIT games at home this season, in addition to its previously-scheduled 14-game Joyce Center docket.

### **Notre Dame On The Small Screen**

Notre Dame will have a school-record 22 regular-season games televised during the upcoming 2007-08 season. Highlighting this year's television schedule are nine nationallytelevised Irish women's basketball contests. including one appearance on CBS (Jan. 5 vs. Tennessee), four games on the ESPN family of networks, and another four contests on CSTV.

In addition, Notre Dame has expanded its broadcast reach globally on the Internet. All Irish home games (11 regular-season, two exhibition) that have not been selected for commercial TV coverage will be televised live on the official Notre Dame athletics web site,

This year's TV slate continues a recent trend that has seen the Irish become a regular fixture on television. Since the start of its 2000-01 NCAA championship season (and including this year's broadcasts to date), Notre Dame now has played in 95 televised games, including 52 that were broadcast nationally.

#### Oh Captain, My Captain

Senior guards Charel Allen, Tulyah Gaines and Amanda Tsipis are team captains for the 2007-08 season. Gaines is in her second year as a captain for the Irish, while Allen and Tsipis are first-time captains. All three players received the captain's honor through a vote of their teammates prior to the season.

#### Joyce Center Arena Renovation On Tap

On Oct. 3, 2007, Notre Dame announced that construction on the Joyce Center arena addition and renovation will begin in September 2008. The University has selected the architects for the project, and they currently are in the process of completing final design plans.

The first phase of the project, to begin next September, involves construction of a new three-story structure at the south end of the arena. That structure will include a new twostory lobby, the Notre Dame ticket operations (approximately 4,500 square feet) and a varsity shop to sell apparel and souvenirs (approximately 3,000 square feet), in addition to a new club seating and hospitality area.

Replacement of the Joyce Center arena seating, including installation of chair-back seating throughout the arena, is expected to take place after the University's Commencement Exercises in May 2009. The project is scheduled for completion in January 2010. The arena is expected to re-open by mid-October 2009, in time for the start of the men's and women's basketball seasons and the end of the women's volleyball season.

The University announced last October that this \$26.3 million project had received a \$12.5 million leadership gift from Notre Dame alumnus and Trustee Philip J. Purcell III. A month later, another major gift of \$5 million from Notre Dame graduate Vincent J. Naimoli was announced.

The arena will be named Purcell Pavilion at the Joyce Center — and the new club/hospitality

area and two outdoor patios will be named for the Naimoli family.

#### **Irish Fans Crave A Big Mac Attack**

Notre Dame has introduced a new promotion this season, offering fans a coupon for a free Big Mac from South Bend-area McDonald's restaurants if the Irish score at least 88 points in a game. The coupons are issued at the Joyce Center gates as fans leave the arena following the game.

This season's burger watch already is at four, as the Irish have hit the 88-point mark in exhibition wins over Southern Indiana and Hillsdale, as well as regular-season victories over Miami (Ohio) and Boston College.

#### **Promotional Corner**

Here's a rundown of some upcoming promotions and giveaways at future Notre Dame women's basketball games this season. Tickets may be purchased in advance at the Irish athletics ticket office (second floor of the Joyce Center through Gate 1; 574-631-7356), on game day at the Gate 10 ticket windows of the Joyce Center, or via the Internet at Notre Dame's official athletics web site (UND.com). Please note - additional promotions and giveaways may be added at a later date, so consult the Notre Dame promotions web site (www.notredamepromotions.com) for the latest information:

- Nov. 27 vs. Canisius Elvis Night (Elvis will be taking photos with fans on concourse beginning 75 minutes before tipoff; don't miss a special halftiime performance from the "King of Rock and Roll") ... Golden Domer Night (\$3 tickets for all senior citizens) ... Irish women's basketball drinking glasses to first 1,000 fans, courtesy of Coca-Cola and Legends of Notre Dame restaurant ... post-game autograph session courtside with selected Notre Dame plavers.
- Dec. 2 vs. Michigan Take A Kid To The Game Day (\$3 tickets for all kids) ... Girl Scout Day ... Clancy's Kids Club Day (free admission to Kids Club members and up to three guests) ... Irish women's basketball sophomore/junior trading cards to first 1,000 fans, courtesy of WBND-TV ... postgame autograph session courtside with selected Notre Dame players.

#### **Next Game: Michigan**

Notre Dame wraps up its three-game homestand Sunday at 2 p.m. (ET) when it plays host to Michigan at the Joyce Center. The Irish and Wolverines will be facing off for the third consecutive season, with Notre Dame winning each of the past two years to take an 8-6 lead in the series.

Michigan (4-1) is coming off a thirdplace finish at the Vanderbilt Thanksgiving Tournament last weekend. After a 67-43 loss to Iowa State in their tourney opener, the Wolverines bounced back with an 80-43 win over Belmont in the consolation game. UM will travel to No. 13 Texas A&M Thursday night before venturing to South Bend.

Notre Dame head coach Muffet McGraw announced Nov. 14 that three of the country's top high school studentathletes have chosen to continue their academic and athletic careers with the Irish, each signing a National Letter of Intent to attend Notre Dame beginning in the fall of 2008. Natalie Novosel (last name pronounced KNOW-vuh-sell), a 5-11 guard from Lexington, Ky. (Lexington Catholic High School), Erica Solomon, a 6-2 power forward from Oak Park, Mich. (Detroit Country Day School) and Kellie Watson, a 6-2 small forward from Ionia, Mich. (Ionia High School) all committed to the Irish during the early signing period.

All three student-athletes are rated among the top 35 players in the country by various national recruiting services. The four major recruiting outlets all have ranked this year's Irish class among the top 25 in the nation (peaking at eighth by Dan Olsen Collegiate Girls Basketball Report) with an average ranking of 15th. As a result, Notre Dame now has fielded a Top 25 recruiting class for the 12th consecutive year, a streak only two other schools (Connecticut and Tennessee) can match.

A capsule look at the three newest additions to the Notre Dame women's basketball program follows:

## NATALIE NOVOSEL, 5-11, Guard

(Lexington, Ky./Lexington Catholic HS) Statistics/Records: 17.9 ppg., 8.5 rpg., 4.4 apg., 3.8 spg., .583 FG% (13th in state), .787 FT% (20th in state) last season at Lexington Catholic High School in Lexington, Ky. ... began playing on LCHS varsity as an eighth-grader  $\dots$  has led team to state titles in 2005 and 2006 ... team posted 36-1 record in 2004-05 and was ranked as high as sixth in USA Today Super 25 poll: team went 35-1 in 2005-06 and peaked at third in USA Today Super 25 poll ... team compiled 30-4 record last season before being upset in regional title game ... posted career single-game highs of 31 points, 15 rebounds, 11 steals and nine assists during her prep tenure ... averaged 12.4 points and 6.1 rebounds per game as a sophomore ... played for Tennessee Flight Silver AAU squad (formerly coached by Matt Insell) that won a pair of titles this past summer - prestigious End of the Trail tournament in Oregon City, Ore., (Novosel hit two free throws with six seconds left to seal semifinal win), and Midwest Showdown in Mason, Ohio.

Awards/Honors: Ranked 32nd in nation by All-Star Girls Report ... ranked 43rd in nation/four-star player (13th among guards) by Hoopgurlz.com ... ranked 47th in nation by Blue Star Basketball ... ranked 71st in nation (11th among off-guards) by Dan Olson Collegiate Girls Basketball Report ... two-time Street & Smith's preseason honorable mention All-American ... two-time all-state selection ... preseason candidate for 2008 Kentucky Miss Basketball.

## ERICA SOLOMON, 6-2, Power Forward

#### (Oak Park, Mich./Detroit Country Day)

Statistics/Records: 15.0 ppg., 12.0 rpg., 5.0 bpg. as a sophomore at Detroit Country Day School in Beverly Hills, Mich. ... limited much of last season while recovering from knee injury (torn ACL in February 2006) ... not often seen by recruiting services because Michigan had fall basketball season prior to 2007-08

Awards/Honors: Ranked 18th in nation (fifth among power forwards) by Dan Olson Collegiate Girls Basketball Report . ranked 52nd in nation by Blue Star Basketball ... ranked 68th in nation by All-Star Girls Report ... ranked 70th in nation/four-star player (seventh among posts) by Hoopgurlz.com two-time Street & Smith's preseason honorable mention All-America selection ... three-time all-state selection (first team in 2006) ... three-time all-county selection ... adidas Top Ten Camp Upperclass All-Star (2007) ... helped team to Class B state title as a freshman in 2004-05 ... team has been ranked nationally in *USA Today* Super 25 poll each of her three seasons to date ... preseason candidate for 2008 Michigan Miss Basketball ... played AAU ball with Motor City Suns, coached by Willie Riley.

## KELLIE WATSON, 6-2, Small Forward

#### (Ionia, Mich./Ionia HS)

Statistics/Records: 19.0 ppg., 8.0 rpg., 3.0 bpg., .486 FG% during three-year prep career at Ionia High School in Ionia, Mich. ... averaged 23.9 points, 8.5 rebounds and 3.0 blocks per game last season despite playing only 14 games due to shoulder surgery (since recovered completely) ... owns school record for career points (1,160 entering senior season) and points in a single game (41) ... led state of Michigan in three-point percentage as a freshman (.452) ... once scored 52 points in Michigan 11U AAU game ... not often seen by recruiting services because Michigan had fall basketball season prior to 2007-08 ... also a standout softball player who holds single-season school records for doubles (86) and triples (27).

Awards/Honors: Ranked 35th in nation (sixth among small forwards) by Dan Olson Collegiate Girls Basketball Report . 2006 Lansing State Journal Player of the Year ... 2006 Lansing State Journal Dream Team ... three-time all-state selection ... three-time all-city choice ... three-time all-conference honoree ... preseason candidate for 2008 Michigan Miss Basketball ... also lauded for her play on the softball diamond, as two-time all-state, three-time all-city and threetime all-conference pick.







## Notre Dame on the 2007-08 BIG EAST Conference and NCAA statistical leaderboards

|--|

|                                 |               | В       | IG EAST - All Games         |      | NCAA Division I |
|---------------------------------|---------------|---------|-----------------------------|------|-----------------|
| Category                        |               | Rank    | Leader                      | Rank | nk Leader       |
| Scoring (Top 30 BIG EAST /      | Top 50 NC     | CAA)    |                             |      |                 |
| Ashley Barlow                   | 12.8          | t-22    | 27.0, Angel McCoughtry, UL  |      |                 |
| Lindsay Schrader                | 12.8          | t-22    |                             |      |                 |
| Charel Allen                    | 12.2          | 30      |                             |      |                 |
| Assists (Top 15 BIG EAST /      | Top 30 NC     | AA)     |                             |      |                 |
| Tulyah Gaines                   | 3.60          | 12      | 9.20, Patrika Barlow, UL    |      |                 |
| Assist/Turnover Ratio (Top 1    | 5 BIG EAS     | T / Top | 30 NCAA)                    |      |                 |
| Tulyah Gaines                   | 3.00          | t-5     | 6.67, Tia Grant, VU         |      |                 |
| Charel Allen                    | 2.13          | 8       |                             |      |                 |
| Steals (Top 15 BIG EAST / T     | op 30 NCA     | νA)     |                             |      |                 |
| Charel Allen                    | 2.00          | t-11    | 4.40, Angel McCoughtry, UL  |      |                 |
| Blocked Shots (Top 15 BIG       | EAST / Top    | 30 N    | CAA)                        |      |                 |
| Devereaux Peters                | 2.60          | 4       | 3.50, Kia Vaughn, RU        |      |                 |
| Erica Williamson                | 1.00          | t-13    |                             |      |                 |
| Field Goal Percentage (Top      | 15 BIG EAS    | ST / To | p 30 NCAA)                  |      |                 |
| Ashley Barlow                   | .537          | t-14    | .676, Natasha Williams, DPU |      |                 |
| Free Throw Percentage (Top      | 15 BIG EA     | AST / T | op 30 NCAA)                 |      |                 |
| Ashley Barlow                   | .882          | 9       | 1.000, Tenishia Benson, UC  |      |                 |
| BIG EAST statistics through gan | nes of Nov. 2 | 25      |                             |      |                 |

**bold** = BIG EAST leader OR NCAA Top 20

**Team Statistics** 

| ream otatistics       |                | В    | IG EAST - All Games |      | NCAA Division I |  |
|-----------------------|----------------|------|---------------------|------|-----------------|--|
| Category              |                | Rank | Leader              | Rank | Leader          |  |
| Scoring Offense       | 83.4           | 1    | 83.4, Notre Dame    |      |                 |  |
| Scoring Defense       | 56.6           | 8    | 43.2, Connecticut   |      |                 |  |
| Scoring Margin        | +26.8          | 2    | +39.8, Connecticut  |      |                 |  |
| FT Percentage         | .659 (60-91)   | 8    | .818, Cincinnati    |      |                 |  |
| FG Percentage         | .472 (170-360) | 4    | .530, Connecticut   |      |                 |  |
| FG Pct. Defense       | .354 (103-291) | 7    | .285, Rutgers       |      |                 |  |
| 3-Point FG Pct.       | .262 (17-65)   | 15   | .390, West Virginia |      |                 |  |
| 3-Point FG Pct. Def.  | .280 (21-75)   | 8    | .181, Connecticut   |      |                 |  |
| 3-Point FG Made       | 3.40           | 15   | 11.00, Villanova    |      |                 |  |
| Rebounding            | 42.6           | 6    | 49.0, Syracuse      |      |                 |  |
| Opponent Rebounding   | 39.4           | 15   | 29.0, Louisville    |      |                 |  |
| Rebounding Margin     | +3.2           | 10   | +18.0, Cincinnati   |      |                 |  |
| Offensive Rebounds    | 17.80          | 4    | 22.33, Syracuse     |      |                 |  |
| Defensive Rebounds    | 24.80          | 10   | 31.25, Pittsburgh   |      |                 |  |
| Blocked Shots         | 5.00           | 3    | 5.75, Rutgers       |      |                 |  |
| Assists               | 17.00          | 5    | 24.00, Connecticut  |      |                 |  |
| Steals                | 12.00          | t-3  | 14.50, Marquette    |      |                 |  |
| Turnover Margin       | +12.20         | 1    | +12.20, Notre Dame  |      |                 |  |
| Turnover Average      | 11.60          |      | not kept            |      |                 |  |
| Assist/Turnover Ratio | 1.47           | 2    | 1.64, Connecticut   |      |                 |  |
| Personal Fouls        | 17.00          |      | not kept            |      |                 |  |

BIG EAST statistics through games of Nov. 25 NCAA statistics out of 326 Division I teams (first national report released Dec. 4)

NCAA statistics out of 326 Division I teams (first national report released Dec. 4)

**bold** = BIG EAST leader OR NCAA Top 20





## 2007-08 University of Notre Dame Women's Basketball Results

Overall Record: 4-1 (Home: 3-0, Away: 1-1, Neutral: 0-0); BIG EAST Conference Record: 0-0

|  | Notre | Dame | <b>Highs</b> |  |  | _ |
|--|-------|------|--------------|--|--|---|
|--|-------|------|--------------|--|--|---|

| Date ND NR Opp NR        | Opponent   | Time/Result | Streak | Record | BEC | Scorer        | Rebounder    | Assists      | Attendance |
|--------------------------|--|-------------|--------|--------|-----|---------------|--------------|--------------|------------|
| Nov. 9 24/rv             | (1) MIAMI (OHIO)                                     | W 98-50     | W1     | 1-0    |     | Schrader-20   | Williamson-9 | Lechlitner-6 | 6,034      |
| Nov. 13 23/25            | (1) WESTERN KENTUCKY                                 | W 78-59     | W2     | 2-0    |     | Barlow-18     | Peters-8     | Gaines-5     | 5,250      |
| Nov. 16 23/25 3/3        | (1) at Maryland                                      | L 59-75     | L1     | 2-1    |     | Allen-16      | Schrader-8   | three with 2 | 5,596      |
| Nov. 20 23/24            | at Central Michigan                                  | W 94-41     | W1     | 3-1    | Е   | Bruszewski-13 | Barlow-11    | two with 3   | 771        |
| Nov. 24 23/24            | BOSTON COLLEGE                                       | W 88-58     | W2     | 4-1    |     | Schrader-16   | Schrader-8   | Allen-8      | 5,960      |
| Nov. 27                  | CANISIUS   | 7 p.m. ET   |        |        |     |               |              |              |            |
| Dec. 2                   | MICHIGAN   | 2 p.m. ET   |        |        |     |               |              |              |            |
| Dec. 5                   | at Bowling Green                                     | 7 p.m. ET   |        |        |     |               |              |              |            |
| Dec. 8                   | at Purdue <sup>BTN</sup>                             | 4 p.m. ET   |        |        |     |               |              |              |            |
| Dec. 12                  | VALPARAISO   | 7 p.m. ET   |        |        |     |               |              |              |            |
| Dec. 21                  | at IUPUI   | 7 p.m. ET   |        |        |     |               |              |              |            |
| Dec. 29                  | SAINT FRANCIS (PA.)                                  | 2 p.m. ET   |        |        |     |               |              |              |            |
| Jan. 2                   | at Richmond  | 7 p.m. ET   |        |        |     |               |              |              |            |
| Jan. 5                   | TENNESSEECBS   | 2 p.m. ET   |        |        |     |               |              |              |            |
| Jan. 8                   | <ul> <li>at Louisville<sup>CSTV</sup></li> </ul>     | 7 p.m. ET   |        |        |     |               |              |              |            |
| Jan. 13                  | <ul> <li>at West Virginia<sup>ESPNU</sup></li> </ul> | Noon ET     |        |        |     |               |              |              |            |
| Jan. 16                  | <ul> <li>VILLANOVA</li> </ul>                        | 7 p.m. ET   |        |        |     |               |              |              |            |
| Jan. 19                  | <ul> <li>at Georgetown<sup>BETV</sup></li> </ul>     | 2 p.m. ET   |        |        |     |               |              |              |            |
| Jan. 22                  | <ul> <li>DePAUL<sup>CSTV</sup></li> </ul>            | 8 p.m. ET   |        |        |     |               |              |              |            |
| Jan. 27                  | <ul> <li>CONNECTICUT<sup>ESPN2</sup></li> </ul>      | 7 p.m. ET   |        |        |     |               |              |              |            |
| Jan. 30                  | <ul> <li>PROVIDENCE</li> </ul>                       | 7 p.m. ET   |        |        |     |               |              |              |            |
| Feb. 2                   | <ul> <li>at Cincinnati</li> </ul>                    | 3 p.m. ET   |        |        |     |               |              |              |            |
| Feb. 10                  | <ul> <li>PITTSBURGH<sup>ESPN2</sup></li> </ul>       | 2 p.m. ET   |        |        |     |               |              |              |            |
| Feb. 13                  | <ul> <li>MARQUETTE<sup>CSTV</sup></li> </ul>         | 7 p.m. ET   |        |        |     |               |              |              |            |
| Feb. 16                  | <ul> <li>at Syracuse</li> </ul>                      | 7 p.m. ET   |        |        |     |               |              |              |            |
| Feb. 19                  | <ul> <li>at Rutgers<sup>CSTV</sup></li> </ul>        | 8 p.m. ET   |        |        |     |               |              |              |            |
| Feb. 24                  | <ul> <li>at DePaul<sup>ESPNU</sup></li> </ul>        | 1 p.m. CT   |        |        |     |               |              |              |            |
| Feb. 27                  | <ul> <li>SOUTH FLORIDA</li> </ul>                    | 7 p.m. ET   |        |        |     |               |              |              |            |
| March 1                  | <ul> <li>SETON HALL</li> </ul>                       | 2 p.m. ET   |        |        |     |               |              |              |            |
| March 3                  | • at St. John's                                      | 7 p.m. ET   |        |        |     |               |              |              |            |
| BIG EAST Championship (H | artford, Conn Hartford C                             | vic Center) |        |        |     |               |              |              |            |
| March 8                  | BIG EAST First RoundBETV                             | TBA         |        |        |     |               |              |              |            |
| March 9                  | BIG EAST Quarterfinals ESPNU                         | TBA         |        |        |     |               |              |              |            |
| March 10                 | BIG EAST Semifinals ESPNU                            | 6/8 p.m. ET |        |        |     |               |              |              |            |
| March 11                 | BIG EAST Final ESPN2                                 | 7 p.m. ET   |        |        |     |               |              |              |            |
| I                        |  |             |        |        |     |               |              |              |            |

### NCAA Tournament — First & Second Rounds (Sites: Albuquerque, Baton Rouge, Bridgeport, College Park, Des Moines, Norfolk, Stanford and West Lafayette)

March 22-23 First Round<sup>ESPIN/ESPIN2</sup> TBA
March 24-25 Second Round<sup>ESPIN/ESPIN2</sup> TBA

### NCAA Tournament - Regionals (Sites: Greensboro, New Orleans, Oklahoma City and Spokane)

March 29-30 Regional Semifinals ESPN/ESPN2 TBA
March 31-April 1 Regional Finals ESPN/ESPN2 TBA

NCAA Women's Final Four — Tampa, Fla. (St. Pete Times Forum)

April 6 National Semifinals ESPN TBA

April 8 National Championship ESPN TBA

### • = indicates BIG EAST Conference game

(1) = Preseason WNIT (semifinalist)

(c) = indicates capacity crowd

NR = national ranking at tipoff (listed as Associated Press/ESPN-USA Today)

CBS = Game to be televised live on CBS

ESPN/ESPN2/ESPNU = Games to be televised live on ESPN, ESPN2 or ESPNU

CSTV = Games to be televised live on College Sports Television (CSTV)

BETV = Games to be televised live as part of BIG EAST regional package (check local listings)

BTN = Game to be televised live on Big Ten Network

Home games listed in ALL CAPS and played at Joyce Center (capacity 11,418)

| 2007-08 ATTENDANCE |        |       |                    |  |  |  |  |  |  |  |  |
|--------------------|--------|-------|--------------------|--|--|--|--|--|--|--|--|
|                    | Totals | Avg.  | High               |  |  |  |  |  |  |  |  |
| All Games:         | 23,611 | 4,722 | 6,034 (11/9 - MIA) |  |  |  |  |  |  |  |  |
| Home:              | 17,244 | 5,748 | 6,034 (11/9 - MIA) |  |  |  |  |  |  |  |  |
| Away:              | 6,367  | 3,184 | 5,596 (11/16 - MD) |  |  |  |  |  |  |  |  |
| Neutral:           | 0      | •     | ,                  |  |  |  |  |  |  |  |  |
|                    |        |       |                    |  |  |  |  |  |  |  |  |







# 2007-08 Notre Dame Women's Basketball Statistics — All Games Overall Record: 4-1 (Home: 3-0, Away: 1-1, Neutral: 0-0)

| Player              | GP-GS | MinAvg.  | FG-A    | Pct. | 3FG-A | Pct.  | FT-A  | Pct.  | OR | DR  | Tot. | Avg. | PF-DQ | Α  | Т   | В  | S  | Pts. | Avg. |
|---------------------|-------|----------|---------|------|-------|-------|-------|-------|----|-----|------|------|-------|----|-----|----|----|------|------|
| Schrader, Lindsay   | 5-5   | 125-25.0 | 29-56   | .518 | 1-1   | 1.000 | 5-15  | .333  | 9  | 19  | 28   | 5.6  | 7-0   | 6  | 7   | 0  | 8  | 64   | 12.8 |
| Barlow, Ashley      | 5-5   | 108-21.6 | 22-41   | .537 | 5-14  | .357  | 15-17 | .882  | 9  | 16  | 25   | 5.0  | 13-0  | 7  | 3   | 0  | 8  | 64   | 12.8 |
| Allen, Charel       | 5-5   | 136-27.2 | 26-61   | .426 | 1-11  | .091  | 8-12  | .667  | 8  | 17  | 25   | 5.0  | 7-0   | 17 | 8   | 1  | 10 | 61   | 12.2 |
| Lechlitner, Melissa | 5-0   | 115-23.0 | 15-33   | .455 | 3-11  | .273  | 7-8   | .875  | 3  | 5   | 8    | 1.6  | 5-0   | 13 | 11  | 0  | 7  | 40   | 8.0  |
| Gaines, Tulyah      | 5-5   | 127-25.4 | 16-35   | .457 | 1-4   | .250  | 3-7   | .429  | 1  | 7   | 8    | 1.6  | 7-0   | 18 | 6   | 0  | 5  | 36   | 7.2  |
| D'Amico, Melissa    | 5-1   | 60-12.0  | 12-16   | .750 | 0-0   | .000  | 9-11  | .818  | 7  | 8   | 15   | 3.0  | 4-0   | 3  | 3   | 4  | 3  | 33   | 6.6  |
| Mallory, Brittany   | 5-0   | 86-17.2  | 11-34   | .324 | 6-23  | .261  | 4-6   | .667  | 5  | 8   | 13   | 2.6  | 12-0  | 3  | 5   | 0  | 9  | 32   | 6.4  |
| Peters, Devereaux   | 5-0   | 103-20.6 | 14-34   | .412 | 0-0   | .000  | 2-2   | 1.000 | 13 | 18  | 31   | 6.2  | 12-0  | 7  | 8   | 13 | 8  | 30   | 6.0  |
| Bruszewski, Becca   | a 5-0 | 53-10.6  | 13-24   | .542 | 0-0   | .000  | 3-7   | .429  | 11 | 5   | 16   | 3.2  | 8-0   | 4  | 1   | 2  | 0  | 29   | 5.8  |
| Williamson, Erica   | 5-4   | 71-14.2  | 11-23   | .478 | 0-0   | .000  | 1-2   | .500  | 11 | 10  | 21   | 4.2  | 9-0   | 6  | 5   | 5  | 1  | 23   | 4.6  |
| Tsipis, Amanda      | 4-0   | 16-4.0   | 1-3     | .333 | 0-1   | .000  | 3-4   | .750  | 1  | 1   | 2    | 0.5  | 1-0   | 1  | 1   | 0  | 1  | 5    | 1.3  |
| Team                |       |          |         |      |       |       |       |       | 11 | 10  | 21   | 4.2  |       |    |     |    |    |      |      |
| Notre Dame          | 5     | 1000     | 170-360 | .472 | 17-65 | .262  | 60-91 | .659  | 89 | 124 | 213  | 42.6 | 85-0  | 85 | 58  | 25 | 60 | 417  | 83.4 |
| Opponents           | 5     | 1000     | 103-291 | .354 | 21-75 | .280  | 56-75 | .747  | 78 | 119 | 197  | 39.4 | 97-1  | 53 | 119 | 13 | 23 | 283  | 56.6 |

**Deadball Rebounds:** Notre Dame 13, Opponents 5

| Score by Periods | 1st | 2nd |   | Total |
|------------------|-----|-----|---|-------|
| Notre Dame       | 224 | 193 | _ | 417   |
| Opponents        | 133 | 150 | _ | 283   |

## 2007-08 Notre Dame Women's Basketball Statistics — Last 5 Games

**Overall Record: 4-1 (Home: 3-0, Away: 1-1, Neutral: 0-0)** 

| Player              | GP-GS | MinAvg.  | FG-A    | Pct. | 3FG-A | Pct.  | FT-A  | Pct.  | OR | DR  | Tot. | Avg. | PF-DQ | Α  | Т   | В  | s  | Pts. | Avg. |
|---------------------|-------|----------|---------|------|-------|-------|-------|-------|----|-----|------|------|-------|----|-----|----|----|------|------|
| Schrader, Lindsay   | 5-5   | 125-25.0 | 29-56   | .518 | 1-1   | 1.000 | 5-15  | .333  | 9  | 19  | 28   | 5.6  | 7-0   | 6  | 7   | 0  | 8  | 64   | 12.8 |
| Barlow, Ashley      | 5-5   | 108-21.6 | 22-41   | .537 | 5-14  | .357  | 15-17 | .882  | 9  | 16  | 25   | 5.0  | 13-0  | 7  | 3   | 0  | 8  | 64   | 12.8 |
| Allen, Charel       | 5-5   | 136-27.2 | 26-61   | .426 | 1-11  | .091  | 8-12  | .667  | 8  | 17  | 25   | 5.0  | 7-0   | 17 | 8   | 1  | 10 | 61   | 12.2 |
| Lechlitner, Melissa | 5-0   | 115-23.0 | 15-33   | .455 | 3-11  | .273  | 7-8   | .875  | 3  | 5   | 8    | 1.6  | 5-0   | 13 | 11  | 0  | 7  | 40   | 8.0  |
| Gaines, Tulyah      | 5-5   | 127-25.4 | 16-35   | .457 | 1-4   | .250  | 3-7   | .429  | 1  | 7   | 8    | 1.6  | 7-0   | 18 | 6   | 0  | 5  | 36   | 7.2  |
| D'Amico, Melissa    | 5-1   | 60-12.0  | 12-16   | .750 | 0-0   | .000  | 9-11  | .818  | 7  | 8   | 15   | 3.0  | 4-0   | 3  | 3   | 4  | 3  | 33   | 6.6  |
| Mallory, Brittany   | 5-0   | 86-17.2  | 11-34   | .324 | 6-23  | .261  | 4-6   | .667  | 5  | 8   | 13   | 2.6  | 12-0  | 3  | 5   | 0  | 9  | 32   | 6.4  |
| Peters, Devereaux   | 5-0   | 103-20.6 | 14-34   | .412 | 0-0   | .000  | 2-2   | 1.000 | 13 | 18  | 31   | 6.2  | 12-0  | 7  | 8   | 13 | 8  | 30   | 6.0  |
| Bruszewski, Becca   | a 5-0 | 53-10.6  | 13-24   | .542 | 0-0   | .000  | 3-7   | .429  | 11 | 5   | 16   | 3.2  | 8-0   | 4  | 1   | 2  | 0  | 29   | 5.8  |
| Williamson, Erica   | 5-4   | 71-14.2  | 11-23   | .478 | 0-0   | .000  | 1-2   | .500  | 11 | 10  | 21   | 4.2  | 9-0   | 6  | 5   | 5  | 1  | 23   | 4.6  |
| Tsipis, Amanda      | 4-0   | 16-4.0   | 1-3     | .333 | 0-1   | .000  | 3-4   | .750  | 1  | 1   | 2    | 0.5  | 1-0   | 1  | 1   | 0  | 1  | 5    | 1.3  |
| Team                |       |          |         |      |       |       |       |       | 11 | 10  | 21   | 4.2  |       |    |     |    |    |      |      |
| Notre Dame          | 5     | 1000     | 170-360 | .472 | 17-65 | .262  | 60-91 | .659  | 89 | 124 | 213  | 42.6 | 85-0  | 85 | 58  | 25 | 60 | 417  | 83.4 |
| Opponents           | 5     | 1000     | 103-291 | .354 | 21-75 | .280  | 56-75 | .747  | 78 | 119 | 197  | 39.4 | 97-1  | 53 | 119 | 13 | 23 | 283  | 56.6 |

**Deadball Rebounds:** Notre Dame 13, Opponents 5

| Score by Periods | 1st | 2nd |   | Total |
|------------------|-----|-----|---|-------|
| Notre Dame       | 224 | 193 | _ | 417   |
| Opponents        | 133 | 150 | _ | 283   |







## 2007-08 Notre Dame Women's Basketball Statistics — Home Games **Overall Record: 3-0**

| Player              | GP-GS | MinAvg. | FG-A    | Pct. | 3FG-A | Pct.  | FT-A  | Pct.  | OR | DR | Tot. | Avg. | PF-DQ | Α  | Т  | В  | S  | Pts. | Avg. |
|---------------------|-------|---------|---------|------|-------|-------|-------|-------|----|----|------|------|-------|----|----|----|----|------|------|
| Barlow, Ashley      | 3-3   | 78-26.0 | 17-31   | .548 | 5-12  | .417  | 11-12 | .917  | 6  | 8  | 14   | 4.7  | 7-0   | 6  | 2  | 0  | 6  | 50   | 16.7 |
| Schrader, Lindsay   | 3-3   | 68-22.7 | 19-35   | .543 | 1-1   | 1.000 | 5-10  | .500  | 5  | 10 | 15   | 5.0  | 6-0   | 5  | 7  | 0  | 4  | 44   | 14.7 |
| Allen, Charel       | 3-3   | 82-27.3 | 17-40   | .425 | 0-5   | .000  | 5-9   | .556  | 4  | 9  | 13   | 4.3  | 4-0   | 14 | 8  | 1  | 10 | 39   | 13.0 |
| Lechlitner, Melissa | 3-0   | 72-24.0 | 9-20    | .450 | 2-7   | .286  | 4-5   | .800  | 3  | 2  | 5    | 1.7  | 1-0   | 9  | 7  | 0  | 6  | 24   | 8.0  |
| D'Amico, Melissa    | 3-1   | 38-12.7 | 9-13    | .692 | 0-0   | .000  | 5-6   | .833  | 6  | 5  | 11   | 3.7  | 4-0   | 2  | 3  | 2  | 1  | 23   | 7.7  |
| Mallory, Brittany   | 3-0   | 53-17.7 | 8-23    | .348 | 4-15  | .267  | 3-4   | .750  | 4  | 4  | 8    | 2.7  | 6-0   | 1  | 3  | 0  | 5  | 23   | 7.7  |
| Gaines, Tulyah      | 3-3   | 74-24.7 | 8-17    | .471 | 0-0   | .000  | 3-6   | .500  | 0  | 5  | 5    | 1.7  | 5-0   | 13 | 2  | 0  | 4  | 19   | 6.3  |
| Peters, Devereaux   | 3-0   | 55-18.3 | 6-15    | .400 | 0-0   | .000  | 2-2   | 1.000 | 7  | 11 | 18   | 6.0  | 10-0  | 5  | 4  | 8  | 7  | 14   | 4.7  |
| Williamson, Erica   | 3-2   | 48-16.0 | 6-14    | .429 | 0-0   | .000  | 1-2   | .500  | 9  | 9  | 18   | 6.0  | 7-0   | 3  | 2  | 3  | 0  | 13   | 4.3  |
| Bruszewski, Becca   | a 3-0 | 22-7.3  | 5-7     | .714 | 0-0   | .000  | 2-5   | .400  | 4  | 1  | 5    | 1.7  | 3-0   | 1  | 1  | 0  | 0  | 12   | 4.0  |
| Tsipis, Amanda      | 3-0   | 10-3.3  | 1-2     | .500 | 0-1   | .000  | 1-2   | .500  | 1  | 0  | 1    | 0.3  | 1-0   | 0  | 1  | 0  | 0  | 3    | 1.0  |
| Team                |       |         |         |      |       |       |       |       | 8  | 5  | 13   | 4.3  |       |    |    |    |    |      |      |
| Notre Dame          | 3     | 600     | 105-217 | .484 | 12-41 | .293  | 42-63 | .667  | 57 | 69 | 126  | 42.0 | 54-0  | 59 | 40 | 14 | 43 | 264  | 88.0 |
| Opponents           | 3     | 600     | 59-171  | .345 | 8-42  | .190  | 41-54 | .759  | 52 | 67 | 119  | 39.7 | 62-1  | 32 | 82 | 6  | 20 | 167  | 55.7 |

**Deadball Rebounds:** Notre Dame 9, Opponents 4

Score by Periods 1st 2nd **Total** Notre Dame 144 120 — 264 Opponents 76 91 — 167

## 2007-08 Notre Dame Women's Basketball Statistics — Away Games

Overall Record: 1-1 (Away: 1-1, Neutral: 0-0)

| Player              | GP-GS | MinAvg. | FG-A   | Pct.  | 3FG-A | Pct. | FT-A  | Pct.  | OR | DR | Tot. | Avg. | PF-DQ | Α  | Т  | В  | s  | Pts. | Avg. |
|---------------------|-------|---------|--------|-------|-------|------|-------|-------|----|----|------|------|-------|----|----|----|----|------|------|
| Allen, Charel       | 2-2   | 54-27.0 | 9-21   | .429  | 1-6   | .167 | 3-3   | 1.000 | 4  | 8  | 12   | 6.0  | 3-0   | 3  | 0  | 0  | 0  | 22   | 11.0 |
| Schrader, Lindsay   | 2-2   | 57-28.5 | 10-21  | .476  | 0-0   | .000 | 0-5   | .000  | 4  | 9  | 13   | 6.5  | 1-0   | 1  | 0  | 0  | 4  | 20   | 10.0 |
| Bruszewski, Becca   | 2-0   | 31-15.5 | 8-17   | .471  | 0-0   | .000 | 1-2   | .500  | 7  | 4  | 11   | 5.5  | 5-0   | 3  | 0  | 2  | 0  | 17   | 8.5  |
| Gaines, Tulyah      | 2-2   | 53-26.5 | 8-18   | .444  | 1-4   | .250 | 0-1   | .000  | 1  | 2  | 3    | 1.5  | 2-0   | 5  | 4  | 0  | 1  | 17   | 8.5  |
| Peters, Devereaux   | 2-0   | 48-24.0 | 8-19   | .421  | 0-0   | .000 | 0-0   | .000  | 6  | 7  | 13   | 6.5  | 2-0   | 2  | 4  | 5  | 1  | 16   | 8.0  |
| Lechlitner, Melissa | 2-0   | 43-21.5 | 6-13   | .462  | 1-4   | .250 | 3-3   | 1.000 | 0  | 3  | 3    | 1.5  | 4-0   | 4  | 4  | 0  | 1  | 16   | 8.0  |
| Barlow, Ashley      | 2-2   | 30-15.0 | 5-10   | .500  | 0-2   | .000 | 4-5   | .800  | 3  | 8  | 11   | 5.5  | 6-0   | 1  | 1  | 0  | 2  | 14   | 7.0  |
| D'Amico, Melissa    | 2-0   | 22-11.0 | 3-3    | 1.000 | 0-0   | .000 | 4-5   | .800  | 1  | 3  | 4    | 2.0  | 0-0   | 1  | 0  | 2  | 2  | 10   | 5.0  |
| Williamson, Erica   | 2-2   | 23-11.5 | 5-9    | .559  | 0-0   | .000 | 0-0   | .000  | 2  | 1  | 3    | 1.5  | 2-0   | 3  | 3  | 2  | 1  | 10   | 5.0  |
| Mallory, Brittany   | 2-0   | 33-16.5 | 3-11   | .273  | 2-8   | .250 | 1-2   | .500  | 1  | 4  | 5    | 2.5  | 6-0   | 2  | 2  | 0  | 4  | 9    | 4.5  |
| Tsipis, Amanda      | 1-0   | 6-6.0   | 0-1    | .000  | 0-0   | .000 | 2-2   | 1.000 | 0  | 1  | 1    | 1.0  | 0-0   | 1  | 0  | 0  | 1  | 2    | 2.0  |
| Team                |       |         |        |       |       |      |       |       | 3  | 5  | 8    | 4.0  |       |    |    |    |    |      |      |
| Notre Dame          | 2     | 400     | 65-143 | .455  | 5-24  | .208 | 18-28 | .643  | 32 | 55 | 87   | 43.5 | 31-0  | 26 | 18 | 11 | 17 | 153  | 76.5 |
| Opponents           | 2     | 400     | 44-120 | .367  | 13-33 | .394 | 15-21 | .714  | 26 | 52 | 78   | 39.0 | 35-0  | 21 | 37 | 7  | 3  | 116  | 58.0 |

**Deadball Rebounds:** Notre Dame 3, Opponents 2

Score by Periods 1st 2nd Total Notre Dame 80 73 – 153 57 Opponents 59 — 116







## 2007-08 Single Game Highs & Lows

## **Team Superlatives**

| NOTRE DAME HIGH                            | NOTRE DAME LOW                                | CATEGORY              | OPPONENT HIGH                         | OPPONENT LOW                        |
|--|---|-----------------------|---------------------------------------|-------------------------------------|
| 98 vs. Miami (Ohio) (11/9/07)              | 59 at Maryland (11/16/07)                     | Points/Game           | 75 by Maryland (11/16/07)             | 41 by Central Michigan (11/20/07)   |
| 50, twice (MR: 1st vs. WKU, 11/13/07)      | 27 (2nd) at Maryland (11/16/07)               | Points/Half           | 38 (1st) by Maryland (11/16/07)       | 19 (1st) by C. Michigan (11/20/07)  |
| 41 <sup>^</sup> vs. Miami (Ohio) (11/9/07) | 27 at Maryland (11/16/07)                     | Field Goals Made      | 27 by Maryland (11/16/07)             | 17 by Central Michigan (11/20/07)   |
| 76 vs. Miami (Ohio) (11/9/07)              | 68, twice (MR: at Central Michigan, 11/20/07) | Field Goal Attempts   | 68 by Miami (Ohio) (11/9/07)          | 48 by Boston College (11/24/07)     |
| .559 at Central Michigan (11/20/07)        | .360 at Maryland (11/16/07)                   | FG Percentage         | .474 by Maryland (11/16/07)           | .270 by Central Michigan (11/20/07) |
| 5 vs. Miami (Ohio) (11/9/07)               | 1 at Maryland (11/16/07)                      | 3-Point FG Made       | 12 by Maryland (11/16/07)             | 1, twice (MR: by BC, 11/24/07)      |
| 15 vs. Miami (Ohio) (11/9/07)              | 12, twice (MR: at Central Michigan, 11/20/07) | 3-Point FG Attempts   | 20, twice (MR: by Maryland, 11/16/07) | 8 by Boston College (11/24/07)      |
| .333, twice (MR: at C. Michigan, 11/20/07) | .083 at Maryland (11/16/07)                   | 3-Point FG Percentage | .600 by Maryland (11/16/07)           | .077 by C. Michigan (11/20/07)      |
| 17 vs. Boston College (11/24/07)           | 4 at Maryland (11/16/07)                      | Free Throws Made      | 19 by Boston College (11/24/07)       | 6 by Central Michigan (11/20/07)    |
| 27 vs. Boston College (11/24/07)           | 9 at Maryland (11/16/07)                      | Free Throw Attempts   | 22 by Boston College (11/24/07)       | 10 by Maryland (11/16/07)           |
| .737, twice (MR: at C. Michigan, 11/20/07  | .444 at Maryland (11/16/07)                   | FT Percentage         | .900 by Maryland (11/16/07)           | .545 by C. Michigan (11/20/07)      |
| 52 at Central Michigan (11/20/07)          | 35 at Maryland (11/16/07)                     | Rebounds              | 46 by Maryland (11/16/07)             | 32 by Central Michigan (11/20/07)   |
| 27 vs. Miami (Ohio) (11/9/07)              | 9 at Maryland (11/16/07)                      | Assists               | 18 by Maryland (11/16/07)             | 3 by Central Michigan (11/20/07)    |
| 21 vs. Boston College (11/24/07)           | 7 at Maryland (11/16/07)                      | Steals                | 8 by Miami (Ohio) (11/9/07)           | 0* by Maryland (11/16/07)           |
| 8, twice (MR: at C. Michigan, 11/20/07)    | 2 vs. Boston College (11/24/07)               | <b>Blocked Shots</b>  | 5 by Maryland (11/16/07)              | 2, four times (MR: by BC, 11/24/07) |
| 15, twice (MR: at C. Michigan, 11/20/07)   | 3* at Maryland (11/16/07)                     | Turnovers             | 33 by Boston College (11/24/07)       | 15 by Maryland (11/16/07)           |
| 20 vs. Western Kentucky (11/13/07)         | 14 at Maryland (11/16/07)                     | Fouls                 | 23 by Boston College (11/24/07)       | 16 by Maryland (11/16/07)           |
|  |   |                       |                                       |                                     |

\* = school record // ^ = Preseason WNIT record

|                                     | NOTRE DAME  | OPPONENT   |
|-------------------------------------|---|--|
| Points Scored                       | 20 by Lindsay Schrader vs. Miami (Ohio) (11/9/07)           | 25 by Kristi Toliver of Maryland (11/16/07)                    |
| Field Goals Made                    | 10 by Lindsay Schrader vs. Miami (Ohio) (11/9/07)           | 10 by Kristi Toliver of Maryland (11/16/07)                    |
| Field Goal Attempts                 | 18 by Charel Allen vs. Western Kentucky (11/13/07)          | 19 by Jenna Schone of Miami (Ohio) (11/9/07)                   |
| Highest FG Percentage (min. 5 made) | .833 (10-12) by Lindsay Schrader vs. Miami (Ohio) (11/9/07) | .667 (10-15) by Kristi Toliver of Maryland (11/16/07)          |
| 3-Point Field Goals Made            | 3 by Ashley Barlow vs. Western Kentucky (11/13/07)          | 5 by Kristi Toliver of Maryland (11/16/07)                     |
| 3-Point Field Goal Attempts         | 7 by Brittany Mallory vs. Miami (Ohio) (11/9/07)            | 9 by Jenna Schone of Miami (Ohio) (11/9/07)                    |
| 3-Point FG Percentage (min. 2 made) | .750 (3-4) by Ashley Barlow vs. Western Kentucky (11/13/07) | .714 (5-7) by Kristi Toliver of Maryland (11/16/07)            |
| Free Throws Made                    | 5, three times (MR: by Charel Allen vs. BC, 11/24/07)       | 7 by Brittanny Johnson of Boston College (11/24/07)            |
| Free Throw Attempts                 | 6, four times (MR: by Allen/Schrader vs. BC, 11/24/07)      | 8 by Brittanny Johnson of Boston College (11/24/07)            |
| Free Throw Percentage (min. 3 made) | 1.000 (4-4) by Ashley Barlow vs. Boston College (11/24/07)  | 1.000 (5-5) by Laura Harper of Maryland (11/16/07)             |
| Rebounds                            | 11 by Ashley Barlow at Central Michigan (11/20/07)          | 13 by Laura Harper of Maryland (11/16/07)                      |
| Assists                             | 8 by Charel Allen vs. Boston College (11/24/07)             | 7 by Kristi Toliver of Maryland (11/16/07)                     |
| Steals                              | 5 by Charel Allen vs. Boston College (11/24/07)             | 3 by Courtney Reed of Miami (Ohio) (11/9/07)                   |
| Blocked Shots                       | 5 by Devereaux Peters vs. Miami (Ohio) (11/9/07)            | 3 by Laura Harper of Maryland (11/16/07)                       |
| Turnovers                           | 4, three times (MR: by Lindsay Schrader vs. BC, 11/24/07)   | 5, four times (MR: by Corey Rusin of Boston College, 11/24/07) |
| Minutes Played                      | 34 by Devereaux Peters at Maryland (11/16/07)               | 38 by Kenzie Rich of Western Kentucky (11/13/07)               |



**Individual Superlatives** 





## **2007-08 Notre Dame Game-By-Game Team Statistics**

|                           | Ove   | erall | 3-P   | oint |       |      | Rebs.       |       |    |    |   |    |     |
|---------------------------|-------|-------|-------|------|-------|------|-------------|-------|----|----|---|----|-----|
| Opponent (Attendance)     | FG-A  | Pct.  | FG-A  | Pct. | FT-A  | Pct. | Off-Def-Tot | PF-DQ | Α  | TO | В | S  | Pts |
| (1) NOTRE DAME (6,034)    | 41-76 | .539  | 5-15  | .333 | 11-17 | .647 | 20-29-49    | 16-0  | 27 | 12 | 8 | 8  | 98  |
| vs. Miami (Ohio)          | 19-68 | .279  | 4-20  | .200 | 8-14  | .571 | 24-18-42    | 19-0  | 7  | 23 | 2 | 8  | 50  |
| (1) NOTRE DAME (5,250)    | 30-68 | .441  | 4-13  | .308 | 14-19 | .737 | 15-25-40    | 20-0  | 12 | 15 | 4 | 14 | 78  |
| vs. Western Kentucky      | 21-55 | .382  | 3-14  | .214 | 14-18 | .778 | 12-25-37    | 20-1  | 12 | 26 | 2 | 7  | 59  |
| (1) Notre Dame            | 27-75 | .360  | 1-12  | .083 | 4-9   | .444 | 18-17-35    | 14-0  | 9  | 3  | 3 | 7  | 59  |
| at MARYLAND (5,596)       | 27-57 | .474  | 12-20 | .600 | 9-10  | .900 | 13-33-46    | 16-0  | 18 | 15 | 5 | 0  | 75  |
| NOTRE DAME                | 38-68 | .559  | 4-12  | .333 | 14-19 | .737 | 14-38-52    | 17-0  | 17 | 15 | 8 | 10 | 94  |
| at Central Michigan (771) | 17-63 | .270  | 1-13  | .077 | 6-11  | .545 | 13-19-32    | 19-0  | 3  | 22 | 2 | 3  | 41  |
| NOTRE DAME (5,960)        | 34-73 | .466  | 3-13  | .231 | 17-27 | .630 | 22-15-37    | 18-0  | 20 | 13 | 2 | 21 | 88  |
| vs. Boston College        | 19-48 | .396  | 1-8   | .125 | 19-22 | .864 | 16-24-40    | 23-0  | 13 | 33 | 2 | 5  | 58  |

Winners listed in ALL CAPS // Attendance listed next to home team (where applicable) // • = BIG EAST Conference game 1 = Preseason WNIT (semifinalist)







## **2007-08 Notre Dame Points-Rebounds-Assists**

| Opponent             | Gaines | Allen  | Tsipis | Peters | Barlow  | Mallory | Lechlitner | Schrader | Bruszewski | D'Amico | Williamson |
|----------------------|--------|--------|--------|--------|---------|---------|------------|----------|------------|---------|------------|
| (1) MIAMI (OHIO)     | 7-2-5  | 8-6-4  | 3-1-0  | 6-8-2  | 19-4-2  | 6-7-1   | 10-1-6     | 20-1-3   | 2-0-1      | 11-5-1  | 6-9-2      |
| (1) WESTERN KENTUCKY | 6-3-5  | 16-6-2 | 0-0-0  | 4-8-0  | 18-3-1  | 4-0-0   | 12-1-2     | 8-6-1    | 0-0-0      | 8-2-0   | 2-4-1      |
| (1) at Maryland      | 6-2-2  | 16-5-1 | DNP    | 12-6-0 | 2-0-0   | 1-1-1   | 4-0-1      | 10-8-0   | 4-7-2      | 0-0-0   | 4-1-2      |
| at Central Michigan  | 11-1-3 | 6-7-2  | 2-1-1  | 4-7-2  | 12-11-1 | 8-4-1   | 12-3-3     | 10-5-1   | 13-4-1     | 10-4-1  | 6-2-1      |
| BOSTON COLLEGE       | 6-0-3  | 15-1-8 | 0-0-0  | 4-2-3  | 13-7-3  | 13-1-0  | 2-3-1      | 16-8-1   | 10-5-0     | 4-4-1   | 5-5-0      |

Home games in ALL CAPS

DNP = did not play
• = BIG EAST Conference game



<sup>1 =</sup> Preseason WNIT (semifinalist)

vs. BIG EAST OPPONENTS





## 2007-08 Miscellaneous Statistics

**ALL GAMES** 50 vs. Western Kentucky (11/13)

Most First Half Points Scored Most First Half Points Allowed 38 by Maryland (11/16)

50 vs. Miami (Ohio) (11/9) **Most Second Half Points Scored** Most Second Half Points Allowed 37 by Maryland (11/16)

Fewest First Half Points Scored 32 at Maryland (11/16)

**Fewest First Half Points Allowed** 19 by Central Michigan (11/20)

**Fewest Second Half Points Scored** 27 at Maryland (11/16) **Fewest Second Half Points Allowed** 22 by Central Michigan (11/20)

**Largest Leads** 

Notre Dame: 53 — 94-41 (0:00, 2nd) at Central Michigan (ND 94-41), 11/20

**Opponent:** 20, twice — 71-51 (4:11, 2nd) and 73-53 (2:17, 2nd) at Maryland (MD 75-59), 11/16

Largest Deficit Overcome in a Win: None

Largest Halftime Deficit Overcome in a Win: None

Largest Lead Surrendered in a Loss: 5 - 10-5 (15:47, 1st) at Maryland (MD 75-59), 11/16

Largest Halftime Lead Surrendered in a Loss: None

Halftime Leads: ND: 4 (ND Record - 4-0; 0-0 vs. BIG EAST) // Opponents: 1 (ND Record - 0-1; 0-0 vs. BIG EAST) // Ties: 0 (ND Record - 0-0; 0-0 vs. BIG EAST)

Rebound Advantage: ND: 3 (ND Record - 3-0; 0-0 vs. BIG EAST) // Opponents: 2 (ND Record - 1-1; 0-0 vs. BIG EAST) Bench Scoring Advantage: ND: 5 (ND Record - 4-1; 0-0 vs. BIG EAST) // Opponents: 0 (ND Record - 0-0; 0-0 vs. BIG EAST)

Notre Dame Margin: +75 points, +15.0 ppg. (ND - 170 pts., 34.0 ppg.; Opponents - 95 pts., 19.0 ppg.)

| Point Differential | 16 | 19 | 30 | 48 | <u>53</u> |
|--------------------|----|----|----|----|-----------|
| Notre Dame Wins    | 0  | 1  | 1  | 1  | 1         |
| Notre Dame Losses  | 1  | 0  | 0  | 0  | 0         |

#### Starting Lineups (C-G-G-G-G) & W-L Marks ALL GAMES vs. BIG EAST OPPONENTS

Williamson, Gaines, Allen, Barlow, Schrader ......3-1 D'Amico, Gaines, Allen, Barlow, Schrader.....1-0

Complete Games Played: 0 // Opponents: 0

Most Minutes: 34, Devereaux Peters at Maryland, 11/16

### **Scoring**

Double-Figure Games: 21 (Barlow 4, Schrader 4, Allen 3, Lechlitner 3, Bruszewski 2, D'Amico 2, Gaines 1, Mallory 1, Peters 1) // Opponents: 9

20-Point Games: 1 (Schrader 1) // Opponents: 1

**30-Point Games:** 0 // Opponents: 0

Game-High Honors\*: 3 (Barlow 1, Bruszewski 1, Schrader 1) Team-High Honors\*: 5 (Schrader 2, Allen 1, Barlow 1, Bruszewski 1)

#### Rebounding

Double-Figure Games: 1 (Barlow 1) // Opponents: 4

Game-High Honors\*: 1 (Barlow 1)

Team-High Honors\*: 5 (Schrader 2, Barlow 1, Peters 1, Williamson 1)

Double-Figure Games: 0 // Opponents: 0

Game-High Honors\*: 5 (Gaines 2, Lechlitner 2, Allen 1)

Team-High Honors\*: 8 (Gaines 3, Lechlitner 2, Allen 1, Bruszewski 1, Williamson 1)

#### **Double-Doubles**

Points/Rebounds: 1 (Barlow 1 - CMU) // Opponents: 2



<sup>\* =</sup> totals may not add up to games played due to ties





## The Last Time It Happened...

```
Notre Dame recorded a .....
30-point win ..... was on 11/24/07 - ND 88, Boston College 58 (30 points)*
40-point win ..... was on 11/20/07 - ND 94, Central Michigan 41 (53 points)
50-point win ..... was on 11/20/07 - ND 94, Central Michigan 41 (53 points)
30-point loss ..... was on 3/17/02 — Tennessee 89, ND 50 (39 points) (NCAA Mideast Region Second Round at Knoxville, Tenn.)
Notre Dame shot .....
60% on FGs ..... was on 12/11/04 - 60.4% (29-48) vs. Washington (ND 72-58)*
65% on FGs ..... was on 2/12/97 - 68.0% (34-50) vs. Boston College (ND 91-64)*
90% on FTs ..... was on 1/10/07 - 90.0% (18-20) vs. Cincinnati (ND 81-70)*
won 10 games in a row ..... was from 1/16/05 thru 2/15/05 - 10 straight
won 15 games in a row ..... was from 11/17/00 thru 2/14/01 - 23 straight
won 20 games in a row ..... was from 11/17/00 thru 2/14/01 - 23 straight
lost 5 games in a row ..... was from 3/21/91 thru 11/24/91 - 5 straight (across two seasons)
    • lost 5 games in a row (one season) ..... was from 2/16/82 thru 3/6/82 — 5 straight
scored 100 points ..... was on 11/26/02 (ND 107, Cleveland State 65)*
    • scored 100 points on the road ..... never
    • scored 100 points at a neutral site ..... was on 11/24/89 vs. Liberty (ND 113-35) (Rotary Classic at Orlando, Fla.)

    scored 100 points & lost ..... never

allowed 100 points ..... was on 12/8/98 (Connecticut 106, ND 81)*
scored less than 50 points ..... was on 1/27/07 (Connecticut 64, ND 47)
allowed less than 50 points ..... was on 11/20/07 (ND 94, Central Michigan 41)
played an overtime game ..... was on 1/13/07 (South Florida 87, ND 78 - ot)
    • played a multiple-overtime game ..... was on 11/30/97 (ND 93, UCLA 91 - 2ot)
rallied from a double-digit deficit to win ..... was on 2/7/07 - 12 points (29-17, 2:25, 1st) vs. Louisville (ND 64-55)*
won on a "last second" shot ..... was on 1/10/06 (ND 67, Marquette 65 - ot - Megan Duffy layup at 0:00 in overtime)*
lost on a "last second" shot ..... was on 1/12/02 (Villanova 60, ND 59 — Mimi Riley jumper at 0:00.4)
had five double-figure scorers ..... was on 11/24/07 (ND 88, Boston College 58) — Lindsay Schrader 16, Charel Allen 15, Ashley Barlow 13, Brittany Mallory 13, Becca Bruszewski 10*
had six double-figure scorers ..... was on 11/20/07 (ND 94, Central Michigan 41) — Becca Bruszewski 13, Ashley Barlow 12, Melissa Lechlitner 12, Tulyah Gaines 11, Melissa
   D'Amico 10, Lindsay Schrader 10
had seven double-figure scorers ..... was on 2/6/97 (ND 90, Syracuse 73) — Rosanne Bohman 16, Mollie Peirick 15, Katryna Gaither 14, Kari Hutchinson 11, Sheila McMillen 11,
   Beth Morgan 11, Jeannine Augustin 10
had no double-figure scorers ..... was on 2/8/04 (Seton Hall 51, ND 45)
had two double-figure rebounders ..... was on 1/20/07 (ND 83, Syracuse 55) - Erica Williamson 11, Charel Allen 10*
had two players with "double-doubles" ..... was on 1/26/05 (ND 72, St. John's 65) - Crystal Erwin (14 pts., 10 reb.), Megan Duffy (14 pts., 10 asst.) & Jacqueline Batteast (10
   pts., 10 reb.)*
had three players with "double-doubles" ..... was on 1/26/05 (ND 72, St. John's 65) — Crystal Erwin (14 pts., 10 reb.), Megan Duffy (14 pts., 10 asst.) & Jacqueline Batteast (10
   pts., 10 reb.)*
had two 20-point scorers ..... was on 12/6/06 (ND 67, Purdue 58) — Breona Gray 22, Tulyah Gaines 20*
had three 20-point scorers ..... was on 1/7/99 (ND 111, West Virginia 90) - Danielle Green 28, Sheila McMillen 26, Ruth Riley 23*
made 10 three-point field goals ..... was on 3/3/02 (Syracuse 84, ND 79) — 10-26 (38.5%) on threes (BIG EAST Championship Quarterfinal at Piscataway, N.J.)
committed 10 turnovers or less ..... was on 11/16/07 (Maryland 75, ND 59) - 3 turnovers (Preseason WNIT Semifinal at College Park, Md.) (school record)
committed 25 turnovers or more ..... was on 12/30/06 (Tennessee 78, ND 54) - 29 turnovers
forced 25 turnovers or more ..... was on 11/24/07 (ND 88, Boston College 58) - 33 turnovers*
An Irish player had .....
25 points ..... was on 2/17/07 - Charel Allen (26) at Providence (ND 82-65)
30 points ..... was on 1/16/07 - Charel Allen (31) vs. St. John's (ND 83-65)*
35 points ..... was on 2/22/00 — Ruth Riley (36) vs. Miami (ND 83-68)*
40 points ..... was on 1/30/99 - Ruth Riley (41) at Providence (ND 97-59) (school record)
15 rebounds ..... was on 1/13/07 - Erica Williamson (18) at South Florida (USF 87-78 - ot)
20 rebounds ..... was on 1/20/88 — Heidi Bunek (20) at DePaul (DPU 80-77)
10 assists ..... was on 2/26/05 — Megan Duffy (10) vs. West Virginia (ND 82-57)*
5 blocks ..... was on 11/9/07 — Devereaux Peters (5) vs. Miami (Ohio) (ND 98-50)* (Preseason WNIT First Round at Notre Dame, Ind.)
5 steals ..... was on 11/24/07 - Charel Allen (5) vs. Boston College (ND 88-58)*
a "double-double" ..... was on 11/20/07 - Ashley Barlow (12 pts., 11 reb.) at Central Michigan (ND 94-41)
a "triple-double" ..... was on 2/15/90 — Sara Liebscher (17 pts., 12 reb., 10 asst.) vs. Detroit (ND 99-58)* (only triple-double in school history)
20 pts & 10 rebs ..... was on 2/11/07 — Charel Allen (25 pts., 13 reb.) vs. DePaul (ND 78-70)
20 pts & 20 rebs ..... was on 1/20/88 — Heidi Bunek (25 pts., 20 reb.) at DePaul (DPU 80-77)
a 4-point play ..... was on 2/16/03 - Alicia Ratay (2:24, 1st) at Providence (ND 67-61)
a halfcourt shot ..... was on 1/2/07 - Breona Gray (0:00, 1st) at Seton Hall (ND 64-61)
An opposing player had .....
25 points ..... was on 11/16/07 - Kristi Toliver (25), Maryland (MD 75-59) (Preseason WNIT Semifinal at College Park, Md.)
30 points ..... was on 1/13/07 — Jessica Dickson (30), South Florida (USF 87-78 - ot)
35 points ..... was on 1/16/95 — Angela Simpson (37), Northwestern State (La.) (NSU 103-93) (NWIT Semifinal at Amarillo, Texas)
10 rebounds ..... was on 11/24/07 — Stefanie Murphy (10), Boston College (ND 88-58)*
15 rebounds ..... was on 11/24/06 — Shay Murphy (17), USC (USC 69-58)
20 rebounds ..... was on 1/8/89 - Wendy Scholtens (20), Vanderbilt (VU 86-64)
10 assists ..... was on 2/7/06 - Liad Suez-Karni (10), Villanova (VU 69-65 - ot)*
5 blocks ..... was on 3/20/07 - LaToya Pringle (5), North Carolina (UNC 60-51) (NCAA Dallas Region Second Round at Pittsburgh, Pa.)
5 steals ..... was on 2/21/07 - Kristin Heidloff (5), Georgetown (ND 73-48)*
a "double-double" ..... was on 11/24/07 - Stefanie Murphy (18 pts., 10 rebs.), Boston College (ND 88-58)*
a "triple-double" ..... was on 2/7/06 - Liad Suez-Karni (14 pts., 10 reb., 10 asst.), Villanova (VU 69-65 - ot)*
```



\* = indicates Notre Dame home game



## 2007-08 Notre Dame Women's Basketball Box Scores

GAME

#24/rv Notre Dame 98, Miami (Ohio) 50 Preseason WNIT — First Round November 9, 2007 Joyce Center (Notre Dame, Ind.)

Miami (Ohio) (50)

| Player   | min | fg-a  | 3fg-a | ft-a | reb | ast | pf | tp |
|----------|-----|-------|-------|------|-----|-----|----|----|
| Weynandt | 11  | 1-3   | 0-0   | 0-0  | 1   | 0   | 0  | 2  |
| Markwood | 27  | 1-5   | 0-0   | 3-6  | 12  | 0   | 2  | 5  |
| Jackson  | 27  | 2-11  | 1-4   | 4-4  | 3   | 1   | 4  | 9  |
| Schone   | 36  | 7-19  | 2-9   | 0-0  | 5   | 2   | 3  | 16 |
| Hawkins  | 25  | 0-6   | 0-2   | 1-2  | 1   | 1   | 3  | 1  |
| Ridley   | 22  | 0-2   | 0-0   | 0-0  | 3   | 1   | 3  | 0  |
| Reed     | 21  | 5-12  | 1-3   | 0-1  | 2   | 1   | 3  | 11 |
| Dunlap   | 17  | 2-7   | 0-2   | 0-0  | 2   | 1   | 0  | 4  |
| Ford     | 14  | 1-3   | 0-0   | 0-1  | 4   | 0   | 1  | 2  |
| Team     |     |       |       |      | 9   |     |    |    |
| Totals   | 200 | 19-68 | 4-20  | 8-14 | 42  | 7   | 19 | 50 |

Notre Dame (98)

| Player     | min | fg-a  | 3fg-a | ft-a  | reb | ast | pf | tp |
|------------|-----|-------|-------|-------|-----|-----|----|----|
| Williamson | 18  | 3-6   | 0-0   | 0-0   | 9   | 2   | 0  | 6  |
| Gaines     | 20  | 3-8   | 0-0   | 1-4   | 2   | 5   | 1  | 7  |
| Allen      | 20  | 4-10  | 0-0   | 0-1   | 6   | 4   | 3  | 8  |
| Barlow     | 29  | 8-14  | 1-5   | 2-2   | 4   | 2   | 1  | 19 |
| Schrader   | 17  | 10-12 | 0-0   | 0-0   | 1   | 3   | 3  | 20 |
| Tsipis     | 5   | 1-1   | 0-0   | 1-2   | 1   | 0   | 1  | 3  |
| Peters     | 15  | 2-3   | 0-0   | 2-2   | 8   | 2   | 3  | 6  |
| Mallory    | 28  | 2-9   | 2-7   | 0-0   | 7   | 1   | 2  | 6  |
| Lechlitner | 24  | 4-7   | 2-3   | 0-0   | 1   | 6   | 0  | 10 |
| Bruszewski | 9   | 1-2   | 0-0   | 0-0   | 0   | 1   | 0  | 2  |
| D'Amico    | 15  | 3-4   | 0-0   | 5-6   | 5   | 1   | 2  | 11 |
| Team       |     |       |       |       | 5   |     |    |    |
| Totals     | 200 | 41-76 | 5-15  | 11-17 | 49  | 27  | 16 | 98 |

Miami (Ohio) 23 27 - 50 Notre Dame 48 50 - 98

FG Pct: Miami (Ohio) 27.9, Notre Dame 53.9. 3-PT FG Pct: Miami (Ohio) 20.0, Notre Dame 33.3. FT Pct: Miami (Ohio) 57.1, Notre Dame 64.7. Turnovers: Miami (Ohio) 23, Notre Dame 12. Blocked Shots: Miami (Ohio) 2, Notre Dame 8 (Peters 5). Steals: Miami (Ohio) 8 (Reed 3), Notre Dame 8 (Barlow, Mallory 2). Attendance: 6,034.

NOTES: Notre Dame runs its record in season openers to 23-8 (.742) all-time, including 18-3 (.857) in the Muffet McGraw era, and picks up its 13th consecutive season-opening win, which coincides exactly with the program's membership in the BIG EAST Conference ... McGraw earned her 450th win at Notre Dame on Friday night (450-179, .715), while the Irish collected the 300th home victory in program history (300-79, .809 - all played at the Joyce Center) ... the Irish improve to 2-4 all-time against Miami (Ohio), earning their first win over the RedHawks since a 64-59 victory on Dec. 10, 1982, also at the Joyce Center ... the 98 points scored, 50 points allowed and 48-point margin of victory all were series bests for either team ... the 48-point spread also was the largest for Notre Dame since March 17, 2001, when the Irish defeated Alcorn State at home, 98-49 in the first round of the NCAA Tournament ... Notre Dame's 98 points represented its highest offensive output since Nov. 26, 2002, when the Irish opened the season with a 107-65 win over Cleveland State at the Joyce Center ... Notre Dame also posted the most points by one team in a Preseason WNIT game since 2000, when Virginia opened with a 100-61 victory over Mount St. Mary's ... Notre Dame's 41 field goals made were a Preseason WNIT record (previous: 39 by Texas A&M vs. Lamar in 1995 and Connecticut vs. North Carolina in 2001) and the most for the Irish since that 2002 win over Cleveland State when they made 42 shots ... Notre Dame dished out 27 assists, only one off the Preseason WNIT record ... the Irish had all 11 players in uniform score against Miami (Ohio), the first time they have gotten everyone into the scorebook since Dec. 28, 2006 in a 94-55 conquest of Prairie View A&M .... Notre Dame has won 14 consecutive games against current Mid-American Conference schools and is 31-14 (.689) all-time against the MAC, including a 20-4 (.833) home record ... junior guard Lindsay Schrader posted her first career "point-a-minute" game and the first by a Notre Dame player (minimum 10 minutes) since Nov. 10, 2006, when current senior center Melissa D'Amico had 16 points in 15 minutes of a season-opening 88-66 win over Central Michigan at the Joyce Center ... Schräder also chalked up her fourth career 20-point game and first since her last meaningful contest, a career-high 29-point performance against Boston College in the first round of the 2006 NCAA Tournament ... senior center Erica Williamson earned her first career start.

2

#23/25 Notre Dame 78, Western Kentucky 59
Preseason WNIT — Quarterfinal
November 13, 2007
Joyce Center (Notre Dame, Ind.)

Western Kentucky (59)

| Player    | min | fg-à  | 3fg-a | ft-a  | reb | ast | pf | tp |
|-----------|-----|-------|-------|-------|-----|-----|----|----|
| Duck      | 26  | 2-5   | 0-0   | 3-3   | 2   | 1   | 4  | 7  |
| Kelly     | 21  | 1-7   | 1-1   | 4-4   | 4   | 2   | 5  | 7  |
| Rich      | 38  | 6-13  | 1-7   | 2-2   | 5   | 0   | 0  | 15 |
| Brown     | 17  | 2-4   | 0-1   | 0-0   | 0   | 3   | 2  | 4  |
| Marshall  | 26  | 1-4   | 1-2   | 2-2   | 10  | 3   | 2  | 5  |
| McNear    | 12  | 0-0   | 0-0   | 0-0   | 2   | 1   | 3  | 0  |
| Faulkner  | 14  | 1-2   | 0-1   | 1-2   | 3   | 0   | 0  | 3  |
| Muna      | 8   | 0-2   | 0-0   | 0-0   | 0   | 0   | 1  | 0  |
| Thomas    | 14  | 2-4   | 0-0   | 0-1   | 2   | 1   | 1  | 4  |
| Ballinger | 24  | 6-14  | 0-2   | 2-4   | 7   | 1   | 1  | 14 |
| Team      |     |       |       |       | 2   |     |    |    |
| Totals    | 200 | 21-55 | 3-14  | 14-18 | 37  | 12  | 20 | 59 |

Notre Dame (78)

| ITOUC DUIT |     | "     |       |       |     |     |    |    |
|------------|-----|-------|-------|-------|-----|-----|----|----|
| Player     | min | fg-a  | 3fg-a | ft-a  | reb | ast | pf | tp |
| Williamson | 17  | 1-2   | 0-0   | 0-0   | 4   | 1   | 4  | 2  |
| Gaines     | 30  | 2-4   | 0-0   | 2-2   | 3   | 5   | 1  | 6  |
| Allen      | 33  | 8-18  | 0-3   | 0-2   | 6   | 2   | 0  | 16 |
| Barlow     | 25  | 5-8   | 3-4   | 5-6   | 3   | 1   | 4  | 18 |
| Schrader   | 23  | 2-11  | 1-1   | 3-4   | 6   | 1   | 2  | 8  |
| Tsipis     | 2   | 0-1   | 0-1   | 0-0   | 0   | 0   | 0  | 0  |
| Peters     | 22  | 2-8   | 0-0   | 0-0   | 8   | 0   | 4  | 4  |
| Mallory    | 11  | 2-4   | 0-2   | 0-0   | 0   | 0   | 3  | 4  |
| Lechlitner | 26  | 4-7   | 0-2   | 4-5   | 1   | 2   | 1  | 12 |
| Bruszewski | 2   | 0-0   | 0-0   | 0-0   | 0   | 0   | 0  | 0  |
| D'Amico    | 9   | 4-5   | 0-0   | 0-0   | 2   | 0   | 1  | 8  |
| Team       |     |       |       |       | 7   |     |    |    |
| Totals     | 200 | 30-68 | 4-13  | 14-19 | 40  | 12  | 20 | 78 |

Western Kentucky 23 36 - 59 Notre Dame 50 28 - 78

FG Pct: Western Kentucky 38.2, Notre Dame 44.1. 3-PT FG Pct: Western Kentucky 21.4, Notre Dame 30.8. FT Pct: Western Kentucky 77.8, Notre Dame 73.7. Turnovers: Western Kentucky 26, Notre Dame 15. Blocked Shots: Western Kentucky 2, Notre Dame 4 (Peters 2). Steals: Western Kentucky 7 (Kelly, Rich 2), Notre Dame 14 (Allen, Lechlitner 4). Technical Foul: WKU bench. Attendance: 5,250.

NOTES: Notre Dame improves to 9-1 all-time in the Preseason WNIT and advances to the semifinals of the tournament for the third time in as many appearances (also 1996 and 2004) ... the Irish now are 35-5 (.875) against first-time opponents since joining the BIG EAST Conference (1995-96) and 15-1 (.938) since the start of the 2000-01 season, with an 8-0 home record and current 10-game winning streak ... Notre Dame did not trail at any point against Western Kentucky, and with the exception of a 3-3 tie for a 22-second span in the first half against WKU (18:21 to 17:59), the Irish have been ahead from wire-to-wire in their first two games this season ... working back to the two exhibition games, Notre Dame has had four different players from three different classes lead the team in scoring this season — sophomore center Erica Williamson (Southern Indiana), senior guard Tulyah Gaines (Hills-dale), junior guard Lindsay Schrader (Miami-Ohio) and sophomore guard Ashley Barlow (Western Kentucky) ... sophomore guard Melissa Lechlitner tied her career high with four steals, matching the mark she originally set on Dec. 28, 2006 vs. Prairie View A&M ... during the past 18 regular-season games (dating back to last season), Notre Dame has not committed more than 19 turnovers in a game, including 15 or fewer in its last four outings.

GAME 3

#3/3 Maryland 75, #23/25 Notre Dame 59 Preseason WNIT — Semifinal November 16, 2007 Comcast Center (College Park, Md.)

Notre Dame (59)

| Player     | min | fg-a  | 3fg-a | ft-a | reb | ast | pf | tp |
|------------|-----|-------|-------|------|-----|-----|----|----|
| Williamson | 14  | 2-3   | 0-0   | 0-0  | 1   | 2   | 1  | 4  |
| Gaines     | 27  | 3-10  | 0-3   | 0-1  | 2   | 2   | 1  | 6  |
| Allen      | 26  | 7-15  | 1-5   | 1-1  | 5   | 1   | 1  | 16 |
| Barlow     | 12  | 0-1   | 0-1   | 2-2  | 0   | 0   | 3  | 2  |
| Schrader   | 33  | 5-13  | 0-0   | 0-3  | 8   | 0   | 1  | 10 |
| Peters     | 34  | 6-15  | 0-0   | 0-0  | 6   | 0   | 0  | 12 |
| Mallory    | 17  | 0-5   | 0-3   | 1-2  | 1   | 1   | 2  | 1  |
| Lechlitner | 20  | 2-5   | 0-0   | 0-0  | 0   | 1   | 2  | 4  |
| Bruszewski | 11  | 2-8   | 0-0   | 0-0  | 7   | 2   | 3  | 4  |
| D'Amico    | 6   | 0-0   | 0-0   | 0-0  | 0   | 0   | 0  | 0  |
| Team       |     |       |       |      | 5   |     |    |    |
| Totals     | 200 | 27-75 | 1-12  | 4-9  | 35  | 9   | 14 | 59 |

Maryland (75)

| Player     | min | fg-a  | 3fg-a | ft-a | reb | ast | pf | tp |
|------------|-----|-------|-------|------|-----|-----|----|----|
| Coleman    | 33  | 4-13  | 4-7   | 0-0  | 8   | 4   | 2  | 12 |
| Perry      | 29  | 1-5   | 0-0   | 1-2  | 8   | 0   | 4  | 3  |
| Strickland | 23  | 3-8   | 2-4   | 0-0  | 5   | 1   | 1  | 8  |
| Harper     | 29  | 6-9   | 0-0   | 5-5  | 13  | 3   | 2  | 17 |
| Toliver    | 34  | 10-15 | 5-7   | 0-0  | 2   | 7   | 4  | 25 |
| Lyons      | 9   | 0-0   | 0-0   | 0-0  | 1   | 0   | 0  | 0  |
| Newman     | 28  | 2-3   | 1-1   | 1-1  | 4   | 3   | 2  | 6  |
| Mingo      | 15  | 1-4   | 0-1   | 2-2  | 4   | 0   | 1  | 4  |
| Team       |     |       |       |      | 1   |     |    |    |
| Totals     | 200 | 27-57 | 12-20 | 9-10 | 46  | 18  | 16 | 75 |
|            |     |       |       |      |     |     |    |    |

Notre Dame 32 27 - 59 Maryland 38 37 - 75

FG Pct: Notre Dame 36.0, Maryland 47.4. 3-PT FG Pct: Notre Dame 8.3, Maryland 60.0. FT Pct: Notre Dame 44.4, Maryland 90.0. Turnovers: Notre Dame 3, Maryland 15. Blocked Shots: Notre Dame 3 (Peters 2), Maryland 5 (Harper 3). Steals: Notre Dame 7 (Mallory 3), Maryland 0. Attendance: 5,596.

NOTES: Notre Dame suffers just its second loss in 11 Preseason WNIT games all-time; both losses have comes in the tournament semifinals at the hands of the nation's third-ranked team (Tennessee in 1996; Maryland in 2007) ... the Irish also lose for just the third time in 21 regular-season tournament games, dating back to the start of the 1996-97 season (the other loss came in overtime at 20th-ranked Colorado in the 2003 WBCA Classic title game) ... Notre Dame set a school record with only three turnovers against Maryland, two of which occurred on offensive fouls; the previous school record for fewest giveaways was six on Feb. 12, 2006 at DePaul ... Maryland also became the first Irish opponent ever to go an entire game without a single steal ... the Terrapins are one of 11 other NCAA champions Notre Dame has played at some point (either before or after they won the title); Baylor (2005) remains the only national champion the Irish have never faced ... Notre Dame is 15-16 (484) all-time in road openers — 12-9 (.571) in the Muffet McGraw era — and has lost its first road test the past two seasons ... freshman forward Devereaux Peters registered her first career double-digit scoring game ... sophomore guard Ashley Barlow had an abbreviated night, first getting saddled with a pair of fouls two seconds apart in the opening 2:16, then leaving for good when she was shaken up in a collision under the basket midway through the second half.







## 2007-08 Notre Dame Women's Basketball Box Scores

GAME

#23/24 Notre Dame 94, Central Michigan 41 November 20, 2007 Rose Arena (Mount Pleasant, Mich.)

Notre Dame (94)

| Player     | min | fg-a  | 3fg-a | ft-a  | reb | ast | pf | tp |
|------------|-----|-------|-------|-------|-----|-----|----|----|
| Williamson | 9   | 3-6   | 0-0   | 0-0   | 2   | 1   | 1  | 6  |
| Gaines     | 26  | 5-8   | 1-1   | 0-0   | 1   | 3   | 1  | 11 |
| Allen      | 28  | 2-6   | 0-1   | 2-2   | 7   | 2   | 2  | 6  |
| Barlow     | 18  | 5-9   | 0-1   | 2-3   | 11  | 1   | 3  | 12 |
| Schrader   | 24  | 5-8   | 0-0   | 0-2   | 5   | 1   | 0  | 10 |
| Tsipis     | 6   | 0-1   | 0-0   | 2-2   | 1   | 1   | 0  | 2  |
| Peters     | 14  | 2-4   | 0-0   | 0-0   | 7   | 2   | 2  | 4  |
| Mallory    | 16  | 3-6   | 2-5   | 0-0   | 4   | 1   | 4  | 8  |
| Lechlitner | 23  | 4-8   | 1-4   | 3-3   | 3   | 3   | 2  | 12 |
| Bruszewski | 20  | 6-9   | 0-0   | 1-2   | 4   | 1   | 2  | 13 |
| D'Amico    | 16  | 3-3   | 0-0   | 4-5   | 4   | 1   | 0  | 10 |
| Team       |     |       |       |       | 3   |     |    |    |
| Totals     | 200 | 38-68 | 4-12  | 14-19 | 52  | 17  | 17 | 94 |

Central Michigan (41)

| min | fg-a                            | 3fg-a   | ft-a   | reb   | ast  | pf  | tp   |
|-----|---------------------------------|---|--|---|--|---|--|
| 19  | 1-2                             | 0-0   | 0-0  | 5   | 0  | 4   | ż  |
| 27  | 3-8                             | 0-1   | 1-1  | 2   | 1  | 2   | 7  |
| 22  | 4-11                            | 0-3   | 0-1  | 5   | 0  | 2   | 8  |
| 36  | 0-7                             | 0-3   | 1-3  | 2   | 0  | 1   | 1  |
| 21  | 1-6                             | 0-3   | 4-4  | 2   | 2  | 1   | 6  |
| 9   | 0-3                             | 0-1   | 0-0  | 0   | 0  | 0   | 0  |
| 16  | 3-7                             | 1-2   | 0-2  | 1   | 0  | 0   | 7  |
| 28  | 3-14                            | 0-0   | 0-0  | 9   | 0  | 4   | 6  |
| 18  | 2-4                             | 0-0   | 0-0  | 3   | 0  | 4   | 4  |
| 4   | 0-1                             | 0-0   | 0-0  | 0   | 0  | 1   | 0  |
|     |                                 |   |  | 3   |  |   |  |
| 200 | 17-63                           | 1-13  | 6-11   | 32  | 3  | 19  | 41   |
|     | min 19 27 22 36 21 9 16 28 18 4 | min fg-a  19 1-2 27 3-8 22 4-11 36 0-7 21 1-6 9 0-3 16 3-7 28 3-14 18 2-4 4 0-1 | min         fg-a         3fg-a           19         1-2         0-0           27         3-8         0-1           22         4-11         0-3           36         0-7         0-3           21         1-6         0-3           9         0-3         0-1           16         3-7         1-2           28         3-14         0-0           18         2-4         0-0           4         0-1         0-0 | min         fg-a         3fg-a         ft-a           19         1-2         0-0         0-0           27         3-8         0-1         1-1           22         4-11         0-3         0-1           36         0-7         0-3         1-3           21         1-6         0-3         4-4           9         0-3         0-1         0-0           16         3-7         1-2         0-2           28         3-14         0-0         0-0           18         2-4         0-0         0-0           4         0-1         0-0         0-0 | min         fg-a         3fg-a         ft-a         reb           19         1-2         0-0         0-0         5           27         3-8         0-1         1-1         1-2           22         4-411         0-3         0-1         5           36         0-7         0-3         1-3         2           21         1-6         0-3         4-4         2           9         0-3         0-1         0-0         0           16         3-7         1-2         0-2         1           28         3-14         0-0         0-0         9           18         2-4         0-0         0-0         3           4         0-1         0-0         0-0         3 | min         fg-a         3fg-a         ft-a         reb         ast           19         1-2         0-0         0-0         5         0           27         3-8         0-1         1-1         2         1           22         4-11         0-3         0-1         5         0           36         0-7         0-3         1-3         2         0           21         1-6         0-3         4-4         2         2           9         0-3         0-1         0-0         0         0           16         3-7         1-2         0-2         1         0           28         3-14         0-0         0-0         9         0           18         2-4         0-0         0-0         3         0           4         0-1         0-0         0-0         3         0 | min         fg-a         3fg-a         ft-a         reb         ast         pf           19         1-2         0-0         0-0         5         0         4           27         3-8         0-1         1-1         2         1         2           22         4-11         0-3         0-1         5         0         2           36         0-7         0-3         1-3         2         0         1           21         1-6         0-3         4-4         2         2         1           9         0-3         0-1         0-0         0         0         0           16         3-7         1-2         0-2         1         0         0           28         3-14         0-0         0-0         9         0         4           18         2-4         0-0         0-0         3         0         4           4         0-1         0-0         0-0         3         0         4 |

Notre Dame 48 46 - 94 Central Michigan 19 22 - 41

FG Pct: Notre Dame 55.9, Central Michigan 27.0. 3-PT FG Pct: Notre Dame 33.3, Central Michigan 7.7. FT Pct: Notre Dame 73.7, Central Michigan 54.5. Turnovers: Notre Dame 15, Central Michigan 2. Blocked Shots: Notre Dame 8 (Peters 3), Central Michigan 2. Steals: Notre Dame 10 (Schrader 3), Central Michigan 3. Attendance: 771.

NOTES: The 53-point win was the largest for Notre Dame since March 4, 2001, when the Irish defeated Georgetown, 89-33 in a BIG EAST Conference Championship quarterfinal at Storrs, Conn. ... the winning margin also is the second-largest ever recorded by a Notre Dame squad on an opponent's floor — largest of the 21-year Muffet McGraw era — and exceeded only by an 84-27 win at Valparaiso on Jan. 21, 1982... the Irish posted their highest point total in a true road game since Jan. 30, 1998, when they posted a 97-59 win at Providence ... Notre Dame had six double-figure scorers in a game for the first time since Nov. 12, 2004, when the Irish labels and six double-figure scorers in a game for the first time since Nov. 12, 2004, when the Irish labels and six double-figure scores. also had six double-digit producers against Illinois State in the first round of the Preseason WNIT at the Joyce Center ... Notre Dame shot a blistering .559 from the field, its best field goal percentage since Jan. 4, 2006, when the Irish shot an even 56 percent in a 66-63 loss at St. John's ... Notre Dame held an opposing team without a single double-digit scorer for the first time since Jan. 2, 2005, when the Irish defeated Seton Hall, 54-33 at the Joyce Center (SHU's leading scorer that night was Heta Korpivaara with seven points)... Notre Dame allowed only 41 points, its best defensive effort since March 1, 2005 (a 41-35 win at Seton Hall)... CMU's 19 first-half points matched last year's season-low by a Notre Dame opponent, established by Prairie View A&M on Dec. 28, 2006 at the ce Center ... the Irish picked up their 15th consecutive win over a Mid-American Conference opponent, a streak that dates back to 1995 ... Notre Dame continued an impressive run of balanced production, as freshman forward Becca Bruszewski became the sixth different player (counting both exhibitions) to lead the team in scoring this season; what's more, sophomore guard Ashley Barlow became the fifth different Irish player to lead the squad in rebounding (only freshman forward Devereaux Peters has had multiple team-high rebounding nights vs. Hillsdale and Western Kentucky) ... Barlow's 11 rebounds were a career high, one more than her previous best that she'd set twice before (most recently vs. California on March 18, 2007 in the first round of the NCAA vs. California on March 18, 2007 in the first round of the NCAA Tournament) ... Barlow's double-double was the second of her career, following a 19-point, 10-rebound effort in an overtime win vs. Bowling Green on Nov. 13, 2006 at the Joyce Center ... senior guard Tulyah Gaines knocked down her first career three-pointer at Central Michigan ... in each of Notre Dame's three wins this season, the Irish have not trailed for a single second, and have been tied for a total of 22 seconds after the first basket has been second (3 are MWLL an Nov. 12). scored (3-3 vs. WKU on Nov. 13).



#23/24 Notre Dame 88, Boston College 58 November 24, 2007 Joyce Center (Notre Dame, Ind.)

**Boston College (58)** 

| Player     | mın | tg-a  | 3tg-a | tt-a  | reb | ast | pt | tp |  |
|------------|-----|-------|-------|-------|-----|-----|----|----|--|
| Miles      | 12  | 2-4   | 1-1   | 0-0   | 1   | 2   | 1  | 5  |  |
| Swords     | 34  | 3-7   | 0-0   | 5-6   | 9   | 1   | 4  | 11 |  |
| Brown      | 29  | 3-9   | 0-3   | 2-2   | 4   | 1   | 4  | 8  |  |
| Thoman     | 13  | 1-2   | 0-0   | 0-0   | 1   | 1   | 3  | 2  |  |
| Picco      | 25  | 1-4   | 0-2   | 0-0   | 0   | 2   | 0  | 2  |  |
| Jones      | 10  | 0-0   | 0-0   | 0-0   | 1   | 2   | 1  | 0  |  |
| Pratt      | 4   | 0-1   | 0-1   | 0-0   | 1   | 0   | 0  | 0  |  |
| Kentish    | 2   | 0-0   | 0-0   | 0-0   | 0   | 0   | 0  | 0  |  |
| Rusin      | 19  | 2-4   | 0-0   | 1-2   | 3   | 0   | 1  | 5  |  |
| Johnson    | 26  | 0-5   | 0-1   | 7-8   | 3   | 3   | 4  | 7  |  |
| Whitehurst | 2   | 0-0   | 0-0   | 0-0   | 1   | 0   | 1  | 0  |  |
| Murphy     | 22  | 7-12  | 0-0   | 4-4   | 10  | 1   | 4  | 18 |  |
| Wilson     | 2   | 0-0   | 0-0   | 0-0   | 0   | 0   | 0  | 0  |  |
| Team       |     |       |       |       | 6   |     |    |    |  |
| Totals     | 200 | 19-48 | 1-8   | 19-22 | 40  | 13  | 23 | 58 |  |

Notre Dame (88)

| Player     | min | fg-a  | 3fg-a | ft-a  | reb | ast | pf | tp |
|------------|-----|-------|-------|-------|-----|-----|----|----|
| D'Amico    | 14  | 2-4   | 0-0   | 0-0   | 4   | 1   | 1  | 4  |
| Gaines     | 24  | 3-5   | 0-0   | 0-0   | 0   | 3   | 3  | 6  |
| Allen      | 29  | 5-12  | 0-2   | 5-6   | 1   | 8   | 1  | 15 |
| Barlow     | 24  | 4-9   | 1-3   | 4-4   | 7   | 3   | 2  | 13 |
| Schrader   | 28  | 7-12  | 0-0   | 2-6   | 8   | 1   | 1  | 16 |
| Tsipis     | 3   | 0-0   | 0-0   | 0-0   | 0   | 0   | 0  | 0  |
| Peters     | 18  | 2-4   | 0-0   | 0-0   | 2   | 3   | 3  | 4  |
| Mallory    | 14  | 4-10  | 2-6   | 3-4   | 1   | 0   | 1  | 13 |
| Lechlitner | 22  | 1-6   | 0-2   | 0-0   | 3   | 1   | 0  | 2  |
| Bruszewski | 11  | 4-5   | 0-0   | 2-5   | 5   | 0   | 3  | 10 |
| Williamson | 13  | 2-6   | 0-0   | 1-2   | 5   | 0   | 3  | 5  |
| Team       |     |       |       |       | 1   |     |    |    |
| Totals     | 200 | 34-73 | 3-13  | 17-27 | 37  | 20  | 18 | 88 |

Boston College 30 28 - 58 Notre Dame 46 42 - 88

FG Pct: Boston College 39.6, Notre Dame 46.6. 3-PT FG Pct: Boston College 12.5, Notre Dame 23.1. FT Pct: Boston College 86.4, Notre Dame 63.0. Turnovers: Boston College 33, Notre Dame 13. Blocked Shots: Boston College 2, Notre Dame 2. Steals: Boston College 5 (Brown 2), Notre Dame 21 (Allen 5). Attendance: 5,960.

NOTES: Notre Dame posts its largest win in the 16-game series with Boston College, topping an 80-51 victory on Jan. 6, 1996. The Irish improve to 11-5 all-time against the Eagles, including an 8-0 record at the Joyce Center ... Notre Dame has yet to trail in any of its four wins this season, three of which have come by 30+points (and ND had a 32-point lead midway through the second half of its 78-59 win over Western Kentucky on Nov. 13) ... the Irish now are 19-1 (.950) at home against current ACC members in the Muffet McGraw era (1987-present) ... Notre Dame had five double-figure scorers for the second consecutive game ... the Irish forced a season-high 33 turnovers, their best effort since Feb. 25, 2004, when they caused 37 turnovers in a 93-58 home win over #21/19 Miami (Fla.) ... Notre Dame had a season-high 21 steals, the most thefts for the Irish in a game since Dec. 13, 1997, when they had 22 steals in a 73-50 win over South Florida at the Joyce Center (school record is 29, set twice and most recently on Jan. 31, 1992 at Saint Louis) ... Notre Dame has not committed more than 15 turnovers in a game this season and has had a positive assist-to-turnover ratio in four of five games (only blemish was Nov. 13 vs. WKU) ... since Maryland made 12-of-20 three-point ers in Notre Dame's only loss on Nov. 16, the Irish have held their last two opponents (Central Michigan and Boston College) to a combined 2-of-21 (.095) from beyond the arc ... junior guard Lindsay Schrader became the first Irish player this season to lead the team in scoring more than once — Notre Dame had seen four different players lead it in scoring in its first four games ... senior guard Charel Allen moved into 19th place on the Irish all-time scoring list with 1,114 points, passing Danielle Green (1,106 from 1995-2000), who happened to be in attendance at the BC game ... Allen also recorded a career-high eight assists, two more than her previous best that she set twice (most recently at Villanova on Feb. 13, 2007) ... freshman guard Brittany



# \*1 Tulyah Gaines

Guard • 5-7 • Sr.-3V • North Las Vegas, Nev. (Cheyenne HS)

## **Honors/Awards**

◆ Team tri-captain

## 2007-08 Highlights

- Has started past 47 games for Irish (including all five this year) ... averaging 7.2 points and team-high 3.6 assists per game with 3.00 assist/turnover ratio this season ... ranks 12th in BIG EAST in assists and tied for fifth in assist/turnover ratio.
- Logged seven points and five assists in season opener vs. Miami (Ohio).
- Registered six points and five assists (no turnovers) in win over Western Kentucky.
- Scored six points and had two assists (no turnovers) at No. 3 Maryland.
- Tossed in 11 points (including first career three-pointer) and game-high three assists at Central Michigan.
- Credited with six points and three assists (no turnovers) vs. Boston College.



## **Career Highs**

#### **Points**

Career......27 vs. Cincinnati (1/10/07)

#### Rebounds

Career......... 11 at Cincinnati (2/25/06)

#### Assists

Career....9, twice (MR: vs. Syracuse, 1/20/07)

#### **Field Goals**

Career.....8, three times (MR: vs. Cincinnati, 1/10/07)

#### **Field Goal Attempts**

Career.... 15 vs. Bowling Green (11/13/06)

### **Three-Point Field Goals**

Career.... 1 at Central Michigan (11/20/07)

#### **Three-Point Field Goal Attempts**

Career......... 3 at Maryland (11/16/07)

#### Free Throws

Career........... 11 vs. Cincinnati (1/10/07)

#### Free Throw Attempts

Career....12, twice (MR: vs. Cincinnati, 1/10/07)

#### Steals

Career..... 5 vs. IUPUI (12/16/06)

## **Blocked Shots**

Career.....2 at DePaul (2/26/07)

#### Minutes Played

Career...... 40 at Tennessee (12/30/06)

## **Miscellaneous**

| Double-doubles                  | 1/0    |
|---------------------------------|--------|
| Double-figure scoring games     | . 19/1 |
| 20-point games                  | 3/0    |
| Double-figure assist games      | 0/0    |
| 5-assist games                  | . 18/2 |
| 5-steal games                   | 1/0    |
| (noted in season/career format) |        |

## **Gaines' Career Statistics**

| Season  | GP-GS | MinAvg.   | FG-FGA  | Pct. | 3FG-3FGA | Pct. | FT-FTA  | Pct. | Off | Def | Tot | Avg. | PF-DQ | Α   | Т   | В | S   | Pts | Avg. |
|---------|-------|-----------|---------|------|----------|------|---------|------|-----|-----|-----|------|-------|-----|-----|---|-----|-----|------|
| 2004-05 | 29-0  | 398-13.7  | 21-63   | .333 | 0-0      | .000 | 27-42   | .643 | 17  | 40  | 57  | 2.0  | 39-0  | 31  | 56  | 1 | 24  | 69  | 2.4  |
| 2005-06 | 29-20 | 618-21.3  | 42-108  | .389 | 0-0      | .000 | 59-88   | .670 | 29  | 65  | 94  | 3.2  | 59-0  | 50  | 65  | 2 | 28  | 143 | 4.9  |
| 2006-07 | 32-32 | 972-30.4  | 103-237 | .435 | 0-8      | .000 | 101-124 | .815 | 21  | 60  | 81  | 2.5  | 93-3  | 125 | 113 | 4 | 66  | 307 | 9.6  |
| 2007-08 | 5-5   | 127-25.4  | 16-35   | .457 | 1-4      | .250 | 3-7     | .429 | 1   | 7   | 8   | 1.6  | 7-0   | 18  | 6   | 0 | 5   | 36  | 7.2  |
| TOTALS  | 95-57 | 2115-22.3 | 182-443 | .411 | 1-12     | .083 | 190-261 | .728 | 68  | 172 | 240 | 2.5  | 198-3 | 224 | 240 | 7 | 123 | 555 | 5.8  |

#### 2007-08 Game-By-Game Statistics — Tulyah Gaines Min FG-FGA 3FG-FGA FT-FTA Off Def Tot PF Blk **Date Opponent** TO StI Pts 0-0 N9 Miami (Ohio)<sup>1</sup>^ 3-8 1-4 N13 Western Kentucky<sup>1</sup>^ 2-4 0-0 2-2 N16 @ #3 Maryland<sup>1</sup>^ 0-3 3-10 0-1 0-0 N20 @ Central Michigan^ 5-8 1-1 N24 Boston College^ 3-5 0-0 0-0 N27 Canisius

## **Gaines in the BIG EAST Conference**

| Season  | GP-GS | MinAvg.   | FG-FGA | Pct. | 3FG-3FGA | Pct. | FT-FTA  | Pct. | Off | Def | Tot | Avg. | PF-DQ | Α   | Т   | В | s  | Pts | Avg. |
|---------|-------|-----------|--------|------|----------|------|---------|------|-----|-----|-----|------|-------|-----|-----|---|----|-----|------|
| 2004-05 | 16-0  | 221-13.8  | 11-33  | .333 | 0-0      | .000 | 11-19   | .579 | 10  | 25  | 35  | 2.2  | 21-0  | 17  | 24  | 1 | 13 | 33  | 2.1  |
| 2005-06 | 16-14 | 380-23.8  | 23-61  | .377 | 0-0      | .000 | 34-50   | .680 | 18  | 38  | 56  | 3.5  | 37-0  | 35  | 39  | 1 | 17 | 80  | 5.0  |
| 2006-07 | 16-16 | 487-30.4  | 48-118 | .407 | 0-0      | .000 | 55-65   | .846 | 13  | 32  | 45  | 2.8  | 41-2  | 70  | 47  | 3 | 37 | 151 | 9.4  |
| TOTALS  | 48-30 | 1088-22.7 | 82-212 | .387 | 0-0      | .000 | 100-134 | .746 | 41  | 95  | 136 | 2.8  | 99-2  | 122 | 110 | 5 | 67 | 264 | 5.5  |

 <sup>=</sup> indicates BIG EAST Conference game // ^ = indicates game started
 1 = Preseason WNIT (semifinalist)

# \*2 Charel Allen

Guard • 5-11 • Sr.-3V • Monessen, Pa. (Monessen HS)

## **Honors/Awards**

- ◆ Team tri-captain
- Preseason WNIT All-Tournament Team
- ◆ State Farm Wade Trophy/John R. Wooden Award preseason watch lists
- Preseason All-America (The Sporting News second team; CSTV.com honorable mention)
- Preseason All-BIG EAST Conference

## 2007-08 Highlights

- ◆ Started all five games, averaging 12.2 points and 5.0 rebounds per game (third on team in both categories) ... also ranks 30th in BIG EAST in scoring, eighth in assist/turnover ratio (2.13) and tied for 11th in steals (team-high 2.0 per game).
- Collected eight points, six rebounds and four assists in season opener vs. Miami (Ohio)
   ... first single-digit scoring game since Jan. 27, 2007 at Connecticut (8 pts).
- Returned to double figures with 16 points, six rebounds and four steals against Western Kentucky.
- Scored team-high 16 points and grabbed five rebounds at No. 3 Maryland.
- Had six points and seven rebounds at Central Michigan.
- ◆ Logged 15 points, career-high eight assists and career-high-tying five steals against Boston College; also appeared in 100th career game.

## **Allen In The Notre Dame Career Record Book**

- 19th in scoring (1,114 points; next up is Courtney LaVere (1,150 points from '02-06))
- ♦ 8th in free throw percentage (.785; next up is Karen Robinson (.797 from '87-91))
- Only 11 rebounds shy of 500 for her career would become 18th player in school history with 1,000 career points and 500 career rebounds



## **Career Highs**

#### **Points**

Career......31 vs. St. John's (1/16/07)

#### Rebounds

Career......13 vs. DePaul (2/11/07)

#### **Assists**

Career.... 8 vs. Boston College (11/24/07)

#### **Field Goals**

Career......14 vs. St. John's (1/16/07)

#### **Field Goal Attempts**

Career.....20, five times (MR: at Villanova, 2/13/07)

#### **Three-Point Field Goals**

Career....4 vs. North Carolina (3/20/07)

### Three-Point Field Goal Attempts

Career.... 7, three times (MR: vs. Rutgers, 2/24/07)

#### Free Throws

Career......9 vs. West Virginia (2/4/07)

#### Free Throw Attempts

Career..... 10 vs. West Virginia (2/4/07)

#### Steals

Career.... 5, four times (MR: vs. BC, 11/24/07)

#### **Blocked Shots**

Career......3 vs. South Florida (3/4/06)

#### Minutes Played

Career.... 40 vs. Bowling Green (11/13/06)

### **Miscellaneous**

| Double-doubles3/0                |
|----------------------------------|
| Double-figure scoring games 55/3 |
| 20-point games11*/0              |
| Double-figure rebound games 3/0  |
| 5-assist games 5/1               |
| 5-steal games4/1                 |
| (noted in season/career format)  |

<sup>\* -</sup> includes one 30-point game

## **Allen's Career Statistics**

| Season  | GP-GS  | MinAvg.   | FG-FGA   | Pct. | 3FG-3FGA | Pct. | FT-FTA  | Pct. | Off | Def | Tot | Avg. | PF-DQ | Α   | Т   | В  | S   | Pts  | Avg. |
|---------|--------|-----------|----------|------|----------|------|---------|------|-----|-----|-----|------|-------|-----|-----|----|-----|------|------|
| 2004-05 | 33-0   | 794-24.1  | 87-199   | .437 | 7-16     | .438 | 72-85   | .847 | 48  | 89  | 137 | 4.2  | 63-1  | 47  | 60  | 11 | 39  | 253  | 7.7  |
| 2005-06 | 30-1   | 737-24.6  | 104-285  | .365 | 15-57    | .263 | 32-53   | .604 | 39  | 91  | 130 | 4.3  | 45-0  | 39  | 41  | 16 | 41  | 255  | 8.5  |
| 2006-07 | 32-32  | 1082-33.8 | 213-491  | .434 | 26-85    | .306 | 93-111  | .838 | 63  | 134 | 197 | 6.2  | 67-1  | 69  | 77  | 18 | 63  | 545  | 17.0 |
| 2007-08 | 5-5    | 136-27.2  | 26-61    | .426 | 1-11     | .091 | 8-12    | .667 | 8   | 17  | 25  | 5.0  | 7-0   | 17  | 8   | 1  | 10  | 61   | 12.2 |
| TOTALS  | 100-38 | 2749-27.5 | 430-1036 | .415 | 49-169   | .290 | 205-261 | .785 | 158 | 331 | 489 | 4.9  | 182-2 | 172 | 186 | 46 | 153 | 1114 | 11.1 |

| 2007-08 Game-By-Gam                 | e Statis | tics — Cl | harel Alle | n      |     |     |     |    |   |    |     |     |     |
|-------------------------------------|----------|-----------|------------|--------|-----|-----|-----|----|---|----|-----|-----|-----|
| Date Opponent                       | Min      | FG-FGA    | 3FG-FGA    | FT-FTA | Off | Def | Tot | PF | Α | то | Blk | Stl | Pts |
| N9 Miami (Ohio)1^                   | 20       | 4-10      | 0-0        | 0-1    | 3   | 3   | 6   | 3  | 4 | 2  | 0   | 1   | 8   |
| N13 Western Kentucky <sup>1</sup> ^ | 33       | 8-18      | 0-3        | 0-2    | 1   | 5   | 6   | 0  | 2 | 4  | 1   | 4   | 16  |
| N16 @ #3 Maryland <sup>1</sup> ^    | 26       | 7-15      | 1-5        | 1-1    | 2   | 3   | 5   | 1  | 1 | 0  | 0   | 0   | 16  |
| N20 @ Central Michigan^             | 28       | 2-6       | 0-1        | 2-2    | 2   | 5   | 7   | 2  | 2 | 0  | 0   | 0   | 6   |
| N24 Boston College^                 | 29       | 5-12      | 0-2        | 5-6    | 0   | 1   | 1   | 1  | 8 | 2  | 0   | 5   | 15  |
| N27 Canicius                        |          |           |            |        |     |     |     |    |   |    |     |     |     |

## **Allen in the BIG EAST Conference**

| Season  | GP-GS | MinAvg.   | FG-FGA  | Pct. | 3FG-3FGA | Pct. | FT-FTA | Pct. | Off | Def | Tot | Avg. | PF-DQ | Α  | Т  | В  | s  | Pts | Avg. |
|---------|-------|-----------|---------|------|----------|------|--------|------|-----|-----|-----|------|-------|----|----|----|----|-----|------|
| 2004-05 | 16-0  | 403-25.2  | 50-97   | .515 | 4-7      | .571 | 32-38  | .842 | 26  | 51  | 77  | 4.8  | 24-0  | 22 | 31 | 2  | 18 | 136 | 8.5  |
| 2005-06 | 16-1  | 412-25.8  | 66-179  | .369 | 10-36    | .278 | 10-22  | .455 | 24  | 42  | 66  | 4.1  | 21-0  | 19 | 21 | 11 | 25 | 152 | 9.5  |
| 2006-07 | 16-16 | 538-33.6  | 120-270 | .444 | 12-37    | .324 | 56-65  | .862 | 41  | 71  | 112 | 7.0  | 33-1  | 39 | 36 | 11 | 28 | 308 | 19.3 |
| TOTALS  | 48-17 | 1353-28.2 | 236-546 | .432 | 26-80    | .325 | 98-125 | .784 | 91  | 164 | 255 | 5.3  | 78-1  | 80 | 88 | 24 | 71 | 596 | 12.4 |

N27 Canisius

• = indicates BIG EAST Conference game // ^ = indicates game started

1 = Preseason WNIT (semifinalist)

# \*11 Amanda Tsipis

Guard • 5-9 • Sr.-3V • Perry, Ohio (Perry HS)

## **Honors/Awards**

Team tri-captain

## 2007-08 Highlights

- ◆ Has appeared in four games, averaging 1.3 points and 0.5 rebounds per game.
- Played five minutes in season opener vs. Miami (Ohio), scoring career-high three points and grabbing a rebound.
- ◆ Did not score (0-1 3FG) in two minutes against Western Kentucky.
- Tallied two points (2-2 FT), one rebound, one assist and one steal at Central Michigan.
- Played three minutes vs. Boston College.



## **Career Highs**

#### **Points**

Career..... 3 vs. Miami (Ohio) (11/9/07)

#### Rebounds

Career.....2 vs. Prairie View (12/28/06)

#### Assists

Career.... 1, twice (MR: at C. Michigan, 11/20/07)

#### **Field Goals**

Career.....1, four times (MR: vs. Miami (Ohio), 11/9/07)

#### Field Goal Attempts

Career.....2 vs. St. John's (1/16/07)

#### **Three-Point Field Goals**

Career.....None

#### **Three-Point Field Goal Attempts**

Career......2 vs. St. John's (1/16/07)

#### Free Throws

Career.....2, three times (MR: at C. Michigan, 11/20/07)

#### Free Throw Attempts

Career....2, four times (MR: at C. Michigan, 11/20/07)

#### Steals

Career.....2 vs. W. Michigan (11/19/06)

#### **Blocked Shots**

Career.....None

#### Minutes Played

Career.....7 vs. Prairie View (12/28/06)

### Miscellaneous

| Double-doubles                  | 0/0 |
|---------------------------------|-----|
| Double-figure scoring games     | 0/0 |
| 20-point games                  | 0/0 |
| Double-figure assist games      | 0/0 |
| 5-assist games                  | 0/0 |
| 5-steal games                   | 0/0 |
| (noted in season/career format) |     |

## **Tsipis' Career Statistics**

| Season  | GP-GS | MinAvg. | FG-FGA | Pct. | 3FG-3FGA | Pct. | FT-FTA | Pct.  | Off | Def | Tot | Avg. | PF-DQ | Α | Т | В | s | Pts | Avg. |
|---------|-------|---------|--------|------|----------|------|--------|-------|-----|-----|-----|------|-------|---|---|---|---|-----|------|
| 2004-05 | 12-0  | 32-2.7  | 2-5    | .400 | 0-0      | .000 | 2-2    | 1.000 | 1   | 0   | 1   | 0.1  | 1-0   | 1 | 2 | 0 | 0 | 6   | 0.5  |
| 2005-06 | 7-0   | 14-2.0  | 0-1    | .000 | 0-1      | .000 | 0-0    | .000  | 0   | 0   | 0   | 0.0  | 1-0   | 0 | 0 | 0 | 0 | 0   | 0.0  |
| 2006-07 | 16-0  | 28-1.8  | 1-4    | .250 | 0-3      | .000 | 2-2    | 1.000 | 2   | 0   | 2   | 0.1  | 2-0   | 0 | 1 | 0 | 2 | 4   | 0.3  |
| 2007-08 | 4-0   | 16-4.0  | 1-3    | .333 | 0-1      | .000 | 3-4    | .750  | 1   | 1   | 2   | 0.5  | 1-0   | 1 | 1 | 0 | 1 | 5   | 1.3  |
| TOTALS  | 39-0  | 90-2.3  | 4-13   | .308 | 0-5      | .000 | 7-8    | .875  | 4   | 1   | 5   | 0.1  | 5-0   | 2 | 4 | 0 | 3 | 15  | 0.4  |

| 2007-08 Game-By-Gam               | e Statis | tics — Aı   | manda Ts | ipis   |     |     |     |    |   |    |     |     |     |
|-----------------------------------|----------|-------------|----------|--------|-----|-----|-----|----|---|----|-----|-----|-----|
| Date Opponent                     | Min      | FG-FGA      | 3FG-FGA  | FT-FTA | Off | Def | Tot | PF | Α | то | Blk | Stl | Pts |
| N9 Miami (Ohio) <sup>1</sup>      | 5        | 1-1         | 0-0      | 1-2    | 1   | 0   | 1   | 1  | 0 | 0  | 0   | 0   | 3   |
| N13 Western Kentucky <sup>1</sup> | 2        | 0-1         | 0-1      | 0-0    | 0   | 0   | 0   | 0  | 0 | 1  | 0   | 0   | 0   |
| N16 @ #3 Maryland <sup>1</sup>    |          | Did not pla | ıy       |        |     |     |     |    |   |    |     |     |     |
| N20 @ Central Michigan            | 6        | 0-1         | 0-0      | 2-2    | 0   | 1   | 1   | 0  | 1 | 0  | 0   | 1   | 2   |
| N24 Boston College                | 3        | 0-0         | 0-0      | 0-0    | 0   | 0   | 0   | 0  | 0 | 0  | 0   | 0   | 0   |
| N27 Canisius                      |          |             |          |        |     |     |     |    |   |    |     |     |     |

Valusius
 = indicates BIG EAST Conference game // ^ = indicates game started
 1 = Preseason WNIT (semifinalist)

**Tsipis in the BIG EAST Conference** 


| Season  | GP-GS | MinAvg. | FG-FGA | Pct. | 3FG-3FGA | Pct. | FT-FTA | Pct.  | Off | Def | Tot | Avg. | PF-DQ | Α | Т | В | s | Pts | Avg. |
|---------|-------|---------|--------|------|----------|------|--------|-------|-----|-----|-----|------|-------|---|---|---|---|-----|------|
| 2004-05 | 4-0   | 11-2.8  | 1-3    | .333 | 0-0      | .000 | 0-0    | .000  | 1   | 0   | 1   | 0.3  | 1-0   | 0 | 2 | 0 | 0 | 2   | 0.5  |
| 2005-06 | 3-0   | 4-1.3   | 0-0    | .000 | 0-0      | .000 | 0-0    | .000  | 0   | 0   | 0   | 0.0  | 1-0   | 0 | 0 | 0 | 0 | 0   | 0.0  |
| 2006-07 | 10-0  | 11-1.1  | 0-3    | .000 | 0-3      | .000 | 2-2    | 1.000 | 0   | 0   | 0   | 0.0  | 1-0   | 0 | 1 | 0 | 0 | 2   | 0.2  |
| TOTALS  | 17-0  | 26-1.5  | 1-6    | .167 | 0-3      | .000 | 2-2    | 1.000 | 1   | 0   | 1   | 0.3  | 3-0   | 0 | 3 | 0 | 0 | 4   | 0.2  |

## \*14 Devereaux Peters

Forward • 6-2 • Fr.-HS • Chicago, Ill. (Fenwick HS)

## 2007-08 Highlights

- ◆ Has seen action in all five games as a reserve, averaging 6.0 points and team highs of 6.2 rebounds and 2.6 blocks per game ... ranks fourth in BIG EAST in blocked shots.
- Made college debut vs. Miami (Ohio), coming off the bench to register six points, eight rebounds and game-high five blocks in 15 minutes.
- Had four points, team-high eight rebounds and three steals against Western Kentucky.
- Turned in strong performance off the bench at No. 3 Maryland, collecting 12 points (first career double-figure scoring game), six rebounds and two blocks in 34 minutes.
- Navigated through early foul trouble at Central Michigan, collecting four points, seven rebounds and three blocks in 14 minutes.
- Registered four points, three assists and three steals against Boston College.



## **Career Highs**

#### **Points**

Career....... 12 at Maryland (11/16/07)

#### Rebounds

Career.... 8, twice (MR: vs. WKU, 11/13/07)

#### Assists

Career.... 3 vs. Boston College (11/24/07)

#### **Field Goals**

Career......... 6 at Maryland (11/16/07)

#### Field Goal Attempts

Career....... 15 at Maryland (11/16/07)

#### **Three-Point Field Goals**

Career.....None

#### **Three-Point Field Goal Attempts**

Career.....None

#### Free Throws

Career..... 2 vs. Miami (Ohio) (11/9/07)

#### Free Throw Attempts

Career..... 2 vs. Miami (Ohio) (11/9/07)

#### Steals

Career....3, twice (MR: vs. BC, 11/24/07)

#### **Blocked Shots**

Career..... 5 vs. Miami (Ohio) (11/9/07)

#### Minutes Played

Career........ 34 at Maryland (11/16/07)

## **Miscellaneous**

| Double-doubles                  | 0/0 |
|---------------------------------|-----|
| Double-figure scoring games     | 1/1 |
| 20-point games                  | 0/0 |
| Double-figure rebound games     | 0/0 |
| 5-block games                   | 1/1 |
| 5-steal games                   | 0/0 |
| (noted in season/career format) |     |

## **Peters' Career Statistics**

| Season  | GP-GS | MinAvg.  | FG-FGA | Pct. | 3FG-3FGA | Pct. | FT-FTA | Pct.  | Off | Def | Tot | Avg. | PF-DQ | Α | T | В  | S | Pts | Avg. |
|---------|-------|----------|--------|------|----------|------|--------|-------|-----|-----|-----|------|-------|---|---|----|---|-----|------|
| 2007-08 | 5-0   | 103-20.6 | 14-34  | .412 | 0-0      | .000 | 2-2    | 1.000 | 13  | 18  | 31  | 6.2  | 12-0  | 7 | 8 | 13 | 8 | 30  | 6.0  |
| TOTALS  | 5-0   | 103-20.6 | 14-34  | .412 | 0-0      | .000 | 2-2    | 1.000 | 13  | 18  | 31  | 6.2  | 12-0  | 7 | 8 | 13 | 8 | 30  | 6.0  |

#### **2007-08 Game-By-Game Statistics — Devereaux Peters** FG-FGA 3FG-FGA FT-FTA Def PF TO Stl **Date Opponent** Min Off Tot Α Blk Pts 15 2-3 0-0 2-2 2 6 8 3 2 5 N9 Miami (Ohio)<sup>1</sup> 1 1 6 N13 Western Kentucky<sup>1</sup> 22 2-8 0-0 0-0 4 4 8 4 0 2 2 3 4 34 2 2 12 N16 @ #3 Maryland<sup>1</sup> 6-15 0-0 0-0 4 6 0 0 1 1 14 2 2 2 0 4 N20 @ Central Michigan 2-4 0-0 0-0 5 7 3 3 N24 Boston College 18 2-4 0-0 0-0 1 1 3 3 1 1 3 4

## **Peters in the BIG EAST Conference**

SeasonGP-GS Min.-Avg.FG-FGAPct.3FG-3FGAPct.FT-FTAPct.OffDefTotAvg.PF-DQATBSPtsAvg.2007-08First season

N27 Canisius

• = indicates BIG EAST Conference game // ^ = indicates game started


<sup>1 =</sup> Preseason WNIT (semifinalist)

# \*20 Ashley Barlow

Guard • 5-9 • So.-1V • Indianapolis, Ind. (Pike HS)

## 2007-08 Highlights

- Started all five games, averaging 12.8 points per game with a .537 field goal percentage and .357 three-point percentage (scoring and 3FG% tops on squad; FG% third) ... also tied for 22nd in BIG EAST in scoring, tied for 14th in field goal percentage and stands ninth in free throw percentage (.882).
- ◆ Looked strong in season opener vs. Miami (Ohio), scoring 19 points (8-14 FG).
- Paced Irish with game-high 18 points (5-8 FG, 3-4 3FG) against Western Kentucky.
- Played just 12 minutes at No. 3 Maryland due to first-half foul trouble and being shaken up during collision under basket in second half.
- ◆ Bounced back well at Central Michigan, posting second career double-double with 12 points (5-9 FG) and career-high 11 rebounds in 18 minutes.
- Chalked up 13 points, seven rebounds and four steals in win over Boston College.



## **Career Highs**

#### **Points**

Career....21, twice (MR: at DePaul, 2/26/07)

#### Rebounds

Career....11 at Central Michigan (11/20/07)

#### Assists

Career.....4, four times (MR: vs. California, 3/18/07)

#### Field Goals

Career..... 8 vs. Miami (Ohio) (11/9/07)

#### **Field Goal Attempts**

Career......17 vs. Louisville (2/7/07)

### **Three-Point Field Goals**

Career....3, four times (MR: vs. WKU, 11/13/07)

#### **Three-Point Field Goal Attempts**

Career.... 5, three times (MR: vs. Miami (Ohio), 11/9/07)

#### Free Throws

Career.... 13 vs. Prairie View (12/28/06)

#### Free Throw Attempts

Career.... 13 vs. Prairie View (12/28/06)

#### Steals

Career.... 6 vs. Western Michigan (11/19/06)

#### Blocked Shots

Career.... 1, three times (MR: vs. Louisville, 2/7/07)

#### Minutes Played

Career.....38 at Villanova (2/13/07)

## **Miscellaneous**

| Double-doubles                  | 2/1    |
|---------------------------------|--------|
| Double-figure scoring games     | . 19/4 |
| 20-point games                  | 2/0    |
| Double-figure rebound games     | 3/1    |
| 5-assist games                  | 0/0    |
| 5-steal games                   |        |
| (noted in season/career format) |        |

## **Barlow's Career Statistics**

| Season  | GP-GS | MinAvg.  | FG-FGA  | Pct. | 3FG-3FGA | Pct. | FT-FTA  | Pct. | Off | Def | Tot | Avg. | PF-DQ | Α  | Т  | В | s  | Pts | Avg. |
|---------|-------|----------|---------|------|----------|------|---------|------|-----|-----|-----|------|-------|----|----|---|----|-----|------|
| 2006-07 | 32-3  | 810-25.3 | 110-254 | .433 | 19-58    | .328 | 90-109  | .826 | 79  | 94  | 173 | 5.4  | 80-3  | 61 | 70 | 3 | 63 | 329 | 10.3 |
| 2007-08 | 5-5   | 108-21.6 | 22-41   | .537 | 5-14     | .357 | 15-17   | .882 | 9   | 16  | 25  | 5.0  | 13-0  | 7  | 3  | 0 | 8  | 64  | 12.8 |
| TOTALS  | 37-8  | 918-24.8 | 132-295 | .447 | 24-72    | .333 | 105-126 | .833 | 88  | 110 | 198 | 5.4  | 93-3  | 68 | 73 | 3 | 71 | 393 | 10.6 |

| 2007-08 Game-By-Gam                 | e Statis | tics — A | shley Bar | low    |     |     |     |    |   |    |     |     |     |
|-------------------------------------|----------|----------|-----------|--------|-----|-----|-----|----|---|----|-----|-----|-----|
| Date Opponent                       | Min      | FG-FGA   | 3FG-FGA   | FT-FTA | Off | Def | Tot | PF | Α | то | Blk | Stl | Pts |
| N9 Miami (Ohio)1^                   | 29       | 8-14     | 1-5       | 2-2    | 1   | 3   | 4   | 1  | 2 | 1  | 0   | 2   | 19  |
| N13 Western Kentucky <sup>1</sup> ^ | 25       | 5-8      | 3-4       | 5-6    | 1   | 2   | 3   | 4  | 1 | 0  | 0   | 0   | 18  |
| N16 @ #3 Maryland <sup>1</sup> ^    | 12       | 0-1      | 0-1       | 2-2    | 0   | 0   | 0   | 3  | 0 | 0  | 0   | 1   | 2   |
| N20 @ Central Michigan^             | 18       | 5-9      | 0-1       | 2-3    | 3   | 8   | 11  | 3  | 1 | 1  | 0   | 1   | 12  |
| N24 Boston College^                 | 24       | 4-9      | 1-3       | 4-4    | 4   | 3   | 7   | 2  | 3 | 1  | 0   | 4   | 13  |
| l                                   |          |          |           |        |     |     |     |    |   |    |     |     |     |

## **Barlow in the BIG EAST Conference**

| Season  | GP-GS | MinAvg.  | FG-FGA | Pct. | 3FG-3FGA | Pct. | FT-FTA | Pct. | Off | Def | Tot | Avg. | PF-DQ | Α  | Т  | В | s  | Pts | Avg. |
|---------|-------|----------|--------|------|----------|------|--------|------|-----|-----|-----|------|-------|----|----|---|----|-----|------|
| 2006-07 | 16-2  | 408-25.5 | 62-137 | .453 | 13-34    | .382 | 35-49  | .714 | 34  | 44  | 78  | 4.9  | 44-2  | 29 | 36 | 1 | 26 | 172 | 10.8 |
| TOTALS  | 16-2  | 408-25.5 | 62-137 | .453 | 13-34    | .382 | 35-49  | .714 | 34  | 44  | 78  | 4.9  | 44-2  | 29 | 36 | 1 | 26 | 172 | 10.8 |

N27 Canisius

• = indicates BIG EAST Conference game // ^ = indicates game started
1 = Preseason WNIT (semifinalist)

# \*22 Brittany Mallory

Guard • 5-10 • Fr.-HS • Baltimore, Md. (McDonogh School)

## 2007-08 Highlights

- Played in all five games, averaging 6.4 points and 2.6 rebounds per game; also second on team with 1.8 steals per game.
- Made college debut in season opener vs. Miami (Ohio), picking up six points, seven rebounds and two steals in 28 minutes.
- Scored four points in 11 minutes against Western Kentucky.
- Had three steals in homecoming game at No. 3 Maryland.
- ◆ Tallied season-high eight points at Central Michigan, including pair of three-pointers 36 seconds apart that sparked backbreaking 20-0 Irish run late in first half.
- Posted first career double-figure scoring game with 13 points and three steals in 14 minutes against Boston College.



## **Career Highs**

#### **Points**

Career....13 vs. Boston College (11/24/07)

#### Rebounds

Career..... 7 vs. Miami (Ohio) (11/9/07)

#### Assists

Career.....1, three times (MR: at C. Michigan, 11/20/07)

#### **Field Goals**

Career.... 4 vs. Boston College (11/24/07)

#### Field Goal Attempts

Career....10 vs. Boston College (11/24/07)

#### **Three-Point Field Goals**

Career.... 2, three times (MR: vs. BC, 11/24/07)

### **Three-Point Field Goal Attempts**

Career..... 7 vs. Miami (Ohio) (11/9/07)

#### Free Throws

Career.... 3 vs. Boston College (11/24/07)

#### Free Throw Attempts

Career.... 4 vs. Boston College (11/24/07)

#### Steals

Career....3, twice (MR: vs. BC, 11/24/07)

#### **Blocked Shots**

Career.....None

#### Minutes Played

Career.... 28 vs. Miami (Ohio) (11/9/07)

## **Miscellaneous**

| Double-doubles                  | 0/0 |
|---------------------------------|-----|
| Double-figure scoring games     | 1/1 |
| 20-point games                  | 0/0 |
| Double-figure rebound games     | 0/0 |
| 5-assist games                  | 0/0 |
| 5-steal games                   | 0/0 |
| (noted in season/career format) |     |

## **Mallory's Career Statistics**

| Season  | GP-GS | MinAvg. | FG-FGA | Pct. | 3FG-3FGA | Pct. | FT-FTA | Pct. | Off | Def | Tot | Avg. | PF-DQ | Α | Т | В | S | Pts | Avg. |
|---------|-------|---------|--------|------|----------|------|--------|------|-----|-----|-----|------|-------|---|---|---|---|-----|------|
| 2007-08 | 5-0   | 86-17.2 | 11-34  | .324 | 6-23     | .261 | 4-6    | .667 | 5   | 8   | 13  | 2.6  | 12-0  | 3 | 5 | 0 | 9 | 32  | 6.4  |
| TOTALS  | 5-0   | 86-17.2 | 11-34  | .324 | 6-23     | .261 | 4-6    | .667 | 5   | 8   | 13  | 2.6  | 12-0  | 3 | 5 | 0 | 9 | 32  | 6.4  |

#### 2007-08 Game-By-Game Statistics — Brittany Mallory Min FG-FGA 3FG-FGA FT-FTA PF TO Blk Stl Pts **Date Opponent** Off Def Tot Α 28 2-9 2-7 0-0 3 4 7 2 1 2 0 2 N9 Miami (Ohio)<sup>1</sup> 6 N13 Western Kentucky<sup>1</sup> 11 2-4 0-2 0-0 0 0 0 3 0 0 0 0 4 17 2 1 3 N16 @ #3 Maryland<sup>1</sup> 0-5 0-3 1-2 1 0 1 0 0 1 2-5 0 4 4 4 2 1 8 N20 @ Central Michigan 16 3-6 0-0 1 0 1 0 3 N24 Boston College 14 4-10 2-6 3-4 0 1 1 0 13

## **Mallory in the BIG EAST Conference**

Season GP-GS Min.-Avg. FG-FGA Pct. 3FG-3FGA Pct. FT-FTA Pct. Off Def Tot Avg. PF-DQ A T B S Pts Avg. 2007-08 First season

N27 Canisius

<sup>• =</sup> indicates BIG EAST Conference game // ^ = indicates game started

<sup>1 =</sup> Preseason WNIT (semifinalist)

## \*23 Melissa Lechlitner

Guard • 5-7 • So.-1V • Mishawaka, Ind. (South Bend St. Joseph's HS)

## **Honors/Awards**

Preseason All-America (CSTV.com - honorable mention)

## 2007-08 Highlights

- Played in all five games, averaging 8.0 points per game (fourth on team) and 2.6 assists per game (third on team) with .455 field goal percentage.
- Registered 10 points (4-7 FG, 2-3 3FG) and game-high six assists in season opener against Miami (Ohio).
- Chalked up 12 points (4-7 FG, 4-5 FT) and career-high-tying four steals in victory over Western Kentucky.
- Reached double figures for third time with 12 points (4-8 FG, 3-3 FT) and game-high three assists at Central Michigan.



## **Career Highs**

#### **Points**

Career.......18 vs. Syracuse (1/20/07)

#### Rebounds

Career......6 vs. Syracuse (1/20/07)

#### **Assists**

Career.........9 vs. St. John's (1/16/07)

#### **Field Goals**

Career......7 vs. Syracuse (1/20/07)

#### **Field Goal Attempts**

Career.....14 at South Florida (1/13/07)

#### **Three-Point Field Goals**

Career....3, twice (MR: vs. Syracuse, 1/20/07)

#### **Three-Point Field Goal Attempts**

Career......7 vs. St. John's (1/16/07)

#### Free Throws

Career......... 8 at Providence (2/17/07)

#### Free Throw Attempts

Career........ 9 at Providence (2/17/07)

#### Steals

Career....4, twice (MR: vs. WKU, 11/13/07)

#### **Blocked Shots**

Career.....1 at Villanova (2/13/07)

#### Minutes Played

Career.....36 at South Florida (1/13/07)

## **Miscellaneous**

| Double-doubles                  | 0/0  |
|---------------------------------|------|
| Double-figure scoring games     | 11/3 |
| 20-point games                  | 0/0  |
| Double-figure assist games      | 0/0  |
| 5-assist games                  | 6/1  |
| 5-steal games                   | 0/0  |
| (noted in season/career format) |      |

## **Lechlitner's Career Statistics**

| Season  | GP-GS | MinAvg.  | FG-FGA | Pct. | 3FG-3FGA | Pct. | FT-FTA | Pct. | Off | Def | Tot | Avg. | PF-DQ | Α  | Т  | В | s  | Pts | Avg. |
|---------|-------|----------|--------|------|----------|------|--------|------|-----|-----|-----|------|-------|----|----|---|----|-----|------|
| 2006-07 | 31-0  | 744-24.0 | 68-198 | .343 | 12-61    | .197 | 47-62  | .758 | 14  | 49  | 63  | 2.0  | 41-1  | 83 | 61 | 1 | 40 | 195 | 6.3  |
| 2007-08 | 5-0   | 115-23.0 | 15-33  | .455 | 3-11     | .273 | 7-8    | .875 | 3   | 5   | 8   | 1.6  | 5-0   | 13 | 11 | 0 | 7  | 40  | 8.0  |
| TOTALS  | 36-0  | 859-23.9 | 83-231 | .359 | 15-72    | .208 | 54-70  | .771 | 17  | 54  | 71  | 2.0  | 46-1  | 96 | 72 | 1 | 47 | 235 | 6.5  |

| 2007-08 Game-By-Gam               | e Statis | tics — M | elissa Le | chlitner |     |     |     |    |   |    |     |     |     |
|-----------------------------------|----------|----------|-----------|----------|-----|-----|-----|----|---|----|-----|-----|-----|
| Date Opponent                     | Min      | FG-FGA   | 3FG-FGA   | FT-FTA   | Off | Def | Tot | PF | Α | то | Blk | Stl | Pts |
| N9 Miami (Ohio)1                  | 24       | 4-7      | 2-3       | 0-0      | 0   | 1   | 1   | 0  | 6 | 2  | 0   | 0   | 10  |
| N13 Western Kentucky <sup>1</sup> | 26       | 4-7      | 0-2       | 4-5      | 0   | 1   | 1   | 1  | 2 | 3  | 0   | 4   | 12  |
| N16 @ #3 Maryland <sup>1</sup>    | 20       | 2-5      | 0-0       | 0-0      | 0   | 0   | 0   | 2  | 1 | 1  | 0   | 0   | 4   |
| N20 @ Central Michigan            | 23       | 4-8      | 1-4       | 3-3      | 0   | 3   | 3   | 2  | 3 | 3  | 0   | 1   | 12  |
| N24 Boston College                | 22       | 1-6      | 0-2       | 0-0      | 3   | 0   | 3   | 0  | 1 | 2  | 0   | 2   | 2   |
| NO7 Conjoins                      |          |          |           |          |     |     |     |    |   |    |     |     |     |

N27 Canisius

• = indicates BIG EAST Conference game // ^ = indicates game started

1 = Preseason WNIT (semifinalist)

## **Lechlitner in the BIG EAST Conference**

| Season  | GP-GS | MinAvg.  | FG-FGA | Pct. | 3FG-3FGA | Pct. | FT-FTA | Pct. | Off | Def | Tot | Avg. | PF-DQ | Α  | Т  | В | s  | Pts | Avg. |
|---------|-------|----------|--------|------|----------|------|--------|------|-----|-----|-----|------|-------|----|----|---|----|-----|------|
| 2006-07 | 15-0  | 389-25.9 | 46-114 | .404 | 5-33     | .152 | 22-30  | .733 | 9   | 22  | 31  | 2.1  | 15-0  | 48 | 31 | 1 | 18 | 119 | 7.9  |
| TOTALS  | 15-0  | 389-25.9 | 46-114 | .404 | 5-33     | .152 | 22-30  | .733 | 9   | 22  | 31  | 2.1  | 15-0  | 48 | 31 | 1 | 18 | 119 | 7.9  |

# \*24 Lindsay Schrader

Guard • 6-0 • Jr.-1V • Bartlett, Ill. (Bartlett HS)

## 2007-08 Highlights

- Returning from season-long layoff (torn ACL), has started all five games, averaging 12.8 points (tied for tops on team) and 5.6 rebounds per night (second on team) with .518 field goal percentage (fourth on team) ... also tied for 22nd in BIG EAST in scoring.
- Erupted in first meaningful game since March 19, 2006 (nearly 20 months), making her first six shots from the field and scoring game-high 20 points (10-12 FG) in only 17 minutes
   her first career "point-a-minute" game.
- Scored eight points and grabbed six rebounds against Western Kentucky.
- Collected 10 points and team-high eight rebounds at No. 3 Maryland.
- Picked up 10 points and game-high three steals at Central Michigan.
- Registered team highs of 16 points (7-12 FG) and eight rebounds vs. Boston College.



## **Career Highs**

#### **Points**

Career.... 29 vs. Boston College (3/19/06)

#### Rebounds

Career......14 vs. Michigan (11/18/05)

#### Assists

Career....4, four times (MR: at Cin., 2/25/06)

#### Field Goals

Career.... 12 vs. Boston College (3/19/06)

#### Field Goal Attempts

Career.... 23 vs. Boston College (3/19/06)

### **Three-Point Field Goals**

Career....1, five times (MR: vs. WKU, 11/13/07)

#### **Three-Point Field Goal Attempts**

Career...... 2 at Rutgers (1/24/06)

#### Free Throws

Career.... 6, twice (MR: vs. USF, 3/4/06)

#### Free Throw Attempts

Career...... 10 at Syracuse (1/31/06)

#### Steals

Career.....3, three times (MR: at C. Michigan, 11/20/07)

#### Blocked Shots

Career......3 vs. Connecticut (3/5/06)

#### Minutes Played

Career...... 40 vs. Villanova (2/7/06)

## **Miscellaneous**

| Double-doubles                  | 2/0    |
|---------------------------------|--------|
| Double-figure scoring games     | . 18/4 |
| 20-point games                  | 4/1    |
| Double-figure rebound games     | 3/0    |
| 5-assist games                  | 0/0    |
| 5-steal games                   | 0/0    |
| (noted in season/career format) |        |

#### **Schrader's Career Statistics**

| Season  | GP-GS | MinAvg.  | FG-FGA  | Pct.    | 3FG-3FGA  | Pct.  | FT-FTA | Pct. | Off | Def | Tot | Avg. | PF-DQ | Α  | Т  | В  | s  | Pts | Avg. |
|---------|-------|----------|---------|---------|-----------|-------|--------|------|-----|-----|-----|------|-------|----|----|----|----|-----|------|
| 2005-06 | 30-27 | 858-28.6 | 127-287 | .443    | 4-7       | .571  | 58-111 | .523 | 36  | 126 | 162 | 5.4  | 55-1  | 52 | 57 | 11 | 33 | 316 | 10.5 |
| 2006-07 |       |          | Did n   | ot play | (injured) |       |        |      |     |     |     |      |       |    |    |    |    |     |      |
| 2007-08 | 5-5   | 125-25.0 | 29-56   | .518    | 1-1       | 1.000 | 5-15   | .333 | 9   | 19  | 28  | 5.6  | 7-0   | 6  | 7  | 0  | 8  | 64  | 12.8 |
| TOTALS  | 35-32 | 983-28.1 | 156-343 | .455    | 5-8       | .625  | 63-126 | .500 | 45  | 145 | 190 | 5.4  | 62-1  | 58 | 64 | 11 | 41 | 380 | 10.9 |

| 2007-08 Game-By-Gam                 | e Statis | tics — Li | ndsay Sc | hrader |     |     |     |    |   |    |     |     |     |
|-------------------------------------|----------|-----------|----------|--------|-----|-----|-----|----|---|----|-----|-----|-----|
| Date Opponent                       | Min      | FG-FGA    | 3FG-FGA  | FT-FTA | Off | Def | Tot | PF | Α | то | Blk | Stl | Pts |
| N9 Miami (Ohio) <sup>1</sup> ^      | 17       | 10-12     | 0-0      | 0-0    | 1   | 0   | 1   | 3  | 3 | 1  | 0   | 1   | 20  |
| N13 Western Kentucky <sup>1</sup> ^ | 23       | 2-11      | 1-1      | 3-4    | 2   | 4   | 6   | 2  | 1 | 2  | 0   | 1   | 8   |
| N16 @ #3 Maryland <sup>1</sup> ^    | 33       | 5-13      | 0-0      | 0-3    | 3   | 5   | 8   | 1  | 0 | 0  | 0   | 1   | 10  |
| N20 @ Central Michigan^             | 24       | 5-8       | 0-0      | 0-2    | 1   | 4   | 5   | 0  | 1 | 0  | 0   | 3   | 10  |
| N24 Boston College^                 | 28       | 7-12      | 0-0      | 2-6    | 2   | 6   | 8   | 1  | 1 | 4  | 0   | 2   | 16  |
| NOT Conicius                        |          |           |          |        |     |     |     |    |   |    |     |     |     |

| <u>Schr</u> | ader i | in the | BIG EA | ST Con | terence |
|-------------|--------|--------|--------|--------|---------|
|             |        |        |        |        |         |

| Season  |                        | •        |        |      | 3FG-3FGA |      |       |      |    |    |    | •   |      | A  |    |   |    |     | 3-   |
|---------|------------------------|----------|--------|------|----------|------|-------|------|----|----|----|-----|------|----|----|---|----|-----|------|
| 2005-06 | 16-13                  | 442-27.6 | 63-151 | .417 | 2-5      | .400 | 34-60 | .567 | 19 | 64 | 83 | 5.2 | 25-0 | 28 | 27 | 5 | 16 | 162 | 10.1 |
| 2006-07 | Did not play (injured) |          |        |      |          |      |       |      |    |    |    |     |      |    |    |   |    |     |      |
| TOTALS  | 16-13                  | 442-27.6 | 63-151 | .417 | 2-5      | .400 | 34-60 | .567 | 19 | 64 | 83 | 5.2 | 25-0 | 28 | 27 | 5 | 16 | 162 | 10.1 |

N27 Canisius

• = indicates BIG EAST Conference game // ^ = indicates game started
1 = Preseason WNIT (semifinalist)

# \*32 Becca Bruszewski

Forward • 6-1 • Fr.-HS • Valparaiso, Ind. (Wheeler HS)

## 2007-08 Highlights

- Has appeared in all five games, averaging 5.8 points and 3.2 rebounds per game with .542 field goal percentage (second on team).
- Made college debut in season opener vs. Miami (Ohio), scoring a late bucket and adding one assist.
- Did not score in two minutes against Western Kentucky.
- Provided solid effort off the bench at No. 3 Maryland with four points, seven rebounds and two assists in 11 minutes.
- ◆ Had best scoring day of young career at Central Michigan, dropping in game-high 13 points (6-9 FG) and grabbing four rebounds, all in second half.
- Reached double digits for second consecutive game with 10 points (4-5 FG) and five rebounds in 11 minutes vs. Boston College.



## **Career Highs**

#### **Points**

Career....13 at Central Michigan (11/20/07)

#### Rebounds

Career.......... 7 at Maryland (11/16/07)

#### Assists

Career...... 2 at Maryland (11/16/07)

#### **Field Goals**

Career.... 6 at Central Michigan (11/20/07)

#### Field Goal Attempts

Career....9 at Central Michigan (11/20/07)

#### **Three-Point Field Goals**

Career.....None

## Three-Point Field Goal Attempts

Career.....None

#### Free Throws

Career.... 2 vs. Boston College (11/24/07)

#### Free Throw Attempts

Career.... 5 vs. Boston College (11/24/07)

#### Steals

Career.....None

#### **Blocked Shots**

Career.... 1, twice (MR: at C. Michigan, 11/20/07)

#### Minutes Played

Career....20 at Central Michigan (11/20/07)

## Miscellaneous

| Double-doubles                  | 0/0 |
|---------------------------------|-----|
| Double-figure scoring games     | 2/2 |
| 20-point games                  | 0/0 |
| Double-figure rebound games     | 0/0 |
| 5-block games                   | 0/0 |
| 5-steal games                   | 0/0 |
| (noted in season/career format) |     |

## **Bruszewski's Career Statistics**

| Season  | GP-GS | MinAvg. | FG-FGA | Pct. | 3FG-3FGA | Pct. | FT-FTA | Pct. | Off | Def | Tot | Avg. | PF-DQ | Α | Т | В | s | Pts | Avg. |
|---------|-------|---------|--------|------|----------|------|--------|------|-----|-----|-----|------|-------|---|---|---|---|-----|------|
| 2007-08 | 5-0   | 53-10.6 | 13-24  | .542 | 0-0      | .000 | 3-7    | .429 | 11  | 5   | 16  | 3.2  | 8-0   | 4 | 1 | 2 | 0 | 29  | 5.8  |
| TOTALS  | 5-0   | 53-10.6 | 13-24  | .542 | 0-0      | .000 | 3-7    | .429 | 11  | 5   | 16  | 3.2  | 8-0   | 4 | 1 | 2 | 0 | 29  | 5.8  |

#### 2007-08 Game-By-Game Statistics — Becca Bruszewski FG-FGA 3FG-FGA FT-FTA PF **Date Opponent** Min Off Def Tot TO Blk StI Pts 9 0 0 0 1 0 0 0 N9 Miami (Ohio)<sup>1</sup> 1-2 0-0 0-0 0 2 N13 Western Kentucky<sup>1</sup> 2 0-0 0-0 0-0 0 0 0 0 0 0 0 0 0 2 2-8 4 7 3 0 4 N16 @ #3 Maryland<sup>1</sup> 11 0-0 0-0 3 0 1 20 0-0 1-2 3 4 2 1 0 0 13 N20 @ Central Michigan 6-9 1 1 2-5 4 1 5 3 0 0 0 N24 Boston College 11 4-5 0-0 10

## **Bruszewski in the BIG EAST Conference**

GP-GS Min.-Avg. FG-FGA Pct. 3FG-3FGA Pct. FT-FTA Pct. Off Def Tot Avg. PF-DQ A T B S Season Pts Avg. 2007-08 First season

N27 Canisius

 <sup>=</sup> indicates BIG EAST Conference game // ^ = indicates game started 1 = Preseason WNIT (semifinalist)

# \*33 Melissa D'Amico

Center • 6-5 • Sr.-3V • Manorville, N.Y. (William Floyd HS)

## 2007-08 Highlights

- Played in all five games (starting once), averaging 6.6 points and 3.0 rebounds per game with a team-best .750 field goal percentage, all in 12 minutes per night ... would lead BIG EAST in field goal percentage, but has not made enough shots to qualify (min. 3 FGM per game).
- Made most of reserve role in season opener vs. Miami (Ohio), scoring 11 points (3-4 FG,
   5-6 FT) while adding five rebounds and two blocks in 15 minutes.
- Efficient effort against Western Kentucky with eight points (4-5 FG) in nine minutes ... scored six points and grabbed two rebounds in final 4:31 of first half when other Irish posts in foul trouble.
- Nearly perfect shooting night at Central Michigan, scoring 10 points (3-3 FG, 4-5 FT) and adding four rebounds, two blocks and two steals in 16 minutes.
- Made first start of season vs. Boston College, scoring four points and grabbing four rebounds in 14 minutes.



## **Career Highs**

#### **Points**

Career....20, twice (MR: vs. IUPUI, 12/16/06)

#### Rebounds

Career......11 vs. St. John's (1/16/07)

#### ∆ssists

Career.....3 vs. W. Michigan (11/19/06)

#### Field Goals

Career....10 vs. Arkansas St. (12/17/05)

#### **Field Goal Attempts**

Career.... 14 vs. Prairie View (12/28/06)

#### **Three-Point Field Goals**

Career.....None

#### **Three-Point Field Goal Attempts**

Career.....None

#### Free Throws

Career.... 6 vs. Central Michigan (11/10/06)

#### Free Throw Attempts

Career......10 vs. Utah (12/18/05)

#### Steals

Career....2, seven times (MR: at C. Michigan, 11/20/07)

#### **Blocked Shots**

Career.... 3, three times (MR: vs. IUPUI, 12/16/06)

#### Minutes Played

Career.....35 vs. Indiana (12/3/06)

### **Miscellaneous**

| Double-doubles                  | 3/0  |
|---------------------------------|------|
| Double-figure scoring games     | 24/2 |
| 20-point games                  | 2/0  |
| Double-figure rebound games     | 4/0  |
| 5-block games                   | 0/0  |
| (noted in season/career format) |      |
|                                 |      |

## **D'Amico's Career Statistics**

| Season  | GP-GS | MinAvg.   | FG-FGA  | Pct. | 3FG-3FGA | Pct.  | FT-FTA | Pct. | Off | Def | Tot | Avg. | PF-DQ | Α  | Т   | В  | S  | Pts | Avg. |
|---------|-------|-----------|---------|------|----------|-------|--------|------|-----|-----|-----|------|-------|----|-----|----|----|-----|------|
| 2004-05 | 26-0  | 159-6.1   | 21-48   | .438 | 0-0      | .000  | 7-16   | .438 | 15  | 22  | 37  | 1.4  | 34-0  | 4  | 14  | 12 | 3  | 49  | 1.9  |
| 2005-06 | 30-17 | 561-18.7  | 72-154  | .468 | 0-0      | .000  | 33-61  | .541 | 38  | 72  | 110 | 3.7  | 61-0  | 14 | 49  | 35 | 12 | 177 | 5.9  |
| 2006-07 | 32-29 | 653-20.4  | 104-197 | .528 | 0-0      | .000  | 48-61  | .787 | 49  | 99  | 148 | 4.6  | 66-0  | 17 | 39  | 30 | 16 | 256 | 8.0  |
| 2007-08 | 5-1   | 60-12.0   | 12-16   | .750 | 0-0      | .000  | 9-11   | .818 | 7   | 8   | 15  | 3.0  | 4-0   | 3  | 3   | 4  | 3  | 33  | 6.6  |
| TOTALS  | 93-47 | 1433-15.4 | 209-415 | .504 | 0-0      | .0000 | 97-149 | .651 | 109 | 201 | 310 | 3.3  | 165-0 | 38 | 105 | 81 | 34 | 515 | 5.5  |

| 2007-08 Game-By-Game Statistics — Melissa D'Amico |     |        |         |        |     |     |     |    |   |    |     |     |     |  |
|---|-----|--------|---------|--------|-----|-----|-----|----|---|----|-----|-----|-----|--|
| Date Opponent                                     | Min | FG-FGA | 3FG-FGA | FT-FTA | Off | Def | Tot | PF | Α | то | Blk | Stl | Pts |  |
| N9 Miami (Ohio) <sup>1</sup>                      | 15  | 3-4    | 0-0     | 5-6    | 1   | 4   | 5   | 2  | 1 | 1  | 2   | 1   | 11  |  |
| N13 Western Kentucky <sup>1</sup>                 | 9   | 4-5    | 0-0     | 0-0    | 2   | 0   | 2   | 1  | 0 | 1  | 0   | 0   | 8   |  |
| N16 @ #3 Maryland <sup>1</sup>                    | 6   | 0-0    | 0-0     | 0-0    | 0   | 0   | 0   | 0  | 0 | 0  | 0   | 0   | 0   |  |
| N20 @ Central Michigan                            | 16  | 3-3    | 0-0     | 4-5    | 1   | 3   | 4   | 0  | 1 | 0  | 2   | 2   | 10  |  |
| N24 Boston College^                               | 14  | 2-4    | 0-0     | 0-0    | 3   | 1   | 4   | 1  | 1 | 1  | 0   | 0   | 4   |  |
| NO7 Conjoins                                      |     |        |         |        |     |     |     |    |   |    |     |     |     |  |

N27 Canisius

• = indicates BIG EAST Conference game // ^ = indicates game started

1 = Preseason WNIT (semifinalist)

## **D'Amico in the BIG EAST Conference**

| Season  | GP-GS | MinAvg.  | FG-FGA | Pct. | 3FG-3FGA | Pct. | FT-FTA | Pct. | Off | Def | Tot | Avg. | PF-DQ | Α  | Т  | В  | s  | Pts | Avg. |
|---------|-------|----------|--------|------|----------|------|--------|------|-----|-----|-----|------|-------|----|----|----|----|-----|------|
| 2004-05 | 11-0  | 47-4.3   | 7-13   | .538 | 0-0      | .000 | 2-4    | .500 | 2   | 8   | 10  | 0.9  | 11-0  | 2  | 5  | 3  | 0  | 16  | 1.5  |
| 2005-06 | 16-6  | 273-17.1 | 28-72  | .389 | 0-0      | .000 | 7-17   | .412 | 13  | 32  | 45  | 2.8  | 24-0  | 10 | 24 | 17 | 6  | 63  | 3.9  |
| 2006-07 | 16-14 | 298-18.6 | 40-85  | .471 | 0-0      | .000 | 24-28  | .857 | 21  | 49  | 70  | 4.4  | 30-0  | 4  | 20 | 14 | 5  | 104 | 6.5  |
| TOTALS  | 43-20 | 618-14.4 | 75-170 | .441 | 0-0      | .000 | 33-49  | .673 | 36  | 89  | 125 | 2.9  | 65-0  | 16 | 49 | 34 | 11 | 183 | 4.3  |

# \*52 Erica Williamson

Center • 6-4 • So.-1V • Charlotte, N.C. (South Mecklenburg HS)

## 2007-08 Highlights

- Played in all five games (starting four her first career starts), averaging 4.6 points per game and 4.2 rebounds per game with .478 field goal percentage; also second on team with 1.0 blocks per game, which ties for 13th in BIG EAST.
- Made debut in starting lineup for season opener vs. Miami (Ohio), registering six points and team-high nine rebounds in 18 minutes.
- Had two points and four rebounds against Western Kentucky.
- Notched four points and career-high-tying two assists at No. 3 Maryland.
- Collected six points (3-6 FG) and two blocks in nine minutes at Central Michigan.
- ◆ Came off bench for first time this season vs. Boston College, tallying five points and five rebounds in 13 minutes.



## **Career Highs**

#### **Points**

Career.... 15 vs. Prairie View (12/28/06)

#### Rebounds

Career.....18 at South Florida (1/13/07)

#### Assists

Career....2, three times (MR: at Maryland, 11/16/07)

#### Field Goals

Career......7 vs. Prairie View (12/28/06)

#### Field Goal Attempts

Career......11 at Pittsburgh (1/31/07)

#### **Three-Point Field Goals**

Career.....None

## Three-Point Field Goal Attempts

Career.....None

### Free Throws

Career...... 6 vs. DePaul (3/3/07)

#### Free Throw Attempts

Career......8 at Connecticut (1/27/07)

#### Steals

Career....2, three times (MR: vs. DePaul, 2/11/07)

## **Blocked Shots**

Career... 5 vs. Central Michigan (11/10/06)

#### Minutes Played

Career.....28 at South Florida (1/13/07)

### Miscellaneous

| Double-doubles1/0               | J |
|---------------------------------|---|
| Double-figure scoring games 6/0 | ) |
| 20-point games 0/0              | ) |
| Double-figure rebound games 2/0 | ) |
| 5-block games1/0                | 0 |
| (noted in season/career format) |   |

## **Williamson's Career Statistics**

| Season  | GP-GS | MinAvg.  | FG-FGA | Pct. | 3FG-3FGA | Pct. | FT-FTA | Pct. | Off | Def | Tot | Avg. | PF-DQ | Α  | Т  | В  | s  | Pts | Avg. |
|---------|-------|----------|--------|------|----------|------|--------|------|-----|-----|-----|------|-------|----|----|----|----|-----|------|
| 2006-07 | 31-0  | 516-16.6 | 64-137 | .467 | 0-0      | .000 | 61-95  | .642 | 59  | 104 | 163 | 5.3  | 79-1  | 12 | 40 | 39 | 18 | 189 | 6.1  |
| 2007-08 | 5-4   | 71-14.2  | 11-23  | .478 | 0-0      | .000 | 1-2    | .500 | 11  | 10  | 21  | 4.2  | 9-0   | 6  | 5  | 5  | 1  | 23  | 4.6  |
| TOTALS  | 36-4  | 587-16.3 | 75-160 | .469 | 0-0      | .000 | 62-97  | .639 | 70  | 114 | 184 | 5.1  | 88-1  | 18 | 45 | 44 | 19 | 212 | 5.9  |

| 200        | 2007-08 Game-By-Game Statistics — Erica Williamson |     |        |         |        |     |     |     |    |   |    |     |     |     |  |
|------------|--|-----|--------|---------|--------|-----|-----|-----|----|---|----|-----|-----|-----|--|
| Date       | Opponent   | Min | FG-FGA | 3FG-FGA | FT-FTA | Off | Def | Tot | PF | Α | то | Blk | Stl | Pts |  |
| <u>N9</u>  | Miami (Ohio)1^                                     | 18  | 3-6    | 0-0     | 0-0    | 5   | 4   | 9   | 0  | 2 | 0  | 1   | 0   | 6   |  |
| <u>N13</u> | Western Kentucky¹∧                                 | 17  | 1-2    | 0-0     | 0-0    | 1   | 3   | 4   | 4  | 1 | 2  | 1   | 0   | 2   |  |
| <u>N16</u> | @ #3 Maryland1^                                    | 14  | 2-3    | 0-0     | 0-0    | 1   | 0   | 1   | 1  | 2 | 1  | 0   | 0   | 4   |  |
| <u>N20</u> | @ Central Michigan^                                | 9   | 3-6    | 0-0     | 0-0    | 1   | 1   | 2   | 1  | 1 | 2  | 2   | 1   | 6   |  |
| <u>N24</u> | Boston College                                     | 13  | 2-6    | 0-0     | 1-2    | 3   | 2   | 5   | 3  | 0 | 0  | 1   | 0   | 5   |  |
| N27        | Canisius   |     |        |         |        |     |     |     |    |   |    |     |     |     |  |

N27 Canisius

• = indicates BIG EAST Conference game // ^ = indicates game started

1 = Preseason WNIT (semifinalist)

## **Williamson in the BIG EAST Conference**

| Season  | GP-GS | MinAvg.  | FG-FGA | Pct. | 3FG-3FGA | Pct. | FT-FTA | Pct. | Off | Def | Tot | Avg. | PF-DQ | Α | Т  | В  | s  | Pts | Avg. |
|---------|-------|----------|--------|------|----------|------|--------|------|-----|-----|-----|------|-------|---|----|----|----|-----|------|
| 2006-07 | 16-0  | 277-17.3 | 30-71  | .423 | 0-0      | .000 | 33-48  | .688 | 30  | 59  | 89  | 5.6  | 40-1  | 8 | 18 | 18 | 10 | 93  | 5.8  |
| TOTALS  | 16-0  | 277-17.3 | 30-71  | .423 | 0-0      | .000 | 33-48  | .688 | 30  | 59  | 89  | 5.6  | 40-1  | 8 | 18 | 18 | 10 | 93  | 5.8  |