

Baska

2001 NOM Champions • 1997 NOM Final Four GNOM Sweet 16 Berths • 14 NOM Tourney Americaes

2007-08 ND Women's Basketball: Game 13

◆TV:

#14/16 Notre Dame Fighting Irish (11-1 / 0-0 BIG EAST) vs. Richmond Spiders (7-6 / 0-0 Atlantic 10)

♦DATE: January 2, 2008 **♦TIME**: 7:00 p.m. ET Richmond, Va. ◆AT:

Robins Center (9,071) ND leads 2-0

♦1ST MTG: 3/25/89 (ND 51-46) **◆LAST MTG**: 11/28/06 (ND 87-66)

ESPN Radio 1490 AM ♦RADIO:

UND.com Sean Stires, p-b-p

♦LIVE STATS: UND.com **◆TICKETS**: (877) 774-3371



◆ Notre Dame: http://www.UND.com ◆ Richmond: http://www.richmondspiders.com ◆ BIG EAST: http://www.bigeast.org

Storylines

♦SERIES:

- Notre Dame plays its final non-conference road game of the regular season Wednesday at Richmond
- The Irish are 22-8 (.733) all-time in the first game of a new calendar year, with wins in 11 of the past 13 seasons.

fter completing a perfect month of December, No. 14 Notre Dame will look to carry over that success into the new year when it opens 2008 on Wednesday with a 7 p.m. (ET) game at Richmond. The Irish and Spiders will be meeting for the second consecutive season, while this year's contest also will mark the first time Notre Dame has ever faced Richmond on its campus.

Notre Dame (11-1) won its ninth consecutive game last Saturday, downing Saint Francis (Pa.), 82-39 at the Joyce Center. The Irish began the game on a 17-2 run, then wrapped up the game with a massive 50-12 surge that lasted nearly a full 20 minutes between halves. Notre Dame also had a 54-10 scoring edge in the paint and scored 37 points off 24 Red Flash turnovers.

Sophomore center Erica Williamson came off the bench to turn in her best performance of the season with a career-high 16 points, eight rebounds and season-best three blocks. Sophomore guard Ashley Barlow added 12 points and freshman forward Devereaux Peters scored 10 points for the Irish.

Rankings

- Notre Dame is ranked 14th in this week's Associated Press poll and was ranked 16th in last week's ESPN/USA Today poll.
- Richmond is not ranked.

Web Sites

◆ Atlantic 10: http://www.atlantic10.org

Setting The Standard

Under the guidance of 21st-year head coach Muffet McGraw, Notre Dame has evolved into one of the country's leading women's basketball powers. The Irish have appeared in 14 NCAA Tournaments (including a current streak of 12 in a row) and advanced to the NCAA Sweet 16 six times in the past 11 years. Notre Dame also has reached the NCAA Women's Final Four twice, winning college basketball's ultimate prize with the 2001 national championship.

In its history, Notre Dame has developed nine All-Americans, nine WNBA players (including six draft picks in the past seven years) and four USA Basketball veterans (nine medals won). Now in their 31st season in 2007-08, the Irish own an all-time record of 624-279 (.691).

Notre Dame Head Coach Muffet McGraw

Saint Joseph's (Pa.) '77

- ◆ 21st season at Notre Dame
- 460-180 (.719) at Notre Dame.
- 548-221 (.713) in 26 years as head coach.

NOTES

- ◆ 2001 consensus National Coach of the Year
- ◆ Four-time Naismith Coach of the Year finalist
- ◆ Four-time conference Coach of the Year
 - BIG EAST Conference (2001)
 - Midwestern Collegiate Conference (1991)
 - North Star Conference (1988)
 - East Coast Conference (@ Lehigh) (1983)

Ð
\

2007-08 Schedu

N1	Southern Indiana (exhib.)	W, 90-38
N5	Hillsdale (exhibition)	W, 96-64
N9	(24/rv) Miami (Ohio)1	W, 98-50
N13	(23/25) Western Kentucky ¹	W, 78-59
N16	(23/25) @ Maryland (3/3)1	L, 59-75
N20	(23/24) @ Central Michigan	W, 94-41
N24	(23/24) Boston College	W, 88-58
N27	(22/23) Canisius	W, 93-47
D2	(22/23) Michigan	W, 77-46
D5	(16/20) @ Bowling Green	W, 86-84 ^{ot}
D8	(16/20) @ PurdueBTN	W, 61-48
D12	(17/17) Valparaiso	W, 94-56
D21	(17/17) @ IUPUI	W, 67-44
D29	(16/16) Saint Francis (Pa.)	W, 82-39
J2	@ Richmond	7:00 ET
J5	Tennessee ^{CBS}	2:00 ET
J8	@ Louisville ^{CSTV}	7:00 ET
J13	@ West Virginia ESPNU	Noon ET
J16	Villanova	7:00 ET
J19	@ Georgetown ^{BETV}	2:00 ET
J22	DePaul ^{CSTV}	8:00 ET
J27	Connecticut ^{ESPN2}	7:00 ET
J30	Providence	7:00 ET
F2	@ Cincinnati	3:00 ET
F10	Pittsburgh ^{ESPN2}	2:00 ET
F13	Marquette ^{CSTV}	7:00 ET
F16	@ Syracuse	7:00 ET
F19	@ Rutgers ^{CSTV}	8:00 ET
F24	@ DePaul ^{ESPNU}	1:00 CT
F27	 South Florida 	7:00 ET
M1	Seton Hall	2:00 ET
МЗ	• @ St. John's	7:00 ET
M8	BIG EAST 1st Round ^{2-BETV}	TBA
M9	BIG EAST Quarterfinal ^{2-ESPNU}	TBA
M10	BIG EAST Semifinal ^{2-ESPNU}	TBA
M11	BIG EAST Final ^{2-ESPN2}	7:00 ET
M22	NCAA 1st Round ^{3-ESPN/ESPN2}	TBA
M23	NCAA 1st Round ^{3-ESPN/ESPN2}	TBA
M24	NCAA 2nd Round ^{3-ESPN/ESPN2}	TBA
M25	NCAA 2nd Round ^{3-ESPN/ESPN2}	TBA
M29	NCAA Regional Semifinal ^{4-ESPN}	TBA
M30	NCAA Regional Semifinal ^{4-ESPN}	TBA
M31	NCAA Regional Final ^{4-ESPN}	TBA
A1	NCAA Regional Final ^{4-ESPN}	TBA
A6	NCAA Women's Final Four ^{5-ESPN}	TBA
A8	NCAA Championship Game ^{5-ESPN}	TBA

11-1 / 0-0 BIG EAST

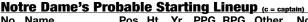
(x) - numbers before opponent are ND rankings in AP/ESPN-USA Today polls; numbers after opponent indicates its ranks

- = BIG EAST Conference game
- 1 = Preseason WNIT (semifinalist)
- 2 = BIG EAST Championship (Hartford, Conn.)
- 3 = First/second round games at: Albuquerque, Baton Rouge, Bridgeport, College Park, Des Moines, Norfolk, Stanford and West Lafayette
- = Regionals at: Greensboro, New Orleans, Oklahoma City and Spokane
- 5 = NCAA Women's Final Four (Tampa, Fla.)

CBS = Game to be televised on CBS

ESPN/ESPN2/ESPNU = Game to be televised on ESPN/ESPN2/ESPNU CSTV = Game to be televised on College Sports Television BTN = Game to be televised on Big Ten Network

BETV = Game to be televised on BIG EAST TV package NOTE: All home games not scheduled for commercial TV broadcast will air live on UND.com



No	Name	Pos	Ht	Yr	PPG	RPG	Other	Notes
33	Melissa D'Amico	С	6-5	Sr.	4.8	2.6	0.7 bpg	Team-best .649 FG%; 7p, 5r vs. Valpo
1	Tulyah Gaines (C)	G	5-7	Sr.	7.0	2.3	4.3 apg	• 2.55 A/TO ratio (4th BE); 6.7 apg last 3
2	Charel Allen (C)	G	5-11	Sr.	13.2	5.3	3.5 apg	 16th on ND all-time scoring list (1,211)
20	Ashley Barlow	G	5-9	So.	12.8	4.5	2.1 apg	 Second in BIG EAST in FT% (.914)
24	Lindsay Schrader	G	6-0	Jr.	11.3	5.8	1.8 spg	Career-high 5 assists vs. Saint Francis
Off :	the Bench For the	Irish						
11	Amanda Tsipis (C)	G	5-9	Sr.	1.4	0.7	0.2 apg	 Averaging career highs in all categories
14	Devereaux Peters	F	6-2	Fr.	8.5	5.5	2.5 bpg	 Dbl-fig scorer 6 of past 7 (10p, 8r vs. SFU)
22	Brittany Mallory	G	5-10	Fr.	7.3	2.7	1.8 spg	• 3.0 steals in past 4 games (4 vs. Valpo)
23	Melissa Lechlitner	G	5-7	So.	6.1	1.4	3.0 apg	 Leads ND reserves in avg. minutes (22.8)
32	Becca Bruszewski	F	6-1	Fr.	4.2	2.3	0.5 spg	 Second on team with .583 FG%
52	Erica Williamson	С	6-4	So.	5.3	3.6	0.9 bpg	 Career-high 16 pts (6-9 FG) vs. SFU
Pronu	nciations: Tulvah (tuh-LIF-uh): C	haral (ch	uh_RFI)	Teinie	(SIP_ice)· I	achlitner	/I FCK_light_ne	or): Bruszowski (hron-SHEFE-skop): D'Amico (duh-ME-koh)



A Quick Look At The Fighting Irish

Even after a 20-12 record and a trip to the second round of the NCAA Tournament in 2006-07, Notre Dame still continues to fly below the national radar. Head coach **Muffet McGraw** wouldn't want it any other way.

Last year, the Irish learned quickly that respect is something that isn't handed to you, but rather earned on the court. It's also a quality that takes time to develop and doesn't come from trophy cases or record books. So although Notre Dame was tabbed fifth in the preseason BIG EAST Conference balloting, it's not a great concern to McGraw and her charges. Instead, they focus on the things they can control and prefer to let the outside world judge them when the season is over.

This year could prove to be unlike any in recent memory for Notre Dame. For one, the Irish will roll out some impressive depth, going virtually two-deep at every floor position. In addition, Notre Dame's new offensive system (a Princeton-based set with four guards and a post) continues to evolve, building upon last year's 70.1 point-per-game average that was its highest since the 2000-01 NCAA national championship season.

Senior guard **Charel Allen** is the top returning scorer and rebounder for the Irish, leading the team in both categories last year (17.0 ppg., 6.2 rpg.). She also was a first-team all-BIG EAST and WBCA honorable mention All-America selection, and was a finalist for the 2007 USA U21 World Championship Team that struck gold this past summer in Moscow.

LAST IRISH GAME

#16/16 Notre Dame 82, Saint Francis (Pa.) 39 December 29, 2007 Joyce Center (Notre Dame, Ind.)

Saint Francis (Pa.) (39)

Janit i iai	1) 6151	a., (55	"					
Player	min	fg-a	3fg-a	ft-a	reb	ast	pf	tp
Bollinger	32	1-5	0-0	3-4	7	0	2	5
Killian	20	0-3	0-0	0-0	5	1	1	0
Scott	38	2-8	0-0	0-0	2	2	0	4
Leach	31	3-6	1-2	0-0	1	3	1	7
Hodges	37	5-14	2-5	6-6	1	2	1	18
Daly	9	0-3	0-3	0-0	0	0	2	0
Donahoe	5	0-0	0-0	0-0	1	0	0	0
Smith	2	0-0	0-0	0-0	1	0	1	0
Robinson	26	2-6	0-0	1-2	5	0	4	5
Team					1			
Totals	200	13-45	3-10	10-12	24	8	12	39

Notre Dame (82)

Noue Dan	10 (02	-)						
Player	min	fg-a	3fg-a	ft-a	reb	ast	pf	tp
D'Amico	10	2-2	0-0	0-0	2	1	0	4
Gaines	23	3-6	0-1	0-0	1	5	0	6
Allen	22	4-8	0-0	0-0	5	2	0	8
Barlow	14	5-7	2-3	0-0	2	1	3	12
Schrader	22	4-8	0-0	0-0	3	5	1	8
Tsipis	7	1-2	0-0	0-0	2	0	0	2
Peters	25	5-7	0-0	0-2	8	4	1	10
Mallory	18	2-9	1-7	2-2	3	1	2	7
Lechlitner	27	3-9	0-1	0-0	3	4	3	6
Bruszewski	12	1-1	0-0	1-2	1	0	0	3
Williamson	20	6-9	0-0	4-6	8	0	2	16
Team					4			
Totals	200	36-68	3-12	7-12	42	23	12	82

Saint Francis (Pa.) 25 14 - 39 Notre Dame 42 40 - 82

FG Pct: Saint Francis (Pa.) 28.9, Notre Dame 52.9. 3-PT FG Pct: Saint Francis (Pa.) 30.0, Notre Dame 25.0. FT Pct: Saint Francis (Pa.) 83.3, Notre Dame 58.3. Turnovers: Saint Francis (Pa.) 24, Notre Dame 13. Blocked Shots: Saint Francis (Pa.) 2 (Killian 2), Notre Dame 6 (Williamson 3). Steals: Saint Francis (Pa.) 10 (Hodges 6), Notre Dame 8 (Allen, Schrader, Mallory 2). Attendance: 6,405.

Allen's backcourt partner and classmate is point guard **Tulyah Gaines**. Now in her second full season at the helm of the Notre Dame offense, the speedy Gaines averaged 9.6 points per game along with team highs of 3.9 assists and 2.0 steals per contest. She also is a two-year team captain who commands instant respect from teammates, coaches and opponents

The Irish will benefit from the return of junior guard **Lindsay Schrader**, who missed the entire 2006-07 season with a torn ACL in her right knee. Schrader, who retains three years of athletic eligibility, was Notre Dame's second-leading scorer (10.5 ppg.) and top rebounder (5.4 rpg.) as a rookie in 2005-06 and will look to regain that form this season.

Last year saw Notre Dame break new ground by becoming the first school ever to put three players on the BIG EAST All-Freshman Team. Guards **Ashley Barlow** (10.3 ppg., 5.4 rpg.) and **Melissa Lechlitner** (6.3 ppg., 2.7 apg.) will provide a superb complement to the veteran Allen-Gaines tandem, while center **Erica Williamson** (6.1 ppg., 5.3 rpg., 1.3 bpg.) showed flashes of potential throughout her rookie season and is poised for increased development this year.

Headlining a three-player freshman class (ranked 11th nationally by Blue Star Basketball) is **Devereaux Peters**, a smooth 6-2 forward who was a consensus All-American as a senior last year at national powerhouse Fenwick High School in Oak Park, III. Fellow post **Becca Bruszewski** (Valparaiso, Ind.) finished third in last season's Indiana Miss Basketball voting and was a perennial all-state pick. And, guard **Britany Mallory** (Baltimore, Md.) offers a perimeter shooting threat, as well as a cerebral player who will mesh well in the Irish offensive system.

Winningest Teams

(1996-97 to present)

Connecticut

Louisiana Tech

Old Dominion

NOTRE DAME

UC Santa Barbara

through games of Dec. 31

Texas Tech

Tennessee

Duke

Purdue

371

362

330

307

292

290

269

♦278

Potent Notables About The Irish

•	Notre Dame is
	among the na-
	tion's winningest
	programs during
	the past 11 sea-
	sons (1996-97 to
	present), ranking
	seventh with 278
	victories in that
	span.

	victories in that
	span.
•	Notre Dame's in-
	coming class of
	2008 (next year's

2008 (next year's freshmen) has an average ranking of 15th (peaking at No. 8 by *Dan Olsen Collegiate Girls Basketball Report*), marking the 12th consecutive season that the Irish attracted a Top 25 recruiting class. Notre Dame is one of only three schools (along with Connecticut and Tennessee) to have an active streak of that length.

Notre Dame ranks eighth in the latest unofficial national attendance rankings (compiled by the Wisconsin Sports Information Office), averaging 6,551 fans to its seven home games this season (including 10,825 vs. Michigan on Dec. 2 — the fourth-largest crowd in school history). The Irish also have attracted 5,000-or-more fans to 101 of their last 103 home games, including three Joyce

Notre Dame Sports Information

C112 Joyce Center, Second Floor
Notre Dame, IN 46556
phone (574) 631-7516 // fax (574) 631-7941
Chris Masters, Asst. Sports Information Director (WBB)
masters.5@nd.edu // cell (574) 532-4166

Media Services

The official Notre Dame athletics web site contains schedules, rosters, updated statistics and historical information from previous seasons. High-resolution color headshots and action photos of Notre Dame players, coaches and staff are available upon request.

Official Notre Dame athletics web site:

• http://www.UND.com

In-Season Interview Policy

All requests for Notre Dame player, coach or staff interviews must be made through **Chris Masters** and 24 hours' notice is appreciated. Please be aware that student-athletes' academic obligations always take precedence before any interview requests.

Media members also may speak to Irish team personnel before or after practice sessions. While most practices are open to the media, some may be closed at the coaching staff's discretion — contact **Chris Masters** for the latest practice schedule and availability.

On game days, no interviews will be granted with any Notre Dame player or coach prior to competition.

Credentials / Parking

Season credentials will be issued to all media covering the Irish on a regular basis. Please note — any Notre Dame men's basketball season credentials also offer access to all Irish women's basketball games.

For single-game credentials, contact **Chris Masters** no less than 24 hours before tipoff. Credential requests must be submitted via fax on official letterhead. Passes are left at the media will call entrance (Gate 1) of the Joyce Center.

Parking is free for all Irish women's basketball games.

Credentials remain the property of the University of
Notre Dame and may be revoked at any time.

Game Notes

Notre Dame's game notes package is completed and made available on-line through the official Irish athletics web site during the season, usually at least one day prior to tipoff. Notre Dame's game notes are in Adobe PDF format and will be distributed via *electronic means only* (e-mail or web). Fax distribution is by request only.

Please contact **Chris Masters** if you wish to be added to the e-mail distribution list for Notre Dame's regular women's basketball release.

Gameday Services

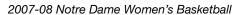
Gameday packages containing game notes, flipcards and other information will be available on press row prior to all home contests. A pre-game meal also is served in the arena level media room (exit court via Gate 8 ramp behind visitors' bench, make first right, enter first door on right) beginning 75 minutes before tipoff.

A bank of statistics monitors is located on press row for the media's convenience. Final statistics books include an official NCAA box score and play-by-play. Telephone, copier and fax services are available on a first-come, first-served basis. The Joyce Center also offers wireless Internet capability— check with **Chris Masters** for access.

Post-Game Press Conferences

Following each Notre Dame home game, Irish head coach **Muffet McGraw** and selected players, followed by the visiting head coach and selected players, will be available to speak with the media. Post-game press conferences are held in the Joyce Center auditorium, located near Gate 1 on the first floor of the arena (exit floor via Gate 1 ramp to right of press row, go straight and turn right at WBB office).

Media members should submit player requests for post-game interviews to **Chris Masters** at the final media timeout of the second half.



Around

Ħe

BEG

EAST



2007-08 Standings

_					
	BIG I	EAST	Overall		
	W	L	W	L	
(1/1) Connecticut	0	0	11	0	
Syracuse	0	0	12	1	
♦(14/16) NOTRE DAME	0	0	11	1	
(15/13) DePaul	0	0	11	1	
Louisville	0	0	11	2	
South Florida	0	0	10	2	
(17/17) West Virginia	0	0	10	2	
(6/6) Rutgers	0	0	9	2	
Seton Hall	0	0	9	2	
Pittsburgh	0	0	10	3	
Providence	0	0	10	3	
Villanova	0	0	10	3	
Cincinnati	0	0	9	3	
Georgetown	0	0	9	3	
St. John's	0	0	9	4	
Marquette	0	0	7	5	

Through games of Dec. 31

(n) Rankings in Associated Press/ESPN-USA Today polls (AP poll of Dec. 31; ESPN-USA Today poll of Dec. 24)

Player of	f the Week
-----------	------------

Nov. 19	Krystal Ellis, Marquette
Nov. 26	Laura Kurz, Villanova
Dec. 3	Shavonte Zellous, Pittsburgh
Dec. 10	Angel McCoughtry, Louisville
Dec. 17	Jill Stephens, Cincinnati
Dec. 24	Allie Quigley, DePaul
Dec. 31	Noteisha Womack, Seton Hall

Freshman of the Week

Nov. 19	Maya Moore, Connecticut
Nov. 26	Maya Moore, Connecticut
Dec. 3	Keshia Hines, Louisville
Dec. 10	Ebonie Williams, Seton Hall
Dec. 17	Angel Robinson, Marquette
Dec. 24	Erica Morrow, Syracuse
Dec. 31	Maya Moore, Connecticut

Upcoming BIG EAST Games

Wednesday, January 2 Notre Dame at Richmond	7:00p
South Florida at Vanderbilt	7:00p
Pepperdine at Rutgers	7:30p
Western Michigan at Marguette	8:00p
Tennessee at DePaul	9:00p
Thursday, January 3	
 Connecticut at Villanova 	7:00p
Friday, January 4	
Brown at Georgetown	7:30p
Saturday, January 5	
Tennessee at Notre Dame	2:00p
 Cincinnati at Seton Hall 	2:00p
 Providence at Marquette 	2:00p
 Louisville at Syracuse 	7:00p
 West Virginia at South Florida 	7:00p
 St. John's at Rutgers 	8:00p
Sunday, January 6	
Connecticut at Purdue	1:30p
 Pittsburgh at DePaul 	2:00p
Tuesday, January 8	
 Notre Dame at Louisville 	7:00p
 Georgetown at Cincinnati 	7:00p
 South Florida at St. John's 	7:00p
 Seton Hall at Villanova 	7:00p
 Rutgers at Marquette 	9:00p
Wednesday, January 9	
 Syracuse at Pittsburgh 	7:00p

• = BIG EAST Conference game
All times <u>Eastern</u> and subject to change

West Virginia at Connecticut (Gampel)

7:30p



Center sellouts of 11,418 (most recently on Dec. 31, 2005 vs. Tennessee). Last season, Notre Dame ranked 10th nationally in attendance (6,364 fans per game), marking the seventh consecutive year the Irish were among the national top 20 in attendance. The Irish have become a regular fixture

The Irish have become a regular fixture in the WNBA Draft in recent years, as six Notre Dame players have been selected in the past seven seasons. Megan Duffy was the most recent Irish player to be chosen, going to the Minnesota Lynx in the third round (31st overall pick) of the 2006 WNBA Draft. Duffy and Ruth Riley (San Antonio) both have been active in the league during the 2007 season, with Riley making her sixth playoff appearance (on her third different team) in a solid seven-year pro career. All told, seven Notre Dame alums have competed in WNBA regular-season play, with three of them combining to win four league championships - Riley won a pair of crowns with the Detroit Shock (2003 Finals MVP, 2006), Coquese Washington toiled for the 2000 Houston Comets, while Jacqueline Batteast was Riley's teammate on the '06 title-winning squad in Detroit.

• Notre Dame has been an elite program in the classroom as well. For the second year in a row, the Irish posted a perfect 100-percent Graduation Success Rate (GSR), according to figures released by the NCAA in October 2007. Notre Dame was one of 23 Division I-A programs to achieve this distinction, and one of only two BIG EAST schools (Syracuse was the other). Furthermore, since Muffet McGraw became the Irish head coach in 1987, every Notre Dame women's basketball player that has completed her athletic and academic eligibility at the University has graduated (a perfect 53-for-53 success rate).

A Quick Look At Richmond

A year older and a year wiser, Richmond is prepared to move into the upper echelon of the Atlantic 10 Conference this season. The Spiders have eight returning letterwinners, including four starters, back from last year's 13-17 club that lost eight games by single digits (two in overtime). UR also adds four talented freshmen to the mix, all of whom are making solid contributions in their first season of college ball.

After a 1-3 start, Richmond (7-6) has bounced back well, winning six of its last nine games. However, the Spiders are coming off a 89-59 loss at fifth-ranked Maryland last Saturday in the Terrapin Classic. Freshman guard **Brittani Shells** scored a game-high 27 points and sophomore guard **Danielle Bell** came off the bench to add 10 points for UR, which fell victim to a hot-shooting Maryland squad that connected at a .540 clip from the field.

Redshirt junior **Johanna McKnight** leads Richmond in scoring (13.6 ppg.), field goal percentage (.467), three-point percentage (.429) and steals (2.6 spg.). Shells is second in scoring (13.5 ppg.), three-point percentage (.420) and steals (1.8 spg.) for the Spiders, who average 63.6 points per game and average close to six three-pointers per night.

Head coach **Michael Shafer** is in his third season at Richmond with a 33-40 (.452) record. He is 0-1 in his career against Notre Dame.

The Notre Dame-Richmond Series

Wednesday's game will be the third in the series between Notre Dame and Richmond, with the Irish having won their first two matchups with the Spiders. The teams first met on March 25, 1989 at the National Women's Invitation Tournament (NWIT) in Amarillo, Texas, with Notre Dame rallying for a 51-46 win over UR in the seventh-place game of that tournament (and wrapping up head coach **Muffet McGraw's** second season with the Irish).

The schools renewed acquaintances last season, opening a home-and-home series on Nov. 28, 2006, with Notre Dame claiming an 87-66 win at the Joyce Center.

The Last Time Notre Dame And Richmond Met

Mixing its aggressive defense with an efficient offensive performance, Notre Dame led virtually from the opening tip to the final horn in an 87-66 victory over Richmond on on Nov. 28, 2006 at the Joyce Center. The Irish (4-2) shot a season-high 54.4 percent from the floor (31-of-57) and had five players score in double figures, led by **Charel Allen**, who scored a (then) career-high 22 points and added six rebounds for good measure.

Melissa D'Amico ably complemented her classmate in the post, tallying 15 points on 6-of-7 shooting. Ashley Barlow chipped in 11 points, while Crystal Erwin and Melissa Lechlitner contributed 10 points apiece.

Johanna McKnight scored a team-high 14 points and **Christina Campion** tossed in 13 points for Richmond (2-5), which was playing the third of five consecutive road games.

The first five minutes of play saw four ties, with Richmond taking its one and only lead at 8-6 on a layup by **Nikita Thomas** at the 15:45 mark. D'Amico answered back 12 seconds later to knot the score and the Irish would never trail again. Yet, Notre Dame could never quite shake the Spiders during the first half, getting up by as many as eight points twice before UR scratched back to within a point. Campion's late three-pointer helped the visitors make it a one-possession game (34-31) at halftime.

It took about five minutes in the second half before Notre Dame slammed on the accelerator, using a 21-6 run to break on top by double figures and effectively quash any hopes Richmond had for a comeback. Barlow was a key figure in the run with seven points, while **Erica Williamson** added four markers and Lechlitner canned a trey, as the Irish scored a season-high 53 points in the second half.

Other Notre Dame-Richmond Series Tidbits

 Maryland is the lone common opponent between Notre Dame and Richmond. Both schools lost on the road to the Terrapins

 the Irish suffered their only defeat of the season (75-59) on Nov. 16, while UR fell to

5 fighting irish women's basketball 2007-08



LAST IRISH GAME vs. RICHMOND

Notre Dame 87, Richmond 66 November 28, 2006 Joyce Center (Notre Dame, Ind.)

Richmon	d (66)							
Player	min	fg-a	3fg-a	ft-a	reb	ast	pf	tp
Thomas	11	1-2	0-0	0-0	4	1	1	2
Campion	30	5-8	2-4	1-3	5	2	3	13
Powell	25	1-2	1-1	1-3	1	3	2	4
Hawkins	35	3-13	0-1	0-2	3	4	2	6
McKnight	19	6-10	2-2	0-0	3	0	2	14
Morrow	3	0-0	0-0	0-0	0	1	0	0
Hendrix	17	1-5	0-1	0-0	4	2	1	2
Holzer	20	4-6	0-0	1-1	3	1	4	9
Williams	25	3-8	2-4	2-4	2	2	2	10
Bell	13	1-4	0-2	3-4	2	2	4	5
Zygaite	2	0-0	0-0	1-2	0	0	1	1
Team					4			
Totals	200	25-58	7-15	9-19	31	18	22	66

Notre Dam	ne (8	7)						
Player	min	fg-a	3fg-a	ft-a	reb	ast	pf	tp
Erwin	23	4-6	2-3	0-0	2	1	1	10
D'Amico	20	6-7	0-0	3-4	4	2	4	15
Gaines	23	2-2	0-0	3-4	3	4	3	7
Allen	32	10-18	2-4	0-0	6	1	1	22
Gray	19	0-4	0-3	0-0	2	2	3	0
Tsipis	4	0-0	0-0	0-0	0	0	0	0
Barlow	31	2-7	1-2	6-6	5	3	1	11
Lechlitner	28	3-7	2-5	2-2	3	3	1	10
Ben-Tsvulun	4	0-0	0-0	3-4	2	0	1	3
Williamson	16	4-6	0-0	1-2	7	1	3	9
Team					1			
Totals	200	31-57	7-17	18-22	35	17	18	87
Richmond Notre Dame	,	31 35 34 53		66 87				

FG Pct: Richmond 43.1, Notre Dame 54.4. 3-PT FG Pct: Richmond 46.7, Notre Dame 41.2. FT Pct: Richmond 47.4, Notre Dame 81.8. <u>Turnovers</u>: Richmond 21, Notre Dame 16. <u>Blocked</u> Shots: Richmond 0, Notre Dame 3. Steals: Richmond 6 (Williams 2), Notre Dame 9 (Lechlitner 3). Attendance: 5,629.

Maryland, 89-59 this past Saturday in the Terrapin Classic.

- The Irish have had just one Virginia native on their roster in the program's 31-year history. Fairfax native Cynthia Battel was a guard on the 1978-79 Notre Dame squad, averaging 1.8 points and 0.5 rebounds in 12 games for the Irish, who went 16-6 in their second season of existence (and were playing in the AIAW as a Division III member).
- Freshman guard Brittany Mallory (Baltimore, Md./McDonogh School) was a member of the Fairfax Stars AAU program from 2005-06.
- UR sophomore forward Katie Holzer is a 2006 alum of Archbishop Carroll High School in Radnor, Pa., the same school where Notre Dame's Muffet McGraw made her head coaching debut from 1977-79 (leading the ACHS girls' basketball team to a combined 50-3 record and the 1979 Philadelphia Catholic League title).
- Notre Dame is 10-10 (.500) all-time against Virginia schools, but has just a 5-9 (.357) record away from the Jovce Center. The Irish have played six Virginia schools in their history, but have not set foot in

ND vs. State of Virginia				
	Overall	Away		
JMU	0-2	0-2		
Liberty	2-0	2-0		
ODU	1-5	0-4		
♦UR	2-0	1-0		
UVa	0-2	0-2		
VaTech	5-1	2-1		
TOTAL	10-10	5-9		
	(.500)	(.357)		

the Commonwealth since Feb. 9, 2003, when they dropped a 53-50 decision at Virginia Tech.

Notre Dame In the Polls

Associated Press Poll					
			Weeks	s Ranked	
Week	Points	Rank	07-08	All Time	
Preseason	131	24	1	140	
Nov. 12, 2007	112	23	2	141	
Nov. 19, 2007	119	23	3	142	
Nov. 26, 2007	231	22	4	143	
Dec. 3, 2007	402	16	5	144	
Dec. 10, 2007	435	17	6	145	
Dec. 17, 2007	472	17	7	146	
Dec. 24, 2007	536	16	8	147	
Dec. 31, 2007	615	14	9	148	
SEASON HIGHS	615	14			

ECDN	/I ICA	Todou	Chaches'	Dal

			Weeks	<u> Ranked</u>
Week	Points	Rank	07-08	All Time
Preseason	57	_	_	131
Nov. 13, 2007	41	25	1	132
Nov. 20, 2007	83	24	2	133
Nov. 27, 2007	122	23	3	134
Dec. 4, 2007	176	20	4	135
Dec. 11, 2007	237	17	5	136
Dec. 18, 2007	273	17	6	137
Dec. 25, 2007	289	16	7	138
SEASON HIGHS	289	16		

While Notre Dame will be playing Richmond on its campus for the first time Wednesday night, it won't be the first visit to UR's Robins Center for the Irish. On Dec. 4-5, 1999, Notre Dame defeated No. 9/12 North Carolina (99-86) and Liberty (85-68) in that arena to win the Wachovia Women's Basketball Invitational, hosted by Richmond. Then-freshman guard Alicia Ratay scored a career-high 32 points (12-15 FG, 6-8 3FG) in the UNC win, while then-junior center Ruth Riley scored 32 points in the championship game victory over Liberty. Current Irish assistant coach Niele Ivey also started both games in Richmond, notching a double-double vs. North Carolina (17 points, career-high/tourney record 13 assists). Riley was named the tournament's Most Valuable Player, while Ratay earned a place on the all-tournament

Notre Dame vs. The Atlantic 10 Conference

CHAR

DAY

DUQ

GW

FORD

ND vs. Atlantic 10

0-0

22-6

2-0

1-0

2-0

4-5

1-0

0-0

2-0

0-0

1-1

6-1

2-2

20-3

63-18

(.778)

Overall Away

0-0

12-3

1-0

0-0

1-0

2-3

1-0

0-0

1-0

0-0

1-1

3-0

0-2

12-1

34-10

(.773)

Notre Dame is 63-18 (.778) all-time against the current members of the Atlantic 10 Conference, including an active 10-game winning streak against that league's present align-

league's present align-	La Salle
ment.	UMASS
The last time the	URI
Irish lost to a current	♦UR
A-10 school was on	SBU
Feb. 18, 1995, when	SJU
La Salle defeated Notre	SLU
	TEM
Dame, 84-68 in Phila-	XU
delphia, when both	TOTAL
schools were then part	
of the Midwestern Col-	

legiate Conference (now known as the Horizon League).

The Irish also are 34-10 (.773) against the A-10 away from the Joyce Center, with Wednesday's visit to Richmond marking the first road game at an A-10 school for Notre Dame since

National Polls Associated Press Poll

• D	ecember 31, 2007: Poll #9			
	Team	Rec	Pts	LW
1	◆Connecticut (49)	10-0	1,249	1
2	Stanford (1)	12-1	1,177	2
2 3 4	♦ Tennessee	10-1	1,145	2 3
4	North Carolina	13-1	1,083	4
5	♦ Maryland	16-1	1,052	5
6	♦Rutgers	9-2	1,008	6
7	Georgia	12-0	961	7
8	Oklahoma	9-2	910	9
9	Baylor	10-1	822	10
10	California	11-2	742	11
11	LSU	10-2	735	8
12	Duke	10-3	675	13
13	Texas A&M	11-2	636	14
14	NOTRE DAME	11-1	615	16
15	♦ DePaul	11-1	484	12
16	Texas	11-2	446	19
17	♦West Virginia	10-2	441	18
18	Auburn	12-2	386	15
19	Old Dominion	9-3	272	23
20	George Washington	10-3	242	22
21	Ohio State	9-3	228	17
22	Wyoming	11-1	190	21
23	Colorado	10-2	137	25
24	Oklahoma State	12-1	127	24
25	Arkansas	14-0	89	_
Oth	ers Receiving Votes: Texas Te	ch 82 Geo	orgia Tec	

Others Receiving Votes: Texas Tech 82. Georgia Tech 61. ◆Louisville 55, Vanderbilt 45, Michigan State 36, ◆Pittsburgh 22. Arizona State 21. Minnesota 17. ◆Svracuse 13, Illinois State 13, Virginia 10, James Madison 6, Middle Tennessee 6, Florida State 5, North Carolina State 2, Hartford 1, Liberty 1, Utah 1, Wake Forest 1.

ESPN/USA Today Coaches' Poll

• December 25, 2007: Poll #8			
Team	Rec	Pts	LV
1 ◆Connecticut (29)	9-0	773	
2 Stanford	10-1	719	4
3 ◆Tennessee (2)	10-1	714	
4 North Carolina	12-1	691	
5 ◆Maryland 6 ◆Rutgers	14-1	638	
6 ♦Rutgers	8-2	621	(
7 Georgia 8 LSU	10-0	593	7
8 LSU	9-2	567	8
9 Oklahoma	8-2	539	ç
10 Baylor	9-1	478	11
11 California	9-2	446	12
12 Texas A&M	9-2	392	10
13 ♦DePaul	10-0	375	14
14 Duke	9-3	357	15
15 Auburn	11-1	337	16
16 NOTRE DAME	10-1	289	17
17 ♦West Virginia	10-2	267	13
18 Ohio State	9-2	260	18
19 Texas	9-2	170	20
20 George Washington	9-3	162	22
21 Vanderbilt	9-3	150	19
22 Wyoming	11-1	86	25
23 Arkansas	12-0	82	_
24 Arizona State	6-5	59	2
25 Oklahoma State	10-1	47	23
Others Receiving Votes: Hartford	46, Texas	Tech 40	, Old
Dominion 36, Georgia Tech 26, Mic			

isville 13, Florida State 12, Iowa State 12, Marist 11, Utah 11, ◆Pittsburgh 10, North Carolina State 6, ◆Marquette 5, Liberty 4, Colorado 3, Penn State 3, Middle Tennessee 2. Illinois State 1. Minnesota 1. South Alabama 1.

First-place votes shown in parentheses LW = last week

♦ = 2007-08 Notre Dame opponent



Richmond Series







Notre Dame Leads Series, 2-0

Date	Site	Result	Score
3/25/89	Amarillo, Texas ¹	W	51-46
11/28/06	Notre Dame	W	87-66

1 = NWIT (Seventh-Place Game,

Series Scoring	Total	Average
Notre Dame	138	69.0
Richmond	112	56.0

Current Win Streak: Notre Dame - 2 games Muffet McGraw vs. Richmond: 2-0 Michael Shafer vs. Notre Dame: 0-1 McGraw vs. Shafer: McGraw leads 1-0 **ND Biggest Win:** 21 (87-66 on 11/28/06) **UR Biggest Win:** None

ND Longest Win Streak: 2 (1989-2006)

UR Longest Win Streak: None

THE TALE OF THE TAPE

	ND	UR
Overall/conference record AP/ESPN-USA Today rank*	11-1/0-0 14/16	7-6/0-0 —
SCORING Points scored per game Points allowed per game Field goal percentage Three-point percentage Free throw percentage	81.4 53.9 .479 .286 .714	63.6 66.5 .401 .338 .606
REBOUNDING Rebounds per game Opponent rebs. per game Rebounding margin	40.7 34.6 +6.1	34.8 37.3 (-2.5)
OTHER Assists per game Turnovers per game Assist/turnover ratio Blocked shots per game Steals per game	18.4 12.9 1.43 4.7 12.5	12.8 18.1 0.71 2.8 9.0

^{* =} AP poll as of Dec. 31; ESPN-USA Today poll as of Dec. 24

Dec. 9, 2004, when the Irish posted a 65-39 win

Start Me Up

For only the third time in its 31-year history, Notre Dame has gotten off to an 11-1 start or

better. In 2000-01, the Irish opened with 23 consecutive victories, en route to their first-ever No. 1 ranking and eventually, the program's first national championship.

Best 12-Ga	ame Starts
12-0	2000-01
♦11-1	2007-08
11-1	2004-05
10-2	
(most recentl	y: 1999-00)

More recently, Notre

Dame began the 2004-05 season with a 13-1 record, winning its first seven games (including the Preseason WNIT title) before a Dec. 2 overtime loss to 15th-ranked Michigan State. The Irish then reeled off six more wins and finished the year with a 27-6 record.

We're Going Streaking!

Notre Dame's current nine-game win streak is its longest since a 10-game run from Jan. 16-Feb.

15, 2005. The Irish have amassed nine doubledigit win streaks in program history (seven in the Muffet McGraw era), led by the schoolrecord 23-game success string to open the 2000-01 national championship season.

ND Double-Digit Winning Streaks		
23	2000-01	
20	1999-00	
15	1990-91	
12	1989-90	
11	1998-99	
10	four times	
(most recent	tly: 2004-05)	

Perhaps hidden within the current win streak is the fact that Notre Dame has won four consecutive road games. That's the longest run for the Irish away from the Joyce Center since they won five in a row on the road from Jan. 19-Feb. 15, 2005 (ironically part of the program's most recent 10-game winning streak).

Winning Ten-Dencies

With its 67-44 victory at IUPUI on Dec. 21, Notre Dame picked up its 10th win of the season, matching the second-quickest run to doubledigit wins in program history (2000-01 - 75-56 at Marquette). The 2004-05 club, bolstered by a four-game run to the Preseason Women's National Invitation Tournament (WNIT) title, earned its 10th win of the season on Dec. 19, 2004, with a 50-47 victory at Marquette.

Chart Toppers

Notre Dame is peppered throughout the latest NCAA statistical rankings (as of Dec. 17). The Irish among the top 20 in the nation in seven categories, led by No. 2 rankings for assist/turnover ratio (currently 1.43) and fewest turnovers per game (12.92). Notre Dame also is fourth in scoring offense (81.4), sixth in both scoring margin (+27.5) and field goal percentage (.479), 12th in assists (18.42) and 16th in steals (12.5).

A full recap of Notre Dame's positions on the NCAA statistics charts (and its relation to the national leaders) can be found on page 10 of this notes package. The new NCAA statistics report will be released Friday.

Thirty Deeds

Seven of Notre Dame's 11 wins this season have come by at least 30 points, while the Irish held a 32-point lead midway through the second half vs. Western Kentucky (Nov. 13) and a 28-point edge down the stretch at IUPUI (Dec. 21). This marks the first time in school history that Notre Dame has fashioned seven 30-point wins in its first 12 games.

It's also the first time since the 2000-01 national championship season that the Irish have logged at least seven 30-point wins in a single season. That year, Notre Dame collected a school-record 10 30-

Most 30-Point Wins Single Season		
10	2000-01	
♦7	2007-08	
7	1998-99	
6	1990-91	
6	1989-90	

point victories, but only five of those came in the first 12 games.

What's more, the Irish had a streak of four consecutive 30-point wins from Nov. 20-Dec. 2. The last time Notre Dame did that was Jan. 20-30, 1999, when the Irish had four straight 30point victories, all during BIG EAST Conference play - at Seton Hall (87-47), home vs. St. John's (99-60), at Syracuse (94-61) and at Providence (97-59).

Put A Tiger In Your Tank

Less than two seasons after posting the program's lowest scoring output (64.5 ppg) since 1980-81 (its first as a Division I program), Notre Dame has reversed that trend in a big way.

The Irish currently rank third in the BIG EAST Conference in scoring (and fourth in the country as of Dec. 17) at 81.4 points per game, having tallied at least 77 points in nine of their 11 wins. What's more, Notre Dame also has the secondhighest scoring average after 12 games in pro-

gram history, topped only by the 1995-96 squad (81.7 ppg.) and ahead of the 1998-99 team (80.9 ppg.) that went on to post a single-season school record with an 81.0ppg. scoring average.

ND Scoring A	
81.7 ppg	1995-96
♦81.4 ppg	2007-08
80.9 ppg	1998-99
79.2 ppg	1990-91
78.0 ppg	2000-01

What's more, Notre Dame has scored at least 90 points four times this season. That's the most 90-point games for the Irish in one

year since 2000-01, when they also had four such outings. In fact, during the six seasons between then and now (2001-02 through 2006-07), Notre Dame had a combined total of four 90-point games.

Most 90-Point Games Single Season		
7	1998-99	
7	1996-97	
6	1995-96	
5	1994-95	
♦ 4	seven times	
(most r	ecently: 2007-08)	

Notre Dame also

ranks second in the conference (and sixth in the nation) in scoring margin, outpointing its opposition by 27.5 points per night.

Spreading The Wealth

One of the hallmarks of Notre Dame's squad this season is its balance and depth. That's been particularly evident through the first 14 games of







3-0

2-0

0-0

11-1

the season (counting the exhibitions), with six different players from all five floor positions and all four classes leading the team in scoring.

Double Trouble

Another example of Notre Dame's balance this season is seen in its point distribution. No fewer than 10 of the 11 Irish players on this year's roster have scored in double figures at least once this season, with only senior walk-on guard Amanda Tsipis yet to crack the 10-point mark.

Notre Dame also has had at least three double-figure scorers in all but one game (Purdue) this season. What's more, the Irish fielded five double-figure scorers in three consecutive games from Nov. 20-27. It's believed to be the first time in school history (and certainly the first time in the Muffet McGraw era) the Irish have pulled off that feat of three straight games with five double-digit scorers, although records are incomplete prior to the 1983-84 season.

Protecting The Pill

Notre Dame has gotten off to a strong start this season, thanks in large part to its ability to take care of the basketball. The Irish are averaging just 12.9 turnovers per game (second-best in the nation as of Dec. 17) and have yet to commit more than 18 giveaways this year. On the flip side, Notre Dame is forcing 23.8 turnovers per night, resulting in a BIG EAST Conference-best +10.92 turnover margin (more than 3.5 takeaways better than second-place DePaul).

The Irish took ball protection to a new level in their loss at No. 3 Maryland on Nov. 16. Notre Dame set a school record with only three turnovers against the Terrapins, with two of those giveaways coming on offensive fouls. The previous school record for fewest turnovers was six. set on Feb. 12, 2006 at DePaul.

With only three turnovers, it probably comes as no surprise that Maryland did not register a steal against Notre Dame. However, what is surprising is that it was the first time in the 31-year history of the Irish program that an opponent did not record a steal against Notre Dame. Several opponents had only one steal vs. the Irish, with the most recent being Boston College on March 19, 2006 in the first round of the NCAA Tournament (played at West Lafayette, Ind.).

Keeping It On The Plus Side

Notre Dame has registered a positive assist-toturnover ratio in 10 of its 12 games this season, only finding the red in its Nov. 13 win over Western Kentucky (12 assists, 15 turnovers) and Dec. 8 victory at Purdue (15/18).

For the year, the Irish rank second in the BIG EAST (and second nationally) with a 1.43 assist-to-turnover ratio, trailing only top-ranked Connecticut (1.46). Notre Dame also has assisted on 56.7 percent of its field goals this year (221 assists on 390 baskets), ranking third in the conference and 12th in the country with 18.42 assists per game.

Off And Running

Notre Dame has wasted little time in jumping ahead of its opponents this season. In seven of their 11 wins, the Irish have opened up a double-

digit lead less [than 10 minutes into the game, while a 20-0 run late in the first half at Central Michigan aided that win, as did a

18-3 first-half

IND I II St II a	ii ocornig rians
Miami (Ohio)	30-4 (20:00 to 9:30)
W. Kentucky	18-5 (20:00 to 12:59)
@ Maryland	10-0 (18:47 to 15:47)
@ C. Michigan	20-0 (5:37 to 1:04)
Boston College	18-4 (20:00 to 13:57)
Canisius	14-0 (11:39 to 6:50)
Michigan	21-4 (17:32 to 11:40)
@ Bowling Green	18-3 (10:03 to 3:59)
Valparaiso	15-2 (8:37 to 4:04)
Saint Francis (Pa.)	17-2 (20:00 to 13:41)
-	

ND First-Half Scoring Runs

Even in its lone defeat at third-ranked Marvland, Notre Dame made a statement early with a 10-0 run in the first five minutes of action and led by as many as five points in the first half before the Terrapins rallied back for the win.

Going Into Lockdown

surge at Bowling Green.

Notre Dame has held 10 of its 12 opponents this season to fewer than 60 points. The Irish also currently rank sixth in the BIG EAST in scoring defense at 53.9 points per game.

That's the fourthlowest opponent scoring average through 12 games for Notre Dame, third-lowest since elevating to Division I in 1980-81, and secondlowest of the Muffet McGraw era. In fact,

ND Scoring Defense 1st 12 Games Of Year			
50.6 ppg	1977-78*		
50.8 ppg	1981-82		
53.7 ppg	2000-01		
	2007-08		
57.3 ppg	1978-79*		
* = program at D	Division III level		

the only Irish squad in the past 26 seasons that has gotten off to a better defensive start was the 2000-01 national championship team (53.7

Allen Climbing Irish Points Ladder

Senior guard Charel Allen continues to make her way up Notre Dame's all-time scoring list, currently stand-

ing 16th with [1,211 points. Two more spots are well within Allen's reach, with Letitia Bowen in 15th place (1,219 from 1991-95)

- 1	ND Career Scoring L	IST
10.	Niele Ivey (1996-01)	1,430
11.	Shari Matvey (1979-83)	1,373
12.	Margaret Nowlin (1988-92)	1,312
13.	Megan Duffy (2002-06)	1,290
14.	Mary Beth Schueth (1981-85)	1,233
15.	Letitia Bowen (1991-95)	1,219
16.	◆Charel Allen (2004-p)	1,211

and Mary Beth Schueth in 14th place (1,233 from 1981-85).

What's more, Allen is 219 points away from moving into the top 10 on the Irish career scoring charts. The person currently holding down that position? First-year assistant coach Niele Ivey, who tallied 1,430 points from 1996-2001.

Clutch When It Counts

Notre Dame is 22-30 -(.733) from the free throw line in the final two minutes (plus overtime) this season. Leading the way is sophomore guard Ashley Barlow, who is 4-4 this year and 14-16 (.875) in her career when toeing the line

ND Free Final 2 Mi		
Barlow	4-4	1.000
Allen	1-1	1.000
Tsipis	5-6	.833
Mallory	6-8	.750
Lechlitner	3-4	.750
Bruszewski	3-6	.500
Gaines	0-1	.000
TOTAL 2	22-30	.733

down the stretch. Fellow sophomore guard Melissa Lechlitner also has been solid from

2007-08 Trends

Time of Game

Trailing at the half

Turnovers

Commit fewer turnovers

Day of the Week Sunday Monday Tuesday Wednesday Thursday Friday Saturday

Day games (before 6 p.m local time)

Night games (6 p.m. or later local time)	7-1
Location	
Home games	7-0
Road games	4-1
Neutral site games	0-0
Halftime score	
Leading at the half	10-0
Tied at the half	0-0

Individual scoring	
Two or fewer double-figure scorers	1-0
Three double-figure scorers	3-1
Four double-figure scorers	3-0
Five or more double-figure scorers	4-0
rive or more double-figure scorers	4-

Rebounding margin	
Grab more rebounds than opponents	8-0
Grab same number of rebounds as opponents	0-0
Grab fewer rebounds than opponents	3-1
Field med abouting	

Field goal shooting	
Higher pct. than opponent	10-0
Lower pct. than opponent	1-1
Shoot 45% or better	8-0
Shoot less than 45%	3-1
Hold opponent under 40%	9-0
•	

Free throw margin	
Make more free throws	6-0
Make same number of free throws	1-0
Make fewer free throws	4-1

Commit same number of turnovers	0-0
Commit more turnovers	0-0
Miscellaneous	
Vs. Top 25 (AP or ESPN/USA Today polls)	0-1
On television	1-0
In white jersevs	7-0

In white jerseys	7-0
In alternate white jerseys	0-0
In blue jerseys	4-1
In green jerseys	0-0
Margin of Victory	
1-5 points	1-0

1-5 points	1-0
6-10 points	0-0
11-15 points	1-0
16-20 points	1-1
21+ points	8-0
In overtime games	1-0
_	

Conference Affiliation	
Atlantic Coast	1-1
Atlantic 10	0-0
BIG EAST	0-0
Big Ten	2-0
Horizon League	1-0
Metro Atlantic Athletic	1-0
Mid-American	3-0
Northeast	1-0
Southeastern	0-0
Summit League	1-0
Sun Belt	1-0

Sun Belt	1-0
Month	
November	5-1
December	6-0
January	0-0
February	0-0
March	0-0





The BIG EAST Conference women's basketball coaches will hold five media teleconferences during the 2007-08 season. In a slight departure from last year, the teleconference schedule now features all 16 head coaches every other Thursday during conference play (including the final call which will occur prior to the BIG EAST Championship). Each head coach will be available for 5-8 minutes in a scheduled format. Media representatives wishing to participate in the teleconference should call (913) 981-5533 to enter the call. Notify the operator that you are part of the BIG EAST Women's Basketball Conference Call.

Teleconferences for this season will begin at 10 a.m. (ET) and will be held on: Jan. 10, Jan. 24, Feb. 7, Feb. 21 and March 6 (pre-championship).

Here is a complete listing of the times when each BIG EAST coach will be available (all times Eastern and subject to change):

10:00 a.m. - Quentin Hillsman, Syracuse

10:06 a.m. - Jose Fernandez, South Florida 10:12 a.m. - Muffet McGraw, Notre Dame

10:12 a.m. - Mullet McGraw, Notre Dami 10:18 a.m. - Phil Seymore, Providence

10:24 a.m. - Jeff Walz, Louisville

10:30 a.m. - Harry Perretta, Villanova

10:36 a.m. - Phyllis Mangina, Seton Hall

10:42 a.m. - Agnus Berenato, Pittsburgh

10:48 a.m. - Geno Auriemma, Connecticut

10:54 a.m. - J. Kelley Hall, Cincinnati

11:00 a.m. - Terri Williams-Flournoy, Georgetown

11:06 a.m. - Doug Bruno, DePaul

11:12 a.m. - Mike Carey, West Virginia

11:18 a.m. - Kim Barnes Arico, St. John's

11:24 a.m. - Terri Mitchell, Marquette

11:30 a.m. - C. Vivian Stringer, Rutgers

Once again this season, the coaches' teleconference will be available via the BIG EAST Conference web site. Users can listen to the question and answer session live or replayed in conjunction with CSTV Online — check the BIG EAST web site (www. bigeast.org) for details. A special replay number also is available 24 hours a day after the calls are completed. Dial (402) 222-9928 for the replay and enter the passcode 1461463.

Ton Joyce Center Crowds

IO) Joyce	Center Crowas	•	
Rk.	Date	Opponent	Result	Atten.
T1.	1/15/01	#1 Connecticut	W, 92-76	11,418*
T1.	2/24/01	Georgetown	W, 65-53	11,418*
T1.	12/31/05	#1 Tennessee	L, 51-62	11,418*
4.	12/2/06	Michigan	W, 77-46	10,825
5.	2/10/02	#16 Boston College	W, 60-44	9,676
6.	3/19/01	Michigan (NCAA)	W, 88-54	9,597
7.	12/3/06	Indiana	L, 51-54	9,494
8.	1/4/03	#7 Purdue	L, 54-71	9,483
9.	1/26/02	#16 Virginia Tech	W, 64-57	8,878
10.	2/14/04	Providence	W, 81-51	8,760
11.	1/13/04	#4 Connecticut	W, 66-51	8,574
12.	1/29/02	Syracuse	W, 71-46	8,571
13.	3/17/01	Alcorn St. (NCAA)	W, 98-49	8,553
14.	1/20/03	#3 Connecticut	L, 53-72	8,265
15.	2/19/06	#8 Connecticut	L, 64-79	8,193
16.	1/12/92	#2 Tennessee	L, 82-85	8,134
17.	11/18/01	Valparaiso	W, 42-35	7,960
18.	2/26/05	West Virginia	W, 82-57	7,935
<u>19.</u>	1/5/02	Providence	W, 72-66	7,804
20.	2/26/02	Villanova	L, 45-48	7,785

* - indicates capacity crowd // rankings from AP poll **Boldface** indicates game played this season



the stripe in crunch time during her career, going 12-15 (.800), including 3-4 this season.

(Nearly) Crowded House

The season-best crowd of 10,825 that took in the Dec. 2 win over Michigan at the Joyce Center marked the fourth-largest crowd in school history and the fourth audience of 10,000 fans in the Notre Dame women's basketball record books. A full rundown of the top crowds in Joyce Center history can be found in the sidebar on page 7 of this notes package.

Polling Station

Notre Dame is ranked a season-high 14th in this week's Associated Press Top 25 poll, rising two spots from the previous survey. The No. 14 ranking is the highest for the Irish in the media

3.

poll since the week of Jan. 2, 2006, when they were ranked 12th prior to losses at St. John's (66-63) and home vs. Seton Hall (74-61).

Notre Dame now has been ranked in the AP poll for 148 weeks during the program's history, with every one of those appearances coming in the **Muffet McGraw** era. McGraw currently ranks 14th among all active NCAA Division I head coaches

2. Landers (UGa) 423 3. Conradt (Texas) 395 23. Blair (TAMU) 180 24. Washington (KU) 176 25. MCGraw (ND) 148 NOTE: totals through Dec. 31 poil

1. Summitt (Tenn)

AP Poll Appearances

Active D-I Coaches

531

423

365

180

531

Summitt (Tenn)

Landers (UGa)

14. ♦McGraw (ND) 148

All-Time D-I Coaches

Stringer (RU)

13. Blair (TAMU)

15. Larry (ODU)

for weeks in the AP poll, and also stands 25th all-time in that category.

The Irish also appeared in the ESPN/USA Today coaches poll for the seventh consecutive week on Dec. 24, checking in at a season-high 16th. Notre Dame's ranking of 16th also was its highest since the week of Jan. 2, 2006, when the Irish were tabbed 12th by the coaches prior to the aforementioned losses to St. John's and Seton Hall.

No Easy Road

Notre Dame has always played a difficult schedule, using it as a means of preparation for future tests in both the BIG EAST Conference and the postseason. However, this year's slate could be one of the more rugged ones in recent memory.

With the addition of Maryland to the docket in the Preseason WNIT semifinals, the Irish now will face four of the top six teams in the latest Associated Press poll. Still to come this season are No. 1 Connecticut (Jan. 27 at the Joyce Center), No. 3 Tennessee (Saturday at the Joyce Center) and No. 6 Rutgers (Feb. 19 in Piscataway, N.J.). Three of the top five teams in the poll have combined to win three of the past four national championships, with Tennessee currently holding the hardware after defeating Rutgers in last year's title game.

Game #12 Recap: Saint Francis (Pa.)

A bad first half at IUPUI on Dec. 21 may have been just what sophomore center **Erica Williamson** needed to get going.

Williamson missed four layups in a minute

and a half against IUPUI. She then came back in the second half and scored nine points in eight minutes. She continued to improve last Saturday, scoring a career-high 16 points in 20 minutes to lead the 16th-ranked Fighting Irish to an 82-39 victory over Saint Francis of Pennsylvania at the Joyce Center.

Williamson, who scored in double figures six times last year as a freshman, accomplished the feat for the first time this season, becoming the 10th Irish player to score in double figures this season.

Williamson added eight rebounds and three blocks as the Irish dominated inside, outscoring the Red Flash 54-10 in the paint. Freshman forward **Devereaux Peters** chipped in with 10 points and eight rebounds for the hosts.

Saint Francis used a 17-4 run midway through the first half to cut Notre Dame's lead to 21-19. But Notre Dame's inside game and defense were too much. The Irish blew the game open by ending the first half on a 21-6 spurt and starting the second half with a 29-6 run.

Saint Francis made just 3-of-24 shots from the field in the second half and shot 29 percent for the game.

Sophomore guard **Ashley Barlow** added 12 points for the Irish. **Britney Hodges** led the Red Flash with 18 points.

The Irish (11-1) won their ninth straight, and the 39 points were the fewest allowed by Notre Dame since a 41-35 victory over Seton Hall on March 1, 2005. The Red Flash (3-8) lost their sixth straight to fall to 1-6 on the road.

Noting The Saint Francis (Pa.) Game

- Notre Dame and Saint Francis were playing one another for the first time ever; the Irish are 17-1 (.944) against first-time opponents since the start of the 2000-01 season (10-0 at home), including an active 12-game winning streak against new foes.
- Saint Francis scored only 14 second-half points, the fewest allowed by the Irish in a single half since Jan. 2, 2005, when Seton Hall also scored 14 points in the first half of a 54-33 Irish win at the Joyce Center.
- Notre Dame has not trailed by more than three points at any time during its seven home wins this season (5-2 vs. Michigan with 18:10 left in first half on Dec. 2).
- The Irish shot at least 50 percent from the field for the sixth time this year.
- Notre Dame forced at least 20 opponent turnovers for the 10th time this year, with only (then) third-ranked Maryland and Bowling Green (15 apiece) avoiding the turnover bug against the Irish.
- All 11 Irish players found the scoring column for the fifth time this season.
- Sophomore center Erica Williamson had a career-high 16 points, one more than her total almost exactly one year earlier vs. Prairie View A&M (Dec. 28, 2006 at the Joyce Center); Williamson added a season-high three blocks and was one rebound shy of her season-best in that category (nine vs. Miami-Ohio on Nov. 9).
- Freshman forward Devereaux Peters matched her season high with eight rebounds, a mark she set in each of the first

two games of her career (vs. Miami-Ohio and Western Kentucky); Peters also dished out a season-high four assists, one more than her total vs. Boston College on Nov. 24.

Junior guard Lindsay Schrader handed out a career-high five assists after logging four assists in a game on five prior occasions (most recently on Nov. 27 vs. Canisius).

Irish Picked Fifth In BIG EAST Poll

Notre Dame was projected to finish fifth in the BIG EAST Conference this season, according to a preseason vote of the league's 16 head coaches that was announced Oct. 25 during BIG EAST Women's Basketball Media Day at the ESPNZone in New York City. The Irish collected 165 points, with Connecticut (15 first-place votes, 225 points), Rutgers (one first-place vote, 211 points), West Virginia (186 points) and Pittsburgh (169 points) joining Notre Dame in the top five.

Senior guard Charel Allen was one of 11 players selected to this year's Preseason All-BIG EAST Team. Allen averaged a team-high 17.0 points and 6.2 rebounds per game last season and ranked second in the BIG EAST with 19.3 points per game in league play. She went on to earn first-team all-BIG EAST and honorable mention All-America laurels. while helping the Irish go 20-12 and reach the second round of the NCAA Tournament.

Half And Half

During the past eight seasons, Notre Dame has been nearly unbeatable when it has the lead at halftime. The Irish are 134-12 (.918) since the start of the 2000-01 campaign when they go into the dressing room with the lead, including wins in 62 of their last 68 such contests. Notre Dame has opened this season with 10 victories in as many games after taking the lead to the locker room.

The Best Offense Is A Good Defense...

During the past 13 seasons, Notre Dame has discovered that a solid defensive effort can almost certainly guarantee a victory. In fact, since the beginning of the 1995-96 season (Notre Dame's first in the BIG EAST Conference), the Irish have an amazing 178-10 (.947) record when they hold their opponents to less than 60 points in a game. Notre Dame added to this trend in 10 of its 11 wins this

...But Sometimes You Have To Score If **You Want To Win**

Not resting solely on its defensive laurels, Notre Dame also seemingly has found the magic mark when it comes to outscoring its opponents. During the past 13 seasons (1995-96 to present), the Irish are 107-3 (.973) when they score at least 80 points in a game. The only blemishes on that record are a pair of overtime losses to Texas A&M (88-84) and Michigan State (87-83) in 1995 and a 106-81 loss to Connecticut in 1998.

Notre Dame has won all seven games this season when it reaches the 80-point mark.

Now That's A Home Court Advantage

One of the hallmarks of Notre Dame's success has been its stellar play at home. In fact, the Irish have been virtually untouchable at home in recent years, winning 156 of their last 174 games (.897) at the 11,418-seat Joyce Center, including winning streaks of 51 and 25 games in that span. Notre Dame also has an 87-13 (.870) record in BIG EAST Conference play at the Joyce Center, sporting a 31-game league winning streak at home before it ended with a 48-45 loss to Villanova in the '02 home finale.

The Irish have been particularly strong when it comes to non-conference games at home, winning 71 of their last 76 non-BIG EAST contests (.934) at the Joyce Center, dating back to the 1994-95 season. Four of the losses in that span came at the hands of Big Ten Conference opponents - Wisconsin in 1996 (81-69), Purdue in 2003 (71-54), Michigan State in 2004 (82-73, ot) and Indiana in 2006 (54-51) - with the fifth defeat coming to Tennessee in 2005 (62-51). The Purdue loss also snapped a 33-game non-conference home winning streak which began after the UW setback.

Since its inaugural season in 1977-78, Notre Dame has played all of its games at the Joyce Center, posting a 306-79 (.795) record at the venerable facility. Three times (1999-2000, 2000-01 and 2003-04), the Irish went a perfect 15-0 at home, setting a school record for home wins in a season. For the third time in four years, and the second consecutive season, Notre Dame will equal the most regular-season home games (16) in school history. However, in 2004-05, the Irish played host to all four rounds of the Preseason WNIT before its regular 12-game home slate began. Notre Dame also played two Preseason WNIT games at home this season, in addition to its previously-scheduled 14-game Joyce Center

Notre Dame On The Small Screen

Notre Dame will have a school-record 22 regular-season games televised during the upcoming 2007-08 season. Highlighting this vear's television schedule are nine nationallytelevised Irish women's basketball contests, including one appearance on CBS (Jan. 5 vs. Tennessee), four games on the ESPN family of networks, and another four contests on CSTV.

In addition, Notre Dame has expanded its broadcast reach globally on the Internet. All Irish home games (11 regular-season, two exhibition) that have not been selected for commercial TV coverage will be televised live on the official Notre Dame athletics web site, UND.com.

This year's TV slate continues a recent trend that has seen the Irish become a reqular fixture on television. Since the start of its 2000-01 NCAA championship season (and including this year's broadcasts to date), Notre Dame now has played in 100 televised games, including 54 that were broadcast nationally.

Oh Captain, My Captain

Senior guards Charel Allen, Tulyah Gaines and Amanda Tsipis are team captains for

Notre Dame head coach Muffet McGraw announced Nov. 14 that three of the country's top high school studentathletes have chosen to continue their academic and athletic careers with the Irish, each signing a National Letter of Intent to attend Notre Dame beginning in the fall of 2008. Natalie Novosel (last name pronounced KNOW-vuh-sell), a 5-11 guard from Lexington, Ky. (Lexington Catholic High School), Erica Solomon, a 6-2 power forward from Oak Park, Mich. (Detroit Country Day School) and Kellie Watson, a 6-2 small forward from Ionia, Mich. (Ionia High School) all committed to the Irish during the early signing period.

All three student-athletes are rated among the top 35 players in the country by various national recruiting services. The four major recruiting outlets all have ranked this year's Irish class among the top 25 in the nation (peaking at eighth by Dan Olsen Collegiate Girls Basketball Report) with an average ranking of 15th. As a result, Notre Dame now has fielded a Top 25 recruiting class for the 12th consecutive year, a streak only two other schools (Connecticut and Tennessee) can match.

A capsule look at the three newest additions to the Notre

Dame women's basketball program follows: NATALIE NOVOSEL, 5-11, Guard

(Lexington, Ky./Lexington Catholic HS) Statistics/Records: 17.9 ppg., 8.5 rpg., 4.4 apg., 3.8 spg.,

.583 FG% (13th in state), .787 FT% (20th in state) last season at Lexington Catholic High School in Lexington, Ky. ... began playing on LCHS varsity as an eighth-grader \dots has led team to state titles in 2005 and 2006 ... team posted 36-1 record in 2004-05 and was ranked as high as sixth in USA Today Super 25 poll: team went 35-1 in 2005-06 and peaked at third in USA Today Super 25 poll ... team compiled 30-4 record last season before being upset in regional title game ... posted career single-game highs of 31 points, 15 rebounds, 11 steals and nine assists during her prep tenure ... averaged 12.4 points and 6.1 rebounds per game as a sophomore ... played for Tennessee Flight Silver AAU squad (formerly coached by Matt Insell) that won a pair of titles this past summer - prestigious End of the Trail tournament in Oregon City, Ore., (Novosel hit two free throws with six seconds left to seal semifinal win), and Midwest Showdown in Mason, Ohio.

Awards/Honors: Ranked 32nd in nation by All-Star Girls Report ... ranked 43rd in nation/four-star player (13th among guards) by Hoopgurlz.com ... ranked 47th in nation by Blue Star Basketball ... ranked 71st in nation (11th among off-guards) by Dan Olson Collegiate Girls Basketball Report ... two-time Street & Smith's preseason honorable mention All-American ... two-time all-state selection ... preseason candidate for 2008 Kentucky Miss Basketball.

ERICA SOLOMON, 6-2, Power Forward

(Oak Park, Mich./Detroit Country Day)

Statistics/Records: 15.0 ppg., 12.0 rpg., 5.0 bpg. as a sophomore at Detroit Country Day School in Beverly Hills, Mich. ... limited much of last season while recovering from knee injury (torn ACL in February 2006) ... not often seen by recruiting services because Michigan had fall basketball season prior to 2007-08

Awards/Honors: Ranked 18th in nation (fifth among power forwards) by Dan Olson Collegiate Girls Basketball Report ranked 52nd in nation by Blue Star Basketball ... ranked 68th in nation by All-Star Girls Report ... ranked 70th in nation/four-star player (seventh among posts) by Hoopgurlz.com two-time Street & Smith's preseason honorable mention All-America selection ... three-time all-state selection (first team in 2006) ... three-time all-county selection ... adidas Top Ten Camp Upperclass All-Star (2007) ... helped team to Class B state title as a freshman in 2004-05 ... team has been ranked nationally in *USA Today* Super 25 poll each of her three seasons to date ... preseason candidate for 2008 Michigan Miss Basketball ... played AAU ball with Motor City Suns, coached by Willie Riley.

KELLIE WATSON, 6-2, Small Forward (Ionia, Mich./Ionia HS)

Statistics/Records: 19.0 ppg., 8.0 rpg., 3.0 bpg., .486 FG% during three-year prep career at Ionia High School in Ionia. Mich. ... averaged 23.9 points, 8.5 rebounds and 3.0 blocks per game last season despite playing only 14 games due to shoulder surgery (since recovered completely) ... owns school record for career points (1,160 entering senior season) and points in a single game (41) ... led state of Michigan in three-point percentage as a freshman (.452) ... once scored 52 points in Michigan 11U AAU game ... not often seen by recruiting services because Michigan had fall basketball season prior to 2007-08 ... also a standout softball player who holds single-season school records for doubles (86) and triples (27).

Awards/Honors: Ranked 35th in nation (sixth among small forwards) by Dan Olson Collegiate Girls Basketball Report . 2006 Lansing State Journal Player of the Year ... 2006 Lansing State Journal Dream Team ... three-time all-state selection ... three-time all-city choice ... three-time all-conference honoree ... preseason candidate for 2008 Michigan Miss Basketball ... also lauded for her play on the softball diamond, as two-time all-state, three-time all-city and threetime all-conference pick.



Academics



Notre Dame Student-Athletes Rank Among Nation's Best

Eighteen of 22 athletics programs at the University of Notre Dame compiled graduation rates of 100 percent, and none were below 90 percent, according to the third year of Graduation Success Rate measurements developed by the NCAA and released Oct. 3.

None of the 120 Division I-A football-playing programs in the country had a higher percentage of 100 GSR scores than did Notre Dame with its .818 figure.

NCAA figures showed that, among Notre Dame's men's sports, baseball, cross country/track, fencing, ice hockey, soccer, swimming and tennis achieved 100 percent GSR scores. Lacrosse scored 97 percent, football scored 93 percent, golf was 91 percent and basketball was 91 percent. The same seven Irish men's programs also scored 100 percent in both the 2005 and 2006 data.

All 11 Irish women's programs posted a GSR of 100 percent — basketball, cross country/frack, fencing, golf, lacrosse, rowing, soccer, softball, swimming, tennis and volleyball. That's one more perfect score than a year ago for the Irish women, after soccer scored a 94 percent GSR in 2006.

Rowing, like men's lacrosse, was included for the first time last year in 2006 for Notre Dame, because the University offered grants in aid during the years covered in the survey. Beyond rowing, the other nine Irish women's programs earning 100 percent ratings in 2006 also earned 100 percent figures in 2005.

In 2005, among the 119 NCAA Division I-A football-playing institutions, Notre Dame had the highest percentage of its sports with 100 percent scores, with a .800 figure (16 of 20). The 2006 data put Notre Dame's percentage at .773 (17 of 22), to rank second behind the U.S. Naval Academy. The 2007 data put Notre Dame's percentage at .818 (18 of 22), which again ranks number one.

The GSR was created two years ago by the NCAA to more accurately reflect actual graduation rates by including transfer data in the calculation. The graduation rate methodology used by the Department of Education counts all student-athletes who transfer from or leave an institution for any reason as non-graduates from their initial school, even if they leave in good academic standing.

The 2007 national GSR for Division I-A is 77 percent, the same as a year ago (up one percent from 76 in 2005).

The 2007 GSR data is based on entering classes from 1997 to 2000. The 2006 GSR data was based on entering classes from 1996 to 1999. The 2005 first-year GSR data was based upon the entering classes from 1995 to 1998.

Academic All-Americans

Entering the 2007-08 academic year, Notre Dame ranks second in the nation with 193 Academic All-America® selections, including 10 last year alone. The Academic All-America® Program is administered by the College Sports Information Directors of America (CoSIDA), whose membership votes on the award winners, and the program is sponsored this year by ESPN The Magazine.

The Notre Dame women's basketball program has produced five Academic All-America® honorees in its 31-year history, with those five players winning a total of seven citations. In addition, two-time first-team Academic All-America® pick **Ruth Riley** was tapped as the 2001 Academic All-America® Women's Basketball Team Member of the Year, as well as the Academic All-America® Team Member of the Year. Riley also is one of only 10 student-athletes in Notre Dame history to earn All-America and Academic All-America® honors twice in her career.

In 2006, **Megan Duffy** was named a first-team Academic All-America® selection, becoming the second Irish player ever to attain that distinction. Duffy graduated in May 2006 with a 3.576 grade-point average (GPA) and a degree in psychology and computer applications from Notre Dame's College of Arts and Letters. She also garnered Dean's List honors in four of her final five semesters (spring 2004, fall 2004, spring 2005, fall 2005).

ND Women's Basketball Academic All-Americans

ND WUITELLS Daskerball A	Jauennic An-Antiencans
Megan Duffy	2006 (First Team)
Maggie Lally	1980, 1981 (Second Team)
Shari Matvey	1981 (Second Team)
Ruth Riley	2000, 2001* (First Team)
Mary Beth Schueth	1983 (Second Team)

^{* =} also Academic All-America® Women's Basketball Team Member of the Year and Academic All-America® Team Member of the Year

the 2007-08 season. Gaines is in her second year as a captain for the Irish, while Allen and Tsipis are first-time captains. All three players received the captain's honor through a vote of their teammates prior to the season.

Joyce Center Arena Renovation On Tap

On Oct. 3, 2007, Notre Dame announced that construction on the Joyce Center arena addition and renovation will begin in September 2008. The University has selected the architects for the project, and they currently are in the process of completing final design plans.

The first phase of the project, to begin next September, involves construction of a new three-story structure at the south end of the arena. That structure will include a new two-story lobby, the Notre Dame ticket operations (approximately 4,500 square feet) and a varsity shop to sell apparel and souvenirs (approximately 3,000 square feet), in addition to a new club seating and hospitality area.

Replacement of the Joyce Center arena seating, including installation of chair-back seating throughout the arena, is expected to take place after the University's Commencement Exercises in May 2009. The project is scheduled for completion in January 2010. The arena is expected to re-open by mid-October 2009, in time for the start of the men's and women's basketball seasons and the end of the women's volleyball season.

The University announced last October that this \$26.3 million project had received a \$12.5 million leadership gift from Notre Dame alumnus and Trustee **Philip J. Purcell III.** A month later, another major gift of \$5 million from Notre Dame graduate **Vincent J. Naimoli** was announced.

The arena will be named Purcell Pavilion at the Joyce Center — and the new club/hospitality area and two outdoor patios will be named for the Naimoli family.

Irish Debut Dish For The Holidays Food Drive

The Notre Dame women's basketball team took time to give back to the northern Indiana community with its first-ever "Dish For The Holidays" food drive on Dec. 20. All of the Irish players and coaches manned various entrances to the Notre Dame campus that morning, collecting non-perishable food items and monetary donations that were presented to the Food Bank of Northern Indiana later in the day. In addition to eight full cartons of food (close to 4,000 pounds), the Irish also collected \$646 to help others in need around Michiana during the holidays.

Irish Fans Crave A Big Mac Attack

Notre Dame has introduced a new promotion this season, offering fans a coupon for a free Big Mac from South Bend-area McDonald's restaurants if the Irish score at least 88 points in a game. The coupons are issued at the Joyce Center gates as fans leave the arena following the game.

This season's burger watch already is at six, as the Irish have hit the 88-point mark in exhibition wins over Southern Indiana and Hillsdale, as well as regular-season victories

over Miami (Ohio), Boston College, Canisius and Valparaiso.

It's probably also not a surprise that the Notre Dame player with the most "Big Mac

baskets" this season has the same initials as that of the tasty burger — freshman guard **Brittany Mallory**, who has sent the crowd home happy (and presum-

ND's "Big Mac Baskets"
So. Indiana Williamson FG
Hillsdale Mallory FT
Miami (Ohio) Barlow FG
Boston Coll. Mallory FG
Canisius Mallory FG
Valparaiso Mallory FT

ably with full bellies) four times, including each of the past three games that the Irish have scored 88 points at home.

Promotional Corner

Here's a rundown of some upcoming promotions and giveaways at future Notre Dame women's basketball games this season. Tickets may be purchased in advance at the Irish athletics ticket office (second floor of the Joyce Center through Gate 1; 574-631-7356), on game day at the Gate 10 ticket windows of the Joyce Center, or via the Internet at Notre Dame's official athletics web site (UND.com). Please note — additional promotions and giveaways may be added at a later date, so consult the Notre Dame promotions web site (www.notredamepromotions.com) for the latest information:

- Jan. 5 vs. Tennessee Big Time Basketball ... Irish women's basketball blinking shamrocks to early arriving fans, courtesy of Chase and Centennial Wireless ... post-game autograph session courtside with selected Notre Dame players.
- Jan. 16 vs. Villanova Fan Appreciation Night ... Midweek Mania (buy one ticket, get one free) ... Irish women's basketball freshman player trading cards to first 1,000 fans, courtesy of Allegiant Air ... post-game autograph session courtside with selected Notre Dame players.

Next Game: Tennessee

Notre Dame closes out its non-conference schedule Saturday at 2 p.m. (ET) against defending national champion (and third-ranked) Tennessee at the Joyce Center. A limited number of tickets remain for the contest, which will be seen live by a national television audience on CBS.

Tennessee is 10-1 this season following a 73-69 overtime loss at then-No. 5/4 Stanford on Dec. 22. The Lady Vols will return from their Christmas break Wednesday night when they pay a visit to another BIG EAST Conference school, DePaul, before continuing on to South Bend for Saturday's matinee.







Notre Dame on the 2007-08 BIG EAST Conference and NCAA statistical leaderboards

Individual Statistics				
	E	BIG EAST - All Games		NCAA Division I
Category	Rank	Leader	Rank	Leader
Scoring (Top 30 BIG EAST / Top	50 NCAA)			
Charel Allen	13.2 24	24.3, Angel McCoughtry, UL	_	24.9, Angel McCoughtry, UL
Ashley Barlow	12.8 27			
Assists (Top 15 BIG EAST / Top 3	0 NCAA)			
Tulyah Gaines	4.25 6	7.62, Patrika Barlow, UL		9.10, Claire Faucher, Portland State
Assist/Turnover Ratio (Top 15 BIC	EAST / To	p 30 NCAA)		
Charel Allen	2.63 3	2.81, Deirdre Naughton, DPU	17	4.15, Amy Beggin, New Mexico
Tulyah Gaines	2.55 4		23	
Melissa Lechlitner	1.64 15			
Steals (Top 15 BIG EAST / Top 3	NCAA)			
Charel Allen	1.92 t-15	5.00, Angel McCoughtry, UL		5.56, Angel McCoughtry, UL
Blocked Shots (Top 15 BIG EAS)	/ Top 30 N	CAA)		
Devereaux Peters	2.50 1	2.50, Devereaux Peters, ND	23	5.30, Allyssa DeHaan, Michigan State
Field Goal Percentage (Top 15 Bl	G EAST / To	op 30 NCAA)		
Ashley Barlow	.535 14	.625, Olayinka Sanni, WVU		.702, Liz Sherwood, Vanderbilt
Three-Point Percentage (Top 15 I	BIG EAST /	Top 30 NCAA)		
Ashley Barlow	.417 9	.521, Maria Getty, VU		.581, Wendy Ausdemore, Iowa
Free Throw Percentage (Top 15 B	BIG EAST /	Top 30 NCAA)		
Ashley Barlow	. 914 2	.919, Kia Wright, STJ	14	1.000, two tied at

BIG EAST statistics (through games of Dec. 30)

NCAA statistics out of 326 Division I teams (through games of Dec. 16)

bold = BIG EAST leader OR NCAA Top 20

Team Statistics

Category Rank Leader Rank Leader Scoring Offense 81.4 3 87.3, DePaul 4 92.7, North Carolina Scoring Defense 53.9 6 41.1, Connecticut 41 42.1, Connecticut Scoring Margin +27.5 2 +41.1, Connecticut 6 +39.3, Connecticut FT Percentage .714 (157-220) 3 .785, Villanova 87 .852, Idaho State FG Percentage .479 (390-815) 3 .519, Connecticut 6 .535, Connecticut FG Pct. Defense .353 (226-640) 7 .279, Connecticut 50 .304, Connecticut 3-Point FG Pct. .286 (40-140) 14 .391, West Virginia - .438, Maryland 3-Point FG Pct. Def. .301 (52-173) 11 .205, Connecticut not kept 3-Point FG Made 3.33 15 11.08, Villanova 270 11.73, Villanova Rebounding 40.7 9 48.8, Syracuse not kept Opponent Rebounding Margin +6.1 10	Italii Statistics		В	IG EAST - All Games		NCAA Division I
Scoring Offense 81.4 3 87.3, DePaul 4 92.7, North Carolina Scoring Defense 53.9 6 41.1, Connecticut 41 42.1, Connecticut Scoring Margin +27.5 2 +41.1, Connecticut 6 +39.3, Connecticut FT Percentage .714 (157-220) 3 .785, Villanova 87 .852, Idaho State FG Percentage .479 (390-815) 3 .519, Connecticut 6 .535, Connecticut FG Pct. Defense .353 (226-640) 7 .279, Connecticut 50 .304, Connecticut 3-Point FG Pct. .286 (40-140) 14 .391, West Virginia - .438, Maryland 3-Point FG Pct. Def. .301 (52-173) 11 .205, Connecticut not kept 3-Point FG Made 3.33 15 11.08, Villanova 270 11.73, Villanova Rebounding 40.7 9 48.8, Syracuse not kept Opponent Rebounding 34.6 9 31.1, West Virginia not kept Rebounding Margin +6.1 <t< th=""><th>Cotogoni</th><th></th><th></th><th></th><th>Donk</th><th></th></t<>	Cotogoni				Donk	
Scoring Defense 53.9 6 41.1, Connecticut 41 42.1, Connecticut Scoring Margin +27.5 2 +41.1, Connecticut 6 +39.3, Connecticut FT Percentage .714 (157-220) 3 .785, Villanova 87 .852, Idaho State FG Percentage .479 (390-815) 3 .519, Connecticut 6 .535, Connecticut FG Pct. Defense .353 (226-640) 7 .279, Connecticut 50 .304, Connecticut 3-Point FG Pct. .286 (40-140) 14 .391, West Virginia 438, Maryland 3-Point FG Pct. Def. .301 (52-173) 11 .205, Connecticut not kept 3-Point FG Made 3.33 15 11.08, Villanova 270 11.73, Villanova Rebounding 40.7 9 48.8, Syracuse not kept Opponent Rebounding 34.6 9 31.1, West Virginia not kept Rebounding Margin +6.1 10 +15.7, Connecticut 56 15.8, Mississispipi Valley State		04.4				
Scoring Margin +27.5 2 +41.1, Connecticut 6 +39.3, Connecticut FT Percentage .714 (157-220) 3 .785, Villanova 87 .852, Idaho State FG Percentage .479 (390-815) 3 .519, Connecticut 6 .535, Connecticut FG Pct. Defense .353 (226-640) 7 .279, Connecticut 50 .304, Connecticut 3-Point FG Pct. .286 (40-140) 14 .391, West Virginia - .438, Maryland 3-Point FG Pct. Def. .301 (52-173) 11 .205, Connecticut not kept 3-Point FG Made 3.33 15 11.08, Villanova 270 11.73, Villanova Rebounding 40.7 9 48.8, Syracuse not kept Opponent Rebounding 34.6 9 31.1, West Virginia not kept Rebounding Margin +6.1 10 +15.7, Connecticut 56 15.8, Mississispip Valley State						
FT Percentage .714 (157-220) 3 .785, Villanova 87 .852, Idaho State FG Percentage .479 (390-815) 3 .519, Connecticut 6 .535, Connecticut FG Pct. Defense .353 (226-640) 7 .279, Connecticut 50 .304, Connecticut 3-Point FG Pct. .286 (40-140) 14 .391, West Virginia 438, Maryland 3-Point FG Pct. Def. .301 (52-173) 11 .205, Connecticut not kept 3-Point FG Made 3.33 15 .10,8 Villanova 270 .11.73, Villanova Rebounding 40.7 9 .48.8, Syracuse not kept Opponent Rebounding 34.6 9 .31.1, West Virginia not kept Rebounding Margin +6.1 10 .+15.7, Connecticut 56 .15.8, Mississispipi Valley State						
FG Percentage .479 (390-815) 3 .519, Connecticut 6 .535, Connecticut FG Pct. Defense .353 (226-640) 7 .279, Connecticut 50 .304, Connecticut 3-Point FG Pct. .286 (40-140) 14 .391, West Virginia — .438, Maryland 3-Point FG Pct. Def. .301 (52-173) 11 .205, Connecticut not kept 3-Point FG Made 3.33 15 .11.08, Villanova 270 .11.73, Villanova Rebounding 40.7 9 .48.8, Syracuse not kept Opponent Rebounding 34.6 9 .31.1, West Virginia not kept Rebounding Margin +6.1 10 .+15.7, Connecticut 56 .15.8, Mississispip Valley State		+27.5	2	+41.1, Connecticut	6	+39.3, Connecticut
FG Pct. Defense .353 (226-640) 7 .279, Connecticut 50 .304, Connecticut 3-Point FG Pct. .286 (40-140) 14 .391, West Virginia — .438, Maryland 3-Point FG Pct. Def. .301 (52-173) 11 .205, Connecticut not kept 3-Point FG Made 3.33 15 11.08, Villanova 270 11.73, Villanova Rebounding 40.7 9 48.8, Syracuse not kept Opponent Rebounding 34.6 9 31.1, West Virginia not kept Rebounding Margin +6.1 10 +15.7, Connecticut 56 15.8, Mississisppi Valley State	FT Percentage	.714 (157-220)	3	.785, Villanova	87	.852, Idaho State
3-Point FG Pct. .286 (40-140) 14 .391, West Virginia 438, Maryland 3-Point FG Pct. Def. .301 (52-173) 11 .205, Connecticut not kept 3-Point FG Made 3.33 15 11.08, Villanova 270 11.73, Villanova Rebounding 40.7 9 48.8, Syracuse not kept Opponent Rebounding 34.6 9 31.1, West Virginia not kept Rebounding Margin +6.1 10 +15.7, Connecticut 56 15.8, Mississisppi Valley State	FG Percentage	.479 (390-815)	3	.519, Connecticut	6	.535, Connecticut
3-Point FG Pct. Def. .301 (52-173) 11 .205, Connecticut not kept 3-Point FG Made 3.33 15 11.08, Villanova 270 11.73, Villanova Rebounding 40.7 9 48.8, Syracuse not kept Opponent Rebounding 34.6 9 31.1, West Virginia not kept Rebounding Margin +6.1 10 +15.7, Connecticut 56 15.8, Mississispipi Valley State	FG Pct. Defense	.353 (226-640)	7	.279, Connecticut	50	.304, Connecticut
3-Point FG Made 3.33 15 11.08, Villanova 270 11.73, Villanova Rebounding 40.7 9 48.8, Syracuse not kept Opponent Rebounding 34.6 9 31.1, West Virginia not kept Rebounding Margin +6.1 10 +15.7, Connecticut 56 15.8, Mississisppi Valley State	3-Point FG Pct.	.286 (40-140)	14	.391, West Virginia	_	.438, Maryland
Rebounding 40.7 9 48.8, Syracuse not kept Opponent Rebounding 34.6 9 31.1, West Virginia not kept Rebounding Margin +6.1 10 +15.7, Connecticut 56 15.8, Mississippi Valley State	3-Point FG Pct. Def.	.301 (52-173)	11	.205, Connecticut		not kept
Opponent Rebounding 34.6 9 31.1, West Virginia not kept Rebounding Margin +6.1 10 +15.7, Connecticut 56 15.8, Mississippi Valley State	3-Point FG Made	3.33	15	11.08, Villanova	270	11.73, Villanova
Rebounding Margin +6.1 10 +15.7, Connecticut 56 15.8, Mississippi Valley State	Rebounding	40.7	9	48.8, Syracuse		not kept
	Opponent Rebounding	g 34.6	9	31.1, West Virginia		not kept
Offensive Rehounds 16.17 7 19.17 Syracuse not kent	Rebounding Margin	+6.1	10	+15.7, Connecticut	56	15.8, Mississippi Valley State
Onchoive hobbands 10:11 1 10:11, Gyradasc not kept	Offensive Rebounds	16.17	7	19.17, Syracuse		not kept
Defensive Rebounds 24.50 14 30.50, Connecticut not kept	Defensive Rebounds	24.50	14	30.50, Connecticut		not kept
Blocked Shots 4.67 4 6.40, Connecticut 58 8.4, North Carolina	Blocked Shots	4.67	4	6.40, Connecticut	58	8.4, North Carolina
Assists 18.42 3 22.40, Connecticut 12 23.3, Connecticut	Assists	18.42	3	22.40, Connecticut	12	23.3, Connecticut
Steals 12.50 3 12.83, Marquette 16 15.7, Morgan State	Steals	12.50	3	12.83, Marquette	16	15.7, Morgan State
Turnover Margin +10.92 1 +10.92, Notre Dame not kept	Turnover Margin	+10.92	1	+10.92, Notre Dame		not kept
Turnover Average 12.92 not kept 2 11.4, Villanova	Turnover Average	12.92		not kept	2	11.4, Villanova
Assist/Turnover Ratio 1.43 2 1.46, Connecticut 2 1.58, Connecticut	Assist/Turnover Rati	o 1.43	2	1.46, Connecticut	2	1.58, Connecticut
Personal Fouls 16.33 not kept 132 12.5, lowa State	Personal Fouls	16.33		not kept	132	12.5, Iowa State

BIG EAST statistics (through games of Dec. 30) NCAA statistics out of 326 Division I teams (through games of Dec. 16)

bold = BIG EAST leader OR NCAA Top 20



Time/Decult



ND ND

Onn ND



2007-08 University of Notre Dame Women's Basketball Results

Overall Record: 11-1 (Home: 7-0, Away: 4-1, Neutral: 0-0); BIG EAST Conference Record: 0-0

	Notre Da	ame Highs	
--	----------	-----------	--

<u>Date</u>	ND NR	Opp NR	Opponent	Tim	e/Result	Streak	Record	BEC	Scorer	Rebounder	Assists	<u>Attendance</u>
Nov. 9	24/rv		(1) MIAMI (OHIO)	W	98-50	W1	1-0		Schrader-20	Williamson-9	Lechlitner-6	6,034
Nov. 13	23/25		(1) WESTERN KENTUCKY	W	78-59	W2	2-0		Barlow-18	Peters-8	Gaines-5	5,250
Nov. 16	23/25	3/3	(1) at Maryland	L	59-75	L1	2-1		Allen-16	Schrader-8	three with 2	5,596
Nov. 20	23/24		at Central Michigan	W	94-41	W1	3-1		Bruszewski-13	Barlow-11	two with 3	771
Nov. 24	23/24		BOSTON COLLEGE	W	88-58	W2	4-1		Schrader-16	Schrader-8	Allen-8	5,960
Nov. 27	22/23		CANISIUS	W	93-47	W3	5-1		Barlow-18	Barlow-7	Barlow-6	5,593
Dec. 2	22/23		MICHIGAN	W	77-46	W4	6-1		Allen-19	Allen-7	Allen-5	10,825
Dec. 5	16/20		at Bowling Green	W	86-84 (ot)	W5	7-1		two with 17	Schrader-12	Gaines-6	2,228
Dec. 8	16/20		at Purdue ^{B™}	W	61-48	W6	8-1		Barlow-22	Schrader-10	Allen-6	9,533
Dec. 12	17/17		VALPARAISO	W	94-56	W7	9-1		Barlow-19	two with 5	Lechlitner-7	5,791
Dec. 21	17/17		at IUPUI	W	67-44	W8	10-1		Allen-12	two with 7	Gaines-9	703
Dec. 29	16/16		SAINT FRANCIS (PA.)	W	82-39	W9	11-1		Williamson-16	two with 8	two with 5	6,405
Jan. 2			at Richmond	7 p	o.m. ET							
Jan. 5			TENNESSEECBS	2 p	o.m. ET							
Jan. 8			 at Louisville^{CSTV} 	7 p	o.m. ET							
Jan. 13			 at West Virginia^{ESPNU} 	No	oon ET							
Jan. 16			 VILLANOVA 	7 p	o.m. ET							
Jan. 19			 at Georgetown^{BETV} 	2 p	o.m. ET							
Jan. 22			 DePAUL^{CSTV} 	8 p	o.m. ET							
Jan. 27			 CONNECTICUT^{ESPN2} 	7 p	o.m. ET							
Jan. 30			 PROVIDENCE 	7 p	o.m. ET							
Feb. 2			 at Cincinnati 	3 p	o.m. ET							
Feb. 10			 PITTSBURGH^{ESPN2} 	2 p	o.m. ET							
Feb. 13			 MARQUETTECSTV 	7 p	o.m. ET							
Feb. 16			 at Syracuse 	7 p	o.m. ET							
Feb. 19			 at Rutgers^{CSTV} 	8 p	o.m. ET							
Feb. 24			 at DePaul^{ESPNU} 	1 p	o.m. CT							
Feb. 27			 SOUTH FLORIDA 	7 p	o.m. ET							
March 1			 SETON HALL 		o.m. ET							
March 3			at St. John's	7 p	o.m. ET							
BIG EAS	ST Champ	oionship (Ha	artford, Conn XL Center)									
March 8			BIG EAST First RoundBETV		TBA							
March 9			BIG EAST Quarterfinals ESPNU	J	TBA							
	•		DIO EACT O 10 I FORMU	0 10								

March 8 BIG EAST First Round^{SETV} TBA

March 9 BIG EAST Quarterfinals^{ESPNU} TBA

March 10 BIG EAST Semifinals^{ESPNU} 6/8 p.m. ET

March 11 BIG EAST Final^{ESPN2} 7 p.m. ET

NCAA Tournament — First & Second Rounds (Sites: Albuquerque, Baton Rouge, Bridgeport, College Park, Des Moines, Norfolk, Stanford and West Lafayette)

March 22-23First Round ESPIN/ESPIN2TBAMarch 24-25Second Round ESPIN/ESPIN2TBA

NCAA Tournament - Regionals (Sites: Greensboro, New Orleans, Oklahoma City and Spokane)

March 29-30 Regional Semifinals ESPN/ESPN2 TBA
March 31-April 1 Regional Finals ESPN/ESPN2 TBA

NCAA Women's Final Four — Tampa, Fla. (St. Pete Times Forum)

April 6 National Semifinals ESPN TBA

April 8 National Championship ESPN TBA

• = indicates BIG EAST Conference game

(1) = Preseason WNIT (semifinalist)

(c) = indicates capacity crowd

NR = national ranking at tipoff (listed as Associated Press/ESPN-USA Today)

CBS = Game to be televised live on CBS

ESPN/ESPN2/ESPNU = Games to be televised live on ESPN, ESPN2 or ESPNU

CSTV = Games to be televised live on College Sports Television (CSTV)

BETV = Games to be televised live as part of BIG EAST regional package (check local listings)

BTN = Game televised live on Big Ten Network

Home games listed in ALL CAPS and played at Joyce Center (capacity 11,418)

2007-08 ATTENDANCE **Totals** Avg. High 10,825 (12/2 - MICH) 64,689 All Games: 5,391 Home: 45,858 6,551 10,825 (12/2 - MICH) Away: 18,831 3,766 9,533 (12/8 - PUR)

Neutral:





2007-08 Notre Dame Women's Basketball Statistics — All Games

Overall Record: 11-1 (Home: 7-0, Away: 4-1, Neutral: 0-0)

Player	GP-GS	MinAvg.	FG-A	Pct.	3FG-A	Pct.	FT-A	Pct.	OR	DR	Tot.	Avg.	PF-DQ	Α	Т	В	s	Pts.	Avg.
Allen, Charel	12-12	326-27.2	67-134	.500	4-19	.211	20-24	.833	17	47	64	5.3	14-0	42	16	5	23	158	13.2
Barlow, Ashley	12-12	284-23.7	53-99	.535	15-36	.417	32-35	.914	19	35	54	4.5	33-1	25	12	0	22	153	12.8
Schrader, Lindsay	12-12	307-25.6	59-127	.465	1-2	.500	16-31	.516	24	46	70	5.8	11-0	21	19	0	22	135	11.3
Peters, Devereaux	12-0	262-21.8	45-86	.523	0-0	.000	12-17	.706	33	33	66	5.5	32-0	15	22	30	18	102	8.5
Mallory, Brittany	12-0	223-18.6	29-90	.322	12-54	.222	17-20	.850	13	19	32	2.7	24-0	13	10	0	22	87	7.3
Gaines, Tulyah	12-12	286-23.8	36-75	.480	2-6	.333	10-19	.526	6	21	27	2.3	20-0	51	20	0	13	84	7.0
Lechlitner, Melissa	a 12-0	273-22.8	27-72	.375	5-20	.250	14-18	.778	3	14	17	1.4	15-0	36	22	0	15	73	6.1
Williamson, Erica	12-4	142-11.8	26-51	.510	0-0	.000	11-20	.550	21	22	43	3.6	17-0	7	10	11	1	63	5.3
D'Amico, Melissa	12-8	143-11.9	24-37	.649	0-0	.000	10-13	.769	13	18	31	2.6	10-0	4	11	8	7	58	4.8
Bruszewski, Becca	a 12-0	136-11.3	21-36	.583	0-0	.000	8-15	.533	16	12	28	2.3	18-0	5	8	2	6	50	4.2
Tsipis, Amanda	10-0	43-4.3	3-8	.375	1-3	.333	7-8	.875	2	5	7	0.7	2-0	2	4	0	1	14	1.4
Team									27	22	49	4.1			1				
Notre Dame	12	2425	390-815	.479	40-140	.286	157-220	.714	194	294	488	40.7	196-1	221	155	56	150	977	81.4
Opponents	12	2425	226-640	.353	52-173	.301	143-193	.741	150	265	415	34.6	211-3	131	286	33	75	647	53.9

Deadball Rebounds: Notre Dame 29, Opponents 20

Score by Periods	1st	2nd	ОТ	Total
Notre Dame	488	477	12	- 977
Opponents	309	328	10	- 647

2007-08 Notre Dame Women's Basketball Statistics — Last 9 Games

Overall Record: 9-0 (Home: 5-0, Away: 4-0, Neutral: 0-0)

Player	GP-GS	MinAvg.	FG-A	Pct.	3FG-A	Pct.	FT-A	Pct.	OR	DR	Tot.	Avg.	PF-DQ	Α	Т	В	s	Pts.	Avg.
Allen, Charel	9-9	247-27.4	48-91	.527	3-11	.273	19-20	.950	11	36	47	5.2	10-0	35	10	4	18	118	13.1
Barlow, Ashley	9-9	218-24.2	40-76	.526	11-26	.423	23-25	.920	17	30	47	5.2	25-1	22	11	0	19	114	12.7
Schrader, Lindsay	9-9	234-26.0	42-91	.462	0-1	.000	13-24	.542	18	37	55	6.1	5-0	17	16	0	19	97	10.8
Peters, Devereaux	9-0	191-21.2	35-60	.583	0-0	.000	10-15	.667	23	21	44	4.9	25-0	13	18	21	13	80	8.9
Mallory, Brittany	9-0	167-18.6	25-72	.347	10-42	.238	16-18	.889	9	15	24	2.7	17-0	11	8	0	17	76	8.4
Gaines, Tulyah	9-9	209-23.2	28-53	.528	2-3	.667	7-12	.583	5	15	20	2.2	17-0	39	18	0	10	65	7.2
Williamson, Erica	9-1	93-10.3	20-40	.500	0-0	.000	11-20	.550	14	15	19	3.2	12-0	2	7	9	1	51	5.7
Lechlitner, Melissa	9-0	203-22.6	17-53	.321	3-15	.200	10-13	.769	3	12	15	1.7	12-0	27	16	0	11	47	5.2
Bruszewski, Becca	9-0	114-12.7	18-26	.692	0-0	.000	8-15	.533	12	9	21	2.3	15-0	2	8	1	6	44	4.9
D'Amico, Melissa	9-8	113-12.6	17-28	.607	0-0	.000	5-7	.714	10	14	24	2.7	7-0	3	9	6	6	39	4.3
Tsipis, Amanda	8-0	36-4.5	2-6	.333	1-2	.500	6-6	1.000	1	5	6	0.8	1-0	2	3	0	1	11	1.4
Team									18	14	32	3.6			1				
Notre Dame	9	1825	292-596	.490	30-100	.300	128-175	.731	141	223	364	40.4	146-1	173	125	41	121	742	82.4
Opponents	9	1825	159-460	.346	33-119	.277	112-151	.742	101	189	290	32.2	156-2	94	222	24	60	463	51.4

Deadball Rebounds: Notre Dame 21, Opponents 16

Score by Periods	<u> 1st</u>	2nd	ОТ	<u>Total</u>
Notre Dame	358	372	12	- 742
Opponents	225	228	10	- 463







2007-08 Notre Dame Women's Basketball Statistics — Home GamesOverall Record: 7-0

Player	GP-GS	MinAvg.	FG-A	Pct.	3FG-A	Pct.	FT-A	Pct.	OR	DR	Tot.	Avg.	PF-DQ	Α	Т	В	S	Pts.	Avg.
Barlow, Ashley	7-7	165-23.6	36-64	.563	12-25	.480	19-20	.950	13	18	31	4.4	17-0	17	8	0	13	103	14.7
Allen, Charel	7-7	176-25.1	43-80	.538	2-7	.286	9-13	.692	9	25	34	4.9	5-0	28	9	3	17	97	13.9
Schrader, Lindsay	7-7	158-22.6	35-71	.493	1-2	.500	9-18	.500	12	19	31	4.4	8-0	17	11	0	12	80	11.4
Mallory, Brittany	7-0	136-19.4	19-60	.317	8-37	.216	11-13	.846	11	9	20	2.9	16-0	7	7	0	12	57	8.1
Peters, Devereaux	7-0	144-20.6	25-43	.581	0-0	.000	6-9	.667	20	19	39	5.6	21-0	13	12	16	13	56	8.0
Gaines, Tulyah	7-7	157-22.4	22-39	.564	1-2	.500	7-12	.583	3	11	14	2.0	12-0	30	9	0	8	52	7.4
Lechlitner, Melissa	a 7-0	165-23.6	17-42	.405	3-12	.250	6-7	.857	3	9	12	1.7	9-0	26	15	0	10	43	6.1
D'Amico, Melissa	7-5	90-12.9	18-29	.621	0-0	.000	6-8	.750	11	14	25	3.6	8-0	3	9	5	2	42	6.0
Williamson, Erica	7-2	100-14.3	17-32	.531	0-0	.000	8-13	.615	15	17	32	4.6	14-0	4	3	8	0	42	6.0
Bruszewski, Becca	a 7-0	76-10.9	11-16	.688	0-0	.000	4-9	.444	9	4	13	1.9	9-0	2	6	0	4	26	3.7
Tsipis, Amanda	7-0	33-4.7	3-7	.429	1-3	.333	5-6	.833	2	4	6	0.9	2-0	1	4	0	0	12	1.7
Team									15	14	29	4.1							
Notre Dame	7	1400	246-483	.509	28-88	.318	90-128	.703	123	163	286	40.9	121-0	148	93	32	91	610	87.1
Opponents	7	1400	118-349	.338	26-98	.265	93-124	.750	86	137	223	31.9	127-2	69	184	11	51	355	50.7

Deadball Rebounds: Notre Dame 15, Opponents 13

Score by Periods	1st	2nd		Total
Notre Dame	315	295	_	610
Opponents	163	192	_	355

2007-08 Notre Dame Women's Basketball Statistics — Away Games

Overall Record: 4-1 (Away: 4-1, Neutral: 0-0)

Player	GP-GS	MinAvg.	FG-A	Pct.	3FG-A	Pct.	FT-A	Pct.	OR	DR	Tot.	Avg.	PF-DQ	Α	Т	В	S	Pts.	Avg.
Allen, Charel	5-5	150-30.0	24-54	.444	2-12	.167	11-11	1.000	8	22	30	6.0	9-0	14	7	2	6	61	12.2
Schrader, Lindsay	5-5	149-29.8	24-56	.429	0-0	.000	7-13	.538	12	27	39	7.8	3-0	4	8	0	10	55	11.0
Barlow, Ashley	5-5	119-23.8	17-35	.486	3-11	.273	13-15	.867	6	17	23	4.6	16-1	8	4	0	9	50	10.0
Peters, Devereaux	5-0	118-23.6	20-43	.465	0-0	.000	6-8	.750	13	14	27	5.4	11-0	2	10	14	5	46	9.2
Gaines, Tulyah	5-5	129-25.8	14-36	.389	1-4	.250	3-7	.429	3	10	13	2.6	8-0	21	11	0	5	32	6.4
Lechlitner, Melissa	5-0	108-21.6	10-30	.333	2-8	.250	8-11	.727	0	5	5	1.0	6-0	10	7	0	5	30	6.0
Mallory, Brittany	5-0	87-17.4	10-30	.333	4-17	.235	6-7	.857	2	10	12	2.4	8-0	6	3	0	10	30	6.0
Bruszewski, Becca	a 5-0	60-12.0	10-20	.500	0-0	.000	4-6	.667	7	8	15	3.0	9-0	3	2	2	2	24	4.8
Williamson, Erica	5-2	42-8.4	9-19	.474	0-0	.000	3-7	.429	6	5	11	2.2	3-0	3	7	3	1	21	4.2
D'Amico, Melissa	5-3	53-10.6	6-8	.750	0-0	.000	4-5	.800	2	4	6	1.2	2-0	1	2	3	5	16	3.2
Tsipis, Amanda	3-0	10-3.3	0-1	.000	0-0	.000	2-2	1.000	0	1	1	0.3	0-0	1	0	0	1	2	0.7
Team									12	8	20	4.0			1				
Notre Dame	5	1025	144-332	.434	12-52	.231	67-92	.728	71	131	202	40.4	75-1	73	62	24	59	367	73.4
Opponents	5	1025	108-291	.371	26-75	.347	50-69	.725	64	128	192	38.4	84-1	62	102	22	24	292	58.4

Deadball Rebounds: Notre Dame 13, Opponents 8

Score by Periods	1st	2nd	ОТ		<u>Total</u>
Notre Dame	173	182	12	_	367
Opponents	146	136	10	_	292







2007-08 Single Game Highs & Lows

Team Superlatives

	NOTRE DAME HIGH	NOTRE DAME LOW	CATEGORY	OPPONENT HIGH	OPPONENT LOW
	98 vs. Miami (Ohio) (11/9/07)	59 at Maryland (11/16/07)	Points/Game	84 by Bowling Green (12/5/07)	39 by Saint Francis (Pa.) (12/29/07)
	50, twice (MR: 1st vs. WKU, 11/13/07)	20 (1st) at Purdue (12/8/07)	Points/Half	38 (1st) by Maryland (11/16/07)	14 (2nd) by Saint Francis (Pa.) (12/29/07)
	41^ vs. Miami (Ohio) (11/9/07)	24, twice (MR: at IUPUI, 12/21/07)	Field Goals Made	27 by Maryland (11/16/07)	12 by Michigan (12/2/07)
	76 vs. Miami (Ohio) (11/9/07)	55 at Purdue (12/8/07)	Field Goal Attempts	68 by Miami (Ohio) (11/9/07)	44, twice (MR: by Michigan, 12/2/07)
	.559 at Central Michigan (11/20/07)	.360 at Maryland (11/16/07)	FG Percentage	.474 by Maryland (11/16/07)	.270 by Central Michigan (11/20/07)
	6 vs. Canisius (11/27/07)	0 at IUPUI (12/21/07)	3-Point FG Made	12 by Maryland (11/16/07)	0 by IUPUI (12/21/07)
	15, twice (MR: vs. Canisius, 11/27/07)	4 at IUPUI (12/21/07)	3-Point FG Attempts	22 by Michigan (12/2/07)	8 by Boston College (11/24/07)
	.400 vs. Canisius (11/27/07)	.000 at IUPUI (12/21/07)	3-Point FG Percentage	.600 by Maryland (11/16/07)	.000 by IUPUI (12/21/07)
	21 vs. Valparaiso (12/12/07)	4 at Maryland (11/16/07)	Free Throws Made	23 by Bowling Green (12/5/07)	4 by IUPUI (12/21/07)
	27 vs. Boston College (11/24/07)	8 vs. Michigan (12/2/07)	Free Throw Attempts	26 by Bowling Green (12/5/07)	10 by Maryland (11/16/07)
	.875, twice (MR: vs. Valparaiso, 12/12/07)	.444 at Maryland (11/16/07)	FT Percentage	.900 by Maryland (11/16/07)	.364 by IUPUI (12/21/07)
	52 at Central Michigan (11/20/07)	35 at Maryland (11/16/07)	Rebounds	46 by Maryland (11/16/07)	22 by Valparaiso (12/12/07)
	27 vs. Miami (Ohio) (11/9/07)	9 at Maryland (11/16/07)	Assists	18, twice (MR: by Bowling Green, 12/5/07)	3 by Central Michigan (11/20/07)
	21 vs. Boston College (11/24/07)	7 at Maryland (11/16/07)	Steals	12 by Purdue (12/8/07)	0* by Maryland (11/16/07)
	8, twice (MR: at C. Michigan, 11/20/07)	1, twice (MR: at Purdue, 12/8/07)	Blocked Shots	7 by Purdue (12/8/07)	0 by Valparaiso (12/12/07)
	18 at Purdue (12/8/07)	3* at Maryland (11/16/07)	Turnovers	33 by Boston College (11/24/07)	15, twice (MR: by Bowling Green, 12/5/07)
	21, twice (MR: at Bowling Green, 12/5/07)	11 at Purdue (12/8/07)	Fouls	23 by Boston College (11/24/07)	12, twice (MR: by Saint Francis (Pa.) (12/29/07)
ı					

^{* =} school record // ^ = Preseason WNIT record

Individual Superlatives

NOTRE DAME	OPPONENT
22 by Ashley Barlow at Purdue (12/8/07)	25 by Kristi Toliver of Maryland (11/16/07)
10 by Lindsay Schrader vs. Miami (Ohio) (11/9/07)	10 by Kristi Toliver of Maryland (11/16/07)
18 by Charel Allen vs. Western Kentucky (11/13/07)	19 by Jenna Schone of Miami (Ohio) (11/9/07)
.857 (6-7) by Tulyah Gaines vs. Michigan (12/2/07)	.857 (6-7) by Lauren Prochaska of Bowling Green (12/5/07)
3, three times (MR: by Ashley Barlow vs. Valparaiso, 12/12/07)	5, twice (MR: by Lauren Prochaska of Bowling Green, 12/5/07)
7, twice (MR: by Brittany Mallory vs. Saint Francis (Pa.), 12/29/07)	9 by Jenna Schone of Miami (Ohio) (11/9/07)
.750 (3-4), twice (MR: by Ashley Barlow vs. Valparaiso, 12/12/07)	1.000 (5-5) by Lauren Prochaska of Bowling Green (12/5/07)
7 by Ashley Barlow at Purdue (12/8/07)	7, twice (MR: by Kate Achter of Bowling Green, 12/5/07)
7 by Ashley Barlow at Purdue (12/8/07)	9 by Kate Achter of Bowling Green (12/5/07)
1.000 (7-7) by Ashley Barlow at Purdue (12/8/07)	1.000 (6-6) by Britney Hodges of Saint Francis (Pa.) (12/29/07)
12 by Lindsay Schrader at Bowling Green (12/5/07)	14 by Jernisha Cann of IUPUI (12/21/07)
9 by Tulyah Gaines at IUPUI (12/21/07)	7, three times (MR: by Agnieszka Kulaga of Valparaiso, 12/12/07)
5, three times (MR: by Charel Allen at IUPUI, 12/21/07)	6 by Britney Hodges of Saint Francis (Pa.) (12/29/07)
5 by Devereaux Peters vs. Miami (Ohio) (11/9/07)	6 by Danielle Campbell of Purdue (12/8/07)
6 by Lindsay Schrader at Purdue (12/8/07)	9 by Brittane Russell of Canisius (11/27/07)
40 by Lindsay Schrader at Bowling Green (12/5/07)	43 by Tara Breske of Bowling Green (12/5/07)
	22 by Ashley Barlow at Purdue (12/8/07) 10 by Lindsay Schrader vs. Miami (Ohio) (11/9/07) 18 by Charel Allen vs. Western Kentucky (11/13/07) .857 (6-7) by Tulyah Gaines vs. Michigan (12/2/07) 3, three times (MR: by Ashley Barlow vs. Valparaiso, 12/12/07) 7, twice (MR: by Brittany Mallory vs. Saint Francis (Pa.), 12/29/07) .750 (3-4), twice (MR: by Ashley Barlow vs. Valparaiso, 12/12/07) 7 by Ashley Barlow at Purdue (12/8/07) 7 by Ashley Barlow at Purdue (12/8/07) 1.000 (7-7) by Ashley Barlow at Purdue (12/8/07) 12 by Lindsay Schrader at Bowling Green (12/5/07) 9 by Tulyah Gaines at IUPUI (12/21/07) 5, three times (MR: by Charel Allen at IUPUI, 12/21/07) 5 by Devereaux Peters vs. Miami (Ohio) (11/9/07) 6 by Lindsay Schrader at Purdue (12/8/07)







2007-08 Notre Dame Game-By-Game Team Statistics

Ove	erall	3-P	oint			Rebs.						
FG-A	Pct.	FG-A	Pct.	FT-A	Pct.	Off-Def-Tot	PF-DQ	Α	TO	В	S	Pts
41-76	.539	5-15	.333	11-17	.647	20-29-49	16-0	27	12	8	8	98
19-68	.279	4-20	.200	8-14	.571	24-18-42	19-0	7	23	2	8	50
30-68	.441	4-13	.308	14-19	.737	15-25-40	20-0	12	15	4	14	78
21-55	.382	3-14	.214	14-18	.778	12-25-37	20-1	12	26	2	7	59
27-75	.360	1-12	.083	4-9	.444	18-17-35	14-0	9	3	3	7	59
27-57	.474	12-20	.600	9-10	.900	13-33-46	16-0	18	15	5	0	75
38-68	.559	4-12	.333	14-19	.737	14-38-52	17-0	17	15	8	10	94
17-63	.270	1-13	.077	6-11	.545	13-19-32	19-0	3	22	2	3	41
34-73	.466	3-13	.231	17-27	.630	22-15-37	18-0	20	13	2	21	88
19-48	.396	1-8	.125	19-22	.864	16-24-40	23-0	13	33	2	5	58
37-72	.514	6-15	.400	13-21	.619	21-25-46	19-0	25	16	4	16	93
15-44	.341	5-14	.357	12-19	.632	8-20-28	20-0	10	29	2	7	47
33-62	.532	4-12	.333	7-8	.875	9-27-36	21-0	19	11	1	13	77
12-44	.273	5-22	.227	17-23	.739	9-21-30	13-1	8	22	1	5	46
31-68	.456	4-12	.333	20-26	.769	14-23-37	21-1	15	11	6	10	86
26-55	.473	9-18	.500	23-26	.885	8-24-32	18-1	18	15	2	4	84
24-55	.436	3-12	.250	10-13	.769	7-29-36	11-0	15	18	1	16	61
18-59	.305	4-14	.286	8-11	.727	14-25-39	12-0	12	22	7	12	48
35-64	.547	3-8	.375	21-24	.875	17-19-36	15-0	22	13	7	11	94
19-45	.422	5-10	.500	13-16	.813	8-14-22	20-0	11	27	0	9	56
24-66	.364	0-4	.000	19-25	.760	18-24-42	12-0	17	15	6	16	67
20-57	.351	0-10	.000	4-11	.364	16-27-43	19-0	11	28	6	5	44
36-68	.529	3-12	.250	7-12	.583	19-23-42	12-0	23	13	6	8	82
13-45	.289	3-10	.300	10-12	.833	9-15-24	12-0	8	24	2	10	39
	FG-A 41-76 19-68 30-68 21-55 27-75 27-57 38-68 17-63 34-73 19-48 37-72 15-44 33-62 12-44 31-68 26-55 24-55 18-59 35-64 19-45 24-66 20-57 36-68	41-76 .539 19-68 .279 30-68 .441 21-55 .382 27-75 .360 27-57 .474 38-68 .559 17-63 .270 34-73 .466 19-48 .396 37-72 .514 15-44 .341 33-62 .532 12-44 .273 31-68 .456 26-55 .473 24-55 .436 18-59 .305 35-64 .547 19-45 .422 24-66 .364 20-57 .351 36-68 .529	FG-A Pct. FG-A 41-76 .539 5-15 19-68 .279 4-20 30-68 .441 4-13 21-55 .382 3-14 27-75 .360 1-12 27-57 .474 12-20 38-68 .559 4-12 17-63 .270 1-13 34-73 .466 3-13 19-48 .396 1-8 37-72 .514 6-15 15-44 .341 5-14 33-62 .532 4-12 12-44 .273 5-22 31-68 .456 4-12 26-55 .473 9-18 24-55 .436 3-12 18-59 .305 4-14 35-64 .547 3-8 19-45 .422 5-10 24-66 .364 0-4 20-57 .351 0-10 36-68 .529 3-1	FG-A Pct. FG-A Pct. 41-76 .539 5-15 .333 19-68 .279 4-20 .200 30-68 .441 4-13 .308 21-55 .382 3-14 .214 27-75 .360 1-12 .083 27-57 .474 12-20 .600 38-68 .559 4-12 .333 17-63 .270 1-13 .077 34-73 .466 3-13 .231 19-48 .396 1-8 .125 37-72 .514 6-15 .400 15-44 .341 5-14 .357 33-62 .532 4-12 .333 12-44 .273 5-22 .227 31-68 .456 4-12 .333 26-55 .473 9-18 .500 24-55 .436 3-12 .250 18-59 .305 4-14 .286	FG-A Pct. FG-A Pct. FT-A 41-76 .539 5-15 .333 11-17 19-68 .279 4-20 .200 8-14 30-68 .441 4-13 .308 14-19 21-55 .382 3-14 .214 14-18 27-75 .360 1-12 .083 4-9 27-57 .474 12-20 .600 9-10 38-68 .559 4-12 .333 14-19 17-63 .270 1-13 .077 6-11 34-73 .466 3-13 .231 17-27 19-48 .396 1-8 .125 19-22 37-72 .514 6-15 .400 13-21 15-44 .341 5-14 .357 12-19 33-62 .532 4-12 .333 7-8 12-44 .273 5-22 .227 17-23 31-68 .456 4-12	FG-A Pct. FG-A Pct. FT-A Pct. 41-76 .539 5-15 .333 11-17 .647 19-68 .279 4-20 .200 8-14 .571 30-68 .441 4-13 .308 14-19 .737 21-55 .382 3-14 .214 14-18 .778 27-75 .360 1-12 .083 4-9 .444 27-57 .474 12-20 .600 9-10 .900 38-68 .559 4-12 .333 14-19 .737 17-63 .270 1-13 .077 6-11 .545 34-73 .466 3-13 .231 17-27 .630 19-48 .396 1-8 .125 19-22 .864 37-72 .514 6-15 .400 13-21 .619 15-44 .341 5-14 .357 12-19 .632 33-62 .532	FG-A Pct. FG-A Pct. FT-A Pct. Off-Def-Tot 41-76 .539 5-15 .333 11-17 .647 20-29-49 19-68 .279 4-20 .200 8-14 .571 24-18-42 30-68 .441 4-13 .308 14-19 .737 15-25-40 21-55 .382 3-14 .214 14-18 .778 12-25-37 27-75 .360 1-12 .083 4-9 .444 18-17-35 27-57 .474 12-20 .600 9-10 .900 13-33-46 38-68 .559 4-12 .333 14-19 .737 14-38-52 17-63 .270 1-13 .077 6-11 .545 13-19-32 34-73 .466 3-13 .231 17-27 .630 22-15-37 19-48 .396 1-8 .125 19-22 .864 16-24-40 37-72 .514 6-15	FG-A Pct. FG-A Pct. FT-A Pct. Off-Def-Tot PF-DQ 41-76 .539 5-15 .333 11-17 .647 20-29-49 16-0 19-68 .279 4-20 .200 8-14 .571 24-18-42 19-0 30-68 .441 4-13 .308 14-19 .737 15-25-40 20-0 21-55 .382 3-14 .214 14-18 .778 12-25-37 20-1 27-75 .360 1-12 .083 4-9 .444 18-17-35 14-0 27-57 .474 12-20 .600 9-10 .900 13-33-46 16-0 38-68 .559 4-12 .333 14-19 .737 14-38-52 17-0 17-63 .270 1-13 .077 6-11 .545 13-19-32 19-0 34-73 .466 3-13 .231 17-27 .630 22-15-37 18-0 19-48	FG-A Pct. FG-A Pct. FT-A Pct. Off-Def-Tot PF-DQ A 41-76 .539 5-15 .333 11-17 .647 20-29-49 16-0 27 19-68 .279 4-20 .200 8-14 .571 24-18-42 19-0 7 30-68 .441 4-13 .308 14-19 .737 15-25-40 20-0 12 21-55 .382 3-14 .214 14-18 .778 12-25-37 20-1 12 27-75 .360 1-12 .083 4-9 .444 18-17-35 14-0 9 27-57 .474 12-20 .600 9-10 .900 13-33-46 16-0 18 38-68 .559 4-12 .333 14-19 .737 14-38-52 17-0 17 17-63 .270 1-13 .077 6-11 .545 13-19-32 19-0 3 34-73 .466	FG-A Pct. FG-A Pct. FT-A Pct. Off-Def-Tot PF-DQ A TO 41-76 .539 5-15 .333 11-17 .647 20-29-49 16-0 27 12 19-68 .279 4-20 .200 8-14 .571 24-18-42 19-0 7 23 30-68 .441 4-13 .308 14-19 .737 15-25-40 20-0 12 15 21-55 .382 3-14 .214 14-18 .778 12-25-37 20-1 12 26 27-75 .360 1-12 .083 4-9 .444 18-17-35 14-0 9 3 27-57 .474 12-20 .600 9-10 .900 13-33-46 16-0 18 15 38-68 .559 4-12 .333 14-19 .737 14-38-52 17-0 17 15 17-63 .270 1-13 .077 6-11	FG-A Pct. FG-A Pct. ST-A Pct. Off-Def-Tot PF-DQ A TO B 41-76 .539 5-15 .333 11-17 .647 20-29-49 16-0 27 12 8 19-68 .279 4-20 .200 8-14 .571 24-18-42 19-0 7 23 2 30-68 .441 4-13 .308 14-19 .737 15-25-40 20-0 12 15 4 21-55 .382 3-14 .214 14-18 .778 12-25-37 20-1 12 26 2 27-75 .360 1-12 .083 4-9 .444 18-17-35 14-0 9 3 3 27-57 .474 12-20 .600 9-10 .900 13-33-46 16-0 18 15 5 38-68 .559 4-12 .333 14-19 .737 14-38-52 17-0 17 15 <td>FG-A Pct. FG-A Pct. FT-A Pct. Off-Def-Tot PF-DQ A TO B S 41-76 .539 5-15 .333 11-17 .647 20-29-49 16-0 27 12 8 8 19-68 .279 4-20 .200 8-14 .571 24-18-42 19-0 7 23 2 8 30-68 .441 4-13 .308 14-19 .737 15-25-40 20-0 12 15 4 14 21-55 .382 3-14 .214 14-18 .778 12-25-37 20-1 12 26 2 7 27-75 .360 1-12 .083 4-9 .444 18-17-35 14-0 9 3 3 7 27-57 .474 12-20 .600 9-10 .900 13-33-46 16-0 18 15 5 0 38-68 .559 4-12 .333</td>	FG-A Pct. FG-A Pct. FT-A Pct. Off-Def-Tot PF-DQ A TO B S 41-76 .539 5-15 .333 11-17 .647 20-29-49 16-0 27 12 8 8 19-68 .279 4-20 .200 8-14 .571 24-18-42 19-0 7 23 2 8 30-68 .441 4-13 .308 14-19 .737 15-25-40 20-0 12 15 4 14 21-55 .382 3-14 .214 14-18 .778 12-25-37 20-1 12 26 2 7 27-75 .360 1-12 .083 4-9 .444 18-17-35 14-0 9 3 3 7 27-57 .474 12-20 .600 9-10 .900 13-33-46 16-0 18 15 5 0 38-68 .559 4-12 .333

Winners listed in ALL CAPS // Attendance listed next to home team (where applicable) // • = BIG EAST Conference game 1 = Preseason WNIT (semifinalist)







2007-08 Notre Dame Points-Rebounds-Assists

Opponent	Gaines	Allen	Tsipis	Peters	Barlow	Mallory	Lechlitner	Schrader	Bruszewski	D'Amico	Williamson
(1) MIAMI (OHIO)	7-2-5	8-6-4	3-1-0	6-8-2	19-4-2	6-7-1	10-1-6	20-1-3	2-0-1	11-5-1	6-9-2
(1) WESTERN KENTUCKY	6-3-5	16-6-2	0-0-0	4-8-0	18-3-1	4-0-0	12-1-2	8-6-1	0-0-0	8-2-0	2-4-1
(1) at Maryland	6-2-2	16-5-1	DNP	12-6-0	2-0-0	1-1-1	4-0-1	10-8-0	4-7-2	0-0-0	4-1-2
at Central Michigan	11-1-3	6-7-2	2-1-1	4-7-2	12-11-1	8-4-1	12-3-3	10-5-1	13-4-1	10-4-1	6-2-1
BOSTON COLLEGE	6-0-3	15-1-8	0-0-0	4-2-3	13-7-3	13-1-0	2-3-1	16-8-1	10-5-0	4-4-1	5-5-0
CANISIUS	4-2-2	17-5-3	2-2-1	12-6-2	18-7-6	10-6-3	7-0-2	10-6-4	6-3-1	2-3-0	5-3-1
MICHIGAN	15-3-4	19-7-5	3-0-0	10-4-1	4-3-3	7-0-1	0-3-4	11-3-1	0-2-0	6-4-0	2-1-0
at Bowling Green	3-2-6	17-7-2	DNP	14-4-0	10-3-2	12-3-0	9-1-4	17-12-1	0-1-0	2-0-0	2-1-0
at Purdue	6-1-1	10-8-6	0-0-0	5-6-0	22-3-2	0-1-4	4-0-1	8-10-1	4-2-0	2-1-0	0-0-0
VALPARAISO	8-3-6	14-4-4	2-1-0	10-3-1	19-5-1	10-3-1	6-1-7	7-4-2	5-2-0	7-5-0	6-2-0
at IUPUI	6-7-9	12-3-3	0-0-0	11-4-0	4-6-3	9-3-0	1-1-1	10-4-1	3-1-0	2-1-0	9-7-0
SAINT FRANCIS (PA.)	6-1-5	8-5-2	2-2-0	10-8-4	12-2-1	7-3-1	6-3-4	8-3-5	3-1-0	4-2-1	16-8-0

Home games in ALL CAPS DNP = did not play



^{• =} BIG EAST Conference game

^{1 =} Preseason WNIT (semifinalist)





2007-08 Miscellaneous Statistics

ALL GAMES

vs. BIG EAST OPPONENTS

Most First Half Points Scored

50 vs. Western Kentucky (11/13)

Most First Half Points Allowed

38 by Maryland (11/16)

Most Second Half Points Scored

50 vs. Miami (Ohio) (11/9)

Most Second Half Points Allowed

37, twice (MR: by Bowling Green, 12/5)

Fewest First Half Points Scored Fewest First Half Points Allowed

20 at Purdue (12/8) 18 by Michigan (12/2)

Fewest Second Half Points Scored

27 at Maryland (11/16)

Fewest Second Half Points Allowed

14 by Saint Francis (Pa.) (12/29)

Largest Leads

Notre Dame: 53 — 94-41 (0:00, 2nd) at Central Michigan (ND 94-41), 11/20

Opponent: 20, twice — 71-51 (4:11, 2nd) and 73-53 (2:17, 2nd) at Maryland (MD 75-59), 11/16

Largest Deficit Overcome in a Win: 8, three times — 16-8 (13:53, 1st) and 19-11 (11:50, 1st) at Bowling Green (ND 86-84, ot), 12/5; 30-22 (17:56, 2nd) at Purdue

(ND 61-48), 12/8

Largest Halftime Deficit Overcome in a Win: 5 - 25-20 at Purdue (ND 61-48), 12/8

Largest Lead Surrendered in a Loss: 5 - 10-5 (15:47, 1st) at Maryland (MD 75-59), 11/16

Largest Halftime Lead Surrendered in a Loss: None

Halftime Leads: ND: 10 (ND Record - 10-0; 0-0 vs. BIG EAST) // Opponents: 2 (ND Record - 1-1; 0-0 vs. BIG EAST) Rebound Advantage: ND: 8 (ND Record - 8-0; 0-0 vs. BIG EAST) // Opponents: 4 (ND Record - 3-1; 0-0 vs. BIG EAST) Bench Scoring Advantage: ND: 12 (ND Record - 11-1; 0-0 vs. BIG EAST) // Opponents: 0 (ND Record - 0-0; 0-0 vs. BIG EAST)

Notre Dame Margin: +225 points, +18.8 ppg. (ND − 400 pts., 33.3 ppg.; Opponents − 175 pts., 14.6 ppg.)

Point Differential	2	13	16	19	23	30	31	38	43	46	48	53
Notre Dame Wins	1	1	0	1	1	1	1	1	1	1	1	1
Notre Dame Losses	0	0	1	0	0	0	0	0	0	0	0	0

Starting Lineups (C-G-G-G) & W-L Marks ALL GAMES vs. BIG EAST OPPONENTS

D'Amico, Gaines, Allen, Barlow, Schrader.....8-0 Williamson, Gaines, Allen, Barlow, Schrader3-1

Complete Games Played: 0 // Opponents: 2

Most Minutes (Regulation Game): 34, twice — Devereaux Peters at Maryland, 11/16; Ashley Barlow at Purdue, 12/8

Most Minutes (Overtime Game): 40-, Lindsay Schrader at Bowling Green, 12/5

Scoring

Double-Figure Games: 47 (Allen 9, Barlow 9, Schrader 8, Peters 7, Mallory 4, Lechlitner 3, Bruszewski 2, D'Amico 2, Gaines 2, Williamson 1) // Opponents: 23

20-Point Games: 2 (Barlow 1, Schrader 1) // Opponents: 2

30-Point Games: 0 // Opponents: 0

Game-High Honors*: 7 (Barlow 4, Allen 1, Bruszewski 1, Schrader 1)

Team-High Honors*: 13 (Allen 4, Barlow 4, Schrader 3, Bruszewski 1, Williamson 1)

Rebounding

Double-Figure Games: 3 (Schrader 2, Barlow 1) // Opponents: 6 Game-High Honors*: 6 (Barlow 3, D'Amico 1, Peters 1, Williamson 1)

Team-High Honors*: 15 (Schrader 4, Barlow 3, Williamson 3, Peters 2, Allen 1, D'Amico 1, Gaines 1)

Double-Figure Games: 0 // Opponents: 0

Game-High Honors*: 12 (Gaines 4, Allen 3, Lechlitner 3, Barlow 1, Schrader 1)

Team-High Honors*: 16 (Gaines 6, Allen 3, Lechlitner 3, Barlow 1, Bruszewski 1, Schrader 1, Williamson 1)

Double-Doubles

Points/Rebounds: 2 (Barlow 1 - CMU; Schrader 1 - BG) // Opponents: 3

^{* =} totals may not add up to games played due to ties





The Last Time It Happened...

```
Notre Dame recorded a .....
30-point win ..... was on 12/29/07 — ND 82, Saint Francis (Pa.) 39 (43 points)*
40-point win ..... was on 12/29/07 — ND 82, Saint Francis (Pa.) 39 (43 points)*
50-point win ..... was on 11/20/07 — ND 94, Central Michigan 41 (53 points)
30-point loss ..... was on 3/17/02 - Tennessee 89, ND 50 (39 points) (NCAA Mideast Region Second Round at Knoxville, Tenn.)
Notre Dame shot .....
60% on FGs ..... was on 12/11/04 - 60.4% (29-48) vs. Washington (ND 72-58)*
65% on FGs ..... was on 2/12/97 - 68.0% (34-50) vs. Boston College (ND 91-64)*
90% on FTs ..... was on 1/10/07 - 90.0% (18-20) vs. Cincinnati (ND 81-70)*
won 10 games in a row ..... was from 1/16/05 thru 2/15/05 - 10 straight
won 15 games in a row ..... was from 11/17/00 thru 2/14/01 - 23 straight
won 20 games in a row ..... was from 11/17/00 thru 2/14/01 - 23 straight
lost 5 games in a row ..... was from 3/21/91 thru 11/24/91 — 5 straight (across two seasons)
    • lost 5 games in a row (one season) ..... was from 2/16/82 thru 3/6/82 — 5 straight
scored 100 points ..... was on 11/26/02 (ND 107, Cleveland State 65)*
    • scored 100 points on the road ..... never
    • scored 100 points at a neutral site ..... was on 11/24/89 vs. Liberty (ND 113-35) (Rotary Classic at Orlando, Fla.)
    • scored 100 points & lost ..... never
allowed 100 points ..... was on 12/8/98 (Connecticut 106, ND 81)*
scored less than 50 points ..... was on 1/27/07 (Connecticut 64, ND 47)
allowed less than 50 points ..... was on 12/29/07 (ND 82, Saint Francis (Pa.) 39)*
played an overtime game ..... was on 12/5/07 (ND 86, Bowling Green 84 - ot)
    • played a multiple-overtime game ..... was on 11/30/97 (ND 93, UCLA 91 - 2ot)
rallied from a double-digit deficit to win ..... was on 2/7/07 - 12 points (29-17, 2:25, 1st) vs. Louisville (ND 64-55)*
won on a "last second" shot ..... was on 12/5/07 (ND 86, Bowling Green 84 - ot - Charel Allen jumper at 0:00.8 in overtime)
lost on a "last second" shot ..... was on 1/12/02 (Villanova 60, ND 59 — Mimi Riley jumper at 0:00.4)
had five double-figure scorers ..... was on 12/5/07 (ND 86, Bowling Green 84 - ot) — Charel Allen 17, Lindsay Schrader 17, Devereaux Peters 14, Brittany Mallory 12, Ashley Barlow 10
had six double-figure scorers ..... was on 11/20/07 (ND 94, Central Michigan 41) — Becca Bruszewski 13, Ashley Barlow 12, Melissa Lechlitner 12, Tulyah Gaines 11, Melissa
   D'Amico 10, Lindsay Schrader 10
had seven double-figure scorers ..... was on 2/6/97 (ND 90, Syracuse 73) — Rosanne Bohman 16, Mollie Peirick 15, Katryna Gaither 14, Kari Hutchinson 11, Sheila McMillen 11,
    Beth Morgan 11, Jeannine Augustin 10
had no double-figure scorers ..... was on 2/8/04 (Seton Hall 51, ND 45)
had two double-figure rebounders ..... was on 1/20/07 (ND 83, Syracuse 55) — Erica Williamson 11, Charel Allen 10*
had two players with "double-doubles" ..... was on 1/26/05 (ND 72, St. John's 65) - Crystal Erwin (14 pts., 10 reb.), Megan Duffy (14 pts., 10 asst.) & Jacqueline Batteast (10
   pts., 10 reb.)*
had three players with "double-doubles" ..... was on 1/26/05 (ND 72, St. John's 65) — Crystal Erwin (14 pts., 10 reb.), Megan Duffy (14 pts., 10 asst.) & Jacqueline Batteast (10
   pts.. 10 reb.)*
had two 20-point scorers ..... was on 12/6/06 (ND 67, Purdue 58) - Breona Gray 22, Tulyah Gaines 20*
had three 20-point scorers ..... was on 1/7/99 (ND 111, West Virginia 90) - Danielle Green 28, Sheila McMillen 26, Ruth Riley 23*
made 10 three-point field goals ..... was on 3/3/02 (Syracuse 84, ND 79) — 10-26 (38.5%) on threes (BIG EAST Championship Quarterfinal at Piscataway, N.J.)
committed 10 turnovers or less ..... was on 11/16/07 (Maryland 75, ND 59) - 3 turnovers (Preseason WNIT Semifinal at College Park, Md.) (school record)
committed 25 turnovers or more ..... was on 12/30/06 (Tennessee 78, ND 54) - 29 turnovers
forced 25 turnovers or more ..... was on 12/21/07 (ND 67, IUPUI 44) - 28 turnovers
An Irish player had .....
25 points ..... was on 2/17/07 - Charel Allen (26) at Providence (ND 82-65)
30 points ..... was on 1/16/07 - Charel Allen (31) vs. St. John's (ND 83-65)*
35 points ..... was on 2/22/00 - Ruth Riley (36) vs. Miami (ND 83-68)*
40 points ..... was on 1/30/99 - Ruth Riley (41) at Providence (ND 97-59) (school record)
15 rebounds ..... was on 1/13/07 - Erica Williamson (18) at South Florida (USF 87-78 - ot)
20 rebounds ..... was on 1/20/88 — Heidi Bunek (20) at DePaul (DPU 80-77)
10 assists ..... was on 2/26/05 - Megan Duffy (10) vs. West Virginia (ND 82-57)*
5 blocks ..... was on 11/9/07 — Devereaux Peters (5) vs. Miami (Ohio) (ND 98-50)* (Preseason WNIT First Round at Notre Dame, Ind.)
5 steals ..... was on 12/21/07 — Charel Allen (5) at IUPUI (ND 67-44)
a "double-double" ..... was on 12/5/07 - Lindsay Schrader (17 pts., 12 reb.) at Bowling Green (ND 86-84 - ot)
a "triple-double" ..... was on 2/15/90 — Sara Liebscher (17 pts., 12 reb., 10 asst.) vs. Detroit (ND 99-58)* (only triple-double in school history)
20 pts & 10 rebs ..... was on 2/11/07 - Charel Allen (25 pts., 13 reb.) vs. DePaul (ND 78-70)*
20 pts & 20 rebs ..... was on 1/20/88 — Heidi Bunek (25 pts., 20 reb.) at DePaul (DPU 80-77)
a 4-point play ..... was on 2/16/03 - Alicia Ratay (2:24, 1st) at Providence (ND 67-61)
a halfcourt shot ..... was on 1/2/07 - Breona Gray (0:00, 1st) at Seton Hall (ND 64-61)
An opposing player had .....
25 points ..... was on 11/16/07 - Kristi Toliver (25), Maryland (MD 75-59) (Preseason WNIT Semifinal at College Park, Md.)
30 points ..... was on 1/13/07 — Jessica Dickson (30), South Florida (USF 87-78 - ot)
35 points ..... was on 1/16/95 - Angela Simpson (37), Northwestern State (La.) (NSU 103-93) (NWIT Semifinal at Amarillo, Texas)
10 rebounds ..... was on 12/21/07 — Jernisha Cann (14), IUPUI (ND 67-44)
15 rebounds ..... was on 11/24/06 — Shay Murphy (17), USC (USC 69-58)
20 rebounds ..... was on 1/8/89 - Wendy Scholtens (20), Vanderbilt (VU 86-64)
10 assists ..... was on 2/7/06 — Liad Suez-Karni (10), Villanova (VU 69-65 - ot)*
5 blocks ..... was on 12/8/07 — Danielle Campbell (6), Purdue (ND 61-48)
5 steals ..... was on 12/29/07 - Britney Hodges (6), Saint Francis (Pa.) (ND 82-39)*
a "double-double" ..... was on 12/21/07 — Jernisha Cann (15 pts., 14 rebs.), IUPUI (ND 67-44)
a "triple-double" ..... was on 2/7/06 - Liad Suez-Karni (14 pts., 10 reb., 10 asst.), Villanova (VU 69-65 - ot)*
```

BIG

* = indicates Notre Dame home game



2007-08 Notre Dame Women's Basketball Box Scores



#24/rv Notre Dame 98, Miami (Ohio) 50 Preseason WNIT - First Round November 9, 2007 Joyce Center (Notre Dame, Ind.)

Miami (Ohio) (50)

min	fg-a	3fg-a	ft-a	reb	ast	pf	tp
11	1-3	0-0	0-0	1	0	0	2
27	1-5	0-0	3-6	12	0	2	5
27	2-11	1-4	4-4	3	1	4	9
36	7-19	2-9	0-0	5	2	3	16
25	0-6	0-2	1-2	1	1	3	1
22	0-2	0-0	0-0	3	1	3	0
21	5-12	1-3	0-1	2	1	3	11
17	2-7	0-2	0-0	2	1	0	4
14	1-3	0-0	0-1	4	0	1	2
				9			
200	19-68	4-20	8-14	42	7	19	50
	11 27 27 36 25 22 21 17	11 1-3 27 1-5 27 2-11 36 7-19 25 0-6 22 0-2 21 5-12 17 2-7 14 1-3	11 1-3 0-0 27 1-5 0-0 27 2-11 1-4 36 7-19 2-9 25 0-6 0-2 22 0-2 0-0 21 5-12 1-3 17 2-7 0-2 14 1-3 0-0	11 1-3 0-0 0-0 27 1-5 0-0 3-6 27 2-11 1-4 4-4 36 7-19 2-9 0-0 25 0-6 0-2 1-2 22 0-2 0-0 0-0 21 5-12 1-3 0-1 17 2-7 0-2 0-0 14 1-3 0-0	11 1-3 0-0 0-0 1 27 1-5 0-0 3-6 12 27 2-11 1-4 4-4 3 36 7-19 2-9 0-0 5 25 0-6 0-2 1-2 1 22 0-2 0-0 0-0 3 21 5-12 1-3 0-1 2 17 2-7 0-2 0-0 2 14 1-3 0-0 0-1 4 9	11 1-3 0-0 0-0 1 0 27 1-5 0-0 3-6 12 0 27 2-11 1-4 4-4 3 1 36 7-19 2-9 0-0 5 2 25 0-6 0-2 1-2 1 1 22 0-2 0-0 0-0 3 1 21 5-12 1-3 0-1 2 1 17 2-7 0-2 0-0 2 1 14 1-3 0-0 0-1 4 0 9	11 1-3 0-0 0-0 1 0 0 27 1-5 0-0 3-6 12 0 2 27 2-11 1-4 4-4 3 1 4 36 7-19 2-9 0-0 5 2 3 25 0-6 0-2 1-2 1 1 3 22 0-2 0-0 0-0 3 1 3 21 5-12 1-3 0-1 2 1 3 17 2-7 0-2 0-0 2 1 0 14 1-3 0-0 0-1 4 0 1

Notre Dame (98)

Dan	,	-,						
Player	min	fg-a	3fg-a	ft-a	reb	ast	pf	tp
Williamson	18	3-6	0-0	0-0	9	2	0	6
Gaines	20	3-8	0-0	1-4	2	5	1	7
Allen	20	4-10	0-0	0-1	6	4	3	8
Barlow	29	8-14	1-5	2-2	4	2	1	19
Schrader	17	10-12	0-0	0-0	1	3	3	20
Tsipis	5	1-1	0-0	1-2	1	0	1	3
Peters	15	2-3	0-0	2-2	8	2	3	6
Mallory	28	2-9	2-7	0-0	7	1	2	6
Lechlitner	24	4-7	2-3	0-0	1	6	0	10
Bruszewski	9	1-2	0-0	0-0	0	1	0	2
D'Amico	15	3-4	0-0	5-6	5	1	2	11
Team					5			
Totals	200	41-76	5-15	11-17	49	27	16	98

Miami (Ohio) 23 27 50 Notre Dame

FG Pct: Miami (Ohio) 27.9, Notre Dame 53.9. 3-PT FG Pct: Miami (Ohio) 20.0, Notre Dame 33.3. FT Pct: Miami (Ohio) 57.1, Notre Dame 64.7. Turnovers: Miami (Ohio) 23, Notre Dame 12. Blocked Shots: Miami (Ohio) 2, Notre Dame 8 (Peters 5). Steals: Miami (Ohio) 8 (Reed 3), Notre Dame 8 (Barlow, Mallory 2). Attendance: 6,034.

NOTES: Notre Dame runs its record in season openers to 23-8 (.742) all-time, including 18-3 (.857) in the Muffet McGraw era, and picks up its 13th consecutive season-opening win, which and picks up its 13th consecutive season-opening win, which coincides exactly with the programs's membership in the BIG EAST Conference ... McGraw earned her 450th win at Notre Dame on Friday night (450-179, .715), while the Irish collected the 300th home victory in program history (300-79, 809 - all played at the Joyce Center) ... the Irish improve to 2-4 all-time against Miami (Dhio), earning their first win over the RedHawks since a 64-59 victory on Dec. 10, 1982, also at the Joyce Center ... the 98 points scored, 50 points allowed and 48-point margin of victory all were series bests for either team ... the 48-point spread also was the largest for Notre Dame since March 17, 2001, when the was the largest for Notre Dame since March 17, 2001, when the Irish defeated Alcorn State at home, 98-49 in the first round of the NCAA Tournament ... Notre Dame's 98 points represented its highest offensive output since Nov. 26, 2002, when the Irish opened the season with a 107-65 win over Cleveland State at the Joyce Center ... Notre Dame also posted the most points by one team in a Preseason WNIT game since 2000, when Virginia opened with a 100-61 victory over Mount St. Mary's ... Notre Dame's 41 field goals made were a Preseason WNIT record (previous: 39 by Texas A&M vs. Lamar in 1995 and Connecticut vs. North Carolina in 2001) and the most for the Irish since that 2002 win over Cleveland State when they made 42 shots ... Notre Dame dished out 27 assists, only one off the Preseason WNIT record ... the Irish had all 11 players in uniform score against Miami (Ohio), the first time they players in uniform score against Miami (Ohio), the first time they have gotten everyone into the scorebook since Dec. 28, 2006 in a 94-55 conquest of Prairie View A&M Notre Dame has won 14 consecutive games against current Mid-American Conference schools and is 31-14 (.689) all-time against the MAC, including 20-4 (.833) home record ... junior guard Lindsay Schrader posted herfirst career "point-a-minute" game and the first by a Notre Dame player (minimum 10 minutes) since Nov. 10, 2006, when current senior center Melissa D'Amico had 16 points in 15 minutes of a season-opening 88-66 win over Central Michigan at the Joyce Center ... Schrader also chalked up her fourth career 20-point game and first since her last meaningful contest, a career-high 29-point performance against Boston College in the first round of the 2006 NCAA Tournament ... senior center Erica Williamson earned her first career start.

#23/25 Notre Dame 78, Western Kentucky 59 Preseason WNIT - Quarterfinal November 13, 2007 Joyce Center (Notre Dame, Ind.)

Western Kentucky (59)

Player	min	fg-a	3fg-a	ft-a	reb	ast	pf	tp
Duck	26	2-5	0-0	3-3	2	1	4	7
Kelly	21	1-7	1-1	4-4	4	2	5	7
Rich	38	6-13	1-7	2-2	5	0	0	15
Brown	17	2-4	0-1	0-0	0	3	2	4
Marshall	26	1-4	1-2	2-2	10	3	2	5
McNear	12	0-0	0-0	0-0	2	1	3	0
Faulkner	14	1-2	0-1	1-2	3	0	0	3
Muna	8	0-2	0-0	0-0	0	0	1	0
Thomas	14	2-4	0-0	0-1	2	1	1	4
Ballinger	24	6-14	0-2	2-4	7	1	1	14
Team					2			
Totals	200	21-55	3-14	14-18	37	12	20	59

Notre Dame (78)

		-,						
Player	min	fg-a	3fg-a	ft-a	reb	ast	pf	tp
Williamson	17	1-2	0-0	0-0	4	1	4	ż
Gaines	30	2-4	0-0	2-2	3	5	1	6
Allen	33	8-18	0-3	0-2	6	2	0	16
Barlow	25	5-8	3-4	5-6	3	1	4	18
Schrader	23	2-11	1-1	3-4	6	1	2	8
Tsipis	2	0-1	0-1	0-0	0	0	0	0
Peters	22	2-8	0-0	0-0	8	0	4	4
Mallory	11	2-4	0-2	0-0	0	0	3	4
Lechlitner	26	4-7	0-2	4-5	1	2	1	12
Bruszewski	2	0-0	0-0	0-0	0	0	0	0
D'Amico	9	4-5	0-0	0-0	2	0	1	8
Team					7			
Totals	200	30-68	4-13	14-19	40	12	20	78

Western Kentucky 23 Notre Dame 50 28

FG Pct: Western Kentucky 38.2, Notre Dame 44.1. 3-PT FG Pct: Western Kentucky 21.4, Notre Dame 30.8. FT Pct: Western Kentucky 77.8, Notre Dame 73.7. Turnovers: Western Kentucky 26, Notre Dame 15. <u>Blocked Shots:</u> Western Kentucky 2, Notre Dame 4 (Peters 2). **Steals:** Western Kentucky 7 (Kelly, Rich 2), Notre Dame 14 (Allen, Lechlitner 4). **Technical Foul:** WKU bench. **Attendance**: 5,250.

NOTES: Notre Dame improves to 9-1 all-time in the Preseason WNIT and advances to the semifinals of the tournament for the third time in as many appearances (also 1996 and 2004) ... the Irish now are 35-5 (875) against first-time opponents since joining the BIG EAST Conference (1995-96) and 15-1 (.938) since the start of the 2000-01 season, with an 8-0 home record and current 10-game winning streak ... Notre Dame did not trail at any point against Western Kentucky, and with the exception of a 3-3 tie for a 22-second span in the first half against WKU (18:21 to 17:59), the Irish have been ahead from wire-to-wire in their first two games The state of the two exhibition games, Notre Dame has had four different players from three different classes lead the team in scoring this season — sophomore center Erica Williamson (Southern Indiana), senior guard Tulyah Gaines (Hillsdale), junior guard Lindsay Schrader (Miami-Ohio) and sophomore guard Ashley Barlow (Western Kentucky) ... sophomore guard Melissa Lechlitner tied her career high with four steals, matching the mark she originally set on Dec. 28, 2006 vs. Prairie View A&N ... during the past 18 regular-season games (dating back to last season), Notre Dame has not committed more than 19 turnovers in a game, including 15 or fewer in its last four outings

#3/3 Maryland 75, #23/25 Notre Dame 59 Preseason WNIT — Semifinal November 16, 2007 Comcast Center (College Park, Md.)

Notre Dame (59)

Player	min	fg-a	3fg-a	ft-a	reb	ast	pf	tp
Williamson	14	2-3	0-0	0-0	1	2	1	4
Gaines	27	3-10	0-3	0-1	2	2	1	6
Allen	26	7-15	1-5	1-1	5	1	1	16
Barlow	12	0-1	0-1	2-2	0	0	3	2
Schrader	33	5-13	0-0	0-3	8	0	1	10
Peters	34	6-15	0-0	0-0	6	0	0	12
Mallory	17	0-5	0-3	1-2	1	1	2	1
Lechlitner	20	2-5	0-0	0-0	0	1	2	4
Bruszewski	11	2-8	0-0	0-0	7	2	3	4
D'Amico	6	0-0	0-0	0-0	0	0	0	0
Team					5			
Totals	200	27-75	1-12	4-9	35	9	14	59

Maryland (75)

Player	min	fg-a	3fg-a	ft-a	reb	ast	pf	tp
Coleman	33	4-13	4-7	0-0	8	4	2	12
Perry	29	1-5	0-0	1-2	8	0	4	3
Strickland	23	3-8	2-4	0-0	5	1	1	8
Harper	29	6-9	0-0	5-5	13	3	2	17
Toliver	34	10-15	5-7	0-0	2	7	4	25
Lyons	9	0-0	0-0	0-0	1	0	0	0
Newman	28	2-3	1-1	1-1	4	3	2	6
Mingo	15	1-4	0-1	2-2	4	0	1	4
Team					1			
Totals	200	27-57	12-20	9-10	46	18	16	75
Notre Dame Maryland	9	32 27 38 37		59 75				

FG Pct: Notre Dame 36.0, Maryland 47.4. 3-PT FG Pct: Notre Dame 8.3, Maryland 60.0. FT Pct: Notre Dame 44.4, Maryland 90.0. Turnovers: Notre Dame 3, Maryland 15. Blocked Shots: Notre Dame 3 (Peters 2), Maryland 5 (Harper 3), Steals: Notre Dame 7 (Mallory 3), Maryland 0. Attendance: 5,596.

NOTES: Notre Dame suffers just its second loss in 11 Preseason WNIT games all-time; both losses have comes in the tournament semifinals at the hands of the nation's third-ranked team (Tennessee in 1996; Maryland in 2007) ... the Irish also lose for just the third time in 21 regular-season tournament games, dating back to the start of the 1996-97 season (the other loss came in overtime at 20th-ranked Colorado in the 2003 WBCA Classic title game)... Notre Dame set a school record with only three turnovers against Maryland, two of which occurred on offensive fouls: the previous Maryland, two of which occurred on oriensive rouls; the previous school record for fewest giveaways was six on Feb. 12, 2006 at DePaul ... Maryland also became the first Irish opponent ever to go an entire game without a single steal ... the Terrapins are one of 11 other NCAA champions Notre Dame has played at some point (either before or after they won the title); Baylor (2005) remains the only national champion the Irish have never faced ... Notre Dame is 15-16 (.484) all-time in road openers — 12-9 (.571) in the Muffet McGraw era — and has lost its first road test the past the winter interfave far—and has lost in list list and test the pactors two seasons ... freshman forward Devereaux Peters registered her first career double-digit scoring game ... sophomore guard Ashley Barlow had an abbreviated night, first getting saddled with a pair of fouls two seconds apart in the opening 2:16, then leaving for good when she was shaken up in a collision under the basket midway through the second half.





2007-08 Notre Dame Women's Basketball Box Scores

GAME

#23/24 Notre Dame 94, Central Michigan 41 November 20, 2007 Rose Arena (Mount Pleasant, Mich.)

Notre Dame (94)

Player	min	fg-a	3fg-a	ft-a	reb	ast	pf	tp
Williamson	9	3-6	0-0	0-0	2	1	1	6
Gaines	26	5-8	1-1	0-0	1	3	1	11
Allen	28	2-6	0-1	2-2	7	2	2	6
Barlow	18	5-9	0-1	2-3	11	1	3	12
Schrader	24	5-8	0-0	0-2	5	1	0	10
Tsipis	6	0-1	0-0	2-2	1	1	0	2
Peters	14	2-4	0-0	0-0	7	2	2	4
Mallory	16	3-6	2-5	0-0	4	1	4	8
Lechlitner	23	4-8	1-4	3-3	3	3	2	12
Bruszewski	20	6-9	0-0	1-2	4	1	2	13
D'Amico	16	3-3	0-0	4-5	4	1	0	10
Team					3			
Totals	200	38-68	4-12	14-19	52	17	17	94

Central Michigan (41)

Player	min	fg-a	3fg-a	ft-a	reb	ast	pf	tp
Westover	19	1-2	0-0	0-0	5	0	4	2
Houghton	27	3-8	0-1	1-1	2	1	2	7
Long	22	4-11	0-3	0-1	5	0	2	8
Holman	36	0-7	0-3	1-3	2	0	1	1
Chan	21	1-6	0-3	4-4	2	2	1	6
Verhoff	9	0-3	0-1	0-0	0	0	0	0
Wilson	16	3-7	1-2	0-2	1	0	0	7
Luckett	28	3-14	0-0	0-0	9	0	4	6
Armstrong	18	2-4	0-0	0-0	3	0	4	4
Ramsey	4	0-1	0-0	0-0	0	0	1	0
Team					3			
Totals	200	17-63	1-13	6-11	32	3	19	41

Notre Dame 48 46 - 94 Central Michigan 19 22 - 41

FG Pct: Notre Dame 55.9, Central Michigan 27.0. 3-PT FG Pct: Notre Dame 33.3, Central Michigan 7.7. FT Pct: Notre Dame 73.7, Central Michigan 54.5. Turnovers: Notre Dame 15, Central Michigan 22. Blocked Shots: Notre Dame 8 (Peters 3), Central Michigan 2. Steals: Notre Dame 10 (Schrader 3), Central Michigan 3. Attendance: 771.

NOTES: The 53-point win was the largest for Notre Dame since March 4, 2001, when the Irish defeated Georgetown, 89-33 in a BIG EAST Conference Championship quarterfinal at Storrs, Conn. 2004, when the Irish also had six double-digit producers against Illinois State in the first round of the Preseason WNIT at the Joyce Center ... Notre Dame shot a blistering .559 from the field, its best field goal percentage since Jan. 4, 2006, when the Irish shot an even 56 percent in a 66-63 loss at St. John's ... Notre Dame held an opposing team without a single double-digit scorer for the first time since Jan. 2, 2005, when the Irish defeated Seton Hall, 54-33 at the Joyce Center (SHU's leading scorer that night was Heta Korpivaara with seven points) ... Notre Dame allowed only 41 points, its best defensive effort since March 1, 2005 (a 41-35 win at Seton Hall) ... CMU's 19 first-half points matched last year's season-low by a Notre Dame opponent, established by Prairie View A&M on Dec. 28, 2006 at the Joyce Center ... the Irish picked up their 15th consecutive win over a Mid-American Conference opponent, a streak that dates back to 1995 ... Notre Dame continued an impressive run of balanced production, as freshman forward Becca Bruszewski became the sixth different player (counting both exhibitions) to lead the team in scoring this season; what's more, sophomore guard Ashley Barlow became the fifth different Irish player to lead the squad in rebounding (only freshman forward Devereaux Peters has had multiple team-high rebounding nights vs. Hillsdale and Western Kentucky) ... Barlow's 11 rebounds were a career high, one more than her previous best that she'd set twice before (most recently vs. California on March 18, 2007 in the first round of the NCAA Tournament) ...
Barlow's double-double was the second of her career, following a 19-point, 10-rebound effort in an overtime win vs. Bowling Green on Nov. 13, 2006 at the Joyce Center ... senior guard Tulyah Gaines knocked down her first career three-pointer at Central Michigan ... in each of Notre Dame's three wins this season, the Irish have not trailed for a single second, and have been tied for a total of 22 seconds after the first basket has been scored (3-3 vs. WKU on Nov. 13).



#23/24 Notre Dame 88, Boston College 58 November 24, 2007 Joyce Center (Notre Dame, Ind.)

Boston College (58)

Player	min	fg-a	3fg-a	ft-a	reb	ast	pf	tp
Miles	12	2-4	1-1	0-0	1	2	1	5
Swords	34	3-7	0-0	5-6	9	1	4	11
Brown	29	3-9	0-3	2-2	4	1	4	8
Thoman	13	1-2	0-0	0-0	1	1	3	2
Picco	25	1-4	0-2	0-0	0	2	0	2
Jones	10	0-0	0-0	0-0	1	2	1	0
Pratt	4	0-1	0-1	0-0	1	0	0	0
Kentish	2	0-0	0-0	0-0	0	0	0	0
Rusin	19	2-4	0-0	1-2	3	0	1	5
Johnson	26	0-5	0-1	7-8	3	3	4	7
Whitehurst	2	0-0	0-0	0-0	1	0	1	0
Murphy	22	7-12	0-0	4-4	10	1	4	18
Wilson	2	0-0	0-0	0-0	0	0	0	0
Team					6			
Totals	200	19-48	1-8	19-22	40	13	23	58

Notre Dame (88)

Notice Daine (00)									
Player	min	fg-a	3fg-a	ft-a	reb	ast	pf	tp	
D'Amico	14	2-4	0-0	0-0	4	1	1	4	
Gaines	24	3-5	0-0	0-0	0	3	3	6	
Allen	29	5-12	0-2	5-6	1	8	1	15	
Barlow	24	4-9	1-3	4-4	7	3	2	13	
Schrader	28	7-12	0-0	2-6	8	1	1	16	
Tsipis	3	0-0	0-0	0-0	0	0	0	0	
Peters	18	2-4	0-0	0-0	2	3	3	4	
Mallory	14	4-10	2-6	3-4	1	0	1	13	
Lechlitner	22	1-6	0-2	0-0	3	1	0	2	
Bruszewski	11	4-5	0-0	2-5	5	0	3	10	
Williamson	13	2-6	0-0	1-2	5	0	3	5	
Team					1				
Totals	200	34-73	3-13	17-27	37	20	18	88	

Boston College 30 28 - 58 Notre Dame 46 42 - 88

FG Pct: Boston College 39.6, Notre Dame 46.6. 3-PT FG Pct: Boston College 12.5, Notre Dame 23.1. FT Pct: Boston College 86.4, Notre Dame 63.0. Turnovers: Boston College 33, Notre Dame 13. Blocked Shots: Boston College 2, Notre Dame 2. Steals: Boston College 5 (Brown 2), Notre Dame 21 (Allen 5). Attendance: 5,960.

NOTES: Notre Dame posts its largest win in the 16-game series with Boston College, topping an 80-51 victory on Jan. 6, 1996... the Irish improve to 11-5 all-time against the Eagles, including an 8-0 record at the Joyce Center ... Notre Dame has yet to trail in any of its four wins this season, three of which have come by 30+points (and ND had a 32-point lead midway through the second half of its 78-59 win over Western Kentucky on Nov. 13) ... the Irish now are 19-1 (.950) at home against current ACC members in the Muffet McGraw era (1987-present) ... Notre Dame had five double-figure scorers for the second consecutive game ... the Irish forced a season-high 33 turnovers, their best effort since Feb. 25, 2004, when they caused 37 turnovers in a 93-58 home win over #21/19 Miami (Fl.a.) ... Notre Dame had a season-high 21 steals, the most thefts for the Irish in a game since Dec. 13, 1997, when they had 22 steals in a 73-50 win over South Florida at the Joyce Center (school record is 29, set twice and most recently on Jan. 31, 1992 at Saint Louis) ... Notre Dame has not committed more than 15 turnovers in a game this season and has had a positive assist-to-turnover ratio in four of five games (only blemish was Nov. 13 vs. WKU) ... since Maryland made 12-of-20 three-pointers in Notre Dame's only loss on Nov. 16, the Irish have held their last two opponents (Central Michigan and Boston College) to a combined 2-of-21 (.995) from beyond the arc ... junior guard Lindsay Schrader became the first Irish player this season to lead the team in scoring more than once — Notre Dame had seen four different players lead it in scoring in its first four games ... senior guard Charel Allen moved into 19th place on the Irish all-time scoring list with 1,114 points, passing Danielle Green (1,106 from 1995-2000), who happened to be in attendance at the BC game ... Allen also recorded a career-high eight assists, two more than her previous best that she set twice (most recently at Villanova on Feb. 13, 2007) ... in addition, Allen tie



#22/23 Notre Dame 93, Canisius 47 November 27, 2007 Joyce Center (Notre Dame, Ind.)

Canisius (47)

Player	min	fg-a	3fg-a	ft-a	reb	ast	pf	tp
Williams	20	1-3	0-0	1-2	7	1	3	3
Buetow	31	4-7	0-0	2-2	3	1	3	10
Russell	30	1-9	1-4	4-4	3	1	3	7
Cavo	32	3-8	2-3	2-2	2	0	0	10
Lucas	29	1-6	1-4	0-1	1	1	2	3
Drysdale	23	2-4	1-2	1-3	4	2	4	6
Mullins	16	3-5	0-1	1-2	2	3	3	7
Radke	12	0-2	0-0	0-0	1	0	1	0
Milligan	7	0-0	0-0	1-3	1	1	1	1
Team					4			
Totals	200	15-44	5-14	12-19	28	10	20	47

Notre Dame (93)

Dui	,	-,						
Player	min	fg-a	3fg-a	ft-a	reb	ast	pf	tp
D'Amico	9	1-4	0-0	0-0	3	0	3	2
Gaines	19	2-2	0-0	0-2	2	2	4	4
Allen	21	7-10	1-1	2-2	5	3	0	17
Barlow	24	5-9	2-4	6-6	7	6	2	18
Schrader	24	5-10	0-1	0-2	6	4	0	10
Tsipis	5	0-0	0-0	2-2	2	1	0	2
Peters	27	5-10	0-0	2-3	6	2	3	12
Mallory	22	4-12	2-6	0-1	6	3	2	10
Lechlitner	19	3-6	1-3	0-0	0	2	2	7
Bruszewski	18	3-5	0-0	0-0	3	1	1	6
Williamson	12	2-4	0-0	1-3	3	1	2	5
Team					3			
Totals	200	37-72	6-15	13-21	46	25	19	93

Canisius 22 25 - 47 Notre Dame 49 44 - 93

FG Pct: Canisius 34.1, Notre Dame 51.4. 3-PT FG Pct: Canisius 35.7, Notre Dame 40.0. FT Pct: Canisius 63.2, Notre Dame 61.9. Turnovers: Canisius 29, Notre Dame 16. Blocked Shots: Canisius 2, Notre Dame 4 (Peters 3). Steals: Canisius 7 (Cavo, Lucas 2), Notre Dame 16 (Barlow 4). Attendance: 5,593.

NOTES: Notre Dame has won three consecutive games by at least 30 points for the first time since Jan. 20-30, 1999, when the Irish strung together four such victories against Seton Hall (87-47), St. John's (99-60), Syracuse (94-61) and Providence (97-59) ... Notre Dame also posted its third consecutive game with at least 88 points, the first time that's happened since the last three games of that aforementioned series from Jan. 23-30, 1999 ... the Irish had five double-figure scorers for the third consecutive game, the first time they've done that since at least the 1989-90 season (further research pending) ... for the third time in six games this season, all 11 Notre Dame players on the roster scored points (also vs. Miami-Ohio and Central Michigan) ... the Irish forced at least 25 turnovers for the third time this season (also Western Kentucky and Boston College) ... Notre Dame ergistered double-digit steals for the third consecutive game and fourth time this season — in the past three games, the Irish are averaging 15.7 steals per game ... Notre Dame knocked down a season-high six three-pointers on a season-best .400 three-point percentage ... the Irish shot better than 50 percent for the third time this season (also Miami-Ohio and Central Michigan) ... Notre Dame has limited its last three opponents to an average of 48.7 points per game and a .200 three-point percentage (7-of-35) ... the Irish now are 22-0 all-time at home (41-3 overall) against New York schools ... Notre Dame has won 16 of its last 17 games (11 in a row) vs. first-time opponents, including a perfect 9-0 record at home in that time (2000-01 to present) ... senior guard Charel Allen scored a season-high 17 points ... sophomore guard Ashley Barlow dished out a career-high six assists, topping her old mark of four dimes, set on four occasions (most recently vs. California in the first round of the NCAA Tournament on March 18, 2007) ... junior guard Lindsay Schrader tied her career high with four assists, the fifth time she's had that total (mos







2007-08 Notre Dame Women's Basketball Box Scores

#22/23 Notre Dame 77, Michigan 46 December 2, 2007 Joyce Center (Notre Dame, Ind.)

Michigan (46)

Player	min	fg-a	3fg-a	ft-a	reb	ast	pf	tp
Walker	31	0-6	0-2	5-6	5	0	0	5
Phillips	16	3-6	0-1	3-4	8	3	5	9
Clement	40	1-6	1-4	2-2	2	2	2	5
Minnfield	36	2-5	2-2	3-4	6	3	2	9
Cooper	39	4-10	2-7	1-2	8	0	2	11
Skrba	10	0-1	0-0	3-4	1	0	2	3
Benson	24	2-10	0-6	0-0	0	0	0	4
Queen	4	0-0	0-0	0-1	0	0	0	0
Team					0			
Totals	200	12-44	5-22	17-23	30	8	13	46

Notre Dame (77)

Player	min	′fg-a	3fg-a	ft-a	reb	ast	pf	tp
D'Amico	19	3-6	0-0	0-0	4	0	1	6
Gaines	21	6-7	1-1	2-2	3	4	2	15
Allen	28	8-11	1-1	2-2	7	5	1	19
Barlow	27	1-5	0-2	2-2	3	3	4	4
Schrader	25	5-11	0-0	1-2	3	1	0	11
Tsipis	4	1-1	1-1	0-0	0	0	1	3
Peters	15	5-6	0-0	0-0	4	1	4	10
Mallory	19	3-10	1-6	0-0	0	1	4	7
Lechlitner	21	0-2	0-1	0-0	3	4	1	0
Bruszewski	11	0-1	0-0	0-0	2	0	1	0
Williamson	10	1-2	0-0	0-0	1	0	2	2
Team					6			
Totals	200	33-62	4-12	7-8	36	19	21	77
		40 00						

Michigan

FG Pct: Michigan 27.3, Notre Dame 53.2. 3-PT FG Pct: Michigan 22.7, Notre Dame 33.3. FT Pct: Michigan 73.9, Notre Dame 87.5. Turnovers: Michigan 22, Notre Dame 11. Blocked Shots: Michigan 1, Notre Dame 1. Steals: Michigan 5 (Cooper 4), Notre Dame 13 (Gaines, Peters 3). Attendance: 10,825.

NOTES: Notre Dame posted its fourth consecutive 30-point win, matching its string from Jan. 20-30, 1999 ... the Irish have allowed more than 60 points in a game just once this season, and have held three of their last four opponents (and four of seven this year) to 50 points or less ... Notre Dame just missed having five double-digit scorers for the fourth consecutive game; however, the Irish have had at least three score in double figures in all seven contests and at least four do so on four occasions ... Notre Dame registered double-digit steals for the fourth consecutive game and fifth time this year ... the Irish have been shooting lights out in their last four games, topping 50 percent in three of those outings and posting a combined .516 (142-of-275) from the floor ... the Irish also logged a positive assist-to-turnover ratio for the sixth time in seven games this year and raised their season A/TO ratio to 1.52 (129 assists, 85 turnovers) ... Notre Dame matches its longest series winning streak against Michigan (three) and has taken five of the past six Streak against Michigan (inree) and has taken live of the past six against the Wolverines, opening up a 9-6 series lead on UM... the 31-point margin just missed being the largest for the Irish in the series, topped only by an 88-54 victory on March 19, 2001 in the second round of the NCAA Tournament at the Joyce Center ... Notre Dame also picks up its eighth win in the past 12 games against the Big Ten Conference ... the Irish held Michigan to an opponent season-low 18 points in a half (previous low was 19 by Central Michigan in the first half on Nov. 20) ... in its six victories or that when you have a second trailed by more than three points at any time, with the early 5-2 deficit vs. Michigan (18:10, 1st half) representing the furthest the Irish have trailed in a win ... senior guards Charel Allen and Tulyah Gaines registered season-high point totals (19 for Allen, 15 for Gaines) ... Allen is shooting 15for-21 (.714) from the floor in the past two games ... Allen also moved into a tie for 18th place on the Irish career scoring list with 1,150 points, pulling even with former teammate Courtney LaVere (2002-06) ... Gaines is connecting at a .727 clip (16-of-22) from the field in her last four games, and knocked down her second career three-pointer vs. Michigan ... senior walk-onguard Amanda Tsipis canned her first career triple against the Wolverines and tied her career high with three points ... the Joyce Center crowd of 10 825 was the fourth-largest in program history, as well as the 10,825 was the fourth-largest in program history, as well as the fourth of 10,000+ fans in school annals.



#16/20 Notre Dame 86, Bowling Green 84 (OT) December 5, 2007

Anderson Arena (Bowling Green, Ohio)

Notre Dame (86)

Player	min	fg-a	3fg-a	ft-a	reb	ast	pf	tp
D'Amico	6	1-2	0-0	0-0	0	0	1	2
Gaines	20	1-4	0-0	1-2	2	6	4	3
Allen	38	6-13	1-2	4-4	7	2	3	17
Barlow	25	4-9	0-1	2-3	3	2	5	10
Schrader	40-	7-13	0-0	3-4	12	1	1	17
Peters	31	6-11	0-0	2-3	4	0	4	14
Mallory	23	3-7	2-5	4-4	3	0	1	12
Lechlitner	30	2-8	1-4	4-6	1	4	1	9
Bruszewski	6	0-0	0-0	0-0	1	0	1	0
Williamson	6	1-1	0-0	0-0	1	0	0	2
Team					3			
Totals	225	31-68	4-12	20-26	37	15	21	86

Rowling Green (84)

Bowling Green (84)								
Player	min	fg-a	3fg-a	ft-a	reb	ast	pf	tp
Murdaugh	29	5-10	0-0	4-4	5	1	4	14
Breske	43	3-9	0-0	4-4	7	2	1	10
Prochaska	24	6-7	5-5	1-1	6	2	5	18
Goldsberry	34	1-4	0-1	4-4	3	4	3	6
Achter	41	6-11	1-2	7-9	4	7	3	20
Pontius	12	2-4	2-3	3-4	1	1	0	9
Taylor	10	1-3	0-2	0-0	0	1	0	2
Albert	6	0-0	0-0	0-0	0	0	0	0
Uhl	4	0-1	0-1	0-0	2	0	1	0
Clapper	14	2-4	1-3	0-0	2	0	1	5
Bugher	8	0-2	0-1	0-0	1	0	0	0
Team					1			
Totals	225	26-55	9-18	23-26	32	18	18	84

Notre Dame 39 35 12 10 - 84 37 Bowling Green 37

FGPct: Notre Dame 45.6, Bowling Green 47.3.3-PTFGPct: Notre Dame 33.3, Bowling Green 50.0. FTPct: Notre Dame 76.9, Bowling Green 88.5. Turnovers: Notre Dame 11, Bowling Green 15. Blocked Shots: Notre Dame 6 (Peters 4), Bowling Green 2 (Breske 2). Steals: Notre Dame 10 (Peters 3), Bowling Green 4 (Achter 2). <u>Technical</u> Fouls: Allen (ND), bench (BG). <u>Attendance</u>: 2,228.

NOTES: Notre Dame and Bowling Green go to overtime for the second consecutive year, following last season's 85-81 Irish win at the Joyce Center (also the last ND win in OT) ... Notre Dame now has had at least one overtime game in each of the past five seasons (2003-04 to present) ... the Irish move back above the .500 mark in overtime games during their 31-year history, improving to 15-14 (.517) when playing bonus basketball; Notre Dame also is now 6-6 all-time in true road OT games and wins its first overtime game away from the Joyce Center since Feb. 25, 2006 (ironically also in the state of Ohio — 75-66 at Cincinnati) ... Bowling Green becomes the seventh Notre Dame opponent to play multiple overtime games against the Irish and just the second that Notre Dame has defeated in OT more than once ... senior guard Charel Allen's jumper with 00.8 seconds left was the first game-winning last-second shot for Notre Dame since Jan. 10, 2006, when Megan Duffy converted an off-handed layup at the horn in overtime to defeat Marquette, 67-65 at the Joyce Center ... Notre Dame now is 4-0 all-time against Bowling Green and has scored at least 85 points in each game against the Falcons ... the Irish also snapped Bowling Green's 13-game home non-conference winning streak, which dated back to the 2003-04 season ... the Irish pick up their 16th consecutive win against a current Mid-American Conference school, dating back to March 10, 1995 when Notre Dame dropped an 87-64 decision at Northern Illinois in the semifinals of the Midwestern Collegiate Conference Tournament ... Notre
Dame handed head coach Muffet McGraw a nice birthday present, improving to 4-1 on Dec. 5 since McGraw arrived in South Bend 21 seasons ago ... the Irish had five double-figure scorers for the fourth time in the past five games ... Allen moved into sole possession of 18th place on the Notre Dame career scoring list with 1,167 points, breaking a tie with former teammate Courtney LaVere (1,150 from 2002-06) ... junior guard Lindsay Schrader notched her third career double-double and first since Dec. 17, 2005, when she had 10 points and 10 rebounds against Arkansas State in the opening round of the Duel in the Desert at Las Vegas ... freshman forward Devereaux Peters tossed in a season-high 14 points, cracking double figures for the third consecutive game, and she blocked four shots (her fourth game this year with three or more rejections) ... freshman guard Brittany Mallory had 10 of her 12 points in the first half and scored in double figures for the third time in four games ... senior guard Tulyah Gaines dished out a season-high six assists without a single turnover despite dodaing foul trouble much of the night.



#16/20 Notre Dame 61, Purdue 48 December 8, 2007 Mackey Arena (West Lafayette, Ind.)

Notre Dame (61)

Player	min	fg-a	3fg-a	ft-a	reb	ast	pf	tp
D'Amico	13	1-2	0-0	0-0	1	0	0	2
Gaines	28	3-7	0-0	0-1	1	1	1	6
Allen	32	5-13	0-3	0-0	8	6	2	10
Barlow	34	6-11	3-6	7-7	3	2	2	22
Schrader	29	3-8	0-0	2-2	10	1	0	8
Tsipis	1	0-0	0-0	0-0	0	0	0	0
Peters	15	2-5	0-0	1-1	6	0	3	5
Mallory	11	0-3	0-3	0-0	1	4	0	0
Lechlitner	17	2-4	0-0	0-0	0	1	1	4
Bruszewski	16	2-2	0-0	0-0	2	0	2	4
Williamson	4	0-0	0-0	0-2	0	0	0	0
Team					4			
Totals	200	24-55	3-12	10-13	36	15	11	61

Purdue (48)

Player	min	fg-a	3fg-a	ft-a	reb	ast	pf	tp
Bogdanova	30	3-8	1-4	3-4	3	2	1	10
Freeman	40	1-9	1-3	2-4	11	1	2	5
France	33	5-9	1-2	0-0	2	1	2	11
Campbell	36	5-13	0-0	3-3	7	3	2	13
Malone	39	2-10	1-4	0-0	3	4	3	5
Mioton	4	0-2	0-0	0-0	1	0	2	0
Clark	1	0-0	0-0	0-0	0	0	0	0
Dildine	3	0-1	0-0	0-0	1	0	0	0
Woods	14	2-7	0-1	0-0	4	1	0	4
Team					7			
Totals	200	18-59	4-14	8-11	39	12	12	48

Notre Dame 20 41 Purdue 25 23 48

FGPct: Notre Dame 43.6, Purdue 30.5. 3-PT FGPct: Notre Dame 25.0, Purdue 28.6. FT Pct: Notre Dame 76.9, Purdue 72.7. Turnovers: Notre Dame 18, Purdue 22. Blocked Shots: Notre Dame 1, Purdue 7 (Campbell 6). Steals: Notre Dame 16 (Barlow 5), Purdue 12 (Campbell, Freeman, Malone 3). Attendance: 9,533

NOTES: Notre Dame picks up its first win in 10 career visits to Purdue's Mackey Arena; Illinois' Assembly Hall and LSU's Pete Maravich Assembly Center are the only current arenas where the Irish have never won (minimum of two games played) ... the Irish stretch their winning streak to six games, matching their longest success runs in the past two seasons (six wins to open the 2005-06 season; six wins from Feb. 4-21, 2007) ... Notre Dame posts back-to-back series wins over Purdue for the second time in the 21-game rivalry, duplicating the feat it originally pulled off during the 2000-01 national championship season (regular season and NCAA title game wins) ... for the second consecutive meeting, the Irish held the Boilermakers to their lowest offensive output in the series, trumping last year's 67-58 win with this season's 61-48 conquest ... Notre Dame earns its ninth win in the past 13 games against Big Ten Conference schools and sweeps a pair from that league this season (also defeated Michigan, 77-46 on Dec. 2 at the Joyce Center) ... the Irish now have held seven of their nine opponents to fewer than 60 points (five to 50 or less) ... Notre Dame now has won nine of its last 12 games against in-state opponents ... for the second time all season (first since WKU on Nov. 13), Notre Dame had a negative assist/turnover ratio with 15 assists and a season-high 18 turnovers ... the Irish trailed at halftime for only the second time this year (also 38-32 at #3 Maryland on Nov. 16) ... Notre Dame was held to a season-low 20 points in the first half ... the Irish registered double-digit steals for the sixth consecutive game and seventh time this year ... Notre Dame played the 900th game in program history, improving to 621-279 (.690) in less than 31 seasons ... sophomore guard Ashley Barlow scored a career-high 22 points, one more than her previous best that she set on two occasions (most recently at DePaul on Feb. 26, 2007) ... Barlow's 22 points also were the most by an Irish player this season ... in addition, Barlow's five steals were one shy of her career high, set against Western Michigan on Nov. one shy offine cateer high; set against wester miningarior moving the second consecutive double-digit rebounding night after a 12-board effort three days earlier at Bowling Green ... freshman guard Brittany Mallory dished out a season-high four assists, one more than her previous best against Canisius on Nov. 27.





2007-08 Notre Dame Women's Basketball Box Scores

10

Notre Dame

#17/17 Notre Dame 94, Valparaiso 56 December 12, 2007 Joyce Center (Notre Dame, Ind.)

Valparaise	o (56)							
Player	min	fg-a	3fg-a	ft-a	reb	ast	pf	tp
Litka	27	6-9	3-5	2-2	5	0	2	17
Ott	25	2-3	1-2	1-1	0	0	3	6
Emig	19	2-4	0-0	0-0	0	0	2	4
Kulaga	26	3-9	0-1	3-4	3	7	0	9
Hochstetler, L	a. 15	1-3	0-0	1-1	1	0	4	3
Helenius	5	1-2	0-0	0-0	0	0	0	2
Ray	18	1-4	1-1	4-6	0	1	3	7
Hochstetler, L	e. 14	0-0	0-0	0-0	0	0	0	0
Thomas	5	0-1	0-0	0-0	0	0	0	0
Peller	13	1-2	0-0	2-2	2	1	0	4
Farris	20	1-4	0-0	0-0	2	1	3	2
Varner	13	1-4	0-1	0-0	4	1	3	2
Team					5			
Totals	200	19-45	5-10	13-16	22	11	20	56

Notre Dame (94)									
Player	min	fg-a	3fg-a	ft-a	reb	ast	pf	tp	
D'Amico	14	3-4	0-0	1-2	5	0	0	7	
Gaines	20	3-7	0-0	2-2	3	6	1	8	
Allen	23	7-11	0-0	0-0	4	4	0	14	
Barlow	22	8-12	3-4	0-0	5	1	1	19	
Schrader	19	2-7	0-0	3-4	4	2	1	7	
Tsipis	7	0-2	0-1	2-2	1	0	0	2	
Peters	22	4-5	0-0	2-2	3	1	3	10	
Mallory	24	2-6	0-3	6-6	3	1	2	10	
Lechlitner	26	2-5	0-0	2-2	1	7	2	6	
Bruszewski	13	2-2	0-0	1-2	2	0	4	5	
Williamson	10	2-3	0-0	2-2	2	0	1	6	
Team					3				
Totals	200	35-64	3-8	21-24	36	22	15	94	
Valparaiso	:	22 34	- :	56					

FGPct: Valparaiso 42.2, Notre Dame 54.7. 3-PTFGPct: Valparaiso 50.0, Notre Dame 37.5. FTPct: Valparaiso 81.3, Notre Dame 87.5. Turnovers: Valparaiso 27, Notre Dame 13. Blocked Shots: Valparaiso 0, Notre Dame 7 (Peters 3). Steals: Valparaiso 9 (Peller 2), Notre Dame 11 (Mallory 4). Attendance: 5,791.

NOTES: The Irish are off to a 9-1 start (or better) for the third time in four seasons and the fifth time in school history; the only time Notre Dame began a season better than the current one was 2000-01, when the Irish opened with 23 consecutive victories ... Notre Dame posts its sixth 30-point win of the season (all at home) and tops the 90-point mark for the fourth time this year ... Notre Dame's current seven-game winning streak is its longest since a 10-game success string from Jan. 16-Feb. 15, 2005... it is six home wins this year, Notre Dame has not trailed by more than three points at any juncture (5-2 vs. Michigan with 18:10 left in the first half on Dec. 2)... besides improving to 21-0 all-time against Valparaiso, the Irish scored the most points against the Crusaders in series history (previous: 93-60 on Dec. 19, 1987 at the Joyce Center) and posted their largest margin of victory over Valparaiso since Dec. 17, 1995 (90-44, also at home) ... Notre Dame moves to 101-14 (.878) all-time against the current Horizon League alignment, including a 51-5 (.911) record at the Joyce Center ... the Irish have won five in a row against in-state opponents since a 54-51 home loss to Indiana on Dec. 3, 2006 ... Notre Dame had at least four double-digit scorers for the seventh time this year (7-0 record) ... the Irish saw all 11 players score for the fourth time this season ... Notre Dame shot at least 50 percent from the field for the fifth time in 10 games this year ... Valparaiso's 22 rebounds are the fewest by a Notre Dame opponent since Jan. 4, 2006, when St. John's had only 21 boards in a 66-63 upset win over the Irish in Queens, N.Y... coupling her second half at Purdue with the first half vs. Valparaiso, sophomore guard Ashley Barlow scored 34 points on 11-of-15 (.733) shooting with a .750 three-point percentage (6-of-8)...senior guard Charel Allen rallied from an 0-for-4 shooting start by making her final seven shots of the night ... freshman forward Devereaux Peters not only tallied her fifth double-figure

GAME

#17/17 Notre Dame 66, IUPUI 47 December 21, 2007 IUPUI Gymnasium (Indianapolis, Ind.)

Notre Dame (67)								
Player	min	fg-a	3fg-a	ft-a	reb	ast	pf	tp
D'Amico	12	1-1	0-0	0-0	1	0	1	2
Gaines	28	2-7	0-0	2-3	7	9	1	6
Allen	26	4-7	0-1	4-4	3	3	1	12
Barlow	30	2-5	0-2	0-0	6	3	3	4
Schrader	23	4-14	0-0	2-2	4	1	1	10
Tsipis	3	0-0	0-0	0-0	0	0	0	0
Peters	24	4-8	0-0	3-4	4	0	2	11
Mallory	20	4-9	0-1	1-1	3	0	1	9
Lechlitner	18	0-5	0-0	1-2	1	1	0	1
Bruszewski	7	0-1	0-0	3-4	1	0	1	3
Williamson	9	3-9	0-0	3-5	7	0	1	9
Team					5			
Totals	200	24-66	0-4	19-25	42	17	12	67

IUPUI (44)								
Player	min	fg-a	3fg-a	ft-a	reb	ast	pf	tp
Cann	39	7-15	0-0	1-5	14	5	4	15
Whitted	20	5-11	0-0	0-0	7	0	4	10
Cook	14	0-3	0-2	0-0	0	1	1	0
Conner	18	0-2	0-1	0-0	1	3	2	0
Cunningham	25	0-4	0-1	0-2	5	0	1	0
Bennett	3	1-2	0-1	0-0	1	0	0	2
Tate	26	2-5	0-1	0-0	3	0	1	4
Ransom	8	0-3	0-0	1-2	0	0	0	1
James	28	3-7	0-3	2-2	5	2	3	8
Stackhouse	19	2-5	0-1	0-0	1	0	3	4
Team					6			
Totals	200	20-57	0-10	4-11	43	11	19	44
Notre Dame		34 33 27 17		67 14				

FG Pct: Notre Dame 36.4, IUPUI 35.1. 3-PT FG Pct: Notre Dame 0.0, IUPUI 0.0. FT Pct: Notre Dame 76.0, IUPUI 36.4. Turnovers: Notre Dame 15, IUPUI 28. Blocked Shots: Notre Dame 6 (Peters 4), IUPUI 6 (Whitted 3). Steals: Notre Dame 16 (Allen 5), IUPUI 5 (Cunningham 3). Attendance: 703.

NOTES: Notre Dame is off to a 10-1 start for the third time in school history, matching its 11-game record in 2004-05 and one game back of its 11-0 debut in the 2000-01 national championship season ... the Irish reach the 10-win mark faster than any team in school history except the '04-05 club, which got its 10th victory two days earlier on Dec. 19 (the '00-01 squad also earned win #10 on Dec. 21) ... Notre Dame held an opponent to 50 points or fewer for the sixth time in 11 games this year ... the Irish limited IUPUI to an opponent-season-low 17 points in the second half, the fewest points by an Irish opponent in any half since Feb. 4, 2007, when West Virginia only managed 17 first-half points in a 77-67 ND win at the Joyce Center ... Notre Dame now has won 20 consecutive games coming off its final exam break, and wins its 12th consecutive contest going into the Christmas holiday ... for the fifth time this season (and second consecutive game), the Irish forced at least 25 opponent turnovers ... Notre Dame has registered double-digit steals in each game of its current win streak ... the Irish bench has outscored the opposition's reserves in every game this season, averaging nearly 33 points per night ... neither team made a three-point basket, the first time Notre Dame has played in such a game since Dec. 19, 1992 in a 55-48 Irish win at Loyola (Md.) ... senior guard Tulyah Gaines tide her career high with nine assists, matching the mark she set twice before (most recently at home against Syracuse on Jan. 20, 2007), ... senior guard Charel Allen tied her career high with five steals, a mark she's reached four times previously, including Nov. 24 vs. Boston College at the Joyce Center ... Allen also moved into 16th place on the Notre Dame career scoring list with 1,203 points, massing both Krissi Davis (1,194 points from 1987-91) and Heidi Bunek (1985-89) with her team-high 12 points at IUPUI; next up for Allen is Letitia Bowen, who scored 1,219 points from 1991-95 ... freshman forward Devereaux Peters scored i

12

#16/16 Notre Dame 82, Saint Francis (Pa.) 39 December 29, 2007 Joyce Center (Notre Dame, Ind.)

Saint Frai	ncis (F	Pa.) (39)					
Player	min	fg-a	3fg-a	ft-a	reb	ast	pf	tp
Bollinger	32	1-5	0-0	3-4	7	0	2	5
Killian	20	0-3	0-0	0-0	5	1	1	0
Scott	38	2-8	0-0	0-0	2	2	0	4
Leach	31	3-6	1-2	0-0	1	3	1	7
Hodges	37	5-14	2-5	6-6	1	2	1	18
Daly	9	0-3	0-3	0-0	0	0	2	0
Donahoe	5	0-0	0-0	0-0	1	0	0	0
Smith	2	0-0	0-0	0-0	1	0	1	0
Robinson	26	2-6	0-0	1-2	5	0	4	5
Team					1			
Totals	200	13-45	3-10	10-12	24	8	12	39

Notre Dan	ne (8	2)						
Player	min	′fg-a	3fg-a	ft-a	reb	ast	pf	tp
D'Amico	10	2-2	0-0	0-0	2	1	0	4
Gaines	23	3-6	0-1	0-0	1	5	0	6
Allen	22	4-8	0-0	0-0	5	2	0	8
Barlow	14	5-7	2-3	0-0	2	1	3	12
Schrader	22	4-8	0-0	0-0	3	5	1	8
Tsipis	7	1-2	0-0	0-0	2	0	0	2
Peters	25	5-7	0-0	0-2	8	4	1	10
Mallory	18	2-9	1-7	2-2	3	1	2	7
Lechlitner	27	3-9	0-1	0-0	3	4	3	6
Bruszewski	12	1-1	0-0	1-2	1	0	0	3
Williamson	20	6-9	0-0	4-6	8	0	2	16
Team					4			
Totals	200	36-68	3-12	7-12	42	23	12	82
Saint Francis Notre Dame		25 14 42 40	_	39 82				

FG Pct: Saint Francis (Pa.) 28.9, Notre Dame 52.9. 3-PT FG Pct: Saint Francis (Pa.) 30.0, Notre Dame 25.0. FT Pct: Saint Francis (Pa.) 83.3, Notre Dame 58.3. Turnovers: Saint Francis (Pa.) 24, Notre Dame 13. Blocked Shots: Saint Francis (Pa.) 2 (Killian 2), Notre Dame 6 (Williamson 3). Steals: Saint Francis (Pa.) 10 (Hodges 6), Notre Dame 8 (Allen, Schrader, Mallory 2). Attendance: 6.405.

NOTES: Notre Dame and Saint Francis were playing one another for the first time ever; the Irish are 17-1 (.944) against first-time opponents since the start of the 2000-01 season (10-0 at home), including an active 12-game winning streak against new foes ... Notre Dame finished the month of December with a perfect

6-0 record, its first unblemished mark for an entire month since November 2005 (5-0) ... seven of the 11 Irish wins this year have come by 30+ points; that ties for the second-most 30-point wins in a single season by Notre Dame, matching the total of the 1998-99 squad (the school record for 30-point wins is 10, set by the 2000-01 club) ... the Irish have held 10 of their 12 opponents to fewer than 60 points, including seven to 50 points or fewer . Saint Francis scored only 14 second-half points, the fewest allowed by the Irish in a single half since Jan. 2, 2005, when Seton Hall also scored 14 points in the first half of a 54-33 Irish win at the Joyce Center ... the Red Flash scored only 39 points on the day, the fewest allowed by Notre Dame since March 1, 2005, when the Irish took a 41-35 win at Seton Hall ... Notre Dame has not trailed by more than three points at any time during its seven home wins this season (5-2 vs. Michigan with 18:10 left in first half on Dec. 2) ... the Irish shot at least 50 percent from the field for the sixth time this year ... Notre Dame forced at least 20 opponent turnovers for the 10th time this year, with only (then) third-ranked Maryland and Bowling Green (15 apiece) avoiding the turnover bug against the Irish ... Notre Dame had at least three double-digit scorers for the 11th time in 12 games (lone exception came Dec. 8 at Purdue when the Irish had two in double figures) ... all 11 Irish players found the scoring column for the fifth time this season .. sophomore center Erica Williamson had a career-high 16 points one more than her total almost exactly one year earlier vs. Prairie View A&M (Dec. 28, 2006 at the Joyce Center) ... Williamson added a season-high three blocks and was one rebound shy of her season-best in that category (nine vs. Miami-Ohio on Nov. 9) ... freshman forward Devereaux Peters matched her season high with eight rebounds, a mark she set in each of the first two games of her career (vs. Miami-Ohio and Western Kentucky); Peters also dished out a season-high four assists, one more than her total vs. Boston College on Nov. 24 . . . junior guard Lindsay Schrader handed out a career-high five assists after logging four assists in a game on five prior occasions (most recently on Nov. 27 vs. Canisius) . . .

senior guard Tulyah Gaines recorded at least five assists for the third consecutive game and has a 4.0 assist/turnover ratio in that time (20 assists, five turnovers).



*1 Tulyah Gaines

Guard • 5-7 • Sr.-3V • North Las Vegas, Nev. (Cheyenne HS)

Honors/Awards

Team tri-captain

2007-08 Highlights

- ◆ Has started past 54 games for Irish (including all 12 this year) ... averaging 7.0 points and 4.25 assists per game with 2.55 assist/turnover ratio ... ranks sixth in BIG EAST in assists and fourth in assist/turnover ratio (tied-23rd in NCAA as of Dec. 17).
- Logged seven points and five assists in season opener vs. Miami (Ohio).
- Registered six points and five assists (no turnovers) in win over Western Kentucky.
- Scored six points and had two assists (no turnovers) at No. 3 Maryland.
- Tossed in 11 points (including first career three-pointer) and game-high three assists at Central Michigan.
- Credited with six points and three assists (no turnovers) vs. Boston College.
- Collected season-high 15 points (6-7 FG), four assists and three steals vs. Michigan.
- Had six assists (no turnovers) at Bowling Green; also made only basket 25 seconds into overtime, putting Irish in front and team never trailed again.
- Delivered eight points and six assists in victory over Valparaiso.
- Turned in one of best all-around efforts of season with six points, season-high seven rebounds and career-high-tying nine assists (two turnovers) at IUPUI.
- Chalked up six points and five assists (one turnover) in win over Saint Francis (Pa.).
- Averaging 6.7 assists per game with a 4.0 assist/turnover ratio in past three games.

Gaines In The Notre Dame Career Record Book

Appeared in 100th collegiate game on Dec. 12 vs. Valparaiso.



Career Highs

Points

Career......27 vs. Cincinnati (1/10/07)

Rebounds

Career......... 11 at Cincinnati (2/25/06)

Assist

Career....9, three times (MR: at IUPUI, 12/21/07)

Field Goals

Career.....8, three times (MR: vs. Cincinnati, 1/10/07)

Field Goal Attempts

Career.... 15 vs. Bowling Green (11/13/06)

Three-Point Field Goals

Career.... 1, twice (MR: vs. Michigan, 12/2/07)

Three-Point Field Goal Attempts

Career...... 3 at Maryland (11/16/07)

Free Throws

Career........... 11 vs. Cincinnati (1/10/07)

Free Throw Attempts

Career....12, twice (MR: vs. Cincinnati, 1/10/07)

Steals

Career..... 5 vs. IUPUI (12/16/06)

Blocked Shots

Career.....2 at DePaul (2/26/07)

Minutes Played

Career...... 40 at Tennessee (12/30/06)

Miscellaneous

Double-doubles	1/0
Double-figure scoring games	. 20/2
20-point games	3/0
Double-figure assist games	0/0
5-assist games	. 22/6
5-steal games	1/0
(noted in season/career format)	

Gaines' Career Statistics

Season	GP-GS	MinAvg.	FG-FGA	Pct.	3FG-3FGA	Pct.	FT-FTA	Pct.	Off	Def	Tot	Avg.	PF-DQ	Α	Т	В	S	Pts	Avg.
2004-05	29-0	398-13.7	21-63	.333	0-0	.000	27-42	.643	17	40	57	2.0	39-0	31	56	1	24	69	2.4
2005-06	29-20	618-21.3	42-108	.389	0-0	.000	59-88	.670	29	65	94	3.2	59-0	50	65	2	28	143	4.9
2006-07	32-32	972-30.4	103-237	.435	0-8	.000	101-124	.815	21	60	81	2.5	93-3	125	113	4	66	307	9.6
2007-08	12-12	286-23.8	36-75	.480	2-6	.333	10-19	.526	6	21	27	2.3	20-0	51	20	0	13	84	7.0
TOTALS	102-64	2274-22.3	202-483	.418	2-14	.143	197-273	.722	73	186	259	2.5	211-3	257	254	7	131	603	5.9

2007-08 Game-By-Gam	e Statis	tics — Tu	ılyah Gair	1es									
Date Opponent	Min	FG-FGA	3FG-FGA	FT-FTA	Off	Def	Tot	PF	Α	то	Blk	Stl	Pts
N9 Miami (Ohio)1^	20	3-8	0-0	1-4	0	2	2	1	5	2	0	0	7
N13 Western Kentucky ¹ ^	30	2-4	0-0	2-2	0	3	3	1	5	0	0	2	6
N16 @ #3 Maryland ¹ ^	27	3-10	0-3	0-1	1	1	2	1	2	0	0	1	6
N20 @ Central Michigan^	26	5-8	1-1	0-0	0	1	1	1	3	4	0	0	11
N24 Boston College^	24	3-5	0-0	0-0	0	0	0	3	3	0	0	2	6
N27 Canisius^	19	2-2	0-0	0-2	1	1	2	4	2	3	0	0	4
D2 Michigan^	21	6-7	1-1	2-2	0	3	3	2	4	1	0	3	15
D5 @ Bowling Green^	20	1-4	0-0	1-2	1	1	2	4	6	0	0	1	3
D8 @ Purdue^	28	3-7	0-0	0-1	0	1	1	1	1	5	0	1	6
D12 Valparaiso^	20	3-7	0-0	2-2	2	1	3	1	6	2	0	0	8
D21 @ IUPUI^	28	2-7	0-0	2-3	1	6	7	1	9	2	0	2	6
D29 Saint Francis (Pa.)^	23	3-6	0-1	0-0	0	1	1	0	5	1	0	1	6
.I2 @ Richmond													

Gaines in the BIG EAST Conference

Season	GP-GS	MinAvg.	FG-FGA	Pct.	3FG-3FGA	Pct.	FT-FTA	Pct.	Off	Def	Tot	Avg.	PF-DQ	Α	Т	В	s	Pts	Avg.
2004-05	16-0	221-13.8	11-33	.333	0-0	.000	11-19	.579	10	25	35	2.2	21-0	17	24	1	13	33	2.1
2005-06	16-14	380-23.8	23-61	.377	0-0	.000	34-50	.680	18	38	56	3.5	37-0	35	39	1	17	80	5.0
2006-07	16-16	487-30.4	48-118	.407	0-0	.000	55-65	.846	13	32	45	2.8	41-2	70	47	3	37	151	9.4
TOTALS	48-30	1088-22.7	82-212	.387	0-0	.000	100-134	.746	41	95	136	2.8	99-2	122	110	5	67	264	5.5

J2 @ Richmond

• = indicates BIG EAST Conference game // ^ = indicates game started

1 = Preseason WNIT (semifinalist)

*2 Charel Allen

Guard • 5-11 • Sr.-3V • Monessen, Pa. (Monessen HS)

Honors/Awards

- ◆ Team tri-captain
- Preseason WNIT All-Tournament Team
- State Farm Wade Trophy/Wooden Award/Naismith Trophy preseason watch lists
- Preseason All-America (The Sporting News second team; CSTV.com honorable mention)
- Preseason All-BIG EAST Conference

2007-08 Highlights

- Started all 12 games, averaging team-high 13.2 points and 1.92 steals per game, along with 5.3 rebounds per game (third on team) and 3.5 assists per game (second on team) ... ranks 24th in BIG EAST in scoring, tied-15th in steals and third in assist/turnover ratio (2.63; 17th in NCAA as of Dec. 17).
- Collected eight points, six rebounds and four assists in season opener vs. Miami (Ohio)
 ... first single-digit scoring game since Jan. 27, 2007 at Connecticut (8 pts).
- Returned to double figures with 16 points, six rebounds and four steals against Western Kentucky.
- Scored team-high 16 points and grabbed five rebounds at No. 3 Maryland.
- Had six points and seven rebounds at Central Michigan.
- Logged 15 points, career-high eight assists and career-high-tying five steals against Boston College.
- Efficient outing vs. Canisius with 17 points (7-10 FG, 1-1 3FG), five rebounds and three steals in only 21 minutes.
- Set the tone vs. Michigan with season-high 19 points (8-11 FG), team-high seven rebounds and game-best five assists (no turnovers).
- Scored team-high 17 points at Bowling Green, including seven of team's 12 points in overtime, capped by game-winning foul line jumper with 00.8 seconds left.
- Collected 10 points, eight rebounds and game-high six assists (one turnover) in program's first-ever victory at Purdue.
- Picked up 14 points (7-11 FG) and four assists against Valparaiso, making her final seven shots from the floor after starting the night 0-for-4.
- Tallied team-high 12 points and career-high-tying five steals in win at IUPUI.
- Had seven-game double-digit scoring streak snapped with eight points in blowout victory over Saint Francis (Pa.).

Allen In The Notre Dame Career Record Book

- 16th in scoring (1,211 points; next up is Letitia Bowen (1,219 from '91-95)).
- 8th in free throw percentage (.795; next up is Karen Robinson (.797 from '87-91)).
- Tied-9th in field goals attempted (1,109; tied with Sheila McMillen (1,109 from '95-99)).
- Grabbed 500th rebound vs. Michigan (Dec. 2), becoming 18th player in school history with 1,000 career points and 500 career rebounds.



Career Highs

Points

Career......31 vs. St. John's (1/16/07)

Rebounds

Career......13 vs. DePaul (2/11/07)

Assists

Career.... 8 vs. Boston College (11/24/07)

Field Goals

Career......14 vs. St. John's (1/16/07)

Field Goal Attempts

Career.....20, five times (MR: at Villanova, 2/13/07)

Three-Point Field Goals

Career....4 vs. North Carolina (3/20/07)

Three-Point Field Goal Attempts

Career.... 7, three times (MR: vs. Rutgers, 2/24/07)

Free Throws

Career......9 vs. West Virginia (2/4/07)

Free Throw Attempts

Career.....10 vs. West Virginia (2/4/07)

Steals

Career.... 5, five times (MR: at IUPUI, 12/21/07)

Blocked Shots

Career......3 vs. South Florida (3/4/06)

Minutes Played

Career.... 40 vs. Bowling Green (11/13/06)

Miscellaneous

Double-doubles3/0	
Double-figure scoring games 61/9	
20-point games11*/0	
Double-figure rebound games 3/0	
5-assist games7/3	
5-steal games5/2	
(noted in season/career format)	
* - includes one 30-point game	

Allen's Career Statistics

Season	GP-GS	MinAvg.	FG-FGA	Pct.	3FG-3FGA	Pct.	FT-FTA	Pct.	Off	Def	Tot	Avg.	PF-DQ	Α	Т	В	S	Pts	Avg.
2004-05	33-0	794-24.1	87-199	.437	7-16	.438	72-85	.847	48	89	137	4.2	63-1	47	60	11	39	253	7.7
2005-06	30-1	737-24.6	104-285	.365	15-57	.263	32-53	.604	39	91	130	4.3	45-0	39	41	16	41	255	8.5
2006-07	32-32	1082-33.8	213-491	.434	26-85	.306	93-111	.838	63	134	197	6.2	67-1	69	77	18	63	545	17.0
2007-08	12-12	326-27.2	67-134	.500	4-19	.211	20-24	.833	17	47	64	5.3	14-0	42	16	5	23	158	13.2
TOTALS	107-45	2939-27.5	471-1109	.425	52-177	.294	217-273	.795	167	361	528	4.9	189-2	197	194	50	166	1211	11.3

2007-08 Game-By-Gam	e Statis	tics — Cl	harel Alle	n									
Date Opponent	Min	FG-FGA	3FG-FGA	FT-FTA	Off	Def	Tot	PF	Α	то	Blk	Stl	Pts
N9 Miami (Ohio) ¹ ^	20	4-10	0-0	0-1	3	3	6	3	4	2	0	1	8
N13 Western Kentucky ¹ ^	33	8-18	0-3	0-2	1	5	6	0	2	4	1	4	16
N16 @ #3 Maryland ¹ ^	26	7-15	1-5	1-1	2	3	5	1	1	0	0	0	16
N20 @ Central Michigan^	28	2-6	0-1	2-2	2	5	7	2	2	0	0	0	6
N24 Boston College^	29	5-12	0-2	5-6	0	1	1	1	8	2	0	5	15
N27 Canisius^	21	7-10	1-1	2-2	2	3	5	0	3	1	0	3	17
D2 Michigan^	28	8-11	1-1	2-2	2	5	7	1	5	0	0	1	19
D5 @ Bowling Green^	38	6-13	1-2	4-4	1	6	7	3	2	5	2	1	17
D8 @ Purdue^	32	5-13	0-3	0-0	1	7	8	2	6	1	0	0	10
D12 Valparaiso^	23	7-11	0-0	0-0	0	4	4	0	4	0	1	1	14
D21 @ IUPUI^	26	4-7	0-1	4-4	2	1	3	1	3	1	0	5	12
D29 Saint Francis (Pa.)^	22	4-8	0-0	0-0	1	4	5	0	2	0	1	2	8
12 @ Richmond													

Allen in the BIG EAST Conference

Season	GP-GS	MinAvg.	FG-FGA	Pct.	3FG-3FGA	Pct.	FT-FTA	Pct.	Off	Def	Tot	Avg.	PF-DQ	Α	Т	В	s	Pts	Avg.
2004-05	16-0	403-25.2	50-97	.515	4-7	.571	32-38	.842	26	51	77	4.8	24-0	22	31	2	18	136	8.5
2005-06	16-1	412-25.8	66-179	.369	10-36	.278	10-22	.455	24	42	66	4.1	21-0	19	21	11	25	152	9.5
2006-07	16-16	538-33.6	120-270	.444	12-37	.324	56-65	.862	41	71	112	7.0	33-1	39	36	11	28	308	19.3
TOTALS	48-17	1353-28.2	236-546	.432	26-80	.325	98-125	.784	91	164	255	5.3	78-1	80	88	24	71	596	12.4

J2 @ Richmond

• = indicates BIG EAST Conference game // ^ = indicates game started

1 = Preseason WNIT (semifinalist)

*11 Amanda Tsipis

Guard • 5-9 • Sr.-3V • Perry, Ohio (Perry HS)

Honors/Awards

Team tri-captain

2007-08 Highlights

- Has appeared in 10 games, averaging career highs of 1.4 points and 0.7 rebounds per game.
- ◆ Played five minutes in season opener vs. Miami (Ohio), scoring career-high three points and grabbing a rebound.
- Did not score (0-1 3FG) in two minutes against Western Kentucky.
- ◆ Tallied two points (2-2 FT), one rebound, one assist and one steal in season-high six minutes at Central Michigan.
- Played three minutes vs. Boston College.
- Knocked down pair of free throws vs. Canisius, while also tying career high with two rebounds and dishing out one assist in five minutes.
- Matched career high with three points vs. Michigan, connecting on first career triple.
- Appeared in final minute of win at Purdue.
- Scored two points (2-2 FT) and snared a rebound in a career-high-tying seven minutes against Valparaiso.
- Played three minutes in victory at IUPUI.
- Notched two points in career-high-tying seven minutes against Saint Francis (Pa.).



Career Highs

Points

Career.... 3, twice (MR: vs. Michigan, 12/2/07)

Rebounds

Career....2, three times (MR: vs. St. Francis, 12/29/07)

Assists

Career....1, three times (MR: vs. Canisius, 11/27/07)

Field Goals

Career....1, six times (MR: vs. St. Francis, 12/29/07)

Field Goal Attempts

Career....2, three times (MR: vs. St. Francis, 12/29/07)

Three-Point Field Goals

Career......1 vs. Michigan (12/2/07)

Three-Point Field Goal Attempts

Career......2 vs. St. John's (1/16/07)

Free Throws

Career.....2, five times (MR: vs. Valparaiso, 12/12/07)

Free Throw Attempts

Career.....2, six times (MR: vs. Valparaiso, 12/12/07)

Steals

Career.....2 vs. W. Michigan (11/19/06)

Blocked Shots

Career.....None

Minutes Played

Career....7, three times (MR: vs. St. Francis, 12/29/07)

Miscellaneous

Double-doubles	0/0
Double-figure scoring games	0/0
20-point games	0/0
Double-figure assist games	0/0
5-assist games	0/0
5-steal games	0/0
(noted in season/career format)	

Tsipis' Career Statistics

Season	GP-GS	MinAvg.	FG-FGA	Pct.	3FG-3FGA	Pct.	FT-FTA	Pct.	Off	Def	Tot	Avg.	PF-DQ	Α	Т	В	s	Pts	Avg.
2004-05	12-0	32-2.7	2-5	.400	0-0	.000	2-2	1.000	1	0	1	0.1	1-0	1	2	0	0	6	0.5
2005-06	7-0	14-2.0	0-1	.000	0-1	.000	0-0	.000	0	0	0	0.0	1-0	0	0	0	0	0	0.0
2006-07	16-0	28-1.8	1-4	.250	0-3	.000	2-2	1.000	2	0	2	0.1	2-0	0	1	0	2	4	0.3
2007-08	10-0	43-4.3	3-8	.375	1-3	.333	7-8	.875	2	5	7	0.7	2-0	2	4	0	1	14	1.4
TOTALS	45-0	117-2.6	6-18	.333	1-7	.143	11-12	.917	5	5	10	0.2	6-0	3	7	0	3	24	0.5

2007-08 Game-By-Game Statistics — Amanda Tsipis													
Date Opponent	Min	FG-FGA	3FG-FGA	FT-FTA	Off	Def	Tot	PF	Α	то	Blk	Stl	Pts
N9 Miami (Ohio) ¹	5	1-1	0-0	1-2	1	0	1	1	0	0	0	0	3
N13 Western Kentucky ¹	2	0-1	0-1	0-0	0	0	0	0	0	1	0	0	0
N16 @ #3 Maryland ¹		Did not pla	у										
N20 @ Central Michigan	6	0-1	0-0	2-2	0	1	1	0	1	0	0	1	2
N24 Boston College	3	0-0	0-0	0-0	0	0	0	0	0	0	0	0	0
N27 Canisius	5	0-0	0-0	2-2	0	2	2	0	1	1	0	0	2
D2 Michigan	4	1-1	1-1	0-0	0	0	0	1	0	0	0	0	3
D5 @ Bowling Green		Did not pla	у										
D8 @ Purdue	1	0-0	0-0	0-0	0	0	0	0	0	0	0	0	0
D12 Valparaiso	7	0-2	0-1	2-2	0	1	1	0	0	2	0	0	2
D21 @ IUPUI	3	0-0	0-0	0-0	0	0	0	0	0	0	0	0	0
D29 Saint Francis (Pa.)	7	1-2	0-0	0-0	1	1	2	0	0	0	0	0	2
.12 @ Richmond													

Tsipis in th	<u>e BIG EAST</u>	Con	<u>ference</u>
--------------	-------------------	-----	----------------

Season	GP-GS	MinAvg.	FG-FGA	Pct.	3FG-3FGA	Pct.	FT-FTA	Pct.	Off	Def	Tot	Avg.	PF-DQ	Α	Т	В	s	Pts	Avg.
2004-05	4-0	11-2.8	1-3	.333	0-0	.000	0-0	.000	1	0	1	0.3	1-0	0	2	0	0	2	0.5
2005-06	3-0	4-1.3	0-0	.000	0-0	.000	0-0	.000	0	0	0	0.0	1-0	0	0	0	0	0	0.0
2006-07	10-0	11-1.1	0-3	.000	0-3	.000	2-2	1.000	0	0	0	0.0	1-0	0	1	0	0	2	0.2
TOTALS	17-0	26-1.5	1-6	.167	0-3	.000	2-2	1.000	1	0	1	0.3	3-0	0	3	0	0	4	0.2

J2 @ Richmond

• = indicates BIG EAST Conference game // ^ = indicates game started


1 = Preseason WNIT (semifinalist)

*14 Devereaux Peters

Forward • 6-2 • Fr.-HS • Chicago, III. (Fenwick HS)

2007-08 Highlights

- Has seen action in all 12 games as a reserve, averaging 8.5 points, 5.5 rebounds (second on team) and team-leading 2.5 blocks per game with .523 field goal percentage ... leads BIG EAST in blocked shots (tied-23rd in NCAA as of Dec. 17).
- Made college debut vs. Miami (Ohio), coming off the bench to register six points, eight rebounds and game-high five blocks in 15 minutes.
- Had four points, team-high eight rebounds and three steals against Western Kentucky.
- Turned in strong performance off the bench at No. 3 Maryland, collecting 12 points (first career double-figure scoring game), six rebounds and two blocks in 34 minutes.
- Navigated through early foul trouble at Central Michigan, collecting four points, seven rebounds and three blocks in 14 minutes.
- Registered four points, three assists and three steals against Boston College.
- Matched (then) season high with 12 points (5-10 FG) against Canisius, while also chipping in six rebounds and three blocks in team-high 27 minutes.
- Notched 10 points (5-6 FG), four rebounds and season-high-tying three steals in victory over Michigan.
- Established new season high with 14 points (6-11 FG), as well as three more steals and four blocks in 31 minutes of overtime win at Bowling Green.
- Had five points (including first-half three-point play) and six rebounds at Purdue.
- ◆ Tallied 10 points (4-5 FG), three blocks and two steals in win over Valparaiso.
- Collected 11 points and four blocks at IUPUI.
- Registered 10 points (5-7 FG), season-high-tying eight rebounds and season-best four assists in win over Saint Francis (Pa.).



Career Highs

Points

Career....14 at Bowling Green (12/5/07)

Rebounds

Career.... 8, three times (MR: vs. St. Francis, 12/29/07)

Assists

Career....4 vs. Saint Francis (12/29/07)

Field Goals

Career....6, twice (MR: at BG, 12/5/07)

Field Goal Attempts

Career...... 15 at Maryland (11/16/07)

Three-Point Field Goals

Career.....None

Three-Point Field Goal Attempts

Career.....None

Free Throws

Career.....3 at IUPUI (12/21/07)

Free Throw Attempts

Career.....4 at IUPUI (12/21/07)

Steals

Career....3, four times (MR: at BG, 12/5/07)

Blocked Shots

Career..... 5 vs. Miami (Ohio) (11/9/07)

Minutes Played

Career.......34 at Maryland (11/16/07)

Miscellaneous

Double-doubles	0/0
Double-figure scoring games	7/7
20-point games	0/0
Double-figure rebound games	0/0
5-block games	1/1
5-steal games	0/0
(noted in season/career format)	

Peters' Career Statistics

Season	GP-GS	MinAvg.	FG-FGA	Pct.	3FG-3FGA	Pct.	FT-FTA	Pct.	Off	Def	Tot	Avg.	PF-DQ	Α	Т	В	S	Pts	Avg.
2007-08	12-0	262-21.8	45-86	.523	0-0	.000	12-17	.706	33	33	66	5.5	32-0	15	22	30	18	102	8.5
TOTALS	12-0	262-21.8	45-86	.523	0-0	.000	12-17	.706	33	33	66	5.5	32-0	15	22	30	18	102	8.5

2007-08 Game-By-Game Statistics — Devereaux Peters FG-FGA 3FG-FGA FT-FTA PF Min Off Def Tot Α TO Blk Stl Pts **Date Opponent** N9 Miami (Ohio)¹ 2-3 0-0 2-2 N13 Western Kentucky¹ 2-8 0-0 0-0 N16 @ #3 Maryland1 6-15 0-0 0-0 N20 @ Central Michigan 2-4 0-0 0-0 N24 Boston College 2-4 0-0 0-0 N27 Canisius 5-10 0-0 2-3 0-0 0-0 D2 Michigan 5-6 6-11 0-0 2-3 D5 @ Bowling Green 2-5 0-0 1-1 D8 @ Purdue <u>4-5</u> 2-2 D12 Valparaiso 0-0 D21 @ IUPUI 4-8 0-0 3-4 5-7 0-0 0-2 D29 Saint Francis (Pa.) @ Richmond

Peters in the BIG EAST Conference

Season GP-GS Min.-Avg. FG-FGA Pct. 3FG-3FGA Pct. FT-FTA Pct. Off Def Tot Avg. PF-DQ A T B S Pts Avg. 2007-08 First season

^{• =} indicates BIG EAST Conference game // ^ = indicates game started

^{1 =} Preseason WNIT (semifinalist)

*20 Ashley Barlow

Guard • 5-9 • So.-1V • Indianapolis, Ind. (Pike HS)

Honors/Awards

◆ BIG EAST Conference Weekly Honor Roll (Dec. 17)

2007-08 Highlights

- Started all 12 games, averaging 12.8 points and 1.83 steals per game (both second on team), along with 4.5 rebounds per game, a .535 field goal percentage and team-high .417 three-point percentage ... ranks 27th in BIG EAST in scoring, second in free throw percentage (.914; also 14th in NCAA as of Dec. 17), ninth in three-point percentage and 14th in field goal percentage.
- ◆ Looked strong in season opener vs. Miami (Ohio), scoring 19 points (8-14 FG).
- ◆ Paced Irish with game-high 18 points (5-8 FG, 3-4 3FG) against Western Kentucky.
- Played just 12 minutes at No. 3 Maryland due to first-half foul trouble and being shaken up during collision under basket in second half.
- Bounced back well at Central Michigan, posting second career double-double with 12 points (5-9 FG) and career-high 11 rebounds in 18 minutes.
- Chalked up 13 points, seven rebounds and four steals in win over Boston College.
- ◆ Had well-balanced effort against Canisius with game highs of 18 points, seven rebounds, career-best six assists and four steals.
- Scored 10 points before fouling out late in regulation of OT win at Bowling Green.
- Erupted for career-high 22 points (6-11 FG, 3-6 3FG, 7-7 FT), including 19 in the second half of program's first-ever win at Purdue; sparked 17-5 second-half run with 11 points, including trio of three-pointers (two in 32-second span, second of which put Irish ahead to stay with 12:08 left).
- Collected game-high 19 points (8-12 FG, 3-4 3FG) in just 22 minutes vs. Valparaiso, scoring 15 points (6-8 FG, 3-4 3FG) in the first half.
- Hindered by foul trouble in homecoming game at IUPUI, but still managed four points, six rebounds and three assists in 30 minutes.
- Scored 12 points (5-7 FG, 2-3 3FG) in only 14 minutes against Saint Francis (Pa.).

Barlow In The Notre Dame Career Record Book

- 3rd in free throw percentage (.847; next up is Megan Duffy (.859 from '02-06))
- ◆ 5th in steals per game (1.93; tied with Michelle Marciniak (2.00 from '91-92))
- Needs 18 points to reach 500 career points.



Career Highs

Points

Career.....22 at Purdue (12/8/07)

Rebounds

Career....11 at Central Michigan (11/20/07)

Assists

Career.........6 vs. Canisius (11/27/07)

Field Goals

Career.... 8, twice (MR: vs. Valparaiso, 12/12/07)

Field Goal Attempts

Career......17 vs. Louisville (2/7/07)

Three-Point Field Goals

Career.... 3, six times (MR: vs. Valparaiso, 12/12/07)

Three-Point Field Goal Attempts

Career.....6 at Purdue (12/8/07)

Free Throws

Career.... 13 vs. Prairie View (12/28/06)

Free Throw Attempts

Career.... 13 vs. Prairie View (12/28/06)

Steals

Career.... 6 vs. Western Michigan (11/19/06)

Blocked Shots

Career.... 1, three times (MR: vs. Louisville, 2/7/07)

Minutes Played

Career......38 at Villanova (2/13/07)

Miscellaneous

Double-doubles	2/1
Double-figure scoring games	. 24/9
20-point games	3/1
Double-figure rebound games	3/1
5-assist games	1/1
5-steal games	4/1
(noted in season/career format)	

Barlow's Career Statistics

Season	GP-GS	MinAvg.	FG-FGA	Pct.	3FG-3FGA	Pct.	FT-FTA	Pct.	Off	Def	Tot	Avg.	PF-DQ	Α	Т	В	s	Pts	Avg.
2006-07	32-3	810-25.3	110-254	.433	19-58	.328	90-109	.826	79	94	173	5.4	80-3	61	70	3	63	329	10.3
2007-08	12-12	284-23.7	53-99	.535	15-36	.417	32-35	.914	19	35	54	4.5	33-1	25	12	0	22	153	12.8
TOTALS	44-15	1094-24.9	163-353	.462	34-94	.362	122-144	.847	98	129	227	5.2	113-4	86	82	3	85	482	11.0

2007-08 Game-By-Game Statistics — Ashley Barlow													
Date Opponent	Min	FG-FGA	3FG-FGA	FT-FTA	Off	Def	Tot	PF	Α	то	Blk	Stl	Pts
N9 Miami (Ohio)1^	29	8-14	1-5	2-2	1	3	4	1	2	1	0	2	19
N13 Western Kentucky ¹ ^	25	5-8	3-4	5-6	1	2	3	4	1	0	0	0	18
N16 @ #3 Maryland ¹ ^	12	0-1	0-1	2-2	0	0	0	3	0	0	0	1	2
N20 @ Central Michigan^	18	5-9	0-1	2-3	3	8	11	3	1	1	0	1	12
N24 Boston College^	24	4-9	1-3	4-4	4	3	7	2	3	1	0	4	13
N27 Canisius^	24	5-9	2-4	6-6	4	3	7	2	6	2	0	4	18
D2 Michigan^	27	1-5	0-2	2-2	0	3	3	4	3	1	0	1	4
D5 @ Bowling Green^	25	4-9	0-1	2-3	2	1	3	5	2	1	0	1	10
D8 @ Purdue^	34	6-11	3-6	7-7	0	3	3	2	2	1	0	5	22
D12 Valparaiso^	22	8-12	3-4	0-0	2	3	5	1	1	1	0	2	19
D21 @ IUPUI^	30	2-5	0-2	0-0	1	5	6	3	3	1	0	1	4
D29 Saint Francis (Pa.)^	14	5-7	2-3	0-0	1	1	2	3	1	2	0	0	12
IO @ Diahmand													

Barlow in the BIG EAST Conference

Season	GP-GS	MinAvg.	FG-FGA	Pct.	3FG-3FGA	Pct.	FT-FTA	Pct.	Off	Def	Tot	Avg.	PF-DQ	Α	Т	В	s	Pts	Avg.
2006-07	16-2	408-25.5	62-137	.453	13-34	.382	35-49	.714	34	44	78	4.9	44-2	29	36	1	26	172	10.8
TOTALS	16-2	408-25.5	62-137	.453	13-34	.382	35-49	.714	34	44	78	4.9	44-2	29	36	1	26	172	10.8

J2 @ Richmond

• = indicates BIG EAST Conference game // ^ = indicates game started

1 = Preseason WNIT (semifinalist)

*22 Brittany Mallory

Guard • 5-10 • Fr.-HS • Baltimore, Md. (McDonogh School)

2007-08 Highlights

- Played in all 12 games, averaging 7.3 points and 2.7 rebounds per game; also second on team with 12 three-point field goals and tied for second at 1.83 steals per game ... has been major defensive presence in past four games, averaging 3.0 steals per night.
- Made college debut in season opener vs. Miami (Ohio), picking up six points, seven rebounds and two steals in 28 minutes.
- Scored four points in 11 minutes against Western Kentucky.
- Had three steals in homecoming game at No. 3 Maryland.
- Tallied eight points at Central Michigan, including pair of three-pointers 36 seconds apart that sparked backbreaking 20-0 Irish run late in first half.
- Posted first career double-figure scoring game with season-high 13 points and three steals in 14 minutes against Boston College.
- Scored in double digits for second consecutive outing with 10 points, six rebounds and three assists in win over Canisius.
- Notched seven points against Michigan.
- Came off bench to toss in 12 points at Bowling Green, including 10 in less than five minutes during an 18-6 Irish run late in the first half.
- Tallied season-high four assists and three steals at Purdue.
- Scored 10 points (season-high 6-6 FT) and swiped season-best four steals in victory over Valparaiso.
- Collected nine points and three steals at IUPUI.
- Dropped in seven points with three rebounds and two steals vs. Saint Francis (Pa.).



Career Highs

Points

Career....13 vs. Boston College (11/24/07)

Rebounds

Career..... 7 vs. Miami (Ohio) (11/9/07)

Assists

Career.....4 at Purdue (12/8/07)

Field Goals

Career....4, three times (MR: at IUPUI, 12/21/07)

Field Goal Attempts

Career......12 vs. Canisius (11/27/07)

Three-Point Field Goals

Career....2, five times (MR: at BG, 12/5/07)

Three-Point Field Goal Attempts

Career....7, twice (MR: vs. St. Francis, 12/29/07)

Free Throws

Career.......6 vs. Valparaiso (12/12/07)

Free Throw Attempts

Career.......6 vs. Valparaiso (12/12/07)

Steals

Career......4 vs. Valparaiso (12/12/07)

Blocked Shots

Career.....None

Minutes Played

Career.... 28 vs. Miami (Ohio) (11/9/07)

Miscellaneous

Double-doubles	0/0
Double-figure scoring games	4/4
20-point games	0/0
Double-figure rebound games	0/0
5-assist games	0/0
5-steal games	0/0
(noted in season/career format)	

Mallory's Career Statistics

Season	GP-GS	MinAvg.	FG-FGA	Pct.	3FG-3FGA	Pct.	FT-FTA	Pct.	Off	Def	Tot	Avg.	PF-DQ	Α	Т	В	s	Pts	Avg.
2007-08	12-0	223-18.6	29-90	.322	12-54	.222	17-20	.850	13	19	32	2.7	24-0	13	10	0	22	87	7.3
TOTALS	12-0	223-18.6	29-90	.322	12-54	.222	17-20	.850	13	19	32	2.7	24-0	13	10	0	22	87	7.3

2007-08 Game-By-Game Statistics — Brittany Mallory FG-FGA 3FG-FGA FT-FTA Def PF **Date Opponent** Min Off Tot Α TO Blk StI Pts <u>2</u>-7 N9 Miami (Ohio)1 2-9 0-0 N13 Western Kentucky¹ 2-4 0-2 0-0 N16 @ #3 Maryland1 0-5 0-3 1-2 N20 @ Central Michigan 3-6 2-5 0-0 N24 Boston College 4-10 2-6 3-4 N27 Canisius 4-12 2-6 0-1 3-10 1-6 0-0 D2 Michigan D5 @ Bowling Green 3-7 2-5 4-4 0-3 0-3 0-0 D8 @ Purdue 2-6 0-3 D12 Valparaiso 6-6 D21 @ IUPUI 4-9 0-1 1-1 D29 Saint Francis (Pa.) 1-7 2-2 2-9

Mallory in the BIG EAST Conference

A T B GP-GS Min.-Avg. FG-FGA Pct. 3FG-3FGA Pct. FT-FTA Pct. Off Def Tot Avg. PF-DQ S Pts Avg. Season 2007-08 First season

[@] Richmond

^{• =} indicates BIG EAST Conference game // ^ = indicates game started

^{1 =} Preseason WNIT (semifinalist)

*23 Melissa Lechlitner

Guard • 5-7 • So.-1V • Mishawaka, Ind. (South Bend St. Joseph's HS)

Honors/Awards

Preseason All-America (CSTV.com - honorable mention)

2007-08 Highlights

- Played in all 12 games, averaging 6.1 points and 3.0 assists per game with 1.64 assist/ turnover ratio (latter mark ranks 15th in BIG EAST).
- Registered 10 points (4-7 FG, 2-3 3FG) and game-high six assists in season opener against Miami (Ohio).
- Chalked up 12 points (4-7 FG, 4-5 FT) and career-high-tying four steals in victory over Western Kentucky.
- Reached double figures for third time with 12 points (4-8 FG, 3-3 FT) and game-high three assists at Central Michigan.
- Collected seven points (3-6 FG) and two assists against Canisius.
- Had four assists with only one turnover in 21 minutes vs. Michigan.
- Played major role off bench in overtime win at Bowling Green, scoring nine points and dishing out four assists (one turnover) in season-high 30 minutes; also converted 3-of-4 free throws in extra period to help Irish earn victory.
- Had four points and two steals in program's first-ever win at Purdue.
- Delivered season-high seven assists (one turnover) along with six points in win over Valparaiso.
- Picked up six points, four assists and three rebounds vs. Saint Francis (Pa.).



Career Highs

Points

Career......18 vs. Syracuse (1/20/07)

Rebounds

Career......6 vs. Syracuse (1/20/07)

Assists

Career..........9 vs. St. John's (1/16/07)

Field Goals

Career......7 vs. Syracuse (1/20/07)

Field Goal Attempts

Career.....14 at South Florida (1/13/07)

Three-Point Field Goals

Career....3, twice (MR: vs. Syracuse, 1/20/07)

Three-Point Field Goal Attempts

Career......7 vs. St. John's (1/16/07)

Free Throws

Career......... 8 at Providence (2/17/07)

Free Throw Attempts

Career......... 9 at Providence (2/17/07)

Steals

Career....4, twice (MR: vs. WKU, 11/13/07)

Blocked Shots

Career.....1 at Villanova (2/13/07)

Minutes Played

Career.....36 at South Florida (1/13/07)

Miscellaneous

Double-doubles	0/0
Double-figure scoring games	11/3
20-point games	0/0
Double-figure assist games	0/0
5-assist games	7/2
5-steal games	0/0
(noted in season/career format)	

Lechlitner's Career Statistics

Season	GP-GS	MinAvg.	FG-FGA	Pct.	3FG-3FGA	Pct.	FT-FTA	Pct.	Off	Def	Tot	Avg.	PF-DQ	Α	Т	В	s	Pts	Avg.
2006-07	31-0	744-24.0	68-198	.343	12-61	.197	47-62	.758	14	49	63	2.0	41-1	83	61	1	40	195	6.3
2007-08	12-0	273-22.8	27-72	.375	5-20	.250	14-18	.778	3	14	17	1.4	15-0	36	22	0	15	73	6.1
TOTALS	43-0	1017-23.7	95-270	.352	17-81	.210	61-80	.763	17	63	80	1.9	56-1	119	83	1	55	268	6.2

2007-08 Game-By-Gan	ıe Statis	tics — M	lelissa Le	chlitner									
Date Opponent	Min	FG-FGA	3FG-FGA	FT-FTA	Off	Def	Tot	PF	Α	то	Blk	Stl	Pts
N9 Miami (Ohio)1	24	4-7	2-3	0-0	0	1	1	0	6	2	0	0	10
N13 Western Kentucky ¹	26	4-7	0-2	4-5	0	1	1	1	2	3	0	4	12
N16 @ #3 Maryland ¹	20	2-5	0-0	0-0	0	0	0	2	1	1	0	0	4
N20 @ Central Michigan	23	4-8	1-4	3-3	0	3	3	2	3	3	0	1	12
N24 Boston College	22	1-6	0-2	0-0	3	0	3	0	1	2	0	2	2
N27 Canisius	19	3-6	1-3	0-0	0	0	0	2	2	3	0	1	7
D2 Michigan	21	0-2	0-1	0-0	0	3	3	1	4	1	0	2	0
D5 @ Bowling Green	30	2-8	1-4	4-6	0	1	1	1	4	1	0	1	9
D8 @ Purdue	17	2-4	0-0	0-0	0	0	0	1	1	0	0	2	4
D12 Valparaiso	26	2-5	0-0	2-2	0	1	1	2	7	1	0	0	6
D21 @ IUPUI	18	0-5	0-0	1-2	0	1	1	0	1	2	0	1	1
D29 Saint Francis (Pa.)	27	3-9	0-1	0-0	0	3	3	3	4	3	0	1	6
I2 @ Richmond													

Lechlitner in the BIG EAST Conference

Season	GP-GS	MinAvg.	FG-FGA	Pct.	3FG-3FGA	Pct.	FT-FTA	Pct.	Off	Def	Tot	Avg.	PF-DQ	Α	Т	В	s	Pts	Avg.
2006-07	15-0	389-25.9	46-114	.404	5-33	.152	22-30	.733	9	22	31	2.1	15-0	48	31	1	18	119	7.9
TOTALS	15-0	389-25.9	46-114	.404	5-33	.152	22-30	.733	9	22	31	2.1	15-0	48	31	1	18	119	7.9

J2 @ Richmond

• = indicates BIG EAST Conference game // ^ = indicates game started

1 = Preseason WNIT (semifinalist)

*24 Lindsay Schrader

Guard • 6-0 • Jr.-1V • Bartlett, Ill. (Bartlett HS)

2007-08 Highlights

- Returning from season-long layoff (torn ACL), has started all 12 games, averaging 11.3 points (third on team) and team-high 5.8 rebounds per night.
- Erupted in first meaningful game since March 19, 2006 (nearly 20 months), making her first six shots from the field and scoring game-high 20 points (10-12 FG) in only 17 minutes vs. Miami (Ohio) — her first career "point-a-minute" game.
- Scored eight points and grabbed six rebounds against Western Kentucky.
- Collected 10 points and team-high eight rebounds at No. 3 Maryland.
- Picked up 10 points and game-high three steals at Central Michigan.
- Registered team highs of 16 points (7-12 FG) and eight rebounds vs. Boston College.
- Tallied 10 points, six rebounds and career-high-tying four assists in win vs. Canisius.
- Notched 11 points and two steals against Michigan.
- Earned first double-double since Dec. 17, 2005 with team-high 17 points and game-high 12 rebounds at Bowling Green; also canned three consecutive baskets in 80-second span down stretch in regulation to seemingly clinch victory for Irish.
- Had eight points and team-high 10 rebounds in program's first-ever win at Purdue.
- Collected 10 points and career-high-tying three steals at IUPUI.
- Registered eight points and career-high five assists vs. Saint Francis (Pa.).



Career Highs

Points

Career.... 29 vs. Boston College (3/19/06)

Rebounds

Career...... 14 vs. Michigan (11/18/05)

Assists

Career....5 vs. Saint Francis (12/29/07)

Field Goals

Career.... 12 vs. Boston College (3/19/06)

Field Goal Attempts

Career.... 23 vs. Boston College (3/19/06)

Three-Point Field Goals

Career....1, five times (MR: vs. WKU, 11/13/07)

Three-Point Field Goal Attempts

Career...... 2 at Rutgers (1/24/06)

Free Throws

Career.... 6, twice (MR: vs. USF, 3/4/06)

Free Throw Attempts

Career...... 10 at Syracuse (1/31/06)

Steals

Career.... 3, four times (MR: at IUPUI, 12/21/07)

Blocked Shots

Career......3 vs. Connecticut (3/5/06)

Minutes Played

Career....40, twice (MR: at BG, 12/5/07)

Miscellaneous

Double-doubles	3/1
Double-figure scoring games	. 22/8
20-point games	4/1
Double-figure rebound games	5/2
5-assist games	1/1
5-steal games	0/0
(noted in season/career format)	

Schrader's Career Statistics

Season	GP-GS	MinAvg.	FG-FGA	Pct.	3FG-3FGA	Pct.	FT-FTA	Pct.	Off	Def	Tot	Avg.	PF-DQ	Α	Т	В	s	Pts	Avg.
2005-06	30-27	858-28.6	127-287	.443	4-7	.571	58-111	.523	36	126	162	5.4	55-1	52	57	11	33	316	10.5
2006-07			Did n	ot play	(injured)														
2007-08	12-12	307-25.6	59-127	.465	1-2	.500	16-31	.516	24	46	70	5.8	11-0	21	19	0	22	135	11.3
TOTALS	42-39	1165-27.7	186-414	.449	5-9	.556	74-142	.521	60	172	232	5.5	66-1	73	76	11	55	451	10.7

2007-08 Game-By-Gam	e Statis	tics — Li	ndsay Sc	hrader									
Date Opponent	Min	FG-FGA	3FG-FGA	FT-FTA	Off	Def	Tot	PF	Α	то	Blk	Stl	Pts
N9 Miami (Ohio) ¹ ^	17	10-12	0-0	0-0	1	0	1	3	3	1	0	1	20
N13 Western Kentucky ¹ ^	23	2-11	1-1	3-4	2	4	6	2	1	2	0	1	8
N16 @ #3 Maryland ¹ ^	33	5-13	0-0	0-3	3	5	8	1	0	0	0	1	10
N20 @ Central Michigan^	24	5-8	0-0	0-2	1	4	5	0	1	0	0	3	10
N24 Boston College^	28	7-12	0-0	2-6	2	6	8	1	1	4	0	2	16
N27 Canisius^	24	5-10	0-1	0-2	3	3	6	0	4	0	0	2	10
D2 Michigan^	25	5-11	0-0	1-2	0	3	3	0	1	1	0	2	11
D5 @ Bowling Green^	40-	7-13	0-0	3-4	4	8	12	1	1	1	0	2	17
D8 @ Purdue^	29	3-8	0-0	2-2	2	8	10	0	1	6	0	1	8
D12 Valparaiso^	19	2-7	0-0	3-4	2	2	4	1	2	1	0	2	7
D21 @ IUPUI^	23	4-14	0-0	2-2	2	2	4	1	1	1	0	3	10
D29 Saint Francis (Pa.)^	22	4-8	0-0	0-0	2	1	3	1	5	2	0	2	8
12 @ Pichmond													

Schrader in the BIG EAST Conference

Season	GP-GS	MinAvg.	FG-FGA	Pct.	3FG-3FGA	Pct.	FT-FTA	Pct.	Off	Def	Tot	Avg.	PF-DQ	Α	Т	В	s	Pts	Avg.
2005-06	16-13	442-27.6	63-151	.417	2-5	.400	34-60	.567	19	64	83	5.2	25-0	28	27	5	16	162	10.1
2006-07			Did n	ot play	(injured)														
TOTALS	16-13	442-27.6	63-151	.417	2-5	.400	34-60	.567	19	64	83	5.2	25-0	28	27	5	16	162	10.1

J2 @ Richmond

• = indicates BIG EAST Conference game // ^ = indicates game started

1 = Preseason WNIT (semifinalist)

*32 Becca Bruszewski

Forward • 6-1 • Fr.-HS • Valparaiso, Ind. (Wheeler HS)

2007-08 Highlights

- Has appeared in all 12 games, averaging 4.2 points and 2.3 rebounds per game with .583 field goal percentage (second on team).
- Made college debut in season opener vs. Miami (Ohio), scoring a late bucket and adding one assist.
- Did not score in two minutes against Western Kentucky.
- Provided solid effort off the bench at No. 3 Maryland with four points, seven rebounds and two assists in 11 minutes.
- Had best scoring day of young career at Central Michigan, dropping in game-high 13 points (6-9 FG) and grabbing four rebounds, all in second half.
- Reached double digits for second consecutive game with 10 points (4-5 FG) and five rebounds in 11 minutes vs. Boston College.
- Collected six points (3-5 FG) and season-high three steals against Canisius.
- Made both of her shots (four points) and snared two rebounds at Purdue.
- Scored five points (2-2 FG) and grabbed two rebounds in win over Valparaiso.
- Canned season-high 3-4 FT (three points) in victory at IUPUI.
- Scored three points in 12 minutes vs. Saint Francis (Pa.).



Career Highs

Points

Career....13 at Central Michigan (11/20/07)

Rebounds

Career.......... 7 at Maryland (11/16/07)

Assists

Career.......... 2 at Maryland (11/16/07)

Field Goals

Career.... 6 at Central Michigan (11/20/07)

Field Goal Attempts

Career....9 at Central Michigan (11/20/07)

Three-Point Field Goals

areer.....None

Three-Point Field Goal Attempts

Career.....None

Free Throws

Career.....3 at IUPUI (12/21/07)

Free Throw Attempts

Career.... 5 vs. Boston College (11/24/07)

Steals

Career.....3 vs. Canisius (11/27/07)

Blocked Shots

Career.... 1, twice (MR: at C. Michigan, 11/20/07)

Minutes Played

Career....20 at Central Michigan (11/20/07)

Miscellaneous

Double-doubles	. 0/0
Double-figure scoring games	. 2/2
20-point games	. 0/0
Double-figure rebound games	. 0/0
5-block games	. 0/0
5-steal games	. 0/0
(noted in season/career format)	

Bruszewski's Career Statistics

Season	GP-GS	MinAvg.	FG-FGA	Pct.	3FG-3FGA	Pct.	FT-FTA	Pct.	Off	Def	Tot	Avg.	PF-DQ	Α	Т	В	S	Pts	Avg.
2007-08	12-0	136-11.3	21-36	.583	0-0	.000	8-15	.533	16	12	28	2.3	18-0	5	8	2	6	50	4.2
TOTALS	12-0	136-11.3	21-36	.583	0-0	.000	8-15	.533	16	12	28	2.3	18-0	5	8	2	6	50	4.2

2007-08 Game-By-Game Statistics — Becca Bruszewski FG-FGA 3FG-FGA FT-FTA PF Min Off Def Tot TO Blk Stl **Date Opponent** Α Pts N9 Miami (Ohio)1 1-2 0-0 0-0 N13 Western Kentucky¹ 0-0 0-0 0-0 N16 @ #3 Maryland1 2-8 0-0 0-0 N20 @ Central Michigan 6-9 0-0 1-2 N24 Boston College 4-5 0-0 2-5 3-5 N27 Canisius 0-0 0-0 0-1 0-0 0-0 D2 Michigan 0-0 0-0 0-0 D5 @ Bowling Green 2-2 0-0 0-0 D8 @ Purdue 2-2 0-0 1-2 D12 Valparaiso D21 @ IUPUI 0-1 0-0 3-4 1-2 D29 Saint Francis (Pa.) 1-1 0-0

Bruszewski in the BIG EAST Conference

Season GP-GS Min.-Avg. FG-FGA Pct. 3FG-3FGA Pct. FT-FTA Pct. Off Def Tot Avg. PF-DQ A T B S Pts Avg. 2007-08 First season

J2 @ Richmond

^{• =} indicates BIG EAST Conference game // ^ = indicates game started

^{1 =} Preseason WNIT (semifinalist)

*33 Melissa D'Amico

Center • 6-5 • Sr.-3V • Manorville, N.Y. (William Floyd HS)

2007-08 Highlights

- Played in all 12 games (starting eight times), averaging 4.8 points and 2.6 rebounds per game with a team-best .649 field goal percentage.
- Made most of reserve role in season opener vs. Miami (Ohio), scoring 11 points (3-4 FG, 5-6 FT) while adding five rebounds and two blocks in 15 minutes.
- Efficient effort against Western Kentucky with eight points (4-5 FG) in nine minutes ... scored six points and grabbed two rebounds in final 4:31 of first half when other Irish posts in foul trouble.
- Nearly perfect shooting night at Central Michigan, scoring 10 points (3-3 FG, 4-5 FT) and adding four rebounds, two blocks and two steals in 16 minutes.
- Made first start of season vs. Boston College, scoring four points and grabbing four rebounds in 14 minutes.
- ◆ Had six points (3-6 FG) and four rebounds in season-high 19 minutes vs. Michigan.
- Got Irish rolling in win over Valparaiso, scoring six of her seven points in first 3:33 of contest.

D'Amico In The Notre Dame Career Record Book

- ◆ 10th in blocked shots (85; next up is Heidi Bunek (93 from '85-89)).
- ◆ Appeared in 100th career game on Dec. 29 vs. Saint Francis (Pa.).



Career Highs

Points

Career....20, twice (MR: vs. IUPUI, 12/16/06)

Rebounds

Career.......11 vs. St. John's (1/16/07)

Assist

Career.....3 vs. W. Michigan (11/19/06)

Field Goals

Career....10 vs. Arkansas St. (12/17/05)

Field Goal Attempts

Career.... 14 vs. Prairie View (12/28/06)

Three-Point Field Goals

Career.....None

Three-Point Field Goal Attempts

Career.....None

Free Throws

Career.... 6 vs. Central Michigan (11/10/06)

Free Throw Attempts

Career......10 vs. Utah (12/18/05)

Steals

Career....2, eight times (MR: at Purdue, 12/8/07)

Blocked Shots

Career.... 3, three times (MR: vs. IUPUI, 12/16/06)

Minutes Played

Career.....35 vs. Indiana (12/3/06)

Miscellaneous

Double-doubles	. 3/0
Double-figure scoring games	24/2
20-point games	. 2/0
Double-figure rebound games	. 4/0
5-block games	. 0/0
(noted in season/career format)	

D'Amico's Career Statistics

Season	GP-GS	MinAvg.	FG-FGA	Pct.	3FG-3FGA	Pct.	FT-FTA	Pct.	Off	Def	Tot	Avg.	PF-DQ	Α	Т	В	s	Pts	Avg.
2004-05	26-0	159-6.1	21-48	.438	0-0	.000	7-16	.438	15	22	37	1.4	34-0	4	14	12	3	49	1.9
2005-06	30-17	561-18.7	72-154	.468	0-0	.000	33-61	.541	38	72	110	3.7	61-0	14	49	35	12	177	5.9
2006-07	32-29	653-20.4	104-197	.528	0-0	.000	48-61	.787	49	99	148	4.6	66-0	17	39	30	16	256	8.0
2007-08	12-8	143-11.9	24-37	.649	0-0	.000	10-13	.769	13	18	31	2.6	10-0	4	11	8	7	58	4.8
TOTALS	100-54	1516-15.2	221-436	.507	0-0	.000	98-151	.649	115	211	326	3.3	171-0	39	113	85	38	540	5.4

2007-08 Game-By-Gam	e Statis	tics — M	elissa D' <i>l</i>	Amico									
Date Opponent	Min	FG-FGA	3FG-FGA	FT-FTA	Off	Def	Tot	PF	Α	то	Blk	Stl	Pts
N9 Miami (Ohio)1	15	3-4	0-0	5-6	1	4	5	2	1	1	2	1	11
N13 Western Kentucky ¹	9	4-5	0-0	0-0	2	0	2	1	0	1	0	0	8
N16 @ #3 Maryland ¹	6	0-0	0-0	0-0	0	0	0	0	0	0	0	0	0
N20 @ Central Michigan	16	3-3	0-0	4-5	1	3	4	0	1	0	2	2	10
N24 Boston College^	14	2-4	0-0	0-0	3	1	4	1	1	1	0	0	4
N27 Canisius^	9	1-4	0-0	0-0	0	3	3	3	0	2	0	1	2
D2 Michigan^	19	3-6	0-0	0-0	1	3	4	1	0	1	0	0	6
D5 @ Bowling Green^	6	1-2	0-0	0-0	0	0	0	1	0	0	0	0	2
D8 @ Purdue^	13	1-2	0-0	0-0	1	0	1	0	0	1	0	2	2
D12 Valparaiso^	14	3-4	0-0	1-2	3	2	5	0	0	2	2	0	7
D21 @ IUPUI^	12	1-1	0-0	0-0	0	1	1	1	0	1	1	1	2
D29 Saint Francis (Pa.)^	10	2-2	0-0	0-0	1	1	2	0	1	1	1	0	4
12 @ Pichmond													

D'Amico in the BIG EAST Conference

Season	GP-GS	MinAvg.	FG-FGA	Pct.	3FG-3FGA	Pct.	FT-FTA	Pct.	Off	Def	Tot	Avg.	PF-DQ	Α	Т	В	s	Pts	Avg.
2004-05	11-0	47-4.3	7-13	.538	0-0	.000	2-4	.500	2	8	10	0.9	11-0	2	5	3	0	16	1.5
2005-06	16-6	273-17.1	28-72	.389	0-0	.000	7-17	.412	13	32	45	2.8	24-0	10	24	17	6	63	3.9
2006-07	16-14	298-18.6	40-85	.471	0-0	.000	24-28	.857	21	49	70	4.4	30-0	4	20	14	5	104	6.5
TOTALS	43-20	618-14.4	75-170	.441	0-0	.000	33-49	.673	36	89	125	2.9	65-0	16	49	34	11	183	4.3

J2 @ Richmond

• = indicates BIG EAST Conference game // ^ = indicates game started

1 = Preseason WNIT (semifinalist)

*52 Erica Williamson

Center • 6-4 • So.-1V • Charlotte, N.C. (South Mecklenburg HS)

2007-08 Highlights

- ◆ Played in all 12 games (starting four her first career starts), averaging 5.3 points per game and 3.6 rebounds per game; also second on team with 11 blocked shots.
- Made debut in starting lineup for season opener vs. Miami (Ohio), registering six points and team-high nine rebounds in 18 minutes.
- Had two points and four rebounds against Western Kentucky.
- Notched four points and career-high-tying two assists at No. 3 Maryland.
- Collected six points (3-6 FG) and two blocks in nine minutes at Central Michigan.
- Came off bench for first time this season vs. Boston College, tallying five points and five rebounds in 13 minutes.
- Tallied five points and three rebounds against Canisius.
- Scored two points in 10 minutes vs. Michigan before leaving with back injury.
- Picked up six points (2-3 FG, 2-2 FT) and two rebounds in 10 minutes vs. Valparaiso.
- Posted nine points (all in second half) and seven rebounds in nine minutes at IUPUI.
- Registered career-high 16 points (6-9 FG), game-high eight rebounds and season-high three blocks in 20 minutes against Saint Francis (Pa.).

Williamson In The Notre Dame Career Record Book

8th in blocked shots per game (1.16; next up is Teresa Borton (1.18 from '01-05)).



Career Highs

Points

Career....16 vs. Saint Francis (12/29/07)

Rebounds

Career.....18 at South Florida (1/13/07)

Assists

Career....2, three times (MR: at Maryland, 11/16/07)

Field Goals

Career.....7 vs. Prairie View (12/28/06)

Field Goal Attempts

Career......11 at Pittsburgh (1/31/07)

Three-Point Field Goals

Career.....None

Three-Point Field Goal Attempts

Career.....None

Free Throws

Career...... 6 vs. DePaul (3/3/07)

Free Throw Attempts

Career......8 at Connecticut (1/27/07)

Steals

Career....2, three times (MR: vs. DePaul, 2/11/07)

Blocked Shots

Career.... 5 vs. Central Michigan (11/10/06)

Minutes Played

Career.....28 at South Florida (1/13/07)

Miscellaneous

Double-doubles1	/0
Double-figure scoring games 7,	/1
20-point games 0,	/0
Double-figure rebound games 2	/0
5-block games1	/0
(noted in season/career format)	

Williamson's Career Statistics

Season	GP-GS	MinAvg.	FG-FGA	Pct.	3FG-3FGA	Pct.	FT-FTA	Pct.	Off	Def	Tot	Avg.	PF-DQ	Α	T	В	s	Pts	Avg.
2006-07	31-0	516-16.6	64-137	.467	0-0	.000	61-95	.642	59	104	163	5.3	79-1	12	40	39	18	189	6.1
2007-08	12-4	142-11.8	26-51	.510	0-0	.000	11-20	.550	21	22	43	3.6	17-0	7	10	11	1	63	5.3
TOTALS	43-4	658-15.3	90-188	.479	0-0	.000	72-115	.626	80	126	206	4.8	96-1	19	50	50	19	252	5.9

2007-08 Game-By-Gam	2007-08 Game-By-Game Statistics — Erica Williamson														
Date Opponent	Min	FG-FGA	3FG-FGA	FT-FTA	Off	Def	Tot	PF	Α	то	Blk	Stl	Pts		
N9 Miami (Ohio) ¹ ^	18	3-6	0-0	0-0	5	4	9	0	2	0	1	0	6		
N13 Western Kentucky ¹ ^	17	1-2	0-0	0-0	1	3	4	4	1	2	1	0	2		
N16 @ #3 Maryland ¹ ^	14	2-3	0-0	0-0	1	0	1	1	2	1	0	0	4		
N20 @ Central Michigan^	9	3-6	0-0	0-0	1	1	2	1	1	2	2	1	6		
N24 Boston College	13	2-6	0-0	1-2	3	2	5	3	0	0	1	0	5		
N27 Canisius	12	2-4	0-0	1-3	1	2	3	2	1	0	1	0	5		
D2 Michigan	10	1-2	0-0	0-0	0	1	1	2	0	0	0	0	2		
D5 @ Bowling Green	6	1-1	0-0	0-0	0	1	1	0	0	1	0	0	2		
D8 @ Purdue	4	0-0	0-0	0-2	0	0	0	0	0	1	0	0	0		
D12 Valparaiso	10	2-3	0-0	2-2	0	2	2	1	0	0	1	0	6		
D21 @ IUPUI	9	3-9	0-0	3-5	4	3	7	1	0	2	1	0	9		
D29 Saint Francis (Pa.)	20	6-9	0-0	4-6	5	3	8	2	0	1	3	0	16		
12 @ Pichmond															

Williamson in the BIG EAST Conference

Season	GP-GS	MinAvg.	FG-FGA	Pct.	3FG-3FGA	Pct.	FT-FTA	Pct.	Off	Def	Tot	Avg.	PF-DQ	Α	т	В	s	Pts	Avg.
2006-07	16-0	277-17.3	30-71	.423	0-0	.000	33-48	.688	30	59	89	5.6	40-1	8	18	18	10	93	5.8
TOTALS	16-0	277-17.3	30-71	.423	0-0	.000	33-48	.688	30	59	89	5.6	40-1	8	18	18	10	93	5.8

J2 @ Richmond

• = indicates BIG EAST Conference game // ^ = indicates game started

1 = Preseason WNIT (semifinalist)