

Nomen's Basketball 2007-08

2001 NOM Champions • 1997 NOM Final Four

6 NOM Sweet 16 Berths • 14 NOM Tourney Appearances

2007-08 ND Women's Basketball: Game 18

#17/15 Notre Dame Fighting Irish (14-3 / 2-1 BIG EAST) vs. Georgetown Hoyas (10-6 / 0-3 BIG EAST)

 ◆DATE:
 January 19, 2008
 ◆RADIO:
 ESPN Radio 1490 AM

 ◆TIME:
 2:00 p.m. ET
 Sean Stires, p-b-p

 ◆AT:
 Washington, D.C.
 ◆TV:
 BIG EAST TV (live)

 McDonough Arena (2,400)
 Beth Mowins, p-b-p

 ♦SERIES:
 ND leads 21-2
 Charlene Curtis, color

 ♦1ST MTG:
 1/6/83 (ND 78-68)
 ♦LIVE STATS:
 UND.com

 ♦LAST MTG:
 2/21/07 (ND 73-48)
 ♦TICKETS:
 (202) 687-4692



Storylines

- Notre Dame plays on the road for the third time in four games to open BIG EAST play.
- The Irish will be making their lone appearance on the BIG EAST-Regional Sports Networks Game of the Week telecast this weekend. A complete rundown of the outlets carrying the game may be found on page 9 of these notes.

n the midst of one of the strongest BIG EAST Conference lineups in recent years, No. 17/15 Notre Dame reaches the quarter pole in its league schedule Saturday when it pays a visit to Georgetown for a 2 p.m. (ET) game at McDonough Arena. The game will be broadcast as part of the BIG EAST-Regional Sports Networks Game of the Week package, with WHME-TV (Channel 46) in South Bend airing the game on a same-day delayed basis at 7 p.m. (ET).

The Irish (14-3, 2-1 BIG EAST) got back in the win column Wednesday night with a hard-fought 69-58 victory over Villanova at the Joyce Center. Notre Dame rebounded well from a poor shooting night at West Virginia, connecting on 54.3 percent of its shots and forcing Villanova into 24 turnovers, its highest total in six years.

Sophomore guard **Ashley Barlow** led four Irish players in double figures with 16 points. Freshman forward **Devereaux Peters** added a season-high 15 points and seven steals, the most for a Notre Dame player in three years.

Rankings

No Name

11

14

23

 Notre Dame is ranked 17th in this week's Associated Press poll and 15th in the latest ESPN/USA Today poll.

Notre Dame's Probable Starting Lineup (c = captain)

6-4 So.

5-11 Sr.

5-9 So.

5-10 Fr.

6-5 Sr.

Sr.

<u>Fr.</u>

Fr.

G 5-7

G 6-0

G 5-9 Sr.

F 6-2

G 5-7 So.

F 6-1

Pos Ht Yr PPG RPG Other Notes

2.1

1.1 bpg

0.3 apg

0.5 spg

5.9

6.5

14.3

12.1

10.3

1.3

8.6

6.5

5.5

4.2

Georgetown is not ranked.

Erica Williamson

Charel Allen (C)

Ashley Barlow

Tulyah Gaines (C)

Lindsay Schrader

Amanda Tsipis (C)

Devereaux Peters

Melissa Lechlitner

Becca Bruszewski

Melissa D'Amico

Brittany Mallory

Off the Bench For the Irish

Web Sites

- ◆ Notre Dame: http://www.UND.com
 ◆ Georgetown: http://www.guhoyas.com
 ◆ BIG EAST: http://www.bigeast.org
- **Setting The Standard**

Under the guidance of 21st-year head coach **Muffet McGraw**, Notre Dame has evolved into one of the country's leading women's basketball powers. The Irish have appeared in 14 NCAA Tournaments (including a current streak of 12 in a row) and advanced to the NCAA Sweet 16 six times in the past 11 years. Notre Dame also has reached the NCAA Women's Final Four twice, winning college basketball's ultimate prize with the 2001 national championship.

In its history, Notre Dame has developed nine All-Americans, nine WNBA players (including six draft picks in the past seven years) and four USA Basketball veterans (nine medals won). Now in their 31st season in 2007-08, the Irish own an all-time record of **627-281** (.691).

Notre Dame Head Coach Muffet McGraw

Saint Joseph's (Pa.) '77

- ♦ 21st season at Notre Dame
 - 463-182 (.718) at Notre Dame.551-223 (.712) in 26 years as head coach.

TFC

- ♦ 2001 consensus National Coach of the Year
- ◆ Four-time Naismith Coach of the Year finalist
- ◆ Four-time conference Coach of the Year
 ◆ BIG EAST Conference (2001)
 - Midwestern Collegiate Conference (1991)
 - North Star Conference (1988)
 - East Coast Conference (@ Lehigh) (1983)

• 6 starts this year (1st of her career)

Averaging career highs in all categories

3.8 apg • Averaging 3.0 steals in past 5 games

2.8 apg • Dbl-fig scorer in 12 of past 13 games

1.7 apg • 12 pts (5-5 FG, 2-2 FT), 8 rebs vs. VU

2.3 bpg • Season-high 15p, 7s vs. Villanova

0.8 bpg • 10.0 ppg, 8.5 rpg in career vs. GU

1.5 spg • .417 3FG% in league play (14th in BE)

• Season-high 7 rebs vs. Md./Tenn.

4.4 2.1 spg • Team-high 16 pts vs. Villanova

1.5 2.7 apg • Registering solid 1.64 A/TO ratio

_
a

2007-08 Sched

N1	Southern Indiana (exhib.)	W, 90-38
N5	Hillsdale (exhibition)	W, 96-64
N9	(24/rv) Miami (Ohio)1	W, 98-50
N13	(23/25) Western Kentucky ¹	W, 78-59
N16	(23/25) @ Maryland (3/3)1	L, 59-75
N20	(23/24) @ Central Michigan	W, 94-41
N24	(23/24) Boston College	W, 88-58
N27	(22/23) Canisius	W, 93-47
D2	(22/23) Michigan	W, 77-46
D5	(16/20) @ Bowling Green	W, 86-84 ^{ot}
D8	(16/20) @ PurdueBTN	W, 61-48
D12	(17/17) Valparaiso	W, 94-56
D21	(17/17) @ IUPUI	W, 67-44
D29	(16/16) Saint Francis (Pa.)	W, 82-39
J2	(14/14) @ Richmond	W, 84-59
J5	(14/14) Tennessee (3/3) ^{CBS}	L, 63-87
J8	(14/14) • @ Louisville ^{CSTV}	W, 82-74
J13	(14/14) • @ West Virginia (16/16)ESPNU	L, 50-56
J16	(17/15) • Villanova	W, 69-58
J19	@ Georgetown ^{BETV}	2:00 ET
J22	DePaul ^{CSTV}	8:00 ET
J27	Connecticut ^{ESPN2}	7:00 ET
J30	Providence	7:00 ET
F2	@ Cincinnati	3:00 ET
F10	Pittsburgh ^{ESPN2}	2:00 ET
F13	Marquette ^{CSTV}	7:00 ET
F16	@ Syracuse	7:00 ET
F19	@ Rutgers ^{CSTV}	8:00 ET
F24	@ DePaul ^{ESPNU}	1:00 CT
F27	 South Florida 	7:00 ET
M1	Seton Hall	2:00 ET
M3	• @ St. John's	7:00 ET
M8	BIG EAST 1st Round ^{2-BETV}	TBA
M9	BIG EAST Quarterfinal ^{2-ESPNU}	TBA
M10	BIG EAST Semifinal ^{2-ESPNU}	TBA
M11	BIG EAST Final ^{2-ESPN2}	7:00 ET
M22	NCAA 1st Round ^{3-ESPN/ESPN2}	TBA
M23	NCAA 1st Round ^{3-ESPN/ESPN2}	TBA
M24	NCAA 2nd Round ^{3- ESPN/ESPN2}	TBA
M25	NCAA 2nd Round ^{3-ESPN/ESPN2}	TBA
M29	NCAA Regional Semifinal ^{4-ESPN}	TBA
M30	NCAA Regional Semifinal ^{4-ESPN}	TBA
M31	NCAA Regional Final ^{4-ESPN}	TBA
A1	NCAA Regional Final ^{4-ESPN}	TBA
A6	NCAA Women's Final Four ^{5-ESPN}	TBA
A8	NCAA Championship Game ^{5-ESPN}	TBA
(x) - nur	mbers before opponent are ND rankings	s in AP/ESPN-

14-3 / 2-1 BIG EAST

(x) - numbers before opponent are ND rankings in AP/ESPN-USA Today polls; numbers after opponent indicates its ranks

- = BIG EAST Conference game
- 1 = Preseason WNIT (semifinalist)
- 2 = BIG EAST Championship (Hartford, Conn.)
- First/second round games at: Albuquerque, Baton Rouge, Bridgeport, College Park, Des Moines, Norfolk, Stanford and West Lafayette
- 4 = Regionals at: Greensboro, New Orleans, Oklahoma City and Spokane
- 5 = NCAA Women's Final Four (Tampa, Fla.)

CBS = Game televised on CBS

ESPN/ESPN2/ESPNU = Game to be televised on ESPN/ESPN2/ESPNU
CSTV = Game to be televised on College Sports Television
BETV = Game to be televised on BIG EAST TV package

BTN = Game televised on Big Ten Network NOTE: All home games not scheduled for commercial TV broadcast will air live on UND.com



A Quick Look At The Fighting Irish

Even after a 20-12 record and a trip to the second round of the NCAA Tournament in 2006-07, Notre Dame still continues to fly below the national radar. Head coach Muffet McGraw wouldn't want it any other way.

Last year, the Irish learned quickly that respect is something that isn't handed to you, but rather earned on the court. It's also a quality that takes time to develop and doesn't come from trophy cases or record books. So although Notre Dame was tabbed fifth in the preseason BIG EAST Conference balloting, it's not a great concern to McGraw and her charges. Instead, they focus on the things they can control and prefer to let the outside world judge them when the season is over.

This year could prove to be unlike any in recent memory for Notre Dame. For one, the Irish will roll out some impressive depth, going virtually two-deep at every floor position. In addition, Notre Dame's new offensive system (a Princeton-based set with four guards and a post) continues to evolve, building upon last year's 70.1 point-per-game average that was its highest since the 2000-01 NCAA national championship season.

Senior guard Charel Allen is the top returning scorer and rebounder for the Irish, leading the team in both categories last year (17.0 ppg., 6.2 rpg.). She also was a first-team all-BIG EAST and WBCA honorable mention All-America selection, and was a finalist for the 2007 USA U21 World Championship Team that struck gold this past summer in Moscow.

Allen's backcourt partner and classmate is point guard Tulyah Gaines. Now in her second

full season at the helm of the Notre Dame offense, the speedy Gaines averaged 9.6 points per game along with team highs of 3.9 assists and 2.0 steals per contest. She also is a twoyear team captain who commands instant respect from teammates, coaches and opponents.

The Irish will benefit from the return of junior guard Lindsay Schrader, who missed the entire 2006-07 season with a torn ACL in her right knee. Schrader, who retains three years of athletic eligibility, was Notre Dame's secondleading scorer (10.5 ppg.) and top rebounder (5.4 rpg.) as a rookie in 2005-06 and will look to regain that form this season.

Last year saw Notre Dame break new ground by becoming the first school ever to put three players on the BIG EAST All-Freshman Team. Guards Ashley Barlow (10.3 ppg., 5.4 rpg.) and Melissa Lechlitner (6.3 ppg., 2.7 apg.) will provide a superb complement to the veteran Allen-Gaines tandem, while center Erica Williamson (6.1 ppg., 5.3 rpg., 1.3 bpg.) showed flashes of potential throughout her rookie season and is poised for increased development this year.

Headlining a three-player freshman class (ranked 11th nationally by Blue Star Basketball) is Devereaux Peters, a smooth 6-2 forward who was a consensus All-American as a senior last year at national powerhouse Fenwick High School in Oak Park, III. Fellow post Becca Bruszewski (Valparaiso, Ind.) finished third in last season's Indiana Miss Basketball voting and was a perennial all-state pick. And, guard Brittany Mallory (Baltimore, Md.) offers a perimeter shooting threat, as well as a cerebral player who will mesh well in the Irish offensive system.

Potent Notables About The Irish

•	Notre Dame is
	among the na-
	tion's winningest
	programs during
	the past 12 sea-
	sons (1996-97 to
	present), ranking
	seventh with 281
	victories in that
	span.

	span.
•	Notre Dame's in-
	coming class of
	2008 (next year's

(199	o-97 to present)
376	Connecticut
367	Tennessee
333	Duke
308	Louisiana Tech
296	Old Dominion
293	Purdue
♦281	NOTRE DAME
273	UC Santa Barbara
269	Texas Tech
through g	games of Jan. 15-17

Winningest Teams

freshmen) has an average ranking of 15th (peaking at No. 8 by Dan Olsen Collegiate Girls Basketball Report), marking the 12th consecutive season that the Irish attracted a Top 25 recruiting class. Notre Dame is one of only three schools (along with Connecticut and Tennessee) to have an active streak of that length.

Notre Dame ranked eighth in the Jan. 14 unofficial national attendance rankings (compiled by the Wisconsin Sports Information Office), averaging 6,978 fans to its nine home games this season (including two of the top five crowds in school history). The Irish also have attracted 5,000-or-more fans to 103 of their last 105 home games, including four Joyce Center sellouts of 11,418 (most recently on Jan. 5, 2008 vs. Tennessee). Last season, Notre Dame ranked 10th

Notre Dame Sports Information

C112 Joyce Center, Second Floor Notre Dame, IN 46556 phone (574) 631-7516 // fax (574) 631-7941 Chris Masters, Asst. Sports Information Director (WBB) masters.5@nd.edu // cell (574) 532-4166

Media Services

The official Notre Dame athletics web site contains schedules, rosters, updated statistics and historical information from previous seasons. High-resolution color headshots and action photos of Notre Dame players, coaches and staff are available upon request.

Official Notre Dame athletics web site:

• http://www.UND.com

In-Season Interview Policy

All requests for Notre Dame player, coach or staff interviews must be made through Chris Masters and 24 hours' notice is appreciated. Please be aware that student-athletes' academic obligations always take precedence before any interview requests.

Media members also may speak to Irish team personnel before or after practice sessions. While most practices are open to the media, some may be closed at the coaching staff's discretion - contact Chris Masters for the latest practice schedule and availability.

On game days, no interviews will be granted with any Notre Dame player or coach prior to competition.

Credentials / Parking

Season credentials will be issued to all media covering the Irish on a regular basis. Please note - any Notre Dame men's basketball season credentials also offer access to all Irish women's basketball games.

For single-game credentials, contact Chris Masters no less than 24 hours before tipoff. Credential requests must be submitted via fax on official letterhead. Passes are left at the media will call entrance (Gate 1) of the Joyce Center.

Parking is free for all Irish women's basketball games. Credentials remain the property of the University of Notre Dame and may be revoked at any time.

Game Notes

Notre Dame's game notes package is completed and made available on-line through the official Irish athletics web site during the season, usually at least one day prior to tipoff. Notre Dame's game notes are in Adobe PDF format and will be distributed via electronic means only (e-mail or web). Fax distribution is by request only.

Please contact Chris Masters if you wish to be added to the e-mail distribution list for Notre Dame's regular women's basketball release.

Gameday Services

Gameday packages containing game notes, flipcards and other information will be available on press row prior to all home contests. A pre-game meal also is served in the arena level media room (exit court via Gate 8 ramp behind visitors' bench, make first right, enter first door on right) beginning 75 minutes before tipoff.

A bank of statistics monitors is located on press row for the media's convenience. Final statistics books include an official NCAA box score and play-by-play. Telephone, copier and fax services are available on a first-come, firstserved basis. The Jovce Center also offers wireless Internet capability - check with Chris Masters for access.

Post-Game Press Conferences

Following each Notre Dame home game, Irish head coach Muffet McGraw and selected players, followed by the visiting head coach and selected players, will be available to speak with the media. Post-game press conferences are held in the Joyce Center auditorium, located near Gate 1 on the first floor of the arena (exit floor via Gate 1 ramp to right of press row, go straight and turn right at WBB office).

Media members should submit player requests for post-game interviews to Chris Masters at the final media timeout of the second half.

LAST IRISH GAME

#17/15 Notre Dame 69, Villanova 58 January 16, 2008 Joyce Center (Notre Dame, Ind.)

Villanova (58)

min	fg-a	3fg-a	ft-a	reb	ast	pf	tp
39	9-15	1-3	1-1	5	1	2	20
23	6-8	2-3	0-0	1	1	4	14
33	4-8	3-4	0-1	4	2	3	11
31	0-7	0-3	0-0	4	3	2	0
20	0-1	0-0	0-0	3	1	0	0
12	1-1	1-1	0-0	0	0	2	3
31	3-6	2-2	2-2	0	1	4	10
5	0-0	0-0	0-0	1	0	1	0
2	0-0	0-0	0-0	0	0	0	0
4	0-1	0-0	0-0	0	0	0	0
				3			
200	23-47	9-16	3-4	21	9	18	58
	39 23 33 31 20 12 31 5 2	39 9-15 23 6-8 33 4-8 31 0-7 20 0-1 12 1-1 31 3-6 5 0-0 2 0-0 4 0-1	39 9 ⁻ 15 1-3 23 6-8 2-3 33 4-8 3-4 31 0-7 0-3 20 0-1 0-0 12 1-1 1-2 5 0-0 0-0 2 0-0 0-0 4 0-1 0-0	39 9-15 1-3 1-1 23 6-8 2-3 0-0 33 4-8 3-4 0-1 31 0-7 0-3 0-0 20 0-1 0-0 0-0 12 1-1 1-1 0-0 31 3-6 2-2 2-2 5 0-0 0-0 0-0 2 0-0 0-0 0-0 4 0-1 0-0 0-0	39 9-15 1-3 1-1 5 23 6-8 2-3 0-0 1 33 4-8 3-4 0-1 4 31 0-7 0-3 0-0 4 20 0-1 0-0 0-0 3 12 1-1 1-1 0-0 0 31 3-6 2-2 2-2 0 5 0-0 0-0 0-0 1 2 0-0 0-0 0-0 0 4 0-1 0-0 0-0 3	39 9-15 1-3 1-1 5 1 23 6-8 2-3 0-0 1 1 33 4-8 3-4 0-1 4 2 31 0-7 0-3 0-0 4 3 20 0-1 0-0 0-0 3 1 12 1-1 1-1 0-0 0 0 31 3-6 2-2 2-2 0 1 5 0-0 0-0 0-0 1 0 2 0-0 0-0 0-0 0 0 4 0-1 0-0 0-0 3	39 9-15 1-3 1-1 5 1 2 23 6-8 2-3 0-0 1 1 4 33 4-8 3-4 0-1 4 2 3 31 0-7 0-3 0-0 4 3 2 20 0-1 0-0 0-0 3 1 0 12 1-1 1-1 0-0 0 0 2 31 3-6 2-2 2-2 0 1 4 5 0-0 0-0 0-0 1 0 1 2 0-0 0-0 0-0 0 0 0 4 0-1 0-0 0-0 3 3

Notre Dame (69)

Player	min	fg-a	3fg-a	ft-a	reb	ast	pf	tp
Williamson	8	1-2	0-0	0-0	1	0	1	2
Gaines	33	1-5	0-0	0-0	1	3	2	2
Allen	37	4-9	0-0	5-6	3	3	0	13
Barlow	32	5-8	1-3	5-5	3	3	1	16
Schrader	31	5-5	0-0	2-2	8	2	0	12
Peters	28	5-8	0-0	5-5	6	1	4	15
Mallory	12	1-3	1-2	0-0	0	1	2	3
Lechlitner	14	2-4	0-0	0-0	2	0	2	4
Bruszewski	5	1-2	0-0	0-0	0	0	0	2
Team					1			
Totals	200	25-46	2-5	17-18	25	13	12	69
Villanova		32 26	_	58				

FGPct: Villanova 48.9, Notre Dame 54.3. 3-PTFGPct: Villanova 56.3, Notre Dame 40.0. FT Pct: Villanova 75.0, Notre Dame 94.4. Turnovers: Villanova 24, Notre Dame 19. Blocked Shots: Villanova 3 (Karcic 2), Notre Dame 4 (Peters 3). Steals: Villanova 9 (Karcic 3), Notre Dame 17 (Peters 7). Attendance: 5,523.

Notre Dame



Around

Ħe

BEG

EAST



2007-08 Standings

	BIG EAST		Ove	rall
	W	L	W	L
(1/1) Connecticut	4	0	16	0
(5/5) Rutgers	4	0	14	2
(22/24) Pittsburgh	3	0	13	3
(14/14) West Virginia	3	1	13	3
♦(17/15) NOTRE DAME	2	1	14	3
(23/22) DePaul	2	1	13	3
Seton Hall	2	1	12	3
Syracuse	2	2	14	3
Providence	1	2	11	5
St. John's	1	2	10	6
Marquette	1	2	9	7
Louisville	1	3	12	5
Villanova	1	3	11	6
Cincinnati	1	3	10	6
Georgetown	0	3	10	6
South Florida	0	4	10	7

Through games of Jan. 18

(n) Ranking in Associated Press/ESPN-USA Today polls

Player of the Week

Nov. 19	Krystal Ellis, Marquette
Nov. 26	Laura Kurz, Villanova
Dec. 3	Shavonte Zellous, Pittsburgh
Dec. 10	Angel McCoughtry, Louisville
Dec. 17	Jill Stephens, Cincinnati
Dec. 24	Allie Quigley, DePaul
Dec. 31	Noteisha Womack, Seton Hall
Jan. 7	Shavonte Zellous, Pittsburgh
Jan. 14	Shavonte Zellous, Pittsburgh

Freshman of the Week

Nov. 19	Maya Moore, Connecticut
Nov. 26	Maya Moore, Connecticut
Dec. 3	Keshia Hines, Louisville
Dec. 10	Ebonie Williams, Seton Hall
Dec. 17	Angel Robinson, Marquette
Dec. 24	Erica Morrow, Syracuse
Dec. 31	Maya Moore, Connecticut
	Angel Robinson, Marquette
Jan. 14	Maya Moore, Connecticut

Upcoming BIG EAST Games

Saturday January 10

Saturday, varidary 19	
Cincinnati at Connecticut (Hartford)	Noon
 Notre Dame at Georgetown 	2:00p
DePaul at Marquette	2:00p
 Providence at Pittsburgh 	2:00p
 West Virginia at St. John's 	2:00p
 South Florida at Seton Hall 	2:00p
 Syracuse at Villanova 	2:00p

Sunday, January 20 • Louisville at Rutgers 2:00p Monday, January 21 North Carolina at Connecticut (Storrs) 7:00p

North Carolina at Connecticut (Storrs)	7:00p
Tuesday, January 22	
Rutgers at Cincinnati	7:00p
 Pittsburgh at St. John's 	7:00p
 Villanova at Providence 	7:00p
 Seton Hall at Georgetown 	7:30p
DePaul at Notre Dame	8:00p

Wednesday, January 23

rouncoday, candary 20	
Marshall vs. West Virginia (Charleston)	5:30p
Marquette at Louisville	7:00p

• = BIG EAST Conference game All times <u>Eastern</u> and subject to change nationally in attendance (6,364 fans per game), marking the seventh consecutive year the Irish were among the national top 20 in attendance.

- The Irish have become a regular fixture in the WNBA Draft in recent years, as six Notre Dame players have been selected in the past seven seasons. Megan Duffy was the most recent Irish player to be chosen, going to the Minnesota Lynx in the third round (31st overall pick) of the 2006 WNBA Draft. Duffy and Ruth Riley (San Antonio) both were active in the league during the 2007 season, with Riley making her sixth playoff appearance (on her third different team) in a solid seven-year pro career. All told, seven Notre Dame alums have competed in WNBA regular-season play, with three of them combining to win four league championships - Riley won a pair of crowns with the Detroit Shock (2003 Finals MVP, 2006), Coquese Washington toiled for the 2000 Houston Comets, while Jacqueline Batteast was Riley's teammate on the '06 title-winning squad in Detroit.
- Notre Dame has been an elite program in the classroom as well. For the second year in a row, the Irish posted a perfect 100-percent Graduation Success Rate (GSR), according to figures released by the NCAA in October 2007. Notre Dame was one of 23 Division I-A programs to achieve this distinction, and one of only two BIG EAST schools (Syracuse was the other). Furthermore, since Muffet McGraw became the Irish head coach in 1987, every Notre Dame women's basketball player that has completed her athletic and academic eligibility at the University has graduated (a perfect 53-for-53 success rate).

A Quick Look At Georgetown

Building a championship-caliber program takes time and patience, but Georgetown already is beginning to see the rewards for its hard work. The Hoyas enjoyed a fruitful non-conference season, reeling off 10 wins in 13 games, with all three losses on the road by single digits.

However, the BIG EAST season hasn't been quite so kind for GU (10-6, 0-3), which most recently lost its first home game in seven outings this season, 57-47 to No. 5 Rutgers on Tuesday night. Sophomore forward **Jaleesa Butler** scored a team-high 14 points for the Hoyas, who shot .319 from the floor and had 19 turnovers.

Senior forward **Kieraah Marlow** leads GU in scoring (15.2 ppg) and is second in rebounding (6.8 rpg), while Butler is second in scoring (8.9 ppg) and tops in rebounds (7.1 rpg).

Head coach **Terri Williams-Flournoy** has a 45-55 (.450) record in four seasons at Georgetown. She is 0-3 all-time vs. Notre Dame.

The Notre Dame-Georgetown Series

Saturday's game will be the 24th in the series between Notre Dame and Georgetown, with the Irish holding a 21-2 record against the Hoyas. Notre Dame also has won the past four games in the series and 17 of 18 since joining the BIG EAST Conference prior to the 1995-96 season (going 15-1 in regular-season league play).

The Irish are 8-1 all-time against Georgetown at McDonough Arena, although their past two visits to Washington have been anything but ordinary. On Jan. 7, 2004, GU erased a six-point deficit in the final 43 seconds to stun Notre Dame, 76-73, snapping a 15-game series losing streak to the Irish. Then, on Jan. 21, 2006, Notre Dame pulled out a 54-52 win after leading by 17 points with 10 minutes to play, as the Hoyas closed on a 19-4 run and got a look at a potential game-winning three-pointer in the final seconds

The Last Time Notre Dame And Georgetown Met

Notre Dame jumped to a 20-2 lead less than nine minutes into its game with Georgetown and never looked back, rolling to a 73-48 BIG EAST Conference victory over the Hoyas on Feb. 21, 2007, at the Joyce Center.

Melissa D'Amico led a quartet of Irish players who scored in double figures, with the 6-5 post registering a game-high 15 points (on 6-of-8 shooting) and a team-best seven rebounds. Tulyah Gaines added 14 points, four assists and four steals, while Charel Allen and Melissa Lechlitner each had 11 points.

As a team, the Irish turned in one of their best defensive efforts of the '06-07 season, holding Georgetown to an opponent season-low 48 points while forcing 29 turnovers. **Kate Carlin** was the lone Hoya to score in double figures, finishing with 15 points on five three-pointers. Notre Dame also clamped down on GU's leading scorer, **Kieraah Marlow**, who came into the contest averaging 16.2 points per game, but ended up with six points and one field goal (which came with 6:44 to play).

The Irish wasted little time in taking control of the game, scoring the first 11 points of the night, with Gaines tallying five markers and two steals during the opening spurt. A jumper in the lane by Georgetown's **Shanice Fuller** got the visitors on the board at the 15:01 mark, but Notre Dame answered with nine more points, taking a 20-2 lead on the first of two Lechlitner free throws with 11:10 remaining in the first half. During that time, the Irish made four of their first six shots, while limiting the Hoyas to one field goal on 11 attempts and causing 11 GU turnovers.

Georgetown then clawed its way back into the game with a 16-3 run over the next six minutes. A jumper by **Kristin Heidloff** trimmed the Notre Dame lead to 23-18 with 4:46 to go, but the Hoyas couldn't draw any closer. The Irish rebuilt a 33-23 edge by halftime when **Ashley Barlow** canned a jumper with 1:24 left.

Notre Dame went on a 7-2 run to start the second half, but Georgetown again battled back and got as close as 10 points on two occasions, the last at 43-33 on Carlin's fourth trey of the night with 13:50 left. However, Allen stepped forward and scored five consecutive points, igniting a 14-0 Irish charge during the ensuing five minutes that staggered the Hoyas for good. Notre Dame maintained a lead of at least 19 points the rest of the game, getting the margin as high as 25 points twice, including the final score.



ot = 5 fighting irish women's basketball 2007-08



LAST IRISH GAME vs. GEORGETOWN

Notre Dame 73, Georgetown 48 February 21, 2007 Joyce Center (Notre Dame, Ind.)

Totals

Georgeto	wn (48	3)						
Player	min	fg-a	3fg-a	ft-a	reb	ast	pf	tp
Wheeler	24	2-8	0-0	0-4	10	3	1	4
Marlow	24	1-5	0-1	4-5	2	2	4	6
Heidloff	36	2-6	1-1	2-2	4	5	4	7
Kirkland	30	0-2	0-1	0-0	3	1	0	0
Fuller	8	1-3	0-0	0-0	0	0	4	2
Carlin	30	5-12	5-10	0-0	3	1	1	15
Cox	10	1-2	1-2	0-0	1	0	0	3
Butler	9	1-4	0-1	0-0	2	0	0	2
Diop	29	4-9	0-0	1-2	6	0	3	9
Team					2			

200 17-51 7-16 7-13 33 12 17 48

Notre Dan	ne (7	3)						
Player	min	fg-a	3fg-a	ft-a	reb	ast	pf	tp
Erwin	26	2-7	0-1	0-0	6	0	3	4
D'Amico	23	6-8	0-0	3-4	7	0	2	15
Gaines	28	5-8	0-0	4-5	1	4	0	14
Allen	30	3-10	0-0	5-6	5	4	0	11
Gray	30	1-7	1-6	0-2	6	2	0	3
Tsipis	2	0-0	0-0	2-2	0	0	0	2
Barlow	23	3-6	1-1	0-0	6	4	1	7
Lechlitner	25	4-9	0-2	3-4	1	3	0	11
Ben-Tsvulun	3	0-1	0-0	0-0	0	0	1	0
Williamson	10	1-2	0-0	4-4	4	0	4	6
Team					3			
Totals	200	25-58	2-10	21-27	39	17	11	73
Georgetowi Notre Dame		23 25 33 40		48 73				

FG Pct: Georgetown 33.3, Notre Dame 43.1. 3-PT FG Pct: Georgetown 43.8, Notre Dame 20.0. FT Pct: Georgetown 53.8, Notre Dame 77.8. Turnovers: Georgetown 29, Notre Dame 18. Blocked Shots: Georgetown 4 (Diop 3), Notre Dame 1. Steals: Georgetown 13 (Heidloff 5), Notre Dame 11 (Gaines 4). Attendance: 5,681.

The Last Time Notre Dame And **Georgetown Met At McDonough Arena**

Megan Duffy scored 16 points and No. 24/22 Notre Dame defeated Georgetown 54-52, on Jan. 21, 2006, at McDonough Arena in Washington. Melissa D'Amico added a game-high 10 rebounds for the Irish, who scored only one field goal in the last 10 minutes as late-charging Georgetown put together a 19-4 run.

Bethany LeSueur scored 19 points and Kieraah Marlow added 12 for the Hoyas. Kate Carlin's three-pointer from the right wing fell short at the buzzer, sending Georgetown to its third straight defeat.

Breona Gray could have sealed the game for the Irish, but missed the front end of a 1and-1 with 14.9 ticks left after stealing Nikki **Bozeman's** pass on the previous possession.

Notre Dame led 19-6 early in the first half, as the Hoyas shot 1-of-11 from the floor in the opening six-plus minutes. The Irish led 32-18 at halftime and extended their lead to 17 points three times, the last on Charel Allen's layup with 10:07 left.

Other Notre Dame-Georgetown Series Tidbits

- Georgetown is one of eight opponents Notre Dame has defeated at least 20 times in its history. The others are: Marquette (27). Dayton and Detroit (22 each), Valparaiso (21), and Loyola (III.), Syracuse and Xavier (20 each).
- Notre Dame has held Georgetown to less than 70 points in 17 of its 18 BIG EAST Conference meetings, going 17-0 in such

Notre Dame In the Polls

Associated Pres	Associated Press Poll			
			Weeks	s Ranked
Week	Points	Rank	07-08	All Time
Preseason	131	24	1	140
Nov. 12, 2007	112	23	2	141
Nov. 19, 2007	119	23	3	142
Nov. 26, 2007	231	22	4	143
Dec. 3, 2007	402	16	5	144
Dec. 10, 2007	435	17	6	145
Dec. 17, 2007	472	17	7	146
Dec. 24, 2007	536	16	8	147
Dec. 31, 2007	615	14	9	148
Jan. 7, 2007	530	14	10	149
Jan. 14, 2007	431	17	11	150
SEASON HIGHS	615	14		

ECDNI///	CA Tada	v Coache	-! D-II

			Weeks	Ranked
Week	Points	Rank	07-08	All Time
Preseason	57	_	_	131
Nov. 13, 2007	41	25	1	132
Nov. 20, 2007	83	24	2	133
Nov. 27, 2007	122	23	3	134
Dec. 4, 2007	176	20	4	135
Dec. 11, 2007	237	17	5	136
Dec. 18, 2007	273	17	6	137
Dec. 25, 2007	289	16	7	138
Jan. 2, 2008	352	14	8	139
Jan. 8, 2008	335	14	9	140
Jan. 15, 2008	277	15	10	141
SEASON HIGHS	352	14		

games. The lone exception - a 76-73 GU win on Jan. 7, 2004 in Washington.

- The past two series games at McDonough Arena have been decided by three points or less (each team winning once), after Notre Dame won the previous seven games in the arena by an average of 21.1 ppg.
- Notre Dame freshman forward Devereaux Peters and Georgetown senior guard Kristin Heidloff were teammates for one season (2003-04) at Fenwick High School in Oak Park, III.
- Peters and Heidloff, as well as Irish junior quard Lindsay Schrader (Bartlett, III./Bartlett HS), are just a few of the many talented players to have emerged from the Chicagoland area in the past few years. Peters was the 2007 Illinois Class 2A Tournament MVP after leading Fenwick to the state title and finishing as the runner-up for Illinois Miss Basketball honors (and earning both Parade and McDonald's All-America status). Schrader was the 2005 Illinois Miss Basketball and was a four-time all-state pick (as well as a 2005 consensus prep All-American). Heidloff was a three-sport star at Fenwick (also track and tennis), and was a two-time all-state selection as a point guard on the Friars' nationally-ranked basketball program (she still holds the school's career assist record).
- Third-year Georgetown athletics director Bernard Muir formerly served as deputy athletics director at Notre Dame from 2000-05. His wife, Liz, also spent time in the Irish athletics department, most recently as assistant athletics director for rules education, before the Muir family moved to Washington in the summer of 2005.

Irish Basketball In Our Nation's Capital

It's a big weekend for Notre Dame basketball

National Polls Associated Press Poll

• Ja	 January 14, 2007: Poll #11 				
	Team	Rec	Pts	LW	
1	◆Connecticut (50)	15-0	1,250	1	
2	♦ Tennessee	14-1	1,192	2 3	
<u>2</u> 3	North Carolina	16-1	1,133	3	
4	♦ Maryland	19-1	1,101	4	
5	♦Rutgers	13-2	1,065	5	
<u>6</u>	Baylor	14-1	950	<u>8</u> 7	
	Stanford	14-3	943		
8	California	15-2	877	9	
9	LSU	13-3	858	11	
10	Duke	13-3	808	12	
11	Oklahoma	10-3	759	6	
12	Georgia	14-2	603	10	
13	George Washington	13-3	555	17	
14	♦West Virginia	12-3	538	16	
15	Old Dominion	13-3	504	18	
16	Ohio State	13-3	447	19	
17	NOTRE DAME	13-3	431	14	
18	Oklahoma State	14-1	378	25	
19	Texas A&M	12-4	349	13	
20	Wyoming	14-1	301	21	
21	Auburn	13-4	278	22	
22	◆Pittsburgh	13-3	194	_	
23	♦ DePaul	12-3	177	24	
24	Texas	12-4	154	15	
25	Colorado	13-3	98	23	
Oth	ers Receiving Votes: Arizona	State 55,	Kansas	State	
41,	Georgia Tech 36, ◆Syracuse	32, Illinois	State 26	3, Ar-	

kansas 25, Nebraska 24, Virginia 22, Utah 11, Michigan State 7, Iowa State 6, Vanderbilt 6, ◆Louisville 3, Dayton

3, Kansas 3, Minnesota 3, Florida State 2, Liberty 2.

ESPN/USA Today Coaches' Poll

• J	anuary 15, 2008: Poll #11			
	Team	Rec	Pts	LW
1	◆Connecticut (31)	15-0	775	1
2	◆ Tennessee	14-1	742	2
3	North Carolina	16-1	706	3
4	♦ Maryland	20-1	679	4
5	♦Rutgers	13-2	658	5
6	Stanford	14-3	599	7
7	Baylor	14-1	593	8
8	LSU	13-3	526	11
9	California	15-2	512	9
10	Oklahoma	10-3	504	6
11	Georgia	14-2	413	10
12	Duke	13-4	409	13
13	George Washington	13-3	374	17
14	♦West Virginia	12-3	367	16
<u>15</u>	NOTRE DAME	13-3	277	14
16	Texas A&M	12-4	269	12
17	Ohio State	13-3	261	19
18	Auburn	13-4	219	20
19	Oklahoma State	14-1	192	24
20	Old Dominion	12-3	181	22
21	Wyoming	14-1	180	22
22	♦ DePaul	12-3	144	21
23	Texas	12-4	139	15
24	♦ Pittsburgh	13-3	63	_
25	Arizona State	11-5	57	25
Oth	ers Receiving Votes: Arkansas	54, Iowa	State	31,

◆Syracuse 22, Hartford 14, Utah 14, Georgia Tech 13, ♦Western Kentucky 12, Illinois State 12, Marist 12, Liberty 11, Nebraska 7, Colorado 6, Vanderbilt 5, Kansas State 4, Penn State 4, Xavier 4, North Carolina State 3, UTEP 3, Middle Tennessee 2, Jacksonville 1, Minnesota 1. Quinnipiac 1.

First-place votes shown in parentheses LW = last week

♦ = 2007-08 Notre Dame opponent



Georgetown Series





Notre Dame Leads Series, 21-2

Site	Result	Score
Washington	W	78-68
Notre Dame	W	72-49
Richmond, Va.1	L	60-70
Notre Dame	W	78-72 (ot)
Washington	W	83-62
Notre Dame	W	92-61
Washington	W	81-63
Notre Dame	W	67-63
Storrs, Conn.2	W	83-43
Washington	W	69-44
Notre Dame	W	80-54
Washington	W	93-61
Washington	W	82-60
Notre Dame	W	87-56
Notre Dame	W	65-53
Storrs, Conn.2	W	89-33
Washington	W	86-66
Notre Dame	W	74-49
Washington	L	73-76
Notre Dame	W	66-52
Notre Dame	W	72-58
Washington	W	54-52
Notre Dame	W	73-48
	Washington Notre Dame Richmond, Va.¹ Notre Dame Richmond, Va.¹ Notre Dame Washington Notre Dame Washington Notre Dame Storrs, Conn.² Washington Notre Dame Washington Washington Washington Washington Washington Notre Dame Storrs, Conn.² Washington Notre Dame Notre Dame Washington Notre Dame Notre Dame Washington	Washington W Notre Dame W Richmond, Va.¹ L Notre Dame W Washington W Washington W Worte Dame W Washington W Notre Dame W Washington W Notre Dame W Storrs, Conn.² W Washington W Notre Dame W Notre Dame W Notre Dame W Storrs, Conn.² W Washington U Washington W Notre Dame W Notre Dame W Washington W Notre Dame W Washington L Notre Dame W Washington L Notre Dame W Washington W Washington W Washington W

1 = Investors Women's Classic 2 = BIG EAST Championship

Series Scoring Total Average 1,757 Notre Dame 76.4 Georgetown 1,313 57.1

Current Win Streak: Notre Dame - 4 games Muffet McGraw vs. Georgetown: 19-2 Terri Williams-Flournoy vs. Notre Dame: 0-3 McGraw vs. Williams-Flournoy: McGraw leads 3-0

ND Biggest Win: 56 (89-33 on 3/4/01) GU Biggest Win: 10 (70-60 on 12/2/88) ND Longest Win Streak: 15 (1992-2003) GU Longest Win Streak: 1, twice (1988; 2004)

THE TALE OF THE TAPE

	ND	GU
Overall/BIG EAST record	14-3/2-1	10-6/0-3
AP/ESPN-USA Today rank	17/15	_
SCORING		
Points scored per game	77.9	64.4
Points allowed per game	57.7	54.4
Field goal percentage	.466	.436
Three-point percentage	.287	.317
Free throw percentage	.735	.655
REBOUNDING		
Rebounds per game	38.9	36.9
Opponent rebs. per game	34.9	33.1
Rebounding margin	+4.0	+3.8
OTHER		
Assists per game	16.2	14.9
Turnovers per game	14.2	17.9
Assist/turnover ratio	1.14	0.84
Blocked shots per game	4.6	4.2
Steals per game	12.6	10.8

fans in the Washington, D.C., area, as both the Irish men and women will be in town on Saturday to face Georgetown (the men will play at noon ET in the Verizon Center). Although the Notre Dame basketball programs have occasionally played on the same day at the Joyce Center, having both teams play in the same road city on the same day is a rarity. In fact, the last time that happened was March 12, 1988 at Dayton's UD Arena — **Muffet** McGraw's Irish women downed the Flyers. 77-64 (closing out her first season under the Golden Dome), before Digger Phelps' Notre Dame men won by a 72-59 count in their final regular-season game before the NCAA Tournament.

Chart Toppers

Notre Dame is peppered throughout the latest NCAA statistical rankings (as of Jan. 14). The Irish among the top 20 in the nation in six categories, led by No. 6 rankings for both fewest turnovers per game (13.9) and scoring margin (+20.7). Notre Dame also is seventh in scoring offense (78.4) and assist/turnover ratio (1.18), 16th in steals per game (12.3) and 17th in field goal percentage (.463).

A full recap of Notre Dame's positions on the NCAA statistics charts (and its relation to the national leaders) can be found on page 10 of this notes package. The newest NCAA rankings were to be released late Friday afternoon.

Thirty Deeds

Half (7) of Notre Dame's 14 wins this season have come by at least 30 points, while the Irish have held 30-point leads late in the second half against Western Kentucky and Richmond. This marks the first time in school history that Notre Dame has fashioned seven 30-point wins in its first 17 games.

It's also the first time since the 2000-01 national championship season that the Irish have logged at least seven 30-point wins in a single season. That year, Notre Dame collected a

Most 30-Point Wins Single Season		
10	2000-01	
♦ 7	2007-08	
7	1998-99	
6	1990-91	
6	1989-90	

school-record 10 30-point victories, but only six of those came in the first 17 games.

What's more, the Irish had a streak of four consecutive 30-point wins from Nov. 20-Dec. 2. The last time Notre Dame did that was Jan. 20-30, 1999, when the Irish had four straight 30point victories, all during BIG EAST Conference play — at Seton Hall (87-47), home vs. St. John's (99-60), at Syracuse (94-61) and at Providence (97-59).

Put A Tiger In Your Tank

Less than two seasons after posting the program's lowest scoring output (64.5 ppg) since 1980-81 (its first as a Division I program), Notre Dame has reversed that _r

trend in a big way.

The Irish currently rank third in the BIG EAST Conference in scoring (and seventh in the nation) at 77.9 points per game, having tallied at least 77 points in 11 of their 14 wins. What's

ND Scoring Averages Through 17 Games				
	1998-99			
81.4 ppg	1995-96			
79.8 ppg	1990-91			
78.2 ppg	2000-01			
♦77.9 ppg	2007-08			

more, Notre Dame also has the fifth-highest scoring average through 17 games in program history, and highest since the 2000-01 national championship team averaged 78.2 points at this juncture. The 1998-99 squad holds the singleseason school scoring record (81.0).

What's more, Notre Dame has scored at least 90 points four times this season. That's the most 90-point games for the Irish in one year since 2000-01, when they also had four such outings. In fact,

Most 90-Point Games Single Season		
7	1998-99	
7	1996-97	
6	1995-96	
5	1994-95	
♦ 4	seven times	
(most recently: 2007-08)		

during the six seasons between then and now (2001-02 through 2006-07), Notre Dame had a combined total of four 90-point games.

Notre Dame also ranks second in the conference (and sixth in the nation) in scoring margin, outpointing its opposition by 20.2 points per

McGraw's Shock Troops

During his coaching tenure with the Notre Dame football team in the 1920s, Knute Rockne was at the forefront of the two-platoon system, using his "shock troops" — a full team of second stringers - at the start of most games.

While Irish women's basketball coach Muffet McGraw may not quite be following Rockne's philosophy to the letter, she could easily rotate in much of her second unit and not see much decline in productivity. In fact, Notre Dame's bench is averaging 31.1 points per game (compared to 46.6 ppg. by the starters) and has outscored all 17 opponent benches this season by an average of +17.5 points per night.

Leading the way for this year's Irish "shock troops" is freshman forward Devereaux Peters, who is averaging 8.6 points, 5.4 rebounds and a BIG EAST-best 2.24 blocks per game with a .532 field goal percentage (10th-best in the conference). Peters has come off the bench in 15 of 17 games this year, most recently dropping in a season-high 15 points and added a season-best seven steals Wednesday vs. Villanova.

Youth Movement

Last year's Irish rookie class (aka the "BMW" trio of guards Ashley Barlow and Melissa Lechlitner and center Erica Williamson) became the first threesome from one school ever to be named to the BIG EAST Conference All-Freshman Team in the same season. Following on the heels of that success, Notre Dame has a new freshman trio that is aiming to make an early splash at the college level — the "BBD" lineup of guards Brittany Mallory and forwards Becca Bruszewski and Devereaux Peters.

All three Irish rookies have done their part to help Notre Dame to its 14-3 record, with each one averaging at least 12 minutes and having scored in double figures at least once. Peters is fourth on the team in scoring (8.6 ppg.) and has scored in double digits in nine of the past 12 games, while also leading the BIG EAST Conference in blocked shots (2.24 bpg.). Mallory is averaging 6.5 points per game, shares the team lead with 17 threepointers and is one of six Notre Dame players with at least 20 steals this season. Bruszewski is





logging 4.2 points and 2.5 rebounds per game, with impressive outings in the two Irish matchups against top-five opponents, grabbing a season-high seven rebounds vs. No. 3 Maryland and third-ranked Tennessee.

Spreading The Wealth

One of the hallmarks of Notre Dame's squad this season is its balance and depth. That's been particularly evident through the first 19 games of the season (counting the exhibitions), with six different players from all five floor positions and all four classes leading the team in scoring.

Double Trouble

Another example of Notre Dame's balance this season is seen in its point distribution. No fewer than 10 of the 11 Irish players on this year's roster have scored in double figures at least once this season, with only senior guard Amanda Tsipis yet to crack the 10-point mark.

Notre Dame also has had at least three double-figure scorers in all but three games (Purdue, No. 3 Tennessee, No. 16 West Virginia) this season. What's more, the Irish fielded five double-figure scorers in three consecutive games from Nov. 20-27. It's believed to be the first time in school history (and certainly the first time in the Muffet McGraw era) the Irish have pulled off that feat of three straight games with five double-digit scorers, although records are incomplete prior to the 1983-84 season.

Protecting The Pill

Notre Dame has gotten off to a strong start this season, thanks in large part to its ability to take care of the basketball. The Irish rank sixth in the nation with just 14.2 turnovers per game and had a 30-game streak of committing 18 turnovers or fewer until being charged with 20 turnovers Jan. 8 at Louisville.

The Irish took ball protection to a new level in their loss at No. 3 Maryland on Nov. 16. Notre Dame set a school record with only three turnovers against the Terrapins, with two of those giveaways coming on offensive fouls. The previous school record for fewest turnovers was six, set on Feb. 12, 2006 at DePaul.

With only three turnovers, it probably comes as no surprise that Maryland did not register a steal against Notre Dame. However, what is surprising is that it was the first time in the 31-year history of the Irish program that an opponent did not record a steal against Notre Dame. Several opponents had only one steal vs. the Irish, with the most recent being Boston College on March 19, 2006 in the first round of the NCAA Tournament (played at West Lafayette, Ind.).

Piping Hot Turnovers

Notre Dame is forcing 23.2 turnovers per night and currently leads the BIG EAST with a +9.00 turnover margin, nearly four takeaways better than second-place DePaul. The Irish have caused at least 20 turnovers in 13 of 17 games this season, including a season-high 33 takeaways against Boston College on Nov. 24.

Notre Dame has made even the strongest ball-handling teams struggle this season. In fact, Villanova came into Wednesday's game at the Joyce Center leading the nation with only 11.2 turnovers per game. However, the Wildcats left town with 24 turnovers, their highest singlegame giveaway mark in more than six years (Dec. 1, 2001 at Temple).

The Five-Finger Discount

Notre Dame leads the BIG EAST in steals, averaging 12.59 thefts per game, including seven games this season where the Irish have collected at least 15 steals. What's more, Notre Dame's season-high 21 steals vs. Boston College were the most for the Irish in a single game since Dec. 13, 1997 (22 vs. South Florida at the Joyce Center).

Individually, the Irish have six players with at least 20 steals this season (and another with 19). Sophomore guard Ashley Barlow leads the way with 36 steals, tying for 10th in the BIG EAST in that category (2.12 spg). Freshman forward Devereaux Peters is next with 34 steals (2.0 spg.), and leads the way with 11 steals (3.67 spg) in conference play. Her seven thefts vs. Villanova on Wednesday were the most for an Irish player in a game since Jan. 30, 2005, when Megan Duffy had the last of her three sevensteal games that season in a 65-59 win at No. 9/10 Connecticut (a contest better known for breaking the Huskies' 112-game BIG EAST regular-season home winning streak).

Keeping It On The Plus Side

Notre Dame has registered a positive assist-toturnover ratio in 10 games this season and ranks fourth in the BIG EAST (seventh nationally) with a 1.14 assist-to-turnover ratio. Notre Dame also has assisted on 53.6 percent of its field goals this year (275 assists on 513 baskets), ranking fifth in the conference and 27th in the country with 16.18 assists per game.

Off And Running

Notre Dame has wasted little time in jumping ahead of its opponents this season. In half (7) of their 14 wins. the Irish have opened up a double-digit

ND First-Half Scoring Runs				
Miami (Ohio)	30-4 (20:00 to 9:30)			
W. Kentucky	18-5 (20:00 to 12:59)			
@ Maryland	10-0 (18:47 to 15:47)			
@ C. Michigan	20-0 (5:37 to 1:04)			
Boston College	18-4 (20:00 to 13:57)			
Canisius	14-0 (11:39 to 6:50)			
Michigan	21-4 (17:32 to 11:40)			
@ Bowling Green	18-3 (10:03 to 3:59)			
Valparaiso	15-2 (8:37 to 4:04)			
Saint Francis (Pa.)	17-2 (20:00 to 13:41)			
Villanova	16-6 (13:58 to 9:55)			
•				

lead less than 10 minutes into the game, while other first-half runs against Central Michigan (20-0), Bowling Green (18-3) and Villanova (16-6) aided those wins.

Even in its defeat at third-ranked Maryland on Nov. 16, Notre Dame made a statement early with a 10-0 run in the first five minutes of action and led by as many as five points in the first half before the Terrapins rallied back for the win.

Going Into Lockdown

Notre Dame has held 13 opponents this season to fewer than 60 points, ranking seventh in the BIG EAST in scoring defense at 57.7 points per game.

That's the fifth-lowest opponent scoring average through 17 games for Notre Dame, fourthlowest since elevating to Division I in 1980-81,

Sunday Monday Tuesday Wednesday Thursday Friday Saturday

Time of Game

2007-08 Day of the Week 4-0 4-0 0-0

Day games (before 6 p.m local time)	4-2
Night games (6 p.m. or later local time)	10-1
Location	
Home games	8-1
Road games	6-2
Neutral site games	0-0
Halftime score	
Leading at the half	12-0
Tied at the half	1-0
Trailing at the half	1-3

Individual scoring	
Two or fewer double-figure scorers	1-2
Three double-figure scorers	4-1
Four double-figure scorers	5-0
Five or more double-figure scorers	4-0
Rehounding margin	

Grab more rebounds than opponents	10-0
Grab same number of rebounds as opponents	0-0
Grab fewer rebounds than opponents	4-3
Field goal shooting	
Higher pct, than opponent	13-0

Higher pct. than opponent	13-0
Lower pct. than opponent	1-3
Shoot 45% or better	11-0
Shoot less than 45%	3-3
Hold opponent under 40%	9-1
For a Management of	
Free throw margin	

Make more free throws	9-1
Make same number of free throws	1-0
Make fewer free throws	4-2
Turnovers	
Commit fewer turnovers	13-2

Commit same number of turnovers

In green jerseys

Commit more turnovers	1-1
Miscellaneous	
Vs. Top 25 (AP or ESPN/USA Today polls)	0-3
On television	2-2
In white jerseys	8-0
In alternate white jerseys	0-1
In blue jerseys	6-2

Margin of Victory	
1-5 points	1-0
6-10 points	1-1
11-15 points	2-0
16-20 points	1-1
21+ points	9-1
In overtime games	1-0

Atlantic Coast	1-1
Atlantic 10	1-0
BIG EAST	2-1
Big Ten	2-0
Horizon League	1-0
Metro Atlantic Athletic	1-0
Mid-American	3-0
Northeast	1-0
Southeastern	0-1
Summit League	1-0
Sun Belt	1-0

5-1
6-0
3-2
0-0
0-0





The BIG EAST Conference women's basketball coaches will hold five media teleconferences during the 2007-08 season. In a slight departure from last year, the teleconference schedule now features all 16 head coaches every other Thursday during conference play (including the final call which will occur prior to the BIG EAST Championship). Each head coach will be available for 5-8 minutes in a scheduled format. Media representatives wishing to participate in the teleconference should call (913) 981-5533 to enter the call. Notify the operator that you are part of the BIG EAST Women's Basketball Conference Call.

Teleconferences for this season will begin at 10 a.m. (ET) and will be held on: Jan. 10, Jan. 24, Feb. 7, Feb. 21 and March 6 (pre-championship).

Here is a complete listing of the times when each BIG EAST coach will be available (all times Eastern and subject to change):

10:00 a.m. - Quentin Hillsman, Syracuse

10:06 a.m. - Jose Fernandez, South Florida 10:12 a.m. - Muffet McGraw, Notre Dame

10:18 a.m. - Phil Seymore, Providence

10:24 a.m. - Jeff Walz, Louisville 10:30 a.m. - Harry Perretta, Villanova

10:36 a.m. - Phyllis Mangina, Seton Hall

10:42 a.m. - Agnus Berenato, Pittsburgh

10:48 a.m. - Geno Auriemma, Connecticut

10:54 a.m. - J. Kelley Hall, Cincinnati

11:00 a.m. - Terri Williams-Flournoy, Georgetown

11:06 a.m. - Doug Bruno, DePaul

11:12 a.m. - Mike Carey, West Virginia

11:18 a.m. - Kim Barnes Arico, St. John's

11:24 a.m. - Terri Mitchell, Marquette

11:30 a.m. - C. Vivian Stringer, Rutgers

Once again this season, the coaches' teleconference will be available via the BIG EAST Conference web site. Users can listen to the question and answer session live or replayed in conjunction with CSTV Online — check the BIG EAST web site (www. bigeast.org) for details. A special replay number also is available 24 hours a day after the calls are completed. Dial (402) 222-9928 for the replay and enter the passcode 1461463.

Ton Joyce Center Crowds

10p 00y0c ocntci orowas				
Rk.	Date	Opponent	Result	Atten.
<u>T1.</u>	1/15/01	#1 Connecticut	W, 92-76	11,418*
T1.	2/24/01	Georgetown	W, 65-53	11,418*
T1.	12/31/05	#1 Tennessee	L, 51-62	11,418*
<u>T1.</u>	1/5/08	#3 Tennessee	L, 63-87	11,418*
5.	12/2/07	Michigan	W, 77-46	10,825
6.	2/10/02	#16 Boston College	W, 60-44	9,676
7.	3/19/01	Michigan (NCAA)	W, 88-54	9,597
8.	12/3/06	Indiana	L, 51-54	9,494
9.	1/4/03	#7 Purdue	L, 54-71	9,483
10.	1/26/02	#16 Virginia Tech	W, 64-57	8,878
11.	2/14/04	Providence	W, 81-51	8,760
12.	1/13/04	#4 Connecticut	W, 66-51	8,574
13.	1/29/02	Syracuse	W, 71-46	8,571
14.	3/17/01	Alcorn St. (NCAA)	W, 98-49	8,553
15.	1/20/03	#3 Connecticut	L, 53-72	8,265
16.	2/19/06	#8 Connecticut	L, 64-79	8,193
17.	1/12/92	#2 Tennessee	L, 82-85	8,134
18.	11/18/01	Valparaiso	W, 42-35	7,960
19.	2/26/05	West Virginia	W, 82-57	7,935
20.	1/5/02	Providence	W, 72-66	7,804
* - indicates capacity crowd // rankings from AP poll				

Boldface indicates game played this season



ND Scoring Defense Through 17 Games

49.4 ppg 1981-82 53.0 ppg1977-78* 54.9 ppg 2000-01 57.6 ppg 2004-05 ♦57.7 ppg 2007-08 * = program at Division III level

team (54.9 ppg.) and the 2004-05 team (57.6).

Allen Climbing Irish Points Ladder

Senior guard Charel Allen continues to make her way up Notre Dame's all-time scoring list, currently standing 13th with 1,296 points. Next up for Allen is Margaret Nowlin, who is in 12th place with 1,312 points from 2002-06.

What's more. Allen is 134 points away from moving into the top 10 on the Irish career scoring charts. The

1	ND Career Scoring List									
9.	Sheila McMillen (1995-99)	1,439								
10.	Niele Ivey (1996-01)	1,430								
11.	Shari Matvey (1979-83)	1,373								
12.	Margaret Nowlin (1988-92)	1,312								
13.	◆Charel Allen (2004-p)	1,296								

person currently holding down that 10th position? First-year assistant coach Niele Ivey, who had 1,430 points from 1996-2001.

Clutch When It Counts

Notre Dame is 36of-47 (.766) from the free throw line in the final two minutes (plus overtime) this season. Leading the way is sophomore guard Ashley Barlow, who is 6-of-6 this year and 16-of-18 (.889) in her career when toeing the line down the stretch.

ND Free Throws In Final 2 Minutes + OT											
Barlow	6-6	1.000									
Peters	2-2	1.000									
Tsipis	5-6	.833									
Mallory	6-8	.750									
Lechlitner	3-4	.750									
Bruszewski	7-10	.700									
Allen	4-6	.667									
Gaines	3-5	.600									
TOTAL	36-47	.766									

Fellow sophomore guard Melissa Lechlitner also has been solid from the stripe in crunch time during her career, going 12-of-15 (.800), including 3-of-4 this season.

Polling Station

Notre Dame is ranked 17th in this week's Associated Press Top 25 poll, dropping three spots from its season-high perch in the previous two surveys. The No. 14 ranking was the highest for the Irish in the media poll since the week of Jan. 2, 2006, when they were ranked 12th prior to losses at St. John's (66-63) and home vs. Seton Hall (74-61).

Notre Dame now has been ranked in the AP poll for 150 weeks during the program's history, with every one of those appearances coming in the Muffet McGraw era. Mc-Graw currently ranks 14th among all active NCAA Division I head coaches for weeks in the AP poll, and also stands 25th all-time in that category.

The Irish also are

AP Poll Appearances

A	ctive D-I Coacr	ies
1.	Summitt (Tenn)	533
2.	Landers (UGa)	425
3.	Stringer (RU)	367
13.	Blair (TAMU)	182
14.	♦McGraw (ND)	150
15.	Larry (ODU)	134

All-	Time D-I Coac	hes
1.	Summitt (Tenn)	533
2.	Landers (UGa)	425
3.	Conradt (Texas)	395
	Blair (TAMU)	182
24.	Washington (KU)	176
25.	◆McGraw (ND)	150
NOT	E: totals through Jan. 1	4 poll

in the ESPN/USA Today coaches poll for the 10th consecutive week, placing 15th, down a spot from its season-high No. 14 ranking the previous two weeks. That was the highest poll position for Notre Dame in two years, when the Irish were tabbed 12th by the coaches prior to the aforementioned losses to St. John's and Seton Hall.

More Polling Data

Notre Dame head coach Muffet Mc-Graw is one of 22 people in NCAA Division I women's basketball history who have both played for and coached a team that has appeared in the Associated Press Top 25 poll. Besides her 150 AP poll appearances while coaching at Notre Dame, Mc-Graw was the starting point guard at Saint Joseph's (Pa.) as a senior in 1977, helping the Hawks rise to No. 3 in the nation.

AP Poll Appearances As Player & Coach (active coaches only)

June Daugherty (Wash. St.) Nell Fortner (Auburn) Wendy Larry (ODU) Joanne McCallie (Duke) Kathy McConnell-Miller (CU) ♦Muffet McGraw (ND) Kim Mulkey (Baylor) Kathy Olivier (UCLA) Bev Smith (Oregon) Dawn Staley (Temple) Charli Turner Thorne (Ariz. St.)

NOTES: only current teams listed AP poll with current teams except Daugherty (did so at Washington) .. Larry and Smith are coaching at their alma maters.

Of the 22 people on this elite list, 11 are currently head coaches at the NCAA Division I level.

Start Me Up

Notre Dame's 13-2 start matched the secondbest 15-game mark in the program's 31-year history. In 2000-01, the Irish opened with 23 consecutive victories, en route to their first-ever No. 1 ranking and eventually, the program's first national championship.

The last time Notre Dame got off to a 13-2 start was the 2004-05 season, when the Irish

won their first seven games (including the Preseason WNIT title) before a Dec. 2 overtime loss to 15thranked Michigan State.

Best 15-Ga	me Records
15-0	2000-01
♦13-2	five times
(most recer	ntly: 2007-08)

Notre Dame (which rose as high as third in the national polls that season) then reeled off six more wins before suffering consecutive loss at Villanova (59-54) and home vs. No. 16 Connecticut (67-50). However, the Irish rebounded with a 10-game win streak, finishing the year at 27-6 and advancing to the second round of the NCAA Tournament.

Notre Dame posted a 13-2 record on three other occasions, also doing so in 1999-2000 (27-5, NCAA Sweet 16), 1998-99 (26-5, NCAA second round) and 1977-78 (13-4, program's first varsity season when playing at AIAW Division III level).

We're Going Streaking!

Notre Dame's 10-game win streak from Nov. 20-Jan. 2 was its longest since a similar 10-game run from Jan. 16-Feb. 15, 2005. The Irish now have amassed 10 double-digit win streaks in program history (eight in the Muffet McGraw era), led by the school-record 23-game suc-

S

Notre Dame also won six consecutive road games earlier this season (Nov. 20-Jan. 2). That was the longest run for the Irish away from the Joyce

	uble-Digit g Streaks
23	2000-01
20	1999-00
15	1990-91
12	1989-90
11	1998-99
♦10	five times
(most rece	ntly: 2007-08)

Center since a 10-game run from Nov. 17, 2000 to Feb. 14, 2001, a streak that ended with a 54-53 loss at No. 11/14 Rutgers (one of only two defeats for the Irish on their run to the NCAA title).

No Easy Road

Notre Dame has always played a difficult schedule, using it as a means of preparation for future tests in both the BIG EAST Conference and the postseason. However, this year's slate could be one of the more rugged ones in recent memory.

With the addition of Maryland to the docket in the Preseason WNIT semifinals (75-59 loss on Nov. 16), the Irish now will face four of the top five teams in the latest Associated Press poll. Besides the Terrapins (currently No. 4), Notre Dame also has or will play No. 1 Connecticut (Jan. 27 at the Joyce Center), No. 2 Tennessee (lost 87-63 on Jan. 5 at the Joyce Center) and No. 5 Rutgers (Feb. 19 in Piscataway, N.J.). Three of the top four teams in the poll have combined to win five of the past six national championships, with Tennessee currently holding the hardware after defeating Rutgers in last year's title game.

Game #17 Recap: Villanova

Freshman forward Devereaux Peters finished with a season-high 15 points, seven steals and three blocked shots, and No. 17/15 Notre Dame forced Villanova into a season-high 24 turnovers en route to a 69-58 victory Wednesday night at the Joyce Center.

Peters entered the game at 15:47 of the first half, grabbed her first steal 20 seconds later and scored her first basket just 29 seconds after

The Irish (14-3, 2-1 BIG EAST) went ahead 43-34 when Peters caught a pass inside from senior guard Tulyah Gaines and banked it in with 15:52 left. The Wildcats (11-6, 1-3) twice cut the lead to five points and had chances both times to cut it to three, but couldn't do it.

The Irish extended the lead to 62-52 when sophomore guard Ashley Barlow, who led the Irish with 16 points, converted on a three-point play with 4:20 left, and went ahead 68-55 when Peters made a pair of free throws with 67 sec-

Senior guard Charel Allen added 13 points for the Irish and junior guard Lindsay Schrader finished with 12 and a game-high eight rebounds. The Irish shot 54 percent for the game and were 17-of-18 from the free throw line.

Laura Kurz, sister of Notre Dame men's basketball captain Rob Kurz, led the Wildcats with 20 points. Stacie Witman had 14 points for Villanova, Lisa Karcic had 11 and Siobhan O'Connor added 10. The Wildcats hit five threepointers in a row in the first half to keep the game close.

Noting The Villanova Game

- Notre Dame improves to 15-8 all-time against Villanova and wins back-to-back series games vs. the Wildcats for the first time since a series-long six-game winning streak from 1998-2000.
- The Irish have scored 65+ points in their last three games against Villanova after failing to do so in the previous seven contests.
- Notre Dame has forced a combined total of 44 Villanova turnovers in its last two games against the Wildcats; VU came into this year's game leading the nation in fewest turnovers (11.2 per game).
- Villanova's 24 turnovers were its highest giveaway mark since Dec. 1, 2001, when the Wildcats had 26 turnovers in a 43-35 loss at Big 5 rival Temple.
- The Irish shot a season-best .944 (17-of-18) from the foul line, just missing the school record for free throw accuracy (18-of-18 at Valparaiso on Nov. 30, 2004).
- Notre Dame bounced back extremely well from a season-low .245 field goal percentage at No. 16 West Virginia, with its .543 percentage against Villanova marking the seventh time this season the Irish have shot better than 50 percent from the floor (first since a .529 mark on Dec. 29 vs. Saint
- Notre Dame collected just 25 rebounds, its lowest total since March 5, 2006, when they had 23 boards in a BIG EAST Championship quarterfinal loss to No. 7 Connecticut.
- Villanova's 21 rebounds are the fewest for a Notre Dame opponent since Jan. 4, 2006, when St. John's also had 21 boards in a 66-63 upset win over the visiting Irish.
- Notre Dame notched at least 15 steals for the seventh time this season and first since collecting 18 thefts at Richmond on Jan. 2.
- Freshman forward Devereaux Peters tallied a season-high seven steals, the most for an Irish player since Jan. 30, 2005, when Megan Duffy also had seven thefts in a 65-59 win at No. 9/10 Connecticut; in addition, Peters' seven steals tie for the fifth-most by an Irish player in Joyce Center history, a mark most recently attained by Duffy, who had seven steals against Colorado State on Nov. 22, 2004.
- Junior guard Lindsay Schrader had a perfect shooting night (12 points on 5-5 FG, 2-2 FT) en route to her highest scoring night since a 17-point, 12-rebound effort on Dec. 5 at Bowling Green; yet it wasn't Schrader's best career shooting performance, as she went 6-of-6 from the field (13 points) on Dec. 4, 2005 at Wisconsin.

Irish Picked Fifth In BIG EAST Poll

Notre Dame was projected to finish fifth in the BIG EAST Conference this season, according to a preseason vote of the league's 16 head coaches that was announced Oct. 25 during BIG EAST Women's Basketball Media Day at the ESPNZone in New York City. The Irish collected 165 points, with Connecticut (15 first-place

Notre Dame head coach Muffet McGraw announced Nov. 14 that three of the country's top high school studentathletes have chosen to continue their academic and athletic careers with the Irish, each signing a National Letter of Intent to attend Notre Dame beginning in the fall of 2008. Natalie Novosel (last name pronounced KNOW-vuh-sell), a 5-11 guard from Lexington, Ky. (Lexington Catholic High School), Erica Solomon, a 6-2 power forward from Oak Park, Mich. (Detroit Country Day School) and **Kellie Watson**, a 6-2 small forward from Ionia, Mich. (Ionia High School) all committed to the Irish during the early signing period.

All three student-athletes are rated among the top 35 players in the country by various national recruiting services. The four major recruiting outlets all have ranked this year's Irish class among the top 25 in the nation (peaking at eighth by Dan Olsen Collegiate Girls Basketball Report) with an average ranking of 15th. As a result, Notre Dame now has fielded a Top 25 recruiting class for the 12th consecutive year, a streak only two other schools (Connecticut and Tennessee) can match.

A capsule look at the three newest additions to the Notre Dame women's basketball program follows:

NATALIE NOVOSEL, 5-11, Guard

(Lexington, Ky./Lexington Catholic HS) Statistics/Records: 17.9 ppg., 8.5 rpg., 4.4 apg., 3.8 spg., .583 FG% (13th in state), .787 FT% (20th in state) last season at Lexington Catholic High School in Lexington, Ky. ... began playing on LCHS varsity as an eighth-grader \ldots has led team to state titles in 2005 and 2006 ... team posted 36-1 record in 2004-05 and was ranked as high as sixth in USA Today Super 25 poll: team went 35-1 in 2005-06 and peaked at third in USA Today Super 25 poll ... team compiled 30-4 record last season before being upset in regional title game ... posted career single-game highs of 31 points, 15 rebounds, 11 steals and nine assists during her prep tenure ... averaged 12.4 points and 6.1 rebounds per game as a sophomore ... played for Tennessee Flight Silver AAU squad (formerly coached by Matt Insell) that won a pair of titles this past summer - prestigious End of the Trail tournament in Oregon City, Ore., (Novosel hit two free throws with six seconds left to seal semifinal win), and Midwest Showdown in Mason, Ohio.

Awards/Honors: Ranked 32nd in nation by All-Star Girls Report ... ranked 43rd in nation/four-star player (13th among guards) by Hoopgurlz.com ... ranked 47th in nation by Blue Star Basketball ... ranked 71st in nation (11th among off-guards) by Dan Olson Collegiate Girls Basketball Report ... two-time Street & Smith's preseason honorable mention All-American ... two-time all-state selection ... preseason candidate for 2008 Kentucky Miss Basketball.

ERICA SOLOMON, 6-2, Power Forward

(Oak Park, Mich./Detroit Country Day)

Statistics/Records: 15.0 ppg., 12.0 rpg., 5.0 bpg. as a sophomore at Detroit Country Day School in Beverly Hills, Mich. ... limited much of last season while recovering from knee injury (torn ACL in February 2006) ... not often seen by recruiting services because Michigan had fall basketball season prior to 2007-08

Awards/Honors: Ranked 18th in nation (fifth among power forwards) by Dan Olson Collegiate Girls Basketball Report ranked 52nd in nation by Blue Star Basketball ... ranked 68th in nation by All-Star Girls Report ... ranked 70th in nation/four-star player (seventh among posts) by Hoopgurlz.com two-time Street & Smith's preseason honorable mention All-America selection ... three-time all-state selection (first team in 2006) ... three-time all-county selection ... adidas Top Ten Camp Upperclass All-Star (2007) ... helped team to Class B state title as a freshman in 2004-05 ... team has been ranked nationally in *USA Today* Super 25 poll each of her three seasons to date ... preseason candidate for 2008 Michigan Miss Basketball ... played AAU ball with Motor City Suns, coached by Willie Riley

KELLIE WATSON, 6-2, Small Forward (Ionia, Mich./Ionia HS)

Statistics/Records: 19.0 ppg., 8.0 rpg., 3.0 bpg., .486 FG% during three-year prep career at Ionia High School in Ionia, Mich. ... averaged 23.9 points, 8.5 rebounds and 3.0 blocks per game last season despite playing only 14 games due to shoulder surgery (since recovered completely) ... owns school record for career points (1,160 entering senior season) and points in a single game (41) ... led state of Michigan in three-point percentage as a freshman (.452) ... once scored 52 points in Michigan 11U AAU game ... not often seen by recruiting services because Michigan had fall basketball season prior to 2007-08 ... also a standout softball player who holds single-season school records for doubles (86) and triples (27).

Awards/Honors: Ranked 35th in nation (sixth among small forwards) by Dan Olson Collegiate Girls Basketball Report . 2006 Lansing State Journal Player of the Year Lansing State Journal Dream Team ... three-time all-state selection ... three-time all-city choice ... three-time all-conference honoree ... preseason candidate for 2008 Michigan Miss Basketball ... also lauded for her play on the softball diamond, as two-time all-state, three-time all-city and threetime all-conference pick.



Academics



Notre Dame Student-Athletes Rank Among Nation's Best

Eighteen of 22 athletics programs at the University of Notre Dame compiled graduation rates of 100 percent, and none were below 90 percent, according to the third year of Graduation Success Rate measurements developed by the NCAA and released Oct. 3.

None of the 120 Division I-A football-playing programs in the country had a higher percentage of 100 GSR scores than did Notre Dame with its .818 figure.

NCAA figures showed that, among Notre Dame's men's sports, baseball, cross country/track, fencing, ice hockey, soccer, swimming and tennis achieved 100 percent GSR scores. Lacrosse scored 97 percent, football scored 93 percent, golf was 91 percent and basketball was 91 percent. The same seven Irish men's programs also scored 100 percent in both the 2005 and 2006 data.

All 11 Irish women's programs posted a GSR of 100 percent — basketball, cross country/frack, fencing, golf, lacrosse, rowing, soccer, softball, swimming, tennis and volleyball. That's one more perfect score than a year ago for the Irish women, after soccer scored a 94 percent GSR in 2006.

Rowing, like men's lacrosse, was included for the first time last year in 2006 for Notre Dame, because the University offered grants in aid during the years covered in the survey. Beyond rowing, the other nine Irish women's programs earning 100 percent ratings in 2006 also earned 100 percent figures in 2005.

In 2005, among the 119 NCAA Division I-A football-playing institutions, Notre Dame had the highest percentage of its sports with 100 percent scores, with a 800 figure (16 of 20). The 2006 data put Notre Dame's percentage at .773 (17 of 22), to rank second behind the U.S. Naval Academy. The 2007 data put Notre Dame's percentage at .818 (18 of 22), which again ranks number one.

The GSR was created two years ago by the NCAA to more accurately reflect actual graduation rates by including transfer data in the calculation. The graduation rate methodology used by the Department of Education counts all student-athletes who transfer from or leave an institution for any reason as non-graduates from their initial school, even if they leave in good academic standing.

The 2007 national GSR for Division I-A is 77 percent, the same as a year ago (up one percent from 76 in 2005).

The 2007 GSR data is based on entering classes from 1997 to 2000. The 2006 GSR data was based on entering classes from 1996 to 1999. The 2005 first-year GSR data was based upon the entering classes from 1995 to 1998.

Academic All-Americans

Entering the 2007-08 academic year, Notre Dame ranks second in the nation with 193 Academic All-America® selections, including 10 last year alone. The Academic All-America® Program is administered by the College Sports Information Directors of America (CoSIDA), whose membership votes on the award winners, and the program is sponsored this year by ESPN The Magazine.

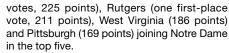
The Notre Dame women's basketball program has produced five Academic All-America® honorees in its 31-year history, with those five players winning a total of seven citations. In addition, two-time first-team Academic All-America® pick **Ruth Riley** was tapped as the 2001 Academic All-America® Women's Basketball Team Member of the Year, as well as the Academic All-America® Team Member of the Year. Riley also is one of only 10 student-athletes in Notre Dame history to earn All-American and Academic All-America® honors twice in her career.

In 2006, **Megan Duffy** was named a first-team Academic All-America® selection, becoming the second Irish player ever to attain that distinction. Duffy graduated in May 2006 with a 3.576 grade-point average (GPA) and a degree in psychology and computer applications from Notre Dame's College of Arts and Letters. She also garnered Dean's List honors in four of her final five semesters (spring 2004, fall 2004, spring 2005, fall 2005).

ND Women's Basketball Academic All-Americans

IND WOMEN'S DUSKELDUM F	ACAGEMIC All-Americans
Megan Duffy	2006 (First Team)
Maggie Lally	1980, 1981 (Second Team)
Shari Matvey	1981 (Second Team)
Ruth Riley	2000, 2001* (First Team)
Mary Beth Schueth	1983 (Second Team)

^{* =} also Academic All-America® Women's Basketball Team Member of the Year and Academic All-America® Team Member of the Year



Senior guard **Charel Allen** was one of 11 players selected to this year's Preseason All-BIG EAST Team. Allen averaged a team-high 17.0 points and 6.2 rebounds per game last season and ranked second in the BIG EAST with 19.3 points per game in league play. She went on to earn first-team all-BIG EAST and honorable mention All-America laurels. while helping the Irish go 20-12 and reach the second round of the NCAA Tournament.

Half And Half

During the past eight seasons, Notre Dame has been nearly unbeatable when it has the lead at halftime. The Irish are 136-12 (.919) since the start of the 2000-01 campaign when they go into the dressing room with the lead, including wins in 64 of their last 70 such contests. Notre Dame has opened this season with 12 victories in as many games after taking the lead to the locker room.

The Best Offense Is A Good Defense...

During the past 13 seasons, Notre Dame has discovered that a solid defensive effort can almost certainly guarantee a victory. In fact, since the beginning of the 1995-96 season (Notre Dame's first in the BIG EAST Conference), the Irish have a 180-11 (.942) record when they hold their opponents to less than 60 points in a game.

Notre Dame is 12-1 this year when holding opponents below 60 points, with No. 16 West Virginia the lone exception (56-50 on Jan. 13).

...But Sometimes You Have To Score If You Want To Win

Not resting solely on its defensive laurels, Notre Dame also seemingly has found the magic mark when it comes to outscoring its opponents. During the past 13 seasons (1995-96 to present), the Irish are 109-3 (.973) when they score at least 80 points in a game. The only blemishes on that record are a pair of overtime losses to Texas A&M (88-84) and Michigan State (87-83) in 1995 and a 106-81 loss to Connecticut in 1998.

Notre Dame has won all nine games this season when it reaches the 80-point mark.

Now That's A Home Court Advantage

One of the hallmarks of Notre Dame's success has been its stellar play at home. In fact, the Irish have been virtually untouchable at home in recent years, winning 157 of their last 176 games (.892) at the 11,418-seat Joyce Center, including winning streaks of 51 and 25 games in that span. Notre Dame also has an 88-13 (.871) record in BIG EAST Conference play at the Joyce Center, sporting a 31-game league winning streak at home before it ended with a 48-45 loss to Villanova in the '02 home finale.

The Irish have been particularly strong when it comes to non-conference games at home, winning 71 of their last 77 non-BIG EAST contests (.922) at the Joyce Center, dat-

ing back to the 1994-95 season. Four of the losses in that span came at the hands of Big Ten Conference opponents — Wisconsin in 1996 (81-69), Purdue in 2003 (71-54), Michigan State in 2004 (82-73, ot) and Indiana in 2006 (54-51) — with the other two defeats coming to Tennessee (62-51 in 2005; 87-63 in 2008). The Purdue loss also snapped a 33-game nonconference home winning streak which began after the UW setback.

Since its inaugural season in 1977-78, Notre Dame has played all of its games at the Joyce Center, posting a 307-80 (.793) record at the venerable facility. Three times (1999-2000, 2000-01 and 2003-04), the Irish went a perfect 15-0 at home, setting a school record for home wins in a season. For the third time in four years, and the second consecutive season, Notre Dame will equal the most regular-season home games (16) in school history. However, in 2004-05, the Irish played host to all four rounds of the Preseason WNIT before its regular 12-game home slate began. Notre Dame also played two Preseason WNIT games at home this season, in addition to its previously-scheduled 14-game Joyce Center docket.

Notre Dame On The Small Screen

Notre Dame will have a school-record 22 regular-season games televised during the upcoming 2007-08 season. Highlighting this year's television schedule are nine nationally-televised Irish women's basketball contests, including one appearance on CBS (Jan. 5 vs. Tennessee), four games on the ESPN family of networks,

TV Outlets For Jan. 19 ND-Georgetown Game

Live
BIG EAST.tv (\$3.95 PPV)
ESPN FullCourt
SportsNet New York
Catch 47 (Tampa)
Ohio News Network
Cox Sports TV (New England)
Cox Sports TV (LA, FL, TX)

Delayed (all times ET) Time Warner Syr. (Sat. 6 pm) WHME-TV (Sat. 7 pm) MASN (Sun. Noon) Time Warner Wis. (TBA)

and another four contests on CSTV.

In addition, Notre Dame has expanded its broadcast reach globally on the Internet. All Irish home games (11 regular-season, two exhibition) that have not been selected for commercial TV coverage will be televised live on the official Notre Dame athletics web site, *UND.com*.

This year's TV slate continues a recent trend that has seen the Irish become a regular fixture on television. Since the start of its 2000-01 NCAA championship season (and including this year's broadcasts to date), Notre Dame now has played in 104 televised games, including 56 that were broadcast nationally.

Oh Captain, My Captain

Senior guards **Charel Allen, Tulyah Gaines** and **Amanda Tsipis** are team captains for the 2007-08 season. Gaines is in her second year as a captain for the Irish, while Allen and Tsipis are first-time captains. All three players received the captain's honor through a vote of their teammates prior to the season.



Joyce Center Arena Renovation On Tap

On Oct. 3, 2007, Notre Dame announced that construction on the Jovce Center arena addition and renovation will begin in September 2008. The University has selected the architects for the project, and they currently are in the process of completing final design plans.

The first phase of the project, to begin next September, involves construction of a new three-story structure at the south end of the arena. That structure will include a new twostory lobby, the Notre Dame ticket operations (approximately 4,500 square feet) and a varsity shop to sell apparel and souvenirs (approximately 3,000 square feet), in addition to a new club seating and hospitality area.

Replacement of the Joyce Center arena seating, including installation of chair-back seating throughout the arena, is expected to take place after the University's Commencement Exercises in May 2009. The project is scheduled for completion in January 2010. The arena is expected to re-open by mid-October 2009, in time for the start of the men's and women's basketball seasons and the end of the women's volleyball season.

The University announced last October that this \$26.3 million project had received a \$12.5 million leadership gift from Notre Dame alumnus and Trustee Philip J. Purcell III. A month later, another major gift of \$5 million from Notre Dame graduate Vincent J. Naimoli was announced.

The arena will be named Purcell Pavilion at the Joyce Center — and the new club/hospitality area and two outdoor patios will be named for the Naimoli family.

Irish Fans Crave A Big Mac Attack

Notre Dame has introduced a new promotion this season, offering fans a coupon for a free Big Mac from South Bend-area McDonald's restaurants if the Irish score at least 88 points in a game. The coupons are issued at the Joyce Center gates as fans leave the arena following the game.

This season's burger watch already is at six, as the Irish have hit the 88-point mark in exhibition wins over Southern Indiana and Hillsdale, as well as regular-season victories over Miami (Ohio), Boston College, Canisius and Valparaiso.

It's probably also not a surprise that the Notre Dame player with the most "Big Mac

baskets" this season has the same initials as that of the tasty burger - freshman guard Brittany Mallory, who has sent the crowd home happy (and presum-

ND's "Big Mac Baskets" So. Indiana Williamson FG Hillsdale Mallory FT Miami (Ohio) Barlow FG Boston Coll. Mallory FG Canisius Mallory 3FG Valparaiso

ably with full bellies) four times, including each of the past three games that the Irish have scored 88 points at home.

A Friend In Need

Prior to Wednesday's game vs. Villanova, a moment of prayer was held at the Joyce Center in support of longtime Irish women's basketball fan and Notre Dame Office of Information Technologies employee Patricia McAdams. Patricia was severely injured on Jan. 13 when she stopped on a highway outside Fort Wayne, Ind., to help a fellow motorist and was then struck by a car. Patricia, who had been returning from Notre Dame's game at West Virginia earlier that day, remains in critical but stable condition.

A loyal supporter of the Irish for many years, Patricia has assisted Notre Dame's coordinator of basketball operations Stephanie Menio with numerous marketing and promotional activities, and also coordinated regular bus trips for fans to see the Irish on the road.

Supporters desiring to send get-well cards to Patricia are asked to mail them to: Patricia McAdams, Parkview Hospital STICU, Room 1110, 2200 Randallia Dr., Fort Wayne, IN

Donations (including flowers) on behalf of Patricia and her family may be made to: Ashley Fire Department, c/o Chief Micah Liby, P.O. Box 349, Ashley, IN 46705. Patricia and her family are grateful for the quick response by the emergency medical technicians from the Ashlev Fire Department, who were the first on the scene after the accident.

Promotional Corner

Here's a rundown of some upcoming promotions and giveaways at future Notre Dame women's basketball games this season. Tickets may be purchased in advance at the Irish athletics ticket office (second floor of the Joyce Center through Gate 1; 574-631-7356), on game day at the Gate 10 ticket windows of the Joyce Center, or via the Internet at Notre Dame's official athletics web site (UND.com). Please note - additional promotions and giveaways may be added at a later date, so consult the Notre Dame promotions web site (www.notredamepromotions.com) for the latest information:

Jan. 22 vs. DePaul - Dance, Dance, Dance ... Midweek Mania (buy one ticket, get one free) ... Irish women's basketball pizza cutters to first 1,000 fans, courtesy of Crocs ... post-game autograph session courtside with selected Notre Dame play-

Next Game: DePaul

The Irish open a three-game homestand Tuesday at 8 p.m. (ET) when they welcome No. 23/22 DePaul to the Joyce Center for the first of two matchups between the teams this season. The game will be televised live to a national cable audience on CSTV, the second of four appearance for Notre Dame on that network this season.

The Blue Demons (13-3, 2-1) reeled off 10 consecutive wins to open the season, then stumbled briefly with three losses in four games, before righting themselves with backto-back wins in the past week. DePaul will visit Marquette Saturday afternoon (playing opposite Notre Dame and Georgetown on the BIG EAST-Regional Sports Networks Game of the Week package) before coming to South Bend.

The Notre Dame women's basketball team has always been a leader when it comes to giving back to the community. In fact, during the 2006-07 academic year, Irish women's basketball players and coaches combined for more than 400 service hours in such diverse activities as reading to grade-school children, home construction and rehabilitation (through Habitat for Humanity and Christmas in April), motivational speaking, basketball clinics and visits to pediatric cancer patients at local hospitals.

Even with all the focus on its strong performance on the court this season, the Notre Dame women's basketball team has taken time to give back to the northern Indiana community as well. On Dec. 20, head coach Muffet McGraw and the Irish held their first-ever "Dish For The Holidays" food drive. All of the Irish players and coaches manned various entrances to the Notre Dame campus that morning, collecting non-perishable food items and monetary donations that were presented to the Food Bank of Northern Indiana later in the day. In addition to eight full cartons of food (close to 4,000 pounds), the Irish also collected \$646 to help others in need around Michiana during the holidays.

Notre Dame women's basketball players and coaches also are available to speak and/or participate at community functions as their schedules permit. For more information, or to arrange for an appearance by an Irish women's basketball personality, contact coordinator of basketball operations Stephanie Menio by phone at (574) 631-3589 or by e-mail at menio.1@nd.edu.







Notre Dame on the 2007-08 BIG EAST Conference and NCAA statistical leaderboards

Individual Statistics							
		В	IG EAST - All Games		NCAA Division I	BIG EA	ST - Conference Games
Category			Leader	Rank	Leader	Rank	Leader
Scoring (Top 30 BIG EAST / To	p 50 NC	(AA					
Charel Allen	14.3	16	23.0, Angel McCoughtry, UL	_	26.3, Amber Holt, Middle Tenn.	16.7, t-5	29.7, Shavonte Zellous, PITT
Ashley Barlow	12.1	27				_	
Assists (Top 15 BIG EAST / To	p 30 NC	AA)					
Tulyah Gaines	3.76		7.24, Patrika Barlow, UL		9.0, Claire Faucher, Portland State	_	6.00, three tied
Assist/Turnover Ratio (Top 15 l	BIG EAS	T / Top	30 NCAA)				
Tulyah Gaines	1.68	9	2.60, Deirdre Naughton, DPU	68	3.54, Tara Miller, Butler	_	4.00, Xenia Stewart, PITT
Steals (Top 15 BIG EAST / Top	30 NCA	A)					
Ashley Barlow	2.12	t-10	4.65, Angel McCoughtry, UL	_	4.8, Angel McCoughtry, Louisville	2.67, t-5	
Devereaux Peters	2.00	t-13		_		3.67, 1	3.67, Devereaux Peters, ND
Tulyah Gaines	1.65					2.33, t-9	
Blocked Shots (Top 15 BIG EA	ST / Top	30 NC	CAA)				
Devereaux Peters	2.24	1	2.24, Devereaux Peters, ND	37	5.1, Louella Tomlinson, Saint Mary's	2.00, 5	3.00, Chelsea Cole, PITT
Erica Williamson	1.06					1.33, t-13	
Field Goal Percentage (Top 15	BIG EAS	ST / To	p 30 NCAA)				
Devereaux Peters	.532	10	.618, Tina Charles, UCONN	_	.717, Liz Sherwood, Vanderbilt	_	
Ashley Barlow	.500	t-14		_		_	
Charel Allen	.493	_		81		_	
Lindsay Schrader	.472					.556, 6	.684, Keshia Hines, UL
Free Throw Percentage (Top 1	5 BIG EA	IST / T	op 30 NCAA)				
Ashley Barlow	.857	t-5	.945, Kia Wright, STJ	46	.952, Gabrielle Cottrell, Manhattan	1.000, t-1	1.000, four tied
Charel Allen	.826	9		_		.824, t-13	
Devereaux Peters	.806					1.000, t-1	1.000, four tied
Three-Point Field Goal Percent	tage (Top	15 BI	G EAST / Top 30 NCAA)				
Brittany Mallory	.254		.476, Maria Getty, VU		.504, two tied	.417, 14	.667, Shavonte Zellous, PITT
Offensive Rebounds (Top 15 B	IG EAST						
Lindsay Schrader	2.24		4.80, Noteisha Womack, SHU		not kept	3.33, t-8	5.00, Marcedes Walker, PITT
Minutes Played (Top 30 BIG E	AST)						
Charel Allen	29.24	27	37.88, Jill Stephens, UC		not kept	36.00, 7	39.67, Kia Wright, STJ

BIG EAST statistics (through games of Jan. 18) NCAA statistics out of 326 Division I teams (through games of Jan. 13)

bold = BIG EAST leader OR NCAA Top 20

Team Statistics

	BIG EAST - All Games				NCAA Division I	BIG EA	ST - Conference Games
Category		Rank	Leader	Rank	Leader	Rank	Leader
Scoring Offense	77.9	3	83.8, DePaul	7	90.6, North Carolina	67.0, 6	89.3, Pittsburgh
Scoring Defense	57.7	7	44.4, Connecticut	49	43.4, Connecticut	62.7, 7	51.2, Rutgers
Scoring Margin	+20.2	2	+38.9, Connecticut	6	+41.1, Connecticut	+4.3, 5	+28.2, Connecticut
FT Percentage	.735 (247-336)	3	.784, Villanova	69	.827, Idaho State	.821, 1	.821, Notre Dame
FG Percentage	.466 (513-1101)	3	.507, Connecticut	17	.513, Connecticut	.425, 6	.487, Pittsburgh
FG Pct. Defense	.379 (351-925)	9	.298, Connecticut	67	.293, Connecticut	.421, 12	.349, Rutgers
3-Point FG Pct.	.287 (52-181)	15	.380, Villanova		.446, Green Bay	.323, 9	.417, Pittsburgh
3-Point FG Pct. Def.	.335 (81-242)	14	.202, Connecticut		not kept	.342, 11	.229, Syracuse
3-Point FG Made	3.06	16	10.35, Villanova	301	10.4, Villanova	3.33, 15	8.50, Connecticut
Rebounding	38.9	12	48.1, Connecticut		not kept	33.0, 14	51.2, Connecticut
Opponent Reboundir	ng 34.9	10	30.7, Connecticut		not kept	36.0, t-6	29.3, Connecticut
Rebounding Margin	+4.1	9	+17.4, Connecticut	74	17.5, Oklahoma	(-3.0), 10	+22.0, Connecticut
Offensive Rebounds	15.53	9	17.53, Syracuse		not kept	11.00, 13	19.00, Connecticut
Defensive Rebounds	23.41	14	31.00, Connecticut		not kept	22.00, 11	32.25, Connecticut
Blocked Shots	4.59	6	5.75, Connecticut	47	7.6, North Carolina	4.33, 4	6.33, Pittsburgh
Assists	16.18	5	22.31, Connecticut	27	22.8, Connecticut	10.00, 15	21.50, Connecticut
Steals	12.59	1	12.59, Notre Dame	16	15.1, North Carolina	12.00, 1	12.00, Notre Dame
Turnover Margin	+9.00	1	+9.00, Notre Dame		not kept	+3.00, 1	+3.00, Notre Dame
Turnover Average	14.18		not kept	6	11.2, Villanova		not kept
Assist/Turnover Rat	tio 1.14	4	1.47, Connecticut	7	1.55, Connecticut	0.53, 15	1.68, Pittsburgh
Personal Fouls	16.82		not kept	137	12.3, Tennessee-Martin		not kept

BIG EAST statistics (through games of Jan. 18)

NCAA statistics out of 326 Division I teams (through games of Jan. 13)

bold = BIG EAST leader OR NCAA Top 20







2007-08 University of Notre Dame Women's Basketball Results

Overall Record: 14-3 (Home: 8-1, Away: 6-2, Neutral: 0-0); BIG EAST Conference Record: 2-1

	Notre Dame Highs											
Date	ND NR	Opp NR	Opponent	Tim	e/Result	Streak	Record	BEC	Scorer	Rebounder	Assists	Attendance
Nov. 9	24/rv		(1) MIAMI (OHIO)	W	98-50	W1	1-0		Schrader-20	Williamson-9	Lechlitner-6	6,034
Nov. 13	23/25		(1) WESTERN KENTUCKY	W	78-59	W2	2-0		Barlow-18	Peters-8	Gaines-5	5,250
Nov. 16	23/25	3/3	(1) at Maryland	L	59-75	L1	2-1		Allen-16	Schrader-8	three with 2	5,596
Nov. 20	23/24		at Central Michigan	W	94-41	W1	3-1		Bruszewski-13	Barlow-11	two with 3	771
Nov. 24	23/24		BOSTON COLLEGE	W	88-58	W2	4-1		Schrader-16	Schrader-8	Allen-8	5,960
Nov. 27	22/23		CANISIUS	W	93-47	W3	5-1		Barlow-18	Barlow-7	Barlow-6	5,593
Dec. 2	22/23		MICHIGAN	W	77-46	W4	6-1		Allen-19	Allen-7	Allen-5	10,825
Dec. 5	16/20		at Bowling Green	W	86-84 (ot)	W5	7-1		two with 17	Schrader-12	Gaines-6	2,228
Dec. 8	16/20		at Purdue ^{B™}	W	61-48	W6	8-1		Barlow-22	Schrader-10	Allen-6	9,533
Dec. 12	17/17		VALPARAISO	W	94-56	W7	9-1		Barlow-19	two with 5	Lechlitner-7	5,791
Dec. 21	17/17		at IUPUI	W	67-44	W8	10-1		Allen-12	two with 7	Gaines-9	703
Dec. 29	16/16		SAINT FRANCIS (PA.)	W	82-39	W9	11-1		Williamson-16	two with 8	two with 5	6,405
Jan. 2	14/14		at Richmond	W	84-59	W10	12-1		Allen-18	Schrader-10	Schrader-4	1,136
Jan. 5	14/14	3/3	TENNESSEECBS	L	63-87	L1	12-2		Allen-17	Peters-8	three with 3	11,418 (c)
Jan. 8	14/14		 at Louisville^{CSTV} 	W	82-74	W1	13-2	1-0	Allen-26	Allen-9	two with 3	5,243
Jan. 13	14/14	16/16	 at West Virginia^{ESPNU} 	L	50-56	L1	13-3	1-1	Allen-11	Barlow-6	Gaines-3	2,542
Jan. 16	17/15		 VILLANOVA 	W	69-58	W1	14-3	2-1	Barlow-16	Schrader-8	three with 3	5,523
Jan. 19			 at Georgetown^{BETV} 	2 p	o.m. ET							
Jan. 22			 DePAUL^{CSTV} 	8 p	o.m. ET							
Jan. 27			 CONNECTICUT^{ESPN2} 	7 p	o.m. ET							
Jan. 30			 PROVIDENCE 	7 p	o.m. ET							
Feb. 2			 at Cincinnati 	3 p	o.m. ET							
Feb. 10			 PITTSBURGH^{ESPN2} 	2 p	o.m. ET							
Feb. 13			 MARQUETTECSTV 	7 p	o.m. ET							
Feb. 16			at Syracuse	7 p	o.m. ET							
Feb. 19			 at Rutgers^{CSTV} 	8 p	o.m. ET							
Feb. 24			 at DePaul^{ESPNU} 	1 p	o.m. CT							
Feb. 27			 SOUTH FLORIDA 	7 p	o.m. ET							
March 1			 SETON HALL 	2 p	o.m. ET							
March 3			• at St. John's	7 p	o.m. ET							
BIG EAS	T Champ	ionship (Ha	artford, Conn XL Center)									
March 8			BIG EAST First RoundBETV		TBA							
March 9			BIG EAST Quarterfinals ESPNU	J	TBA							
March 10	0		BIG EAST Semifinals ESPNU	6/8	p.m. ET							
March 1	1		BIG FAST Final ESPN2	7 r	o.m. FT							

NCAA Tournament — First & Second Rounds (Sites: Albuquerque, Baton Rouge, Bridgeport, College Park, Des Moines, Norfolk, Stanford and West Lafayette)

First Round ESPN/ESPN2 March 22-23 TBA Second Round ESPN/ESPN2 TBA March 24-25

NCAA Tournament - Regionals (Sites: Greensboro, New Orleans, Oklahoma City and Spokane)

March 29-30 Regional Semifinals ESPN/ESPN2 TBA Regional Finals ESPN/ESPN2 March 31-April 1 TBA NCAA Women's Final Four - Tampa, Fla. (St. Pete Times Forum) National Semifinals ESPN TBA April 6 National Championship ESPN April 8 **TBA**

• = indicates BIG EAST Conference game

(1) = Preseason WNIT (semifinalist)

(c) = indicates capacity crowd

NR = national ranking at tipoff (listed as Associated Press/ESPN-USA Today)

CBS = Game televised live on CBS

ESPN/ESPN2/ESPNU = Games to be televised live on ESPN, ESPN2 or ESPNU

CSTV = Games to be televised live on College Sports Television (CSTV)

BETV = Games to be televised live as part of BIG EAST regional package (check local listings)

BTN = Game televised live on Big Ten Network

Home games listed in ALL CAPS and played at Joyce Center (capacity 11,418)

2007-08 ATTENDANCE											
	Totals	Avg.	High								
All Games:	90,551	5,327	11,418 (1/5 - UT)								
Home:	62,799	6,978	11,418 (1/5 - UT)								
Away:	27,752	3,469	9,533 (12/8 - PUR)								
Neutral:	0		,								







2007-08 Notre Dame Women's Basketball Statistics — All Games Overall Record: 14-3 (Home: 8-1, Away: 6-2, Neutral: 0-0)

Player	GP-GS	MinAvg.	FG-A	Pct.	3FG-A	Pct.	FT-A	Pct.	OR	DR	Tot.	Avg.	PF-DQ	Α	Т	В	S	Pts.	Avg.
Allen, Charel	17-17	497-29.2	99-201	.493	7-27	.259	38-46	.826	25	62	87	5.1	21-0	48	31	7	30	243	14.3
Barlow, Ashley	17-17	418-24.6	70-140	.500	17-47	.362	48-56	.857	26	48	74	4.4	40-1	33	27	0	36	205	12.1
Schrader, Lindsay	17-16	441-25.9	75-159	.472	1-2	.500	24-43	.558	38	61	99	5.8	15-0	29	26	0	25	175	10.3
Peters, Devereaux	17-2	364-21.4	59-111	.532	0-0	.000	29-36	.806	41	50	91	5.4	55-3	17	32	38	34	147	8.6
Gaines, Tulyah	17-17	419-24.6	47-107	.439	2-7	.286	15-25	.600	6	29	35	2.1	33-0	64	38	0	28	111	6.5
Mallory, Brittany	16-0	277-17.3	35-108	.324	17-67	.254	17-20	.850	13	20	33	2.1	31-0	17	12	0	24	104	6.5
Williamson, Erica	17-6	218-12.8	37-74	.500	0-0	.000	26-40	.650	33	30	63	3.7	29-0	7	15	18	2	100	5.9
Lechlitner, Melissa	17-0	376-22.1	35-98	.357	6-26	.231	17-24	.708	5	20	25	1.5	20-0	46	28	0	19	93	5.5
Bruszewski, Becca	a 17-0	204-12.0	27-50	.540	1-2	.500	16-25	.640	21	22	43	2.5	27-0	7	16	3	8	71	4.2
D'Amico, Melissa	16-10	164-10.3	26-45	.578	0-0	.000	10-13	.769	16	21	37	2.3	13-0	4	11	12	7	62	3.9
Tsipis, Amanda	11-0	46-4.2	3-8	.375	1-3	.333	7-8	.875	2	5	7	0.6	2-0	3	4	0	1	14	1.3
Team									38	30	68	4.0			1				
Notre Dame	17	3425	513-1101	.466	52-181	.287	247-336	.735	264	398	662	38.9	286-4	275	241	78	214	1325	77.9
Opponents	17	3425	351-925	.379	81-242	.335	198-281	.705	223	370	593	34.9	299-4	194	394	56	114	981	57.7

Deadball Rebounds: Notre Dame 45, Opponents 34

Score by Periods	1st	2nd	ОТ	Total
Notre Dame	634	679	12	- 1325
Opponents	481	490	10	- 981

2007-08 Notre Dame Women's Basketball Statistics — BIG EAST Games Overall Record: 2-1 (Home: 1-0, Away: 1-1)

Player	GP-GS	MinAvg.	FG-A	Pct.	3FG-A	Pct.	FT-A	Pct.	OR	DR	Tot.	Avg.	PF-DQ	Α	Т	В	s	Pts.	Avg.
Allen, Charel	3-3	108-36.0	17-39	.436	2-6	.333	14-17	.824	2	11	13	4.3	3-0	3	13	1	5	50	16.7
Barlow, Ashley	3-3	81-27.0	9-23	.391	2-7	.286	8-8	1.000	3	9	12	4.0	5-0	5	9	0	8	28	9.3
Schrader, Lindsay	3-2	81-27.0	10-18	.556	0-0	.000	6-9	.667	10	9	19	6.3	2-0	2	5	0	1	26	8.7
Peters, Devereaux	3-2	57-19.0	7-12	.583	0-0	.000	9-9	1.000	2	12	14	4.7	14-2	2	7	6	11	23	7.7
Williamson, Erica	3-2	45-15.0	6-12	.500	0-0	.000	8-10	.800	6	4	10	3.3	6-0	0	4	4	0	20	6.7
Gaines, Tulyah	3-3	85-28.3	8-18	.444	0-1	.000	3-4	.750	0	6	6	2.0	8-0	9	10	0	7	19	6.3
Mallory, Brittany	3-0	46-15.3	5-13	.385	5-12	.417	0-0	.000	0	0	0	0.0	7-0	3	2	0	2	15	5.0
Bruszewski, Becca	a 3-0	33-11.0	2-7	.286	1-2	.500	5-6	.833	3	3	6	2.0	6-0	1	3	0	0	10	3.3
Lechlitner, Melissa	3-0	57-19.0	4-16	.250	0-3	.000	2-4	.500	2	4	6	2.0	4-0	5	4	0	2	10	3.3
D'Amico, Melissa	2-0	7-3.5	0-2	.000	0-0	.000	0-0	.000	0	2	2	10.0	0-0	0	0	2	0	0	0.0
Team									5	6	11	3.7							
Notre Dame	3	600	68-160	.425	10-31	.323	55-67	.821	33	66	99	33.0	55-2	30	57	13	36	201	67.0
Opponents	3	600	72-171	.421	13-38	.342	31-53	.585	46	62	108	36.0	53-1	30	66	15	25	188	62.7

Deadball Rebounds: Notre Dame 10, Opponents 8

Score by Periods	1st	2nd		Total
Notre Dame	84	117	_	201
Opponents	101	87	_	188





2007-08 Notre Dame Women's Basketball Statistics — Home Games Overall Record: 8-1

Player	GP-GS	MinAvg.	FG-A	Pct.	3FG-A	Pct.	FT-A	Pct.	OR	DR	Tot.	Avg.	PF-DQ	Α	T	В	S	Pts.	Avg.
Allen, Charel	9-9	245-27.2	54-102	.529	3-8	.375	16-22	.727	12	29	41	4.6	8-0	33	15	4	21	127	14.1
Barlow, Ashley	9-9	223-24.8	44-81	.543	13-30	.433	26-30	.867	16	23	39	4.3	18-0	23	16	0	17	127	14.1
Schrader, Lindsay	9-9	214-23.8	43-83	.518	1-2	.500	12-21	.571	17	22	39	4.3	8-0	21	14	0	14	99	11.0
Peters, Devereaux	9-0	196-21.8	35-61	.574	0-0	.000	11-14	.786	24	29	53	5.9	30-1	14	17	20	22	81	9.0
Mallory, Brittany	9-0	156-17.3	21-68	.309	9-40	.225	11-13	.846	11	10	21	2.3	18-0	9	8	0	12	62	6.9
Gaines, Tulyah	9-9	210-23.3	25-51	.490	1-2	.500	7-12	.583	3	13	16	1.8	17-0	36	14	0	14	58	6.4
Lechlitner, Melissa	9-0	202-22.4	22-53	.415	3-13	.231	6-7	.857	4	11	15	1.7	11-0	29	18	0	12	53	5.9
Williamson, Erica	9-3	122-13.6	19-37	.514	0-0	.000	11-17	.647	18	19	37	4.1	17-0	4	5	10	0	49	5.4
D'Amico, Melissa	8-6	94-11.8	18-29	.621	0-0	.000	6-8	.750	11	14	25	3.1	8-0	3	9	5	2	42	5.3
Bruszewski, Becca	a 9-0	105-11.7	14-21	.667	0-0	.000	4-9	.444	11	9	20	2.2	10-0	3	8	0	4	32	3.6
Tsipis, Amanda	7-0	33-4.7	3-7	.429	1-3	.333	5-6	.833	2	4	6	0.9	2-0	1	4	0	0	12	1.7
Team									19	15	34	3.8							
Notre Dame	9	1800	298-593	.503	31-98	.316	115-159	.723	148	198	346	38.4	147-1	176	128	39	118	742	82.4
Opponents	9	1800	174-462	.377	46-134	.343	106-139	.763	110	173	283	31.4	157-2	101	222	18	70	500	55.6

Deadball Rebounds: Notre Dame 18, Opponents 13

 Score by Periods
 1st
 2nd
 Total

 Notre Dame
 372
 370
 742

 Opponents
 236
 264
 500

2007-08 Notre Dame Women's Basketball Statistics — Away Games

Overall Record: 6-2 (Away: 6-2, Neutral: 0-0)

Player	GP-GS	MinAvg.	FG-A	Pct.	3FG-A	Pct.	FT-A	Pct.	OR	DR	Tot.	Avg.	PF-DQ	Α	Т	В	s	Pts.	Avg.
Allen, Charel	8-8	252-31.5	45-99	.455	4-19	.211	22-24	.917	13	33	46	5.8	13-0	15	13	3	9	116	14.5
Barlow, Ashley	8-8	195-24.4	26-59	.441	4-17	.235	22-26	.846	10	25	35	4.4	22-1	10	11	0	19	78	9.8
Schrader, Lindsay	8-7	227-28.4	32-76	.421	0-0	.000	12-22	.545	21	39	60	7.5	7-0	8	12	0	11	76	9.5
Peters, Devereaux	8-2	168-21.0	24-50	.480	0-0	.000	18-22	.818	17	21	38	4.8	25-2	3	15	18	12	66	8.3
Gaines, Tulyah	8-8	209-26.1	22-56	.393	1-5	.200	8-13	.615	3	16	19	2.4	16-0	28	24	0	14	53	6.6
Williamson, Erica	8-3	96-12.0	18-37	.486	0-0	.000	15-23	.652	15	11	26	3.3	12-0	3	10	8	2	51	6.4
Mallory, Brittany	7-0	121-17.3	14-40	.350	8-27	.296	6-7	.857	2	10	12	1.7	13-0	8	4	0	12	42	6.0
Lechlitner, Melissa	8-0	174-21.8	13-45	.289	3-13	.231	11-17	.647	1	9	10	1.3	9-0	17	10	0	7	40	5.0
Bruszewski, Becca	a 8-0	99-12.4	13-29	.448	1-2	.500	12-16	.750	10	13	23	2.9	17-0	4	8	3	4	39	4.9
D'Amico, Melissa	8-4	71-8.9	8-16	.500	0-0	.000	4-5	.800	5	7	12	1.5	5-0	1	2	7	5	20	2.5
Tsipis, Amanda	4-0	13-3.3	0-1	.000	0-0	.000	2-2	1.000	0	1	1	0.3	0-0	2	0	0	1	2	0.5
Team									19	15	34	4.3			1				
Notre Dame	8	1625	215-508	.423	21-83	.253	132-177	.746	116	200	316	39.5	139-3	99	113	39	96	583	72.9
Opponents	8	1625	177-463	.382	35-108	.324	92-142	.648	113	197	310	38.8	142-2	93	172	38	44	481	60.1

Deadball Rebounds: Notre Dame 27, Opponents 21

 Score by Periods
 1st
 2nd
 OT
 Total

 Notre Dame
 262
 309
 12
 - 583

 Opponents
 245
 226
 10
 - 481







2007-08 Single Game Highs & Lows

Team Superlatives

NOTRE DAME HIGH	NOTRE DAME LOW	CATEGORY	OPPONENT HIGH	OPPONENT LOW
98 vs. Miami (Ohio) (11/9/07)	50 at West Virginia (1/13/08)	Points/Game	87 by Tennessee (1/5/08)	39 by Saint Francis (Pa.) (12/29/07)
50, twice (MR: 1st vs. WKU, 11/13/07)	11* (1st) at West Virginia (1/13/08)	Points/Half	46 (2nd) by Tennessee (1/5/08)	14 (2nd) by Saint Francis (Pa.) (12/29/07)
41 [^] vs. Miami (Ohio) (11/9/07)	13 at West Virginia (1/13/08)	Field Goals Made	33 by Tennessee (1/5/08)	12 by Michigan (12/2/07)
76 vs. Miami (Ohio) (11/9/07)	46 vs. Villanova (1/16/08)	Field Goal Attempts	69 by Louisville (1/8/08)	44, twice (MR: by Michigan, 12/2/07)
.559 at Central Michigan (11/20/07)	.245 at West Virginia (1/13/08)	FG Percentage	.500 by Tennessee (1/5/08)	.270 by Central Michigan (11/20/07)
6 vs. Canisius (11/27/07)	0 at IUPUI (12/21/07)	3-Point FG Made	12 by Maryland (11/16/07)	0 by IUPUI (12/21/07)
16 at West Virginia (1/13/08)	4 at IUPUI (12/21/07)	3-Point FG Attempts	22 by Michigan (12/2/07)	8 by Boston College (11/24/07)
.400 vs. Canisius (11/27/07)	.000 at IUPUI (12/21/07)	3-Point FG Percentage	.600 by Maryland (11/16/07)	.000 by IUPUI (12/21/07)
27 at Richmond (1/2/08)	4 at Maryland (11/16/07)	Free Throws Made	23 by Bowling Green (12/5/07)	3 by Villanova (1/16/08)
36 at Richmond (1/2/08)	8 vs. Michigan (12/2/07)	Free Throw Attempts	32 by Louisville (1/8/08)	4 by Villanova (1/16/08)
.944 vs. Villanova (1/16/08)	.444 at Maryland (11/16/07)	FT Percentage	.909 by Tennessee (1/5/08)	.364 by IUPUI (12/21/07)
52 at Central Michigan (11/20/07)	25 vs. Villanova (1/16/08)	Rebounds	46 by Maryland (11/16/07)	21 by Villanova (1/16/08)
27 vs. Miami (Ohio) (11/9/07)	8 at West Virginia (1/13/08)	Assists	23 by Tennessee (1/5/08)	3 by Central Michigan (11/20/07)
21 vs. Boston College (11/24/07)	7 at Maryland (11/16/07)	Steals	12 by Purdue (12/8/07)	0* by Maryland (11/16/07)
8, twice (MR: at C. Michigan, 11/20/07)	1, twice (MR: at Purdue, 12/8/07)	Blocked Shots	7, twice (MR: by West Virginia, 1/13/0	8) 0 by Valparaiso (12/12/07)
20 at Louisville (1/8/08)	3* at Maryland (11/16/07)	Turnovers	33 by Boston College (11/24/07)	14 by Tennessee (1/5/08)
23 at Louisville (1/8/08)	11 at Purdue (12/8/07)	Fouls	23, twice (MR: by Richmond, 1/2/08)	12, three times (MR: by Tennessee, 1/5/08)

 $^{^*}$ = school record // $^{\wedge}$ = Preseason WNIT record

Individual Superlatives

	NOTRE DAME	OPPONENT
Points Scored	26 by Charel Allen at Louisville (1/8/08)	25 by Kristi Toliver of Maryland (11/16/07)
Field Goals Made	10, twice (MR: by Charel Allen at Louisville, 1/8/08)	10 by Kristi Toliver of Maryland (11/16/07)
Field Goal Attempts	18 by Charel Allen vs. Western Kentucky (11/13/07)	25 by Angel McCoughtry of Louisville (1/8/08)
Highest FG Percentage (min. 5 made)	1.000 (5-5) by Lindsay Schrader vs. Villanova (1/16/08)	.857 (6-7) by Lauren Prochaska of Bowling Green (12/5/07)
3-Point Field Goals Made	3, four times (MR: by Brittany Mallory at West Virginia, 1/13/08)	7* by Angie Bjorklund of Tennessee (1/5/08)
3-Point Field Goal Attempts	7, three times (MR: by Brittany Mallory at West Virginia, 1/13/08)	9, twice (MR: by Angie Bjorklund of Tennessee, 1/5/08)
3-Point FG Percentage (min. 2 made)	.750 (3-4), twice (MR: by Ashley Barlow vs. Valparaiso, 12/12/07)	1.000 (5-5) by Lauren Prochaska of Bowling Green (12/5/07)
Free Throws Made	8 by Devereaux Peters at Richmond (1/2/08)	7, twice (MR: by Kate Achter of Bowling Green, 12/5/07)
Free Throw Attempts	10 by Devereaux Peters at Richmond (1/2/08)	9 by Kate Achter of Bowling Green (12/5/07)
Free Throw Percentage (min. 3 made)	1.000 (7-7) by Ashley Barlow at Purdue (12/8/07)	1.000 (6-6), twice (MR: by LaQuita Owens of WVU, 1/13/08)
Rebounds	12 by Lindsay Schrader at Bowling Green (12/5/07)	14 by Jernisha Cann of IUPUI (12/21/07)
Assists	9 by Tulyah Gaines at IUPUI (12/21/07)	7, three times (MR: by Agnieszka Kulaga of Valparaiso, 12/12/07)
Steals	7 by Devereaux Peters vs. Villanova (1/16/08)	6, twice (MR: by Ashley Powell of West Virginia, 1/13/08)
Blocked Shots	5 by Devereaux Peters vs. Miami (Ohio) (11/9/07)	6 by Danielle Campbell of Purdue (12/8/07)
Turnovers	6 by Lindsay Schrader at Purdue (12/8/07)	9 by Brittane Russell of Canisius (11/27/07)
Minutes Played	40 by Lindsay Schrader at Bowling Green (12/5/07)	43 by Tara Breske of Bowling Green (12/5/07)
* = opponent record		





2007-08 Notre Dame Game-By-Game Team Statistics

	Ove	erall	3-P	oint			Rebs.						
Opponent (Attendance)	FG-A	Pct.	FG-A	Pct.	FT-A	Pct.	Off-Def-Tot	PF-DQ	Α	TO	В	S	Pts
(1) NOTRE DAME (6,034)	41-76	.539	5-15	.333	11-17	.647	20-29-49	16-0	27	12	8	8	98
vs. Miami (Ohio)	19-68	.279	4-20	.200	8-14	.571	24-18-42	19-0	7	23	2	8	50
(1) NOTRE DAME (5,250)	30-68	.441	4-13	.308	14-19	.737	15-25-40	20-0	12	15	4	14	78
vs. Western Kentucky	21-55	.382	3-14	.214	14-18	.778	12-25-37	20-1	12	26	2	7	59
(1) Notre Dame	27-75	.360	1-12	.083	4-9	.444	18-17-35	14-0	9	3	3	7	59
at MARYLAND (5,596)	27-57	.474	12-20	.600	9-10	.900	13-33-46	16-0	18	15	5	0	75
NOTRE DAME	38-68	.559	4-12	.333	14-19	.737	14-38-52	17-0	17	15	8	10	94
at Central Michigan (771)	17-63	.270	1-13	.077	6-11	.545	13-19-32	19-0	3	22	2	3	41
NOTRE DAME (5,960)	34-73	.466	3-13	.231	17-27	.630	22-15-37	18-0	20	13	2	21	88
vs. Boston College	19-48	.396	1-8	.125	19-22	.864	16-24-40	23-0	13	33	2	5	58
NOTRE DAME (5,593)	37-72	.514	6-15	.400	13-21	.619	21-25-46	19-0	25	16	4	16	93
vs. Canisius	15-44	.341	5-14	.357	12-19	.632	8-20-28	20-0	10	29	2	7	47
NOTRE DAME (10,825)	33-62	.532	4-12	.333	7-8	.875	9-27-36	21-0	19	11	1	13	77
vs. Michigan	12-44	.273	5-22	.227	17-23	.739	9-21-30	13-1	8	22	1	5	46
NOTRE DAME	31-68	.456	4-12	.333	20-26	.769	14-23-37	21-1	15	11	6	10	86
at Bowling Green (2,228)	26-55	.473	9-18	.500	23-26	.885	8-24-32	18-1	18	15	2	4	84
NOTRE DAME	24-55	.436	3-12	.250	10-13	.769	7-29-36	11-0	15	18	1	16	61
at Purdue (9,533)	18-59	.305	4-14	.286	8-11	.727	14-25-39	12-0	12	22	7	12	48
NOTRE DAME (5,791)	35-64	.547	3-8	.375	21-24	.875	17-19-36	15-0	22	13	7	11	94
vs. Valparaiso	19-45	.422	5-10	.500	13-16	.813	8-14-22	20-0	11	27	0	9	56
NOTRE DAME	24-66	.364	0-4	.000	19-25	.760	18-24-42	12-0	17	15	6	16	67
at IUPUI (703)	20-57	.351	0-10	.000	4-11	.364	16-27-43	19-0	11	28	6	5	44
NOTRE DAME (6,405)	36-68	.529	3-12	.250	7-12	.583	19-23-42	12-0	23	13	6	8	82
vs. Saint Francis (Pa.)	13-45	.289	3-10	.300	10-12	.833	9-15-24	12-0	8	24	2	10	39
NOTRE DAME	28-62	.452	1-5	.200	27-36	.750	21-19-40	21-0	9	13	6	18	84
at Richmond (1,136)	20-48	.417	5-11	.455	14-24	.583	12-19-31	23-0	10	28	4	4	59
Notre Dame (11,418)	27-64	.422	1-5	.200	8-13	.615	16-19-35	14-1	15	16	3	10	63
vs. TENNESSEE	33-66	.500	11-20	.550	10-11	.909	15-24-39	12-0	23	14	4	10	87
NOTRE DAME	30-61	.492	3-10	.300	19-25	.760	15-23-38	23-1	9	20	6	9	82
at Louisville (5,243)	29-69	.420	1-13	.077	15-32	.469	25-19-44	17-1	13	19	5	6	74
Notre Dame	13-53	.245	5-16	.313	19-24	.792	9-27-36	20-1	8	18	3	10	50
at WEST VIRGINIA (2,542)	20-55	.364	3-9	.333	13-17	.765	12-31-43	18-0	8	23	7	10	56
• NOTRE DAME (5,523)	25-46	.543	2-5	.400	17-18	.944	9-16-25	12-0	13	19	4	17	69
vs. Villanova	23-47	.489	9-16	.563	3-4	.750	9-12-21	18-0	9	24	3	9	58

Winners listed in ALL CAPS // Attendance listed next to home team (where applicable) // • = BIG EAST Conference game 1 = Preseason WNIT (semifinalist)







2007-08 Notre Dame Points-Rebounds-Assists

Opponent	Gaines	Allen	Tsipis	Peters	Barlow	Mallory	Lechlitner	Schrader	Bruszewski	D'Amico	Williamson
(1) MIAMI (OHIO)	7-2-5	8-6-4	3-1-0	6-8-2	19-4-2	6-7-1	10-1-6	20-1-3	2-0-1	11-5-1	6-9-2
(1) WESTERN KENTUCKY	6-3-5	16-6-2	0-0-0	4-8-0	18-3-1	4-0-0	12-1-2	8-6-1	0-0-0	8-2-0	2-4-1
(1) at Maryland	6-2-2	16-5-1	DNP	12-6-0	2-0-0	1-1-1	4-0-1	10-8-0	4-7-2	0-0-0	4-1-2
at Central Michigan	11-1-3	6-7-2	2-1-1	4-7-2	12-11-1	8-4-1	12-3-3	10-5-1	13-4-1	10-4-1	6-2-1
BOSTON COLLEGE	6-0-3	15-1-8	0-0-0	4-2-3	13-7-3	13-1-0	2-3-1	16-8-1	10-5-0	4-4-1	5-5-0
CANISIUS	4-2-2	17-5-3	2-2-1	12-6-2	18-7-6	10-6-3	7-0-2	10-6-4	6-3-1	2-3-0	5-3-1
MICHIGAN	15-3-4	19-7-5	3-0-0	10-4-1	4-3-3	7-0-1	0-3-4	11-3-1	0-2-0	6-4-0	2-1-0
at Bowling Green	3-2-6	17-7-2	DNP	14-4-0	10-3-2	12-3-0	9-1-4	17-12-1	0-1-0	2-0-0	2-1-0
at Purdue	6-1-1	10-8-6	0-0-0	5-6-0	22-3-2	0-1-4	4-0-1	8-10-1	4-2-0	2-1-0	0-0-0
VALPARAISO	8-3-6	14-4-4	2-1-0	10-3-1	19-5-1	10-3-1	6-1-7	7-4-2	5-2-0	7-5-0	6-2-0
at IUPUI	6-7-9	12-3-3	0-0-0	11-4-0	4-6-3	9-3-0	1-1-1	10-4-1	3-1-0	2-1-0	9-7-0
SAINT FRANCIS (PA.)	6-1-5	8-5-2	2-2-0	10-8-4	12-2-1	7-3-1	6-3-4	8-3-5	3-1-0	4-2-1	16-8-0
at Richmond	4-1-1	18-6-1	0-0-1	12-3-0	16-3-0	DNP	4-1-2	7-10-4	7-2-0	4-4-0	12-6-0
TENNESSEE	4-1-3	17-4-2	DNP	10-8-0	8-5-3	2-1-1	6-1-3	7-0-2	4-7-1	0-0-0	5-4-0
• at Louisville	13-2-3	26-9-0	DNP	6-3-1	7-3-1	3-0-1	5-0-3	8-7-0	3-2-0	0-2-0	11-6-0
at West Virginia	4-3-3	11-1-0	DNP	2-5-0	5-6-1	9-0-1	1-4-2	6-4-0	5-4-1	0-0-0	7-3-0
• VILLANOVA	2-1-3	13-3-3	DNP	15-6-1	16-3-3	3-0-1	4-2-0	12-8-2	2-0-0	DNP	2-1-0

Home games in ALL CAPS DNP = did not play

• = BIG EAST Conference game

1 = Preseason WNIT (semifinalist)





2007-08 Miscellaneous Statistics

	ALL GAMES	vs. BIG EAST OPPONENTS
Most First Half Points Scored	50 vs. Western Kentucky (11/13)	38 at Louisville (1/8)
Most First Half Points Allowed	41 by Tennessee (1/5)	38 by Louisville (1/8)
Most Second Half Points Scored	50 vs. Miami (Ohio) (11/9)	44 at Louisville (1/8)
Most Second Half Points Allowed	46 by Tennessee (1/5)	36 by Louisville (1/8)
Fewest First Half Points Scored	11 at West Virginia (1/13)	11 at West Virginia (1/13)
Fewest First Half Points Allowed	18 by Michigan (12/2)	31 by West Virginia (1/13)
Fewest Second Half Points Scored	27 at Maryland (11/16)	34 vs. Villanova (1/16)
Fewest Second Half Points Allowed	14 by Saint Francis (Pa.) (12/29)	25 by West Virginia (1/13)

Largest Leads

Notre Dame: 53 — 94-41 (0:00, 2nd) at Central Michigan (ND 94-41), 11/20

Opponent: 30 — 81-51 (6:35, 2nd) vs. Tennessee (UT 87-63), 1/5

Largest Deficit Overcome in a Win: 8, three times — 16-8 (13:53, 1st) and 19-11 (11:50, 1st) at Bowling Green (ND 86-84, ot), 12/5; 30-22 (17:56, 2nd) at Purdue (ND 61-48), 12/8

Largest Halftime Deficit Overcome in a Win: 5 — 25-20 at Purdue (ND 61-48), 12/8 Largest Lead Surrendered in a Loss: 5 — 10-5 (15:47, 1st) at Maryland (MD 75-59), 11/16

Largest Halftime Lead Surrendered in a Loss: None

Halftime Leads: ND: 12 (ND Record — 12-0; 1-0 vs. BIG EAST) // Opponents: 4 (ND Record — 1-3; 0-1 vs. BIG EAST) // Ties: 1 (ND Record — 1-0; 1-0 vs. BIG EAST)

Rebound Advantage: ND: 10 (ND Record — 10-0; 1-0 vs. BIG EAST) // Opponents: 7 (ND Record — 4-3; 1-1 vs. BIG EAST)

Bench Scoring Advantage: ND: 17 (ND Record — 14-3; 2-1 vs. BIG EAST) // Opponents: 0 (ND Record — 0-0; 0-0 vs. BIG EAST)

Notre Dame Margin: +297 points, +17.5 ppg. (ND — 529 pts., 31.1 ppg.; Opponents — 232 pts., 13.6 ppg.)

Point Differential	2	6	8	11	13	16	19	23	24	25	30	31	38	43	46	48	53
Notre Dame Wins	1	0	1	1	1	0	1	1	0	1	1	1	1	1	1	1	1
Notro Damo Laccas	Λ	1	Λ	Λ	Λ	1	Λ	Λ	4	Λ	Λ	Λ	Λ	Λ	Λ	Λ	Λ

Starting Lineups (C-G-G-G) & W-L Marks	ALL GAMES	vs. BIG EAST OPPONENTS
D'Amico, Gaines, Allen, Barlow, Schrader	9-1	
Williamson, Gaines, Allen, Barlow, Schrader	4-1	1-0
Peters (F), Gaines, Allen, Barlow, Schrader	1-0	1-0
Williamson, Peters (F), Gaines, Allen, Barlow	0-1	0-1

Complete Games Played: 0 // Opponents: 2

Most Minutes (Regulation Game): 38, Charel Allen at West Virginia, 1/13
Most Minutes (Overtime Game): 40-, Lindsay Schrader at Bowling Green, 12/5

Scoring

Double-Figure Games: 61 (Allen 14, Barlow 11, Peters 10, Schrader 9, Mallory 4, Gaines 3, Lechlitner 3, Williamson 3, Bruszewski 2, D'Amico 2) // Opponents: 38

20-Point Games: 3 (Allen 1, Barlow 1, Schrader 1) // Opponents: 7

30-Point Games: 0 // Opponents: 0

Game-High Honors*: 9 (Barlow 4, Allen 3, Bruszewski 1, Schrader 1)

Team-High Honors*: 18 (Allen 8, Barlow 5, Schrader 3, Bruszewski 1, Williamson 1)

Rebounding

Double-Figure Games: 4 (Schrader 3, Barlow 1) // Opponents: 8

Game-High Honors*: 8 (Barlow 3, Schrader 2, D'Amico 1, Peters 1, Williamson 1)

Team-High Honors*: 20 (Schrader 6, Barlow 4, Peters 3, Williamson 3, Allen 2, D'Amico 1, Gaines 1)

Assists

Double-Figure Games: 0 // Opponents: 0

Game-High Honors*: 16 (Gaines 5, Allen 4, Lechlitner 3, Barlow 2, Schrader 2)

Team-High Honors*: 26 (Gaines 10, Lechlitner 5, Allen 4, Barlow 3, Schrader 2, Bruszewski 1, Williamson 1)

Double-Doubles

Points/Rebounds: 2 (Barlow 1 - CMU; Schrader 1 - BG) // Opponents: 4



^{* =} totals may not add up to games played due to ties





The Last Time It Happened...

```
Notre Dame recorded a .....
30-point win ..... was on 12/29/07 — ND 82, Saint Francis (Pa.) 39 (43 points)*
40-point win ..... was on 12/29/07 - ND 82, Saint Francis (Pa.) 39 (43 points)*
50-point win ..... was on 11/20/07 — ND 94, Central Michigan 41 (53 points)
30-point loss ..... was on 3/17/02 — Tennessee 89, ND 50 (39 points) (NCAA Mideast Region Second Round at Knoxville, Tenn.)
Notre Dame shot .....
60% on FGs ..... was on 12/11/04 - 60.4% (29-48) vs. Washington (ND 72-58)*
65% on FGs ..... was on 2/12/97 - 68.0% (34-50) vs. Boston College (ND 91-64)*
90% on FTs ..... was on 1/16/08 - 94.4% (17-18) vs. Villanova (ND 69-58)*
won 10 games in a row ..... was from 11/20/07 thru 1/2/08 - 10 straight
won 15 games in a row ..... was from 11/17/00 thru 2/14/01 - 23 straight
won 20 games in a row ..... was from 11/17/00 thru 2/14/01 - 23 straight
lost 5 games in a row ..... was from 3/21/91 thru 11/24/91 - 5 straight (across two seasons)
   • lost 5 games in a row (one season) ..... was from 2/16/82 thru 3/6/82 — 5 straight
scored 100 points ..... was on 11/26/02 (ND 107, Cleveland State 65)*
   • scored 100 points on the road ..... never

    scored 100 points at a neutral site ..... was on 11/24/89 vs. Liberty (ND 113-35) (Rotary Classic at Orlando, Fla.)

    scored 100 points & lost ..... never

allowed 100 points ..... was on 12/8/98 (Connecticut 106, ND 81)*
scored less than 50 points ..... was on 1/27/07 (Connecticut 64, ND 47)
allowed less than 50 points ..... was on 12/29/07 (ND 82, Saint Francis (Pa.) 39)*
played an overtime game ..... was on 12/5/07 (ND 86, Bowling Green 84 - ot)
    • played a multiple-overtime game ..... was on 11/30/97 (ND 93, UCLA 91 - 2ot)
rallied from a double-digit deficit to win ..... was on 2/7/07 - 12 points (29-17, 2:25, 1st) vs. Louisville (ND 64-55)*
won on a "last second" shot ..... was on 12/5/07 (ND 86, Bowling Green 84 - ot - Charel Allen jumper at 0:00.8 in overtime)
lost on a "last second" shot ..... was on 1/12/02 (Villanova 60, ND 59 — Mimi Riley jumper at 0:00.4)
had five double-figure scorers ..... was on 12/5/07 (ND 86, Bowling Green 84 - ot) — Charel Allen 17, Lindsay Schrader 17, Devereaux Peters 14, Brittany Mallory 12, Ashley Barlow 10
had six double-figure scorers ..... was on 11/20/07 (ND 94, Central Michigan 41) — Becca Bruszewski 13, Ashley Barlow 12, Melissa Lechlitner 12, Tulyah Gaines 11, Melissa
   D'Amico 10, Lindsay Schrader 10
had seven double-figure scorers ..... was on 2/6/97 (ND 90, Syracuse 73) — Rosanne Bohman 16, Mollie Peirick 15, Katryna Gaither 14, Kari Hutchinson 11, Sheila McMillen 11,
   Beth Morgan 11, Jeannine Augustin 10
had no double-figure scorers ..... was on 2/8/04 (Seton Hall 51, ND 45)
had two double-figure rebounders ..... was on 1/20/07 (ND 83, Syracuse 55) - Erica Williamson 11, Charel Allen 10*
had two players with "double-doubles" ..... was on 1/26/05 (ND 72, St. John's 65) - Crystal Erwin (14 pts., 10 reb.), Megan Duffy (14 pts., 10 asst.) & Jacqueline Batteast (10
   pts., 10 reb.)*
had three players with "double-doubles" ..... was on 1/26/05 (ND 72, St. John's 65) — Crystal Erwin (14 pts., 10 reb.), Megan Duffy (14 pts., 10 asst.) & Jacqueline Batteast (10
   pts., 10 reb.)*
had two 20-point scorers ..... was on 12/6/06 (ND 67, Purdue 58) — Breona Gray 22, Tulyah Gaines 20*
had three 20-point scorers ..... was on 1/7/99 (ND 111, West Virginia 90) - Danielle Green 28, Sheila McMillen 26, Ruth Riley 23*
made 10 three-point field goals ..... was on 3/3/02 (Syracuse 84, ND 79) — 10-26 (38.5%) on threes (BIG EAST Championship Quarterfinal at Piscataway, N.J.)
committed 10 turnovers or less ..... was on 11/16/07 (Maryland 75, ND 59) - 3 turnovers (Preseason WNIT Semifinal at College Park, Md.) (school record)
committed 25 turnovers or more ..... was on 12/30/06 (Tennessee 78, ND 54) - 29 turnovers
forced 25 turnovers or more ..... was on 1/2/08 (ND 84, Richmond 59) - 28 turnovers
An Irish player had .....
25 points ..... was on 1/8/08 - Charel Allen (26) at Louisville (ND 82-74)
30 points ..... was on 1/16/07 - Charel Allen (31) vs. St. John's (ND 83-65)*
^{\circ} points ..... was on 2/22/00 — Ruth Riley (36) vs. Miami (ND 83-68)*
40 points ..... was on 1/30/99 - Ruth Riley (41) at Providence (ND 97-59) (school record)
15 rebounds ..... was on 1/13/07 - Erica Williamson (18) at South Florida (USF 87-78 - ot)
20 rebounds ..... was on 1/20/88 — Heidi Bunek (20) at DePaul (DPU 80-77)
10 assists ..... was on 2/26/05 — Megan Duffy (10) vs. West Virginia (ND 82-57)*
5 blocks ..... was on 11/9/07 — Devereaux Peters (5) vs. Miami (Ohio) (ND 98-50)* (Preseason WNIT First Round at Notre Dame, Ind.)
5 steals ..... was on 1/16/08 — Devereaux Peters (7) vs. Villanova (ND 69-58)*
a "double-double" ..... was on 12/5/07 - Lindsay Schrader (17 pts., 12 reb.) at Bowling Green (ND 86-84 - ot)
a "triple-double" ..... was on 2/15/90 — Sara Liebscher (17 pts., 12 reb., 10 asst.) vs. Detroit (ND 99-58)* (only triple-double in school history)
20 pts & 10 rebs ..... was on 2/11/07 — Charel Allen (25 pts., 13 reb.) vs. DePaul (ND 78-70)*
20 pts & 20 rebs ..... was on 1/20/88 — Heidi Bunek (25 pts., 20 reb.) at DePaul (DPU 80-77)
a 4-point play ..... was on 2/16/03 - Alicia Ratay (2:24, 1st) at Providence (ND 67-61)
a halfcourt shot ..... was on 1/2/07 — Breona Gray (0:00, 1st) at Seton Hall (ND 64-61)
An opposing player had .....
25 points ..... was on 11/16/07 - Kristi Toliver (25), Maryland (MD 75-59) (Preseason WNIT Semifinal at College Park, Md.)
30 points ..... was on 1/13/07 — Jessica Dickson (30), South Florida (USF 87-78 - ot)
35 points ..... was on 1/16/95 — Angela Simpson (37), Northwestern State (La.) (NSU 103-93) (NWIT Semifinal at Amarillo, Texas)
10 rebounds ..... was on 1/13/08 — Ashley Powell (10), West Virginia (WVU 56-50)
15 rebounds ..... was on 11/24/06 — Shay Murphy (17), USC (USC 69-58)
20 rebounds ..... was on 1/8/89 - Wendy Scholtens (20), Vanderbilt (VU 86-64)
10 assists ..... was on 2/7/06 - Liad Suez-Karni (10), Villanova (VU 69-65 - ot)*
5 blocks ..... was on 12/8/07 - Danielle Campbell (6), Purdue (ND 61-48)
5 steals ..... was on 1/13/08 - Ashley Powell (10), West Virginia (WVU 56-50)
a "double-double" ..... was on 1/8/08 — Angel McCoughtry (21 pts., 13 rebs.), Louisville (ND 82-74)
a "triple-double" ..... was on 2/7/06 - Liad Suez-Karni (14 pts., 10 reb., 10 asst.), Villanova (VU 69-65 - ot)*
```







#24/rv Notre Dame 98, Miami (Ohio) 50 Preseason WNIT — First Round November 9, 2007 Joyce Center (Notre Dame, Ind.)

Miami (Ohio) (50)

Player	min	fg-a	3fg-a	ft-a	reb	ast	pf	tp
Weynandt	11	1-3	0-0	0-0	1	0	0	2
Markwood	27	1-5	0-0	3-6	12	0	2	5
Jackson	27	2-11	1-4	4-4	3	1	4	9
Schone	36	7-19	2-9	0-0	5	2	3	16
Hawkins	25	0-6	0-2	1-2	1	1	3	1
Ridley	22	0-2	0-0	0-0	3	1	3	0
Reed	21	5-12	1-3	0-1	2	1	3	11
Dunlap	17	2-7	0-2	0-0	2	1	0	4
Ford	14	1-3	0-0	0-1	4	0	1	2
Team					9			
Totals	200	19-68	4-20	8-14	42	7	19	50

Notre Dame (98)

	,	-,						
Player Player	min	fg-a	3fg-a	ft-a	reb	ast	pf	tp
Williamson	18	3-6	0-0	0-0	9	2	0	6
Gaines	20	3-8	0-0	1-4	2	5	1	7
Allen	20	4-10	0-0	0-1	6	4	3	8
Barlow	29	8-14	1-5	2-2	4	2	1	19
Schrader	17	10-12	0-0	0-0	1	3	3	20
Tsipis	5	1-1	0-0	1-2	1	0	1	3
Peters	15	2-3	0-0	2-2	8	2	3	6
Mallory	28	2-9	2-7	0-0	7	1	2	6
Lechlitner	24	4-7	2-3	0-0	1	6	0	10
Bruszewski	9	1-2	0-0	0-0	0	1	0	2
D'Amico	15	3-4	0-0	5-6	5	1	2	11
Team					5			
Totals	200	41-76	5-15	11-17	49	27	16	98

Miami (Ohio) 23 27 - 50 Notre Dame 48 50 - 98

FG Pct: Miami (Ohio) 27.9, Notre Dame 53.9. 3-PT FG Pct: Miami (Ohio) 20.0, Notre Dame 33.3. FT Pct: Miami (Ohio) 57.1, Notre Dame 64.7. Turnovers: Miami (Ohio) 23, Notre Dame 12. Blocked Shots: Miami (Ohio) 2, Notre Dame 8 (Peters 5). Steals: Miami (Ohio) 8 (Reed 3), Notre Dame 8 (Barlow, Mallory 2). Attendance: 6,034.

NOTES: Notre Dame runs its record in season openers to 23-8 (.742) all-time, including 18-3 (.857) in the Muffet McGraw era, and picks up its 13th consecutive season-opening win, which coincides exactly with the program's membership in the BIG EAST Conference ... McGraw earned her 450th win at Notre Dame on Friday night (450-179, 715), while the Irish collected the 300th home victory in program history (300-79, 809 - all played at the Joyce Center) ... the Irish improve to 2-4 all-time against Miami (Ohio), earning their first win over the RedHawks since a 64-59 victory on Dec. 10, 1982, also at the Joyce Center ... the 98 points scored, 50 points allowed and 48-point margin of victory all were series bests for either team ... the 48-point spread also was the largest for Notre Dame since March 17, 2001, when the Irish defeated Alcorn State at home, 98-49 in the first round of the NCAA Tournament ... Notre Dame's 98 points represented its highest offensive output since Nov. 26, 2002, when the Irish opened the season with a 107-65 win over Cleveland State at the Joyce Center ... Notre Dame also posted the most points by one team in a Preseason WNIT game since 2000, when Virginia opened with a 100-61 victory over Mount St. Mary's ... Notre Dame's 41 field goals made were a Preseason WNIT record (previous: 39 by Texas A&M vs. Lamar in 1995 and Connecticut vs. North Carolina in 2001) and the most for the Irish since that 2002 win over Cleveland State when they made 42 shots ... Notre Dame dished out 27 assists, only one off the Preseason WNIT record ... the Irish had all 11 players in uniform score against Miami (Ohio), the first time they have gotten everyone into the scorebook since Dec. 28, 2006 in a 94-55 conquest of Prairie View A&M Notre Dame has won 14 consecutive games against current Mid-American Conference schools and is 31-14 (.689) all-time against the MAC, including a 20-4 (.833) home record ... junior guard Lindsay Schrader posted her first career "point-a-minute" game and the first by a Notre Dame player (minimum 10 minutes) since Nov. 10, 2006, when current senior center Melissa D'Amico had 16 points in 15 minutes of a season-opening 88-66 win over Central Michigan at the Joyce Schräder also chalked up her fourth career 20-point game and first since her last meaningful contest, a career-high 29-point performance against Boston College in the first round of the 2006 NCAA Tournament ... senior center Erica Williamson earned her first career start.

2

#23/25 Notre Dame 78, Western Kentucky 59
Preseason WNIT — Quarterfinal
November 13, 2007
Joyce Center (Notre Dame, Ind.)

Western Kentucky (59)

Player	min	fg-à	3fg-a	ft-a	reb	ast	pf	tp
Duck	26	2-5	0-0	3-3	2	1	4	7
Kelly	21	1-7	1-1	4-4	4	2	5	7
Rich	38	6-13	1-7	2-2	5	0	0	15
Brown	17	2-4	0-1	0-0	0	3	2	4
Marshall	26	1-4	1-2	2-2	10	3	2	5
McNear	12	0-0	0-0	0-0	2	1	3	0
Faulkner	14	1-2	0-1	1-2	3	0	0	3
Muna	8	0-2	0-0	0-0	0	0	1	0
Thomas	14	2-4	0-0	0-1	2	1	1	4
Ballinger	24	6-14	0-2	2-4	7	1	1	14
Team					2			
Totals	200	21-55	3-14	14-18	37	12	20	59

Notre Dame (78)

Dui		-,						
Player	min	fg-a	3fg-a	ft-a	reb	ast	pf	tp
Williamson	17	1-2	0-0	0-0	4	1	4	2
Gaines	30	2-4	0-0	2-2	3	5	1	6
Allen	33	8-18	0-3	0-2	6	2	0	16
Barlow	25	5-8	3-4	5-6	3	1	4	18
Schrader	23	2-11	1-1	3-4	6	1	2	8
Tsipis	2	0-1	0-1	0-0	0	0	0	0
Peters	22	2-8	0-0	0-0	8	0	4	4
Mallory	11	2-4	0-2	0-0	0	0	3	4
Lechlitner	26	4-7	0-2	4-5	1	2	1	12
Bruszewski	2	0-0	0-0	0-0	0	0	0	0
D'Amico	9	4-5	0-0	0-0	2	0	1	8
Team					7			
Totals	200	30-68	4-13	14-19	40	12	20	78

Western Kentucky 23 36 - 59 Notre Dame 50 28 - 78

FG Pct: Western Kentucky 38.2, Notre Dame 44.1. 3-PT FG Pct: Western Kentucky 21.4, Notre Dame 30.8. FT Pct: Western Kentucky 77.8, Notre Dame 73.7. Turnovers: Western Kentucky 26, Notre Dame 15. Blocked Shots: Western Kentucky 2, Notre Dame 4 (Peters 2). Steals: Western Kentucky 7 (Kelly, Rich 2), Notre Dame 14 (Allen, Lechlitner 4). Technical Foul: WKU bench. Attendance: 5,250.

NOTES: Notre Dame improves to 9-1 all-time in the Preseason WNIT and advances to the semifinals of the tournament for the third time in as many appearances (also 1996 and 2004) ... the Irish now are 35-5 (.875) against first-time opponents since joining the BIG EAST Conference (1995-96) and 15-1 (.938) since the start of the 2000-01 season, with an 8-0 home record and current 10-game winning streak ... Notre Dame did not trail at any point against Western Kentucky, and with the exception of a 3-3 tie for a 22-second span in the first half against WKU (18:21 to 17:59), the Irish have been ahead from wire-to-wire in their first two games this season ... working back to the two exhibition games, Notre Dame has had four different players from three different classes lead the team in scoring this season — sophomore center Erica Williamson (Southern Indiana), senior guard Tulyah Gaines (Hillsdale), junior guard Lindsay Schrader (Miami-Ohio) and sophomore guard Ashley Barlow (Western Kentucky) ... sophomore guard Melissa Lechlitner tied her career high with four steals, matching the mark she originally set on Dec. 28, 2006 vs. Prairie View A&M ... during the past 18 regular-season games (dating back to last season), Notre Dame has not committed more than 19 turnovers in a game, including 15 or fewer in its last four outings.

GAME 3

#3/3 Maryland 75, #23/25 Notre Dame 59 Preseason WNIT — Semifinal November 16, 2007 Comcast Center (College Park, Md.)

Notre Dame (59)

Player	min	fg-a	3fg-a	ft-a	reb	ast	pf	tp
Williamson	14	2-3	0-0	0-0	1	2	1	4
Gaines	27	3-10	0-3	0-1	2	2	1	6
Allen	26	7-15	1-5	1-1	5	1	1	16
Barlow	12	0-1	0-1	2-2	0	0	3	2
Schrader	33	5-13	0-0	0-3	8	0	1	10
Peters	34	6-15	0-0	0-0	6	0	0	12
Mallory	17	0-5	0-3	1-2	1	1	2	1
Lechlitner	20	2-5	0-0	0-0	0	1	2	4
Bruszewski	11	2-8	0-0	0-0	7	2	3	4
D'Amico	6	0-0	0-0	0-0	0	0	0	0
Team					5			
Totals	200	27-75	1-12	4-9	35	9	14	59

Maryland (75)

Player	min	fg-a	3fg-a	ft-a	reb	ast	pf	tp
Coleman	33	4-13	4-7	0-0	8	4	2	12
Perry	29	1-5	0-0	1-2	8	0	4	3
Strickland	23	3-8	2-4	0-0	5	1	1	8
Harper	29	6-9	0-0	5-5	13	3	2	17
Toliver	34	10-15	5-7	0-0	2	7	4	25
Lyons	9	0-0	0-0	0-0	1	0	0	0
Newman	28	2-3	1-1	1-1	4	3	2	6
Mingo	15	1-4	0-1	2-2	4	0	1	4
Team					1			
Totals	200	27-57	12-20	9-10	46	18	16	75
			_					

Notre Dame 32 27 - 59 Maryland 38 37 - 75

FG Pct: Notre Dame 36.0, Maryland 47.4. 3-PT FG Pct: Notre Dame 8.3, Maryland 60.0. FT Pct: Notre Dame 44.4, Maryland 90.0. Turnovers: Notre Dame 3, Maryland 15. Blocked Shots: Notre Dame 3 (Peters 2), Maryland 5 (Harper 3). Steals: Notre Dame 7 (Mallory 3), Maryland 0. Attendance: 5,596.

NOTES: Notre Dame suffers just its second loss in 11 Preseason WNIT games all-time; both losses have comes in the tournament semifinals at the hands of the nation's third-ranked team (Tennessee in 1996; Maryland in 2007) ... the Irish also lose for just the third time in 21 regular-season tournament games, dating back to the start of the 1996-97 season (the other loss came in overtime at 20th-ranked Colorado in the 2003 WBCA Classic title game) ... Notre Dame set a school record with only three turnovers against Maryland, two of which occurred on offensive fouls; the previous school record for fewest giveaways was six on Feb. 12, 2006 at DePaul ... Maryland also became the first Irish opponent ever to go an entire game without a single steal ... the Terrapins are one of 11 other NCAA champions Notre Dame has played at some point (either before or after they won the title); Baylor (2005) remains the only national champion the Irish have never faced ... Notre Dame is 15-16 (484) all-time in road openers — 12-9 (.571) in the Muffet McGraw era — and has lost its first road test the past two seasons ... freshman forward Devereaux Peters registered her first career double-digit scoring game ... sophomore guard Ashley Barlow had an abbreviated night, first getting saddled with a pair of fouls two seconds apart in the opening 2:16, then leaving for good when she was shaken up in a collision under the basket midway through the second half.







GAME

#23/24 Notre Dame 94, Central Michigan 41 November 20, 2007 Rose Arena (Mount Pleasant, Mich.)

Notre Dame (94)

Player	min	fg-a	3fg-a	ft-a	reb	ast	pf	tp
Williamson	9	3-6	0-0	0-0	2	1	1	6
Gaines	26	5-8	1-1	0-0	1	3	1	11
Allen	28	2-6	0-1	2-2	7	2	2	6
Barlow	18	5-9	0-1	2-3	11	1	3	12
Schrader	24	5-8	0-0	0-2	5	1	0	10
Tsipis	6	0-1	0-0	2-2	1	1	0	2
Peters	14	2-4	0-0	0-0	7	2	2	4
Mallory	16	3-6	2-5	0-0	4	1	4	8
Lechlitner	23	4-8	1-4	3-3	3	3	2	12
Bruszewski	20	6-9	0-0	1-2	4	1	2	13
D'Amico	16	3-3	0-0	4-5	4	1	0	10
Team					3			
Totals	200	38-68	4-12	14-19	52	17	17	94

Central Michigan (41)

Player	min	fg-a	3fg-a	ft-a	reb	ast	pf	tp
Westover	19	1-2	0-0	0-0	5	0	4	2
Houghton	27	3-8	0-1	1-1	2	1	2	7
Long	22	4-11	0-3	0-1	5	0	2	8
Holman	36	0-7	0-3	1-3	2	0	1	1
Chan	21	1-6	0-3	4-4	2	2	1	6
Verhoff	9	0-3	0-1	0-0	0	0	0	0
Wilson	16	3-7	1-2	0-2	1	0	0	7
Luckett	28	3-14	0-0	0-0	9	0	4	6
Armstrong	18	2-4	0-0	0-0	3	0	4	4
Ramsey	4	0-1	0-0	0-0	0	0	1	0
Team					3			
Totals	200	17-63	1-13	6-11	32	3	19	41

Notre Dame 48 46 - 94 Central Michigan 19 22 - 41

FG Pct: Notre Dame 55.9, Central Michigan 27.0. 3-PT FG Pct: Notre Dame 33.3, Central Michigan 7.7. FT Pct: Notre Dame 73.7, Central Michigan 54.5. Turnovers: Notre Dame 15, Central Michigan 22. Blocked Shots: Notre Dame 8 (Peters 3), Central Michigan 2. Steals: Notre Dame 10 (Schrader 3), Central Michigan 3. Attendance: 771.

NOTES: The 53-point win was the largest for Notre Dame since March 4, 2001, when the Irish defeated Georgetown, 89-33 in a BIG EAST Conference Championship quarterfinal at Storrs, Conn. ... the winning margin also is the second-largest ever recorded by a Notre Dame squad on an opponent's floor — largest of the 21-year Muffet McGraw era — and exceeded only by an 84-27 win at Valparaiso on Jan. 21, 1982 ... the Irish posted their highest point total in a true road game since Jan. 30, 1998, when they posted a 97-59 win at Providence ... Notre Dame had six double-figure scorers in a game for the first time since Nov. 12, 2004, when the Irish also had six double-digit producers against Illinois State in the first round of the Preseason WNIT at the Joyce Center ... Notre Dame shot a blistering .559 from the field, its best field goal percentage since Jan. 4, 2006, when the Irish shot an even 56 percent in a 66-63 loss at St. John's ... Notre Dame held an opposing team without a single double-digit scorer for the first time since Jan. 2, 2005, when the Irish defeated Seton Hall, 54-33 at the Joyce Center (SHU's leading scorer that night was Heta Korpivaara with seven points)... Notre Dame allowed only 41 points, its best defensive effort since March 1, 2005 (a 41-35 win at Seton Hall)... CMU's 19 first-half points matched last year's season-low by a Notre Dame opponent, established by Prairie View A&M on Dec. 28, 2006 at the yce Center ... the Irish picked up their 15th consecutive win over a Mid-American Conference opponent, a streak that dates back to 1995 ... Notre Dame continued an impressive run of balanced production, as freshman forward Becca Bruszewski became the sixth different player (counting both exhibitions) to lead the team in scoring this season; what's more, sophomore guard Ashley Barlow became the fifth different Irish player to lead the squad in rebounding (only freshman forward Devereaux Peters has had multiple team-high rebounding nights vs. Hillsdale and Western Kentucky) ... Barlow's 11 rebounds were a career high, one more than her previous best that she vs. California on March 18, 2007 in the first round of the NCAA Tournament) ... Barlow's double-double was the second of her career, following a 19-point, 10-rebound effort in an overtime win s. Bowling Green on Nov. 13, 2006 at the Joyce Center ... senior guard Tulyah Gaines knocked down her first career three-pointer guard tright claims knocked down his career inter built and at Central Michigan ... in each of Notre Dame's three wins this season, the Irish have not trailed for a single second, and have been tied for a total of 22 seconds after the first basket has been scored (3-3 vs. WKU on Nov. 13).



#23/24 Notre Dame 88, Boston College 58 November 24, 2007 Joyce Center (Notre Dame, Ind.)

Boston College (58)

Player	min	fg-a	3fg-a	ft-a	reb	ast	pf	tp
Miles	12	2-4	1-1	0-0	1	2	1	5
Swords	34	3-7	0-0	5-6	9	1	4	11
Brown	29	3-9	0-3	2-2	4	1	4	8
Thoman	13	1-2	0-0	0-0	1	1	3	2
Picco	25	1-4	0-2	0-0	0	2	0	2
Jones	10	0-0	0-0	0-0	1	2	1	0
Pratt	4	0-1	0-1	0-0	1	0	0	0
Kentish	2	0-0	0-0	0-0	0	0	0	0
Rusin	19	2-4	0-0	1-2	3	0	1	5
Johnson	26	0-5	0-1	7-8	3	3	4	7
Whitehurst	2	0-0	0-0	0-0	1	0	1	0
Murphy	22	7-12	0-0	4-4	10	1	4	18
Wilson	2	0-0	0-0	0-0	0	0	0	0
Team					6			
Totals	200	19-48	1-8	19-22	40	13	23	58

Notre Dame (88)

Notic Dail	100	"						
Player	min	fg-a	3fg-a	ft-a	reb	ast	pf	tp
D'Amico	14	2-4	0-0	0-0	4	1	1	4
Gaines	24	3-5	0-0	0-0	0	3	3	6
Allen	29	5-12	0-2	5-6	1	8	1	15
Barlow	24	4-9	1-3	4-4	7	3	2	13
Schrader	28	7-12	0-0	2-6	8	1	1	16
Tsipis	3	0-0	0-0	0-0	0	0	0	0
Peters	18	2-4	0-0	0-0	2	3	3	4
Mallory	14	4-10	2-6	3-4	1	0	1	13
Lechlitner	22	1-6	0-2	0-0	3	1	0	2
Bruszewski	11	4-5	0-0	2-5	5	0	3	10
Williamson	13	2-6	0-0	1-2	5	0	3	5
Team					1			
Totals	200	34-73	3-13	17-27	37	20	18	88

Boston College 30 28 - 58 Notre Dame 46 42 - 88

FG Pct: Boston College 39.6, Notre Dame 46.6. 3-PT FG Pct: Boston College 12.5, Notre Dame 23.1. FT Pct: Boston College 86.4, Notre Dame 63.0. Turnovers: Boston College 33, Notre Dame 13. Blocked Shots: Boston College 2, Notre Dame 2. Steals: Boston College 5 (Brown 2), Notre Dame 21 (Allen 5). Attendance: 5,960.

NOTES: Notre Dame posts its largest win in the 16-game series with Boston College, topping an 80-51 victory on Jan. 6, 1996... the Irish improve to 11-5 all-time against the Eagles, including an 8-0 record at the Joyce Center ... Notre Dame has yet to trail in any of its four wins this season, three of which have come by 30+points (and ND had a 32-point lead midway through the second half of its 78-59 win over Western Kentucky on Nov. 13) ... the Irish now are 19-1 (.950) at home against current ACC members in the Muffet McGraw era (1987-present) ... Notre Dame had five double-figure scorers for the second consecutive game ... the Irish forced a season-high 33 turnovers, their best effort since Feb. 25, 2004, when they caused 37 turnovers in a 93-58 home win over #21/19 Miami (Fla.) ... Notre Dame had a season-high 21 steals, the most thefts for the Irish in a game since Dec. 13, 1997, when they had 22 steals in a 73-50 win over South Florida at the Joyce Center (school record is 29, set twice and most recently on Jan. 31, 1992 at Saint Louis) ... Notre Dame has not committed more than 15 turnovers in a game this season and has had a positive assist-to-turnover ratio in four of five games (only blemish was Nov. 13 vs. WKU) ... since Maryland made 12-of-20 three-pointres in Notre Dame's only loss on Nov. 16, the Irish have held their last two opponents (Central Michigan and Boston College) to a combined 2-of-21 (.095) from beyond the arc ... junior guard Lindsay Schrader became the first Irish player this season to lead the team in scoring more than once — Notre Dame had seen four different players lead it in scoring in its first four games ... senior guard Charel Allen moved into 19th place on the Irish all-time scoring list with 1,114 points, passing Danielle Green (1,106 from 1995-2000), who happened to be in attendance at the BC game ... Allen also recorded a career-high eight assists, two more than her previous best that she set twice (most recently at Villanova on Feb. 13, 2007) ... in addition, Allen tied her career high with five steals, a mark she's set three times previously (most recently at Marquette on Jan. 23, 2007) ... freshman guard Brittany Mallory scored a season-high 13 points, becoming the ninth different Notre Dame player to score in double digits this season.



#22/23 Notre Dame 93, Canisius 47 November 27, 2007 Joyce Center (Notre Dame, Ind.)

Canisius (47)

Player	min	fg-a	3fg-a	ft-a	reb	ast	pf	tp
Williams	20	1-3	0-0	1-2	7	1	3	3
Buetow	31	4-7	0-0	2-2	3	1	3	10
Russell	30	1-9	1-4	4-4	3	1	3	7
Cavo	32	3-8	2-3	2-2	2	0	0	10
Lucas	29	1-6	1-4	0-1	1	1	2	3
Drysdale	23	2-4	1-2	1-3	4	2	4	6
Mullins	16	3-5	0-1	1-2	2	3	3	7
Radke	12	0-2	0-0	0-0	1	0	1	0
Milligan	7	0-0	0-0	1-3	1	1	1	1
Team					4			
Totals	200	15-44	5-14	12-19	28	10	20	47

Notre Dame (93)

Dan	,	-,						
Player	min	fg-a	3fg-a	ft-a	reb	ast	pf	tp
D'Amico	9	1-4	0-0	0-0	3	0	3	2
Gaines	19	2-2	0-0	0-2	2	2	4	4
Allen	21	7-10	1-1	2-2	5	3	0	17
Barlow	24	5-9	2-4	6-6	7	6	2	18
Schrader	24	5-10	0-1	0-2	6	4	0	10
Tsipis	5	0-0	0-0	2-2	2	1	0	2
Peters	27	5-10	0-0	2-3	6	2	3	12
Mallory	22	4-12	2-6	0-1	6	3	2	10
Lechlitner	19	3-6	1-3	0-0	0	2	2	7
Bruszewski	18	3-5	0-0	0-0	3	1	1	6
Williamson	12	2-4	0-0	1-3	3	1	2	5
Team					3			
Totals	200	37-72	6-15	13-21	46	25	19	93
Canisius		22 25	_	47				

Canisius 22 25 - 47 Notre Dame 49 44 - 93

FG Pct: Canisius 34.1, Notre Dame 51.4. 3-PT FG Pct: Canisius 35.7, Notre Dame 40.0. FT Pct: Canisius 63.2, Notre Dame 61.9. Turnovers: Canisius 29, Notre Dame 16.BlockedShots: Canisius 2, Notre Dame 4 (Peters 3). Steals: Canisius 7 (Cavo, Lucas 2), Notre Dame 16 (Barlow 4). Attendance: 5,593.

NOTES: Notre Dame has won three consecutive games by at least 30 points for the first time since Jan. 20-30, 1999, when the Irish strung together four such victories against Seton Hall (87-47), St. John's (99-60), Syracuse (94-61) and Providence (97-59)... Notre Dame also posted its third consecutive game with at least 88 points, the first time that's happened since the last three games of that aforementioned series from Jan. 23-30, 1999... the Irish had five double-figure scorers for the third consecutive game, the first time they've done that since at least the 1989-90 season (further research pending)... for the third time in six games this season, all 11 Notre Dame players on the roster scored points (also vs. Miami-Ohio and Central Michigan)... the Irish forced at least 25 turnovers for the third time this season (also Western Kentucky and Boston College)... Notre Dame registered doubledigit steals for the third consecutive game and fourth time this season — in the past three games, the Irish are averaging 15.7 steals per game ... Notre Dame knocked down a season-high six three-pointers on a season-best 400 three-point percentage ... the Irish shot better than 50 percent for the third time this season (also Miami-Ohio and Central Michigan) ... Notre Dame has limited its last three opponents to an average of 48.7 points per game and a .200 three-point percentage (7-of-35) ... the Irish now are 22-0 all-time at home (41-3 overall) against New York schools ... Notre Dame has won 16 of its last 17 games (11 in a row) vs. first-time opponents, including a perfect 9-0 record at home in that time (2000-01 to present) ... senior guard Charel Allen scored a season-high 17 points ... senior guard Crare high with four assists, the fifth time she's had that total (most recently at Cincinnati on Feb. 25, 2006) ... freshman forward Devereaux Peters tied her season high with 12 points and blocked at least three shots for the third time this year ... freshman guard Britaty and delivered a season-high three assists.







#22/23 Notre Dame 77, Michigan 46 December 2, 2007 Joyce Center (Notre Dame, Ind.)

Michigan (46)

Player	min	fg-a	3fg-a	ft-a	reb	ast	pf	tp
Walker	31	0-6	0-2	5-6	5	0	0	5
Phillips	16	3-6	0-1	3-4	8	3	5	9
Clement	40	1-6	1-4	2-2	2	2	2	5
Minnfield	36	2-5	2-2	3-4	6	3	2	9
Cooper	39	4-10	2-7	1-2	8	0	2	11
Skrba	10	0-1	0-0	3-4	1	0	2	3
Benson	24	2-10	0-6	0-0	0	0	0	4
Queen	4	0-0	0-0	0-1	0	0	0	0
Team					0			
Totals	200	12-44	5-22	17-23	30	8	13	46

Notre Dame (77)

	(٠,						
Player	min	fg-a	3fg-a	ft-a	reb	ast	pf	tp
D'Amico	19	3-6	0-0	0-0	4	0	1	6
Gaines	21	6-7	1-1	2-2	3	4	2	15
Allen	28	8-11	1-1	2-2	7	5	1	19
Barlow	27	1-5	0-2	2-2	3	3	4	4
Schrader	25	5-11	0-0	1-2	3	1	0	11
Tsipis	4	1-1	1-1	0-0	0	0	1	3
Peters	15	5-6	0-0	0-0	4	1	4	10
Mallory	19	3-10	1-6	0-0	0	1	4	7
Lechlitner	21	0-2	0-1	0-0	3	4	1	0
Bruszewski	11	0-1	0-0	0-0	2	0	1	0
Williamson	10	1-2	0-0	0-0	1	0	2	2
Team					6			
Totals	200	33-62	4-12	7-8	36	19	21	77
Michigan		40 00		16				

Michigan 18 28 — 46 Notre Dame 33 44 — 77

FG Pct: Michigan 27.3, Notre Dame 53.2. 3-PT FG Pct: Michigan 22.7, Notre Dame 33.3. FT Pct: Michigan 73.9, Notre Dame 87.5. Turnovers: Michigan 22, Notre Dame 11. Blocked Shots: Michigan 1, Notre Dame 1. Steals: Michigan 5 (Cooper 4), Notre Dame 13 (Gaines, Peters 3). Attendance: 10,825.

NOTES: Notre Dame posted its fourth consecutive 30-point win, matching its string from Jan. 20-30, 1999 ... the Irish have allowed more than 60 points in a game just once this season, and have held three of their last four opponents (and four of seven this year) to 50 points or less ... Notre Dame just missed having five double-digit scorers for the fourth consecutive game; however, the Irish have had at least three score in double figures in all seven contests and at least four do so on four occasions ... Notre Dame registered double-digit steals for the fourth consecutive game and fifth time this year ... the Irish have been shooting lights out in their last four games, topping 50 percent in three of those outings and posting a combined .516 (142-of-275) from the floor ... the Irish also logged a positive assist-to-turnover ratio for the sixth time in seven games this year and raised their season A/TO ratio to 1.52 (129 assists, 85 turnovers) ... Notre Dame matches its longest series winning streak against Michigan (three) and has taken five of the past six against the Wolverines, opening up a 9-6 series lead on UM ... the 31-point margin just missed being the largest for the Irish in the series, topped only by an 88-54 victory on March 19, 2001 in the second round of the NCAA Tournament at the Joyce Center ... Notre Dame also picks up its eighth win in the past 12 games against the Big Ten Conference ... the Irish hald Michigan to an opponent season-low 18 points in a half (previous low was 19 by Central Michigan in the first half on Nov. 20) ... in its six victories this season, Notre Dame has not trailed by more than three points at any time, with the early 5-2 deficit vs. Michigan (18:10, 1st half) representing the furthest the Irish have trailed in a win ... senior guards Charel Allen and Tulyah Gaines registered season-high point totals (19 for Allen, 15 for Gaines) ... Allen is shooting 15-for-21 (.714) from the floor in the past two games ... Allen also moved into a tie for 18th place on the Irish car

pulling even with former teammate Courtney LaVere (2002-06) ... Gaines is connecting at a .727 clip (16-of-22) from the field in her last four games, and knocked down her second career three-pointer vs. Michigan ... senior walk-on guard Amanda Tsipis canned her first career triple against the Wolverines and tied her career high with three points ... the Joyce Center crowd of 10,825 was the fourth-largest in program history, as well as the fourth of 10,000+ fans in school annals.



#16/20 Notre Dame 86, Bowling Green 84 (OT) December 5, 2007 Anderson Arena (Bowling Green, Ohio)

Notre Dame (86)

Player	min	fg-a	3fg-a	ft-a	reb	ast	pf	tp
D'Amico	6	1-2	0-0	0-0	0	0	1	2
Gaines	20	1-4	0-0	1-2	2	6	4	3
Allen	38	6-13	1-2	4-4	7	2	3	17
Barlow	25	4-9	0-1	2-3	3	2	5	10
Schrader	40-	7-13	0-0	3-4	12	1	1	17
Peters	31	6-11	0-0	2-3	4	0	4	14
Mallory	23	3-7	2-5	4-4	3	0	1	12
Lechlitner	30	2-8	1-4	4-6	1	4	1	9
Bruszewski	6	0-0	0-0	0-0	1	0	1	0
Williamson	6	1-1	0-0	0-0	1	0	0	2
Team					3			
Totals	225	31-68	4-12	20-26	37	15	21	86

Bowling Green (84)

bowling Green (64)								
Player	min	fg-a	3fg-a	ft-a	reb	ast	pf	tp
Murdaugh	29	5-10	0-0	4-4	5	1	4	14
Breske	43	3-9	0-0	4-4	7	2	1	10
Prochaska	24	6-7	5-5	1-1	6	2	5	18
Goldsberry	34	1-4	0-1	4-4	3	4	3	6
Achter	41	6-11	1-2	7-9	4	7	3	20
Pontius	12	2-4	2-3	3-4	1	1	0	9
Taylor	10	1-3	0-2	0-0	0	1	0	2
Albert	6	0-0	0-0	0-0	0	0	0	0
Uhl	4	0-1	0-1	0-0	2	0	1	0
Clapper	14	2-4	1-3	0-0	2	0	1	5
Bugher	8	0-2	0-1	0-0	1	0	0	0
Team					1			
Totals	225	26-55	9-18	23-26	32	18	18	84

Notre Dame 39 35 12 - 86 Bowling Green 37 37 10 - 84

FG Pct: Notre Dame 45.6, Bowling Green 47.3. 3-PT FG Pct: Notre Dame 33.3, Bowling Green 50.0. FT Pct: Notre Dame 76.9, Bowling Green 88.5. Turnovers: Notre Dame 11, Bowling Green 15. Blocked Shots: Notre Dame 6 (Peters 4), Bowling Green 2 (Breske 2). Steals: Notre Dame 10 (Peters 3), Bowling Green 4 (Achter 2). Technical Fouls: Allen (ND), BG bench. Attendance: 2,228.

NOTES: Notre Dame and Bowling Green go to overtime for the second consecutive year, following last season's 85-81 Irish win at the Joyce Center (also the last ND win in OT) ... Notre Dame now has had at least one overtime game in each of the past five seasons (2003-04 to present)... the Irish move back above the .500 mark in overtime games during their 31-year history, improving to 15-14 (.517) when playing bonus basketball; Notre Dame also is now 6-6 all-time in true road OT games and wins its first overtime game away from the Joyce Center since Feb. 25, 2006 (ironically also in the state of Ohio — 75-66 at Cincinnati)... Bowling Green becomes the seventh Notre Dame opponent to play multiple overtime games against the Irish and just the second that Notre Dame has defeated in OT more than once ... senior guard Chare Allen's jumper with 00.8 seconds left was the first game-winning last-second shot for Notre Dame since Jan. 10, 2006, when Megan Duffy converted an off-handed layup at the horn in overtime to defeat Marquette, 67-65 at the Joyce Center ... Notre Dame now is 4-0 all-time against Bowling Green and has scored at least 85 points in each game against the Falcons ... the Irish also snapped Bowling Green's 13-game home non-conference winning streak, which dated back to the 2003-04 season ... the Irish pick up their 16th consecutive win against a current Mid-American Conference school, dating back to March 10, 1995 when Notre Dame dropped an 87-64 decision at Northern Illinois in the semifinals of the Midwestern Collegiate Conference Tournament ... Notre Dame handed head coach Muffet McGraw a nice birthday present, improving to 4-1 on Dec. 5 since McGraw arrived in South Bend 21 seasons ago ... the Irish had five double-figure scorers for the fourth time in the past five games ... Allen moved into sole possession of 18th place on the Notre Dame career scoring list with 1,167 points, breaking a tie with former teammate Courtney LaVere (1,150 from 2002-06) ... junior guard Lindsay Schrader notched her third career double-double and first since Dec. 17, 2005, when she had 10 points and 10 rebounds against Arkansas State in the opening round of the Duel in the Desert at Las Vegas ... freshman forward Devereaux Peters tossed in a season-high 14 points, cracking double figures for the third consecutive game, and she blocked four shots (her fourth game this year with three or more rejections) ... freshman guard Brittany Mallory had 10 of her 12 points in the first half and scored in double figures for the third time in four games ... senior guard Tulyah Gaines dished out a season-high six assists without a single turnover despite dodging foul trouble much of the night.



#16/20 Notre Dame 61, Purdue 48 December 8, 2007 Mackey Arena (West Lafayette, Ind.)

Notre Dame (61)

Player	mın	tg-a	3tg-a	tt-a	reb	ast	pt	tp
D'Amico	13	1-2	0-0	0-0	1	0	0	2
Gaines	28	3-7	0-0	0-1	1	1	1	6
Allen	32	5-13	0-3	0-0	8	6	2	10
Barlow	34	6-11	3-6	7-7	3	2	2	22
Schrader	29	3-8	0-0	2-2	10	1	0	8
Tsipis	1	0-0	0-0	0-0	0	0	0	0
Peters	15	2-5	0-0	1-1	6	0	3	5
Mallory	11	0-3	0-3	0-0	1	4	0	0
Lechlitner	17	2-4	0-0	0-0	0	1	1	4
Bruszewski	16	2-2	0-0	0-0	2	0	2	4
Williamson	4	0-0	0-0	0-2	0	0	0	0
Team					4			
Totals	200	24-55	3-12	10-13	36	15	11	61

Purdue (48)

Player	min	fg-a	3fg-a	ft-a	reb	ast	pf	tp
Bogdanova	30	3-8	1-4	3-4	3	2	1	10
Freeman	40	1-9	1-3	2-4	11	1	2	5
France	33	5-9	1-2	0-0	2	1	2	11
Campbell	36	5-13	0-0	3-3	7	3	2	13
Malone	39	2-10	1-4	0-0	3	4	3	5
Mioton	4	0-2	0-0	0-0	1	0	2	0
Clark	1	0-0	0-0	0-0	0	0	0	0
Dildine	3	0-1	0-0	0-0	1	0	0	0
Woods	14	2-7	0-1	0-0	4	1	0	4
Team					7			
Totals	200	18-59	4-14	8-11	39	12	12	48

Notre Dame 20 41 - 61 Purdue 25 23 - 48

FG Pct: Notre Dame 43.6, Purdue 30.5. 3-PT FG Pct: Notre Dame 25.0, Purdue 28.6. FT Pct: Notre Dame 76.9, Purdue 72.7. Turnovers: Notre Dame 18, Purdue 22. Blocked Shots: Notre Dame 1, Purdue 7 (Campbell 6). Steals: Notre Dame 16 (Barlow 5), Purdue 12 (Campbell, Freeman, Malone 3). Attendance: 9,533.

NOTES: Notre Dame picks up its first win in 10 career visits to Purdue's Mackey Arena; Illinois' Assembly Hall and LSU's Pete Maravich Assembly Center are the only current arenas where the Irish have never won (minimum of two games played) ... the Irish stretch their winning streak to six games, matching their longest success runs in the past two seasons (six wins to open the 2005-06 season; six wins from Feb. 4-21, 2007) ... Notre Dame posts back-to-back series wins over Purdue for the second time 21-game rivalry, duplicating the feat it originally pulled off during the 2000-01 national championship season (regular season and NCAA title game wins) ... for the second consecutive meeting, the Irish held the Boilermakers to their lowest offensive output in the series, trumping last year's 67-58 win with this season's 61-48 conquest ... Notre Dame earns its ninth win in the past 13 games against Big Ten Conference schools and sweeps a pair from that league this season (also defeated Michigan, 77-46 on Dec. 2 at the Joyce Center) ... the Irish now have held seven of their nine opponents to fewer than 60 points (five to 50 or less) ... Notre Dame now has won nine of its last 12 games against in-state opponents ... for the second time all season (first since WKU on Nov. 13), Notre Dame had a negative assist/turnover ratio with 15 assists and a season-high 18 turnovers ... the Irish trailed at halftime for only the second time this year (also 38-32 at #3 Maryland on Nov. 16) ... Notre Dame was held to a season-low 20 points in the first half ... the Irish registered double-digit steals for the sixth consecutive game and seventh time this year ... Notre Dame played the 900th game in program history, improving to 621-279 (.690) in less than 31 seasons ... sophomore guard Ashley Barlow scored a career-high 22 points, one more than her previous best that she set on two occasions (most recently at DePaul on Feb. 26, 2007) ... Barlow's 22 points also were the most by an Irish 20, 2007 ... Barlows 22 points also were the most by an insti-player this season ... in addition, Barlow's five steals were one shy of her career high, set against Western Michigan on Nov. 19, 2006 ... junior guard Lindsay Schrader posted her second consecutive double-digit rebounding night after a 12-board effort three days earlier at Bowling Green ... freshman guard Brittany Mallory dished out a season-high four assists, one more than her previous best against Canisius on Nov. 27.







#17/17 Notre Dame 94, Valparaiso 56 December 12, 2007 Joyce Center (Notre Dame, Ind.)

Valparaiso	(56)							
Player	min	fg-a	3fg-a	ft-a	reb	ast	pf	tp
Litka	27	6-9	3-5	2-2	5	0	2	17
Ott	25	2-3	1-2	1-1	0	0	3	6
Emig	19	2-4	0-0	0-0	0	0	2	4
Kulaga	26	3-9	0-1	3-4	3	7	0	9
Hochstetler, La	a. 15	1-3	0-0	1-1	1	0	4	3
Helenius	5	1-2	0-0	0-0	0	0	0	2
Ray	18	1-4	1-1	4-6	0	1	3	7
Hochstetler, Le	e. 14	0-0	0-0	0-0	0	0	0	0
Thomas	5	0-1	0-0	0-0	0	0	0	0
Peller	13	1-2	0-0	2-2	2	1	0	4
Farris	20	1-4	0-0	0-0	2	1	3	2
Varner	13	1-4	0-1	0-0	4	1	3	2
Team					5			
Totals	200	19-45	5-10	13-16	22	11	20	56

Notre Dan	Notre Dame (94)								
Player	min	fg-a	3fg-a	ft-a	reb	ast	pf	tp	
D'Amico	14	3-4	0-0	1-2	5	0	0	7	
Gaines	20	3-7	0-0	2-2	3	6	1	8	
Allen	23	7-11	0-0	0-0	4	4	0	14	
Barlow	22	8-12	3-4	0-0	5	1	1	19	
Schrader	19	2-7	0-0	3-4	4	2	1	7	
Tsipis	7	0-2	0-1	2-2	1	0	0	2	
Peters	22	4-5	0-0	2-2	3	1	3	10	
Mallory	24	2-6	0-3	6-6	3	1	2	10	
Lechlitner	26	2-5	0-0	2-2	1	7	2	6	
Bruszewski	13	2-2	0-0	1-2	2	0	4	5	
Williamson	10	2-3	0-0	2-2	2	0	1	6	
Team					3				
Totals	200	35-64	3-8	21-24	36	22	15	94	
Valparaiso Notre Dame)	22 34 47 47		56 94					

FG Pct: Valparaiso 42.2, Notre Dame 54.7. 3-PT FG Pct: Valparaiso 50.0, Notre Dame 37.5. **FT Pct:** Valparaiso 81.3, Notre Dame 87.5. **Turnovers:** Valparaiso 27, Notre Dame 13. **Blocked Shots:** Valparaiso 0, Notre Dame 7 (Peters 3). <u>Steals:</u> Valparaiso 9 (Peller 2), Notre Dame 11 (Mallory 4). <u>Attendance:</u> 5,791.

NOTES: The Irish are off to a 9-1 start (or better) for the third time in four seasons and the fifth time in school history; the only time Notre Dame began a season better than the current one was 2000-01, when the Irish opened with 23 consecutive victories ... Notre Dame posts its sixth 30-point win of the season (all at home) and tops the 90-point mark for the fourth time this year ... Notre Dame's current seven-game winning streak is its longest since a 10-game success string from Jan. 16-Feb. 15, 2005 ... in since a 10-game success string from Jan. 16-Feb. 15, 2005 ... in its six home wins this year, Notre Dame has not trailed by more than three points at any juncture (5-2 vs. Michigan with 18:10 left in the first half on Dec. 2) ... besides improving to 21-0 all-time against Valparaiso, the Irish scored the most points against the Crusaders in series history (previous: 93-60 on Dec. 19, 1987 at the Joyce Center) and posted their largest margin of victory over Valparaiso since Dec. 17, 1995 (90-44, also at home) ... Notre Dame moves to 101-14 (878) all-time against the current Horizon League alignment, including a 51-5 (911) record at the Joyce Center ... the Irish have won five in a row against in-state opponents since 54-51 home loss to Indiana on Dec. 3, 2006 ... Notre Dame had at least four double-digit scorers for the seventh time this year (7-0 record) ... the Irish saw all 11 players score for the fourth time this season ... Notre Dame shot at least 50 percent from the field for the fifth time in 10 games this year ... the Irish forced at least 25 the fifth time in 10 games this year ... the Irish forced at least 25 turnovers for the fourth time this year ... Valparaiso's 22 rebounds are the fewest by a Notre Dame opponent since Jan. 4, 2006, when St. John's had only 21 boards in a 66-63 upset win over the Irish in Queens, N.Y. ... coupling her second half at Purdue with the first half vs. Valparaiso, sophomore guard Ashley Barlow scored 34 points on 11-of-15 (.733) shooting with a .750 three-point percentage (6-of-8) ... senior guard Charel Allen rallied from an 0-for-4 shooting start by making her final seven shots of the night freshman forward Devereaux Peters not only tallied her fifth double-figure scoring game of the year (fourth in five games), but also blocked at least three shots for the fifth time this season ... freshman guard Brittany Mallory registered her fourth double-digit scoring night of the season and added a season-high four steals for good measure (previous: three steals on three occasions, most recently at Purdue on Dec. 8).



#17/17 Notre Dame 66, IUPUI 47 December 21, 2007 IUPUI Gymnasium (Indianapolis, Ind.)

Notre Dame (67)								
Player	min	fg-a	3fg-a	ft-a	reb	ast	pf	tp
D'Amico	12	1-1	0-0	0-0	1	0	1	2
Gaines	28	2-7	0-0	2-3	7	9	1	6
Allen	26	4-7	0-1	4-4	3	3	1	12
Barlow	30	2-5	0-2	0-0	6	3	3	4
Schrader	23	4-14	0-0	2-2	4	1	1	10
Tsipis	3	0-0	0-0	0-0	0	0	0	0
Peters	24	4-8	0-0	3-4	4	0	2	11
Mallory	20	4-9	0-1	1-1	3	0	1	9
Lechlitner	18	0-5	0-0	1-2	1	1	0	1
Bruszewski	7	0-1	0-0	3-4	1	0	1	3
Williamson	9	3-9	0-0	3-5	7	0	1	9
Team					5			
Totals	200	24-66	0-4	19-25	42	17	12	67

IUPUI (44)								
Player	min	fg-a	3fg-a	ft-a	reb	ast	pf	tp
Cann	39	7-15	0-0	1-5	14	5	4	15
Whitted	20	5-11	0-0	0-0	7	0	4	10
Cook	14	0-3	0-2	0-0	0	1	1	0
Conner	18	0-2	0-1	0-0	1	3	2	0
Cunningham	25	0-4	0-1	0-2	5	0	1	0
Bennett	3	1-2	0-1	0-0	1	0	0	2
Tate	26	2-5	0-1	0-0	3	0	1	4
Ransom	8	0-3	0-0	1-2	0	0	0	1
James	28	3-7	0-3	2-2	5	2	3	8
Stackhouse	19	2-5	0-1	0-0	1	0	3	4
Team					6			
Totals	200	20-57	0-10	4-11	43	11	19	44
Notre Dame		34 33 27 17		67 14				

FG Pct: Notre Dame 36.4, IUPUI 35.1. 3-PT FG Pct: Notre Dame 0.0, IUPUI 0.0. FT Pct: Notre Dame 76.0, IUPUI 36.4 Turnovers: Notre Dame 15, IUPUI 28. Blocked Shots: Notre Dame 6 (Peters 4), IUPUI 6 (Whitted 3). Steals: Notre Dame 16 (Allen 5), IUPUI 5 (Cunningham 3). Attendance: 703.

NOTES: Notre Dame is off to a 10-1 start for the third time in school history, matching its 11-game record in 2004-05 and one game back of its 11-0 debut in the 2000-01 national championship season ... the Irish reach the 10-win mark faster than any team in season ... the instreach the 10-will mark taster than any tearn in school history except the 104-05 club, which got its 10th victory two days earlier on Dec. 19 (the 100-01 squad also earned win #10 on Dec. 21) ... Notre Dame held an opponent to 50 points of fewer for the sixth time in 11 games this year ... the Irish limited IUPUI to an opponent-season-low 17 points in the second half, the fewest points by an Irish opponent in any half since Feb. 4, 2007, when West Virginia only managed 17 first-half points in a 77-67 ND win at the Joyce Center ... Notre Dame now has won 20 consecutive games coming off its final exam break, and wins its 12th consecutive contest going into the Christmas holiday ... for the fifth time this season (and second consecutive game), the Irish forced at least 25 opponent turnovers ... Notre Dame has registered double-digit steals in each game of its current win streak ... the Irish bench has outscored the opposition's reserves in every game this season, averaging nearly 33 points per night ... neither team made a three-point basket, the first time Notre Dame has played in such a game since Dec. 19, 1992 in a 55-48 Irish win at brayed in such a gaine since Dec. 13, 1982 Int 335-46 Institute Loyola (Md.) ... senior guard Tulyah Gaines tied her career high with nine assists, matching the mark she set twice before (most recently at home against Syracuse on Jan. 20, 2007) ... senior guard Charel Allen tied her career high with five steals, a mark she's reached four times previously, including Nov. 24 vs. Boston College at the Joyce Center ... Allen also moved into 16th place on the Notre Dame career scoring list with 1,203 points, passing both Krissi Davis (1,194 points from 1987-91) and Heidi Bunek (1985-89) with her team-high 12 points at IUPUI; next up for Allen is Letitia Bowen, who scored 1,219 points from 1991-95 ... freshman forward Devereaux Peters scored in double figures for the fifth time in six games and also recorded at least three blocks for the sixth time this season ... sophomore center Erica Williamson scored a season-high nine points.

#16/16 Notre Dame 82, Saint Francis (Pa.) 39 December 29, 2007 Joyce Center (Notre Dame, Ind.)

Saint Fran	Saint Francis (Pa.) (39)							
Player	min	fg-a	3fg-a	ft-a	reb	ast	pf	tp
Bollinger	32	1-5	0-0	3-4	7	0	2	5
Killian	20	0-3	0-0	0-0	5	1	1	0
Scott	38	2-8	0-0	0-0	2	2	0	4
Leach	31	3-6	1-2	0-0	1	3	1	7
Hodges	37	5-14	2-5	6-6	1	2	1	18
Daly	9	0-3	0-3	0-0	0	0	2	0
Donahoe	5	0-0	0-0	0-0	1	0	0	0
Smith	2	0-0	0-0	0-0	1	0	1	0
Robinson	26	2-6	0-0	1-2	5	0	4	5
Team					1			
Totals	200	13-45	3-10	10-12	24	8	12	39

Notre Dan	ne (8	2)						
Player	min	fg-a	3fg-a	ft-a	reb	ast	pf	tp
D'Amico	10	2-2	0-0	0-0	2	1	0	4
Gaines	23	3-6	0-1	0-0	1	5	0	6
Allen	22	4-8	0-0	0-0	5	2	0	8
Barlow	14	5-7	2-3	0-0	2	1	3	12
Schrader	22	4-8	0-0	0-0	3	5	1	8
Tsipis	7	1-2	0-0	0-0	2	0	0	2
Peters	25	5-7	0-0	0-2	8	4	1	10
Mallory	18	2-9	1-7	2-2	3	1	2	7
Lechlitner	27	3-9	0-1	0-0	3	4	3	6
Bruszewski	12	1-1	0-0	1-2	1	0	0	3
Williamson	20	6-9	0-0	4-6	8	0	2	16
Team					4			
Totals	200	36-68	3-12	7-12	42	23	12	82
Saint Francis Notre Dame		25 14 42 40	_	39 82				

FG Pct: Saint Francis (Pa.) 28.9, Notre Dame 52.9. 3-PT FG Pct: Saint Francis (Pa.) 30.0, Notre Dame 25.0. FI Pct: Saint Francis (Pa.) 83.3, Notre Dame 58.3. Turnovers: Saint Francis (Pa.) 24, Notre Dame 13. Blocked Shots: Saint Francis (Pa.) 24 (Notre Dame 6 (Williamson 3). Steals: Saint Francis (Pa.) 16 (Notre Dame 6 (Williamson 3). Steals: Saint Francis (Pa.) 16 (Notre Dame 6 (Williamson 3). (Pa.) 10 (Hodges 6), Notre Dame 8 (Allen, Schrader, Mallory 2). Attendance: 6,405.

NOTES: Notre Dame and Saint Francis were playing one another for the first time ever; the Irish are 17-1 (.944) against first-time opponents since the start of the 2000-01 season (10-0 at home), including an active 12-game winning streak against new foes ... Notre Dame finished the month of December with a perfect

6-0 record, its first unblemished mark for an entire month since November 2005 (5-0) ... seven of the 11 Irish wins this year have come by 30+ points; that ties for the second-most 30-point wins in a single season by Notre Dame, matching the total of the 1998-99 squad (the school record for 30-point wins is 10, set by the 2000-01 club) ... the Irish have held 10 of their 12 opponents to fewer than 60 points, including seven to 50 points fewer ... Saint Francis scored only 14 second-half points, the fewest allowed by the Irish in a single half since Jan. 2, 2005, when Seton Hall also scored 14 points in the first half of a 54-33 Irish win at the Joyce Center ... the Red Flash scored only 39 points on the day, the fewest allowed by Notre Dame since March 1, 2005, when the Irish took a 41-35 win at Seton Hall ... Notre Dame has not trailed by more than three points at any

time during its seven home wins this season (5-2 vs. Michigan with 18:10 left in first half on Dec. 2) ... the Irish shot at least 50 percent from the field for the sixth time this year ... Notre Dame forced at least 20 opponent turnovers for the 10th time this year, with only (then) third-ranked Maryland and Bowling Green (15 apiece) avoiding the turnover bug against the Irish ... Notre Dame had at least three double-digit scorers for the 11th time in Dame had at least three double-digit scorers for the 11th time in 12 games (lone exception came Dec. 8 at Purdue when the Irish had two in double figures)... all 11 Irish players found the scoring column for the fifth time this season ... sophomore center Erica Williamson had a career-high 16 points, one more than her total almost exactly one year earlier vs. Prairie View A&M (Dec. 28, 2006 at the Joyce Center) ... Williamson added a season-high three blocks and was one rebound shy of her season-best in that extensive views of the season of t category (nine vs. Miami-Ohio on Nov. 9) ... freshman forward Devereaux Peters matched her season high with eight rebounds, a mark she set in each of the first two games of her career (vs. Miami-Ohio and Western Kentucky); Peters also dished out a season-high four assists, one more than her total vs. Boston College on Nov. 24 ... junior guard Lindsay Schrader handed out a career-high five assists after logging four assists in a game on five prior occasions (most recently on Nov. 27 vs. Canisius) ... senior guard Tulyah Gaines recorded at least five assists for the third consecutive game and has a 4.0 assist/turnover ratio in that time (20 assists, five turnovers).





13

#14/14 Notre Dame 84, Richmond 59 January 2, 2008 Robins Center (Richmond, Va.)

Notre Dame (84)													
Player	min	fg-a	3fg-a	ft-a	reb	ast	pf	tp					
D'Amico	11	2-6	0-0	0-0	4	0	3	4					
Gaines	Gaines 28			2-2	1	1	2	4					
Allen	31	8-15	0-1	2-2	6	1	1	18					
Barlow	27	5-9	0-2	6-8	3	0	2	16					
Schrader 28		3-7	0-0	1-2	10	4	2	7					
Tsipis	3	0-0	0-0	0-0	0	1	0	0					
Peters	21	2-3	0-0	8-10	3	0	4	12					
Lechlitner	23	1-3	1-2	1-2	1	2	1	4					
Bruszewski	11	2-4	0-0	3-4	2	0	2	7					
Williamson 17		4-8	0-0	4-6	6	0	4	12					
Team					4								
Totals	200	28-62	1-5	27-36	40	9	21	84					

Richmond (59)											
Player	min	fg-a	3fg-a	ft-a	reb	ast	pf	tp			
Holzer	21	1-5	0-0	3-4	8	2	1	<u>tp</u> 5			
Campion	34	5-11	0-0	5-6	6	2	2	15			
Powell	33	2-3	0-1	2-2	1	3	3	6			
Shells	28	3-10	2-5	1-2	2	3	3	9			
McKnight	31	6-10	2-2	1-1	3	0	3	15			
Thomas	6	0-0	0-0 0-2		1	0	0	0			
Bell	20	2-3	1-2	0-0	1	0	4	5			
Zygaite	5	0-2	0-0	0-2	0	0	1	0			
Flynn	8	1-1	0-0	1-3	3	0	3	3			
Goring	14	0-3	0-1	1-2	4	0	3	1			
Team					2						
Totals	200	20-48	5-11	14-24	31	10	23	59			
Notre Dame Richmond)	40 44 30 29	=	84 59							

FG Pct: Notre Dame 45.2, Richmond 41.7. 3-PT FG Pct: Notre Dame 20.0, Richmond 45.5. FT Pct: Notre Dame 75.0, Richmond 88.3. Turnovers: Notre Dame 13, Richmond 28. Blocked Shots: Notre Dame 6 (D'Amico, Williamson 2), Richmond 4 (Flynn 2). Steals: Notre Dame 18 (Barlow 6), Richmond 4. Attendance: 1136

NOTES: Notre Dame improves to 3-0 all-time against Richmond. chalking up its largest margin of victory in the abbreviated series ... the Irish also earn their 11th consecutive win against the current Atlantic 10 Conference alignment ... with its current 10-game winning streak, Notre Dame now has strung together the 10th double-digit win streak in school history and first since a similar 10-game run from Jan. 16-Feb. 15, 2005 ... the Irish also won their fifth consecutive road game, which ironically also occurred during the aforementioned 2005 winning streak (Jan. 19-Feb. 15) Notre Dame's 12-1 start ties for the second-best 13-game debut in school history, equalling the 2004-05 club and trailing only the 2000-01 squad (13-0) ... the Irish now have held 11 of 13 opponents to fewer than 60 points ... the Richmond game marked just the third time all season Notre Dame did not have a positive assist-to-turnover ratio (nine assists and 13 turnovers) Notre Dame forced at least 20 opponent turnovers for the 11th time this season, coming up with at least 25 takeaways for the sixth time (third in four games) ... the 18 steals were the second-most for the Irish this season, behind the 21-steal effort vs. Boston College on Nov. 24 ... Notre Dame went 27-of-36 at 1.0007 vs. Boston College on Nov. 24 ... Notre Dame went 27-of-36 at the foul line, its highest totals from the stripe since Feb. 17, 2007 at Providence (28-of-36) ... the Irish had 21 offensive rebounds at Richmond, tying their second-best mark of the year (vs. Canisius on Nov. 27) and trailing only their 22 offensive boards vs. Boston College on Nov. 24 ... Notre Dame fielded at least three double-digit scorers for the 12th time in 13 games this season, with eight of those game featuring at least four in double figures the case at Richmond's senior quard Charal Allen (as was the case at Richmond) ... senior guard Charel Allen moved into 15th place on the Notre Dame career scoring list with 1,229 points, passing Letitia Bowen (1,219 from 1991-95); next up in Mary Beth Schueth with 1,233 points from 1981-85 ... sophomore guard Ashley Barlow tied her career high with six steals, matching her total from a Nov. 19, 2006 win over Western Michigan at the Joyce Center ... junior guard Lindsay Schrader notched her third double-digit rebounding night of the season and sixth of her career ... senior guard Tulyah Gaines tied her career high with five steals, a mark she originally set on Dec. 16, 2006 against IUPUI at the Joyce Center ... freshman forward Devereaux Peters scored in double figures for the seventh time

in eight games and also tallied a season-high three steals for the fifth time this year (most recently at Bowling Green on Dec. 5) ... sophomore center Erica Williamson scored in double figures for the second consecutive game and eighth time in her career ... freshman guard Brittany Mallory was a late scratch from the Richmond game after experiencing flu-like symptoms.

14

#3/3 Tennessee 87, #14/14 Notre Dame 63 January 5, 2008 Joyce Center (Notre Dame, Ind.)

Tennessee (87)											
Player	min	fg-a	3fg-a	ft-a	reb	ast	pf	tp			
Parker	31	9-14	0-0	2-3	8	4	1	20			
Anosike	20	5-10	0-0	3-3	9	2	3	13			
Bobbitt	30	2-6	2-4	0-0	1	6	1	6			
Bjorklund	26	7-11	7-9	0-0	3	1	2	21			
Hornbuckle	30	4-6	2-2	0-0	3	4	1	10			
Smallbone	14	0-2	0-2	2-2	2	2	1	2			
Baugh	12	1-5	0-0	0-0	2	1	1	2			
Auguste	19	4-7	0-1	1-1	7	2	1	9			
Fuller	18	1-5	0-2	2-2	3	1	1	4			
Team					1						
Totals	200	33-66	11-20	10-11	39	23	12	87			

Notre Dame (63)												
Player	min	fg-a	3fg-a	ft-a	reb	ast	pf	tp				
D'Amico	4	0-0	0-0	0-0	0	0	0	Ō				
Gaines	20	2-7	0-0	0-0	1	3	3	4				
Allen	32	7-13	1-1	1-1 2-3		2	3	17				
Barlow	26	3-9	0-2	2-5	5	3	0	8				
Schrader	25	3-7	0-0	1-1	0	2	0	7				
Peters	24	5-10	0-0	0-0	8	0	5	10				
Mallory	8	1-5	0-1	0-0	1	1	0	2				
Lechlitner	23	3-7	0-1	0-0	1	3	0	6				
Bruszewski	24	2-3	0-0	0-0	7	1	1	4				
Williamson	14	1-3	0-0	3-4	4	0	2	5				
Team					4							
Totals	200	27-64	1-5	8-13	35	15	14	63				
Tennessee Notre Dame		41 46 22 41	-	37 33								

FG Pct: Tennessee 50.0, Notre Dame 42.2. 3-PT FG Pct: Tennessee 55.0, Notre Dame 20.0. FT Pct: Tennessee 90.9, Notre Dame 61.5. Turnovers: Tennessee 14, Notre Dame 16. Blocked Shots: Tennessee 4 (Parker 2), Notre Dame 3. Steals: Tennessee 10 (Parker, Bobbitt 3), Notre Dame 10 (Gaines 3). Attendance: 11,418 (capacity).

NOTES: Notre Dame falls to 0-19 all-time against Tennessee, the only opponent the Irish have played a minimum of six times and never defeated ... both of Notre Dame's losses this season have come to the third-ranked team in the country (also 75-59 at Maryland on Nov. 16) ... Notre Dame allowed a season-high 87 points, three more than Bowling Green scored in an 86-84 Irish overtime win on Dec. 5 ... for only the second time all season, Notre Damefailed to place three players indouble figures, after also doing so at Purdue on Dec. 8 ... Notre Dame's bench continues to be one of its strengths, as the Irish reserves outscored their Tennessee counterparts, 27-17; Notre Dame has held a bench scoring edge in all 14 games this season, with the Irish second unit averaging 33 points per game and outscoring the opposition's bench by more than 19 points per game ... freshman forward Devereaux Peters scored in double figures for the eighth time in nine games and tied her season high with eight rebounds, a mark she'd hit three times before (most recently on Dec. 29 vs. Saint Francis-Pa) ... freshman forward Becca Bruszewski tied her season high with seven rebounds, having also grabbed seven boards at Maryland on Nov. 16 ... senior guard Charel Allen moved into 14th place on the Notre Dame all-time scoring list with 1,246 points, passing Mary Beth Schueth, who scored 1,233 points from 1981-85; next up for Allen is former teammate Megan Duffy, who collected 1,290 points from 2002-06 ... Notre Dame wore its alternate home uniforms (white with green trim) for the first time this season and fourth time since their inception last year; the Irish are 2-2 when wearing the alternate uniforms, with all four games coming against ranked opponents (wins vs. No. 10/9 Purdue and No. 17/16 Louisville, loss vs. No. 21/22 Rutgers last year) ... the Tennessee game was sold out, marking the fourth Joyce Center capacity crowd of 11,418 fans for a women's basketball game in school history and first since Dec. 31, 2005 (62-51 loss to UT) ... in ad

game **15**

#14/14 Notre Dame 82, Louisville 74 January 8, 2008 Freedom Hall (Louisville, Ky.)

Notre Dame (82)													
Player	min	fg-a	3fg-a	ft-a	reb	ast	pf	tp					
Peters	15	2-3	0-0	2-2	3	1	5	6					
Gaines	22	5-8	0-1	3-4	2	3	3	13					
Allen	33	10-16	1-2	5-7	9	0	2	26					
Barlow, A.	28	3-8	0-2	1-1	3	1	2	7					
Schrader	28	4-8	0-0	0-1	7	0	0	8					
Mallory	16	1-3	1-3	0-0	0	1	1	3					
Lechlitner	25	2-7	0-1	1-2	0	3	2	5					
Bruszewski	8	1-3	1-1	0-0	2	0	4	3					
D'Amico	6	0-2	0-0	0-0	2	0	0	0					
Williamson	19	2-3	0-0	7-8	6	0	4	11					
Team					4								
Totals	200	30-61	3-10	19-25	38	9	23	82					

Louisville (Player	74) min	fg-a	3fg-a	ft-a	reb	ast	pf	tp			
Bingham	38	9-18	0-0	4-8	8	4	2	22			
McCoughtry	38	8-25	0-7	5-8	13	1	2	21			
Wright	20	4-7	0-1	4-7	5	0	2	12			
Barlow, P.	34	1-5	0-0	1-2	3	5	5	3			
Radde	14	2-4	1-2	0-2	3	1	0	5			
Evans	2	0-0	0-0	0-0	0	0	1	0			
Simmons	12	1-2	0-1	0-0	3	1	2	2			
Terry	4	0-0	0-0	1-3	0	1	0	1			
Hinés	18	2-4	0-0	0-2	5	0	0	4			
Byrd	20	2-4	0-2	0-0	2	0	2	4			
Team					2						
Totals	200	29-69	1-13	15-32	44	13	17	74			
Notre Dame Louisville	!	38 44 38 36	=	82 74							

FG Pct: Notre Dame 49.2, Louisville 42.0. 3-PT FG Pct: Notre Dame 30.0, Louisville 7.7. FT Pct: Notre Dame 76.0, Louisville 46.9. Turnovers: Notre Dame 20, Louisville 19. Blocked Shots: Notre Dame 6 (Peters, D'Amico 2), Louisville 5 (Wright 2). Steals: Notre Dame 9 (Gaines, Allen 2), Louisville 6 (Bingham, McCoughtry 3). Technical Foul: UL bench. Attendance: 5,243.

NOTES: Notre Dame wins its sixth consecutive road game, its longest winning streak away from home since a 10-game run from Nov. 17, 2000 to Feb. 14, 2001 ... the Irish even the series with Louisville at 3-3, posting their highest point total ever against the Cardinals and winning at Freedom Hall for the first time since Feb. 21, 1994 (a 69-54 decision) ... Notre Dame's 13-2 record through 15 games matches its second-best start in program history, traling only the 15-0 debut in 2000-01; the Irish have been 13-2 or four other occasions (1977-78, 1998-99, 1999-2000 and most recently in 2004-05) ... Notre Dame scores at least 80 points for the ninth time this season, going 9-0 in such games and 109-3 (.973) since joining the BIG EAST conference in 1995-96 ... the Irish improve to 9-4 in BIG EAST openers, including a 4-3 mark when opening on the road ... Notre Dame felded at least three double-digit scorers for the 13th time in 15 games ... the Irish shot at least 45 percent from the field for the 10th time this season (10-0 record) ... Notre Dame's bench still has outscored its opponent's reserve unit in every game this season ... the Irish had a streak of 30 consecutive games with 18 or fewer turnovers snapped at Louisville, committing 20 giveaways; it's the highest turnover total for Notre Dame since it had 22 in an overtime loss at South Florida on Jan, 13, 2007 (almost exactly one year earlier) ... senior guard Tulyah Gaines scored in double figures for the third time this season and first since a season-high 15 points against Michigan on Dec. 2 ... sophomore center Erica Williamson cracked double digits for the third time in four games ... freshman forward Devereaux Peters earned her first career start at Louisville ... freshman forward Becca Bruszewski canned her first career three-pointer against the Cardinals ... head coach Muffet McGraw collects her 550th career rictory, improving to 550-222 (.712) in 26 seasons of coaching, with a 462-181 (.719) record at Notre Dame.







#16/16 West Virginia 56, #14/14 Notre Dame 50 January 13, 2008 WVU Coliseum (Morgantown, W.Va.)

Notre Dame (50)												
Player	min	fg-a	3fg-a	ft-a	reb	ast	pf	tp				
Peters	14	0-1	0-0	2-2	5	0	5	2				
Williamson	18	3-7	0-0	1-2	3	0	1	7				
Gaines	30	2-5	0-0	0-0	3	3	3	4				
Allen	38	3-14	1-4	4-4	1	0	1	11				
Barlow	21	1-7	1-2	2-2	6	1	2	5				
Mallory	18	3-7	3-7	0-0	0	1	4	9				
Lechlitner	18	0-5	0-2	1-2	4	2	0	1				
Schrader	22	1-5	0-0	4-6	4	0	2	6				
Bruszewski	20	0-2	0-1	5-6	4	1	2	5				
D'Amico	1	0-0	0-0	0-0	0	0	0	0				
Team					6							
Totals	200	13-53	5-16	19-24	36	8	20	50				

West Virginia (56)

vicat viiginia (co)											
Player	min	fg-a	3fg-a	ft-a	reb	ast	pf	tp			
Cole	38	2-10	0-0	2-4	7	5	4	6			
Sanni	30	6-13	0-0	3-4	6	1	4	15			
Owens	34	1-6	1-3	6-6	7	1	3	9			
Powell	32	1-4	0-0	0-0	10	0	3	2			
Bulger	36	7-13	1-3	2-3	4	0	3	17			
Repella	2	1-1	1-1	0-0	0	0	0	3			
Smith	1	0-0	0-0	0-0	0	0	0	0			
Davis	21	2-8	0-2	0-0	2	0	0	4			
Goodley	2	0-0	0-0	0-0	0	1	0	0			
Joye	2	0-0	0-0	0-0	0	0	0	0			
Small	2	0-0	0-0	0-0	1	0	1	0			
Team					6						
Totals	200	20-55	3-9	13-17	43	8	18	56			

Notre Dame 11 39 50 25 West Virginia

FG Pct: Notre Dame 24.5, West Virginia 36.4. 3-PT FG Pct: Notre Dame 31.3, West Virginia 33.3. FT Pct: Notre Dame 79.2, West Virginia 76.5. Turnovers: Notre Dame 18, West Virginia 23.Blocked Shots: Notre Dame 3 (Williamson 2), West Virginia 7 (Bulger 4). Steals: Notre Dame 10 (Peters, Barlow 3), West Virginia 10 (Powell 6). Attendance: 2.542.

NOTES: All three of Notre Dame's losses have come at the hands of Top 25 opponents, including two on the road (at #3 Maryland, vs. #3 Tennessee, at #16 West Virginia) ... the Irish also saw their vs. #3 lennessee, at #16 West Virginia) ... the Irish also saw their six-game road winning streak snapped, losing away from the Joyce Center for only the second time in eight games this season ... for the second time in three seasons, Notre Dame nearly pulled off the biggest comeback in school history (after trailing WVU by 22 points with 16:29 left), challenging the mark of 16 points, set against Connecticut on March 30, 2001 in the NCAA Final Four at St. Louis; on Feb. 7, 2006, Notre Dame erased a 21-point deficit vs. Villanova, forcing overtime at the Joyce Center before losing, 69-65 ... the Irish were held to their lowest point total and field goal percentage since Jan. 27, 2007, when they shot 24.2 percent from the field (16-of-66) in a 64-47 loss at #7/5 Connecticut... Notre Dame had an 18-game winning streak snapped when holding opponents to fewer than 60 points (first loss since Dec. 3, 2006, a 54-51 setback at home to Indiana) ... for the first time all season, the Irish had just one double-figure scorer (they had at least three in 13 of the previous 15 games) ... Notre Dame's 11 first-half points were one fewer than the old program record of 12, set in the opening half against #17 Virginia on Feb. 22, 1981 (a 68-40 Cavalier win on a neutral court in Chicago) ... West Virginia earns its second series in 17 games vs. the Irish, with both victories coming in Morgantown (also a 64-51 win on Jan. 17, 2004) ... both teams recorded their lowest point totals in the series ... it was the closest game between the Irish and Mountaineers since a 69-64 Notre Dame win on Feb. 1, 2003 at the Joyce Center (the closest game in the series) Notre Dame held WVU within a 10-point scoring window of 54-64 points for the 11th time in their last 12 meetings (only last year's 77-67 Irish win fell outside that window) ... Notre Dame forced at least 20 turnovers and collected at least 10 steals for the 12th time this season ... the Irish bench continues to have the upper hand on its opponents in every game this season, outscoring the WVU reserves, 21-7 ... freshman guard Brittany Mallory canned a season-high three three-pointers after hitting a pair of treys in five different games earlier this year (most recently on Dec. 5 at Bowling Green) ... feeshman forward Devereaux Peters matched her season-high steal total for the sixth time this year, collecting three thefts at WVU (she most recently had three steals on Jan. 2 at Richmond) ... sophomore center Erica Williamson returned to the lineup after starting the first four games of the season (her first career starts)



#17/15 Notre Dame 69, Villanova 58 January 16, 2008 Joyce Center (Notre Dame, Ind.)

Villanova (58)

villariova (၁၀)							
Player	min	fg-a	3fg-a	ft-a	reb	ast	pf	tp
Kurz	39	9-15	1-3	1-1	5	1	2	20
Witman	23	6-8	2-3	0-0	1	1	4	14
Karcic	33	4-8	3-4	0-1	4	2	3	11
Getty	31	0-7	0-3	0-0	4	3	2	0
Grant	20	0-1	0-0	0-0	3	1	0	0
Weiss	12	1-1	1-1	0-0	0	0	2	3
O'Connor	31	3-6	2-2	2-2	0	1	4	10
Dougherty	5	0-0	0-0	0-0	1	0	1	0
Swiezynski	2	0-0	0-0	0-0	0	0	0	0
Elliott	4	0-1	0-0	0-0	0	0	0	0
Team					3			
Totals	200	23-47	9-16	3-4	21	9	18	58

Notre Dame (69)

Player	min	fg-a	3fg-a	ft-a	reb	ast	pf	tp
Williamson	8	1-2	0-0	0-0	1	0	1	2
Gaines	33	1-5	0-0	0-0	1	3	2	2
Allen	37	4-9	0-0	5-6	3	3	0	13
Barlow	32	5-8	1-3	5-5	3	3	1	16
Schrader	31	5-5	0-0	2-2	8	2	0	12
Peters	28	5-8	0-0	5-5	6	1	4	15
Mallory	12	1-3	1-2	0-0	0	1	2	3
Lechlitner	14	2-4	0-0	0-0	2	0	2	4
Bruszewski	5	1-2	0-0	0-0	0	0	0	2
Team					1			
Totals	200	25-46	2-5	17-18	25	13	12	69
Villanova		32 26	_	58				

35 34 - 69 **Notre Dame**

FG Pct: Villanova 48.9, Notre Dame 54.3. 3-PT FG Pct: Villanova 56.3, Notre Dame 40.0. FT Pct: Villanova 75.0, Notre Dame 94.4. Turnovers: Villanova 24, Notre Dame 19. Blocked Shots: Villanova 3 (Karcic 2), Notre Dame 4 (Peters 3). **Steals:** Villanova 9 (Karcic 3), Notre Dame 17 (Peters 7). **Attendance:** 5,523.

NOTES: Notre Dame improves to 15-8 all-time against Villanova and wins back-to-back series games vs. the Wildcats for the first time since a series-long six-game winning streak from 1998-2000 ... the Irish have scored 65+ points in their last three games against Villanova after failing to do so in the previous seven contests ... Notre Dame has forced a combined total of 44 Villanova turnovers in its last two games against the Wildcats; VU came into this year's game leading the nation in fewest turnovers (11.2 per game) ... in fact, Villanova's 24 turnovers were its highest giveaway mark since Dec. 1, 2001, when the Wildcats had 26 turnovers in a 43-35 loss at Big 5 rival Temple ... Notre Dame had at least four double-figure scorers for the ninth time in 17 games this season, improving to 9-0 in those contests ... the Irish shot a season-best .944 (17-of-18) from the foul line, just missing the school record for free throw accuracy (18-of-18 at Valparaiso on Nov. 30, 2004). to #7 Connecticut ... Villanova's 21 rebounds are the fewest for a Notre Dame opponent since Jan. 4, 2006, when St. John's also had 21 boards in a 66-63 upset win over the visiting Irish ... Notre Dame notched at least 15 steals for the seventh time Jan. 2 ... the Irish now have held 13 of their 17 opponents to fewer than 60 points, going 12-1 in those contests ... freshman forward Devereaux Peters scored a season-high 15 points, one more than her total in the overtime win at Bowling Green on Dec. 5 ... Peters also tallied a season-high seven steals, the most for an Irish player since Jan. 30, 2005, when Megan Duffy also had seven thefts in a 65-59 win at #9/10 Connecticut ... in addition, Peters' seven steals tie for the fifth-most by an Irish player in Joyce Center history, a mark most recently attained by Duffy, who had seven steals against Colorado State on Nov. 22, 2004 ... senior guard Charel Allen moved into 13th place on the Notre Dame guard orlider later intover the form place of the Note Parise career scoring list with 1,296 points, passing former teammate Duffy, who had 1,290 points from 2002-06... junior guard Lindsay Schrader had a perfect shooting night (5-5 FG, 2-2 FT) en route to her highest scoring night since a 17-point, 12-rebound effort on Dec. 5 at Bowling Green; yet it wasn't Schrader's best career shooting performance, as she went 6-of-6 from the field on Dec. 4 2005 at Wisconsin



*1 Tulyah Gaines

Guard • 5-7 • Sr.-3V • North Las Vegas, Nev. (Cheyenne HS)

Honors/Awards

◆ Team tri-captain

2007-08 Highlights

- ◆ Has started past 59 games for Irish (including all 17 this year) ... averaging 6.5 points and 3.8 assists per game with 1.68 assist/turnover ratio ... ranks ninth in BIG EAST in assist/turnover ratio (68th in NCAA) and 12th in assists ... in conference games, tied for ninth in steals (2.33 spg.).
- Logged seven points and five assists in season opener vs. Miami (Ohio).
- Registered six points and five assists (no turnovers) in win over Western Kentucky.
- Scored six points and had two assists (no turnovers) at No. 3 Maryland.
- Tossed in 11 points (including first career three-pointer) and game-high three assists at Central Michigan.
- Credited with six points and three assists (no turnovers) vs. Boston College.
- Collected season-high 15 points (6-7 FG), four assists and three steals vs. Michigan.
- Had six assists (no turnovers) at Bowling Green; also made only basket 25 seconds into overtime, putting Irish in front and team never trailed again.
- Delivered eight points and six assists in victory over Valparaiso.
- Turned in one of best all-around efforts of season with six points, season-high seven rebounds and career-high-tying nine assists (two turnovers) at IUPUI.
- Chalked up six points and five assists (one turnover) in win over Saint Francis (Pa.).
- Matched career high with five steals in victory at Richmond.
- Had three more steals against No. 3 Tennessee.
- Bounced back from early foul trouble at Louisville, scoring 13 points (nine in second half), including 3-of-4 free throws in final 31 seconds to seal victory.
- Added three assists and three steals in season-high 33 minutes against Villanova.
- Averaging 3.0 steals in the past five games.

Gaines In The Notre Dame Career Record Book

Appeared in 100th collegiate game on Dec. 12 vs. Valparaiso.



Career Highs

Points

Career......27 vs. Cincinnati (1/10/07)

Rebounds

Career......... 11 at Cincinnati (2/25/06)

Assists

Career....9, three times (MR: at IUPUI, 12/21/07)

Field Goals

Career.....8, three times (MR: vs. Cincinnati, 1/10/07)

Field Goal Attempts

Career.... 15 vs. Bowling Green (11/13/06)

Three-Point Field Goals

Career.... 1, twice (MR: vs. Michigan, 12/2/07)

Three-Point Field Goal Attempts

Career......... 3 at Maryland (11/16/07)

Free Throws

Career......11 vs. Cincinnati (1/10/07)

Free Throw Attempts

Career....12, twice (MR: vs. Cincinnati, 1/10/07)

Steals

Career....5, twice (MR: at Richmond, 1/2/08)

Blocked Shots

Career.....2 at DePaul (2/26/07)

Minutes Played

Career...... 40 at Tennessee (12/30/06)

Miscellaneous

Double-doubles	1/0
Double-figure scoring games	21/3
20-point games	3/0
Double-figure assist games	0/0
5-assist games	22/6
5-steal games	2/1
(noted in season/career format)	

Gaines' Career Statistics

Season	GP-GS	MinAvg.	FG-FGA	Pct.	3FG-3FGA	Pct.	FT-FTA	Pct.	Off	Def	Tot	Avg.	PF-DQ	Α	Т	В	S	Pts	Avg.
2004-05	29-0	398-13.7	21-63	.333	0-0	.000	27-42	.643	17	40	57	2.0	39-0	31	56	1	24	69	2.4
2005-06	29-20	618-21.3	42-108	.389	0-0	.000	59-88	.670	29	65	94	3.2	59-0	50	65	2	28	143	4.9
2006-07	32-32	972-30.4	103-237	.435	0-8	.000	101-124	.815	21	60	81	2.5	93-3	125	113	4	66	307	9.6
2007-08	17-17	419-24.6	47-107	.439	2-7	.286	15-25	.600	6	29	35	2.1	33-0	64	38	0	28	111	6.5
TOTALS	107-69	2407-22.5	213-515	.414	2-15	.133	202-279	.724	73	194	267	2.5	224-3	270	272	7	146	630	5.9

2007-08 Game-By-Game	Statis	tics — Tu	lyah Gain	ies									
Date Opponent	Min	FG-FGA	3FG-FGA	FT-FTA	Off	Def	Tot	PF	Α	то	Blk	Stl	Pts
N9 Miami (Ohio) ¹ ^	20	3-8	0-0	1-4	0	2	2	1	5	2	0	0	7
N13 Western Kentucky ¹ ^	30	2-4	0-0	2-2	0	3	3	1	5	0	0	2	6
N16 @ #3 Maryland ¹	27	3-10	0-3	0-1	1	1	2	1	2	0	0	1	6
N20 @ Central Michigan^	26	5-8	1-1	0-0	0	1	1	1	3	4	0	0	11
N24 Boston College^	24	3-5	0-0	0-0	0	0	0	3	3	0	0	2	6
N27 Canisius^	19	2-2	0-0	0-2	1	1	2	4	2	3	0	0	4
D2 Michigan^	21	6-7	1-1	2-2	0	3	3	2	4	1	0	3	15
D5 @ Bowling Green^	20	1-4	0-0	1-2	1	1	2	4	6	0	0	1	3
D8 @ Purdue^	28	3-7	0-0	0-1	0	1	1	1	1	5	0	1	6
D12 Valparaiso^	20	3-7	0-0	2-2	2	1	3	1	6	2	0	0	8
D21 @ IUPUI^	28	2-7	0-0	2-3	1	6	7	1	9	2	0	2	6
D29 Saint Francis (Pa.)^	23	3-6	0-1	0-0	0	1	1	0	5	1	0	1	6
J2 @ Richmond^	28	1-7	0-0	2-2	0	1	1	2	1	5	0	5	4
J5 #3 Tennessee^	20	2-7	0-0	0-0	0	1	1	3	3	3	0	3	4
J8 • @ Louisville^	22	5-8	0-1	3-4	0	2	2	3	3	4	0	2	13
J13 • @ #16 West Virginia^	30	2-5	0-0	0-0	0	3	3	3	3	4	0	2	4
J16 • Villanova^	33	1-5	0-0	0-0	0	1	1	2	3	2	0	3	2

Gaines in the BIG EAST Conference

Season	GP-GS	MinAvg.	FG-FGA	Pct.	3FG-3FGA	Pct.	FT-FTA	Pct.	Off	Def	Tot	Avg.	PF-DQ	Α	Т	В	s	Pts	Avg.
2004-05	16-0	221-13.8	11-33	.333	0-0	.000	11-19	.579	10	25	35	2.2	21-0	17	24	1	13	33	2.1
2005-06	16-14	380-23.8	23-61	.377	0-0	.000	34-50	.680	18	38	56	3.5	37-0	35	39	1	17	80	5.0
2006-07	16-16	487-30.4	48-118	.407	0-0	.000	55-65	.846	13	32	45	2.8	41-2	70	47	3	37	151	9.4
2007-08	3-3	85-28.3	8-18	.444	0-1	.000	3-4	.750	0	6	6	2.0	8-0	9	10	0	7	19	6.3
TOTALS	51-33	1173-23.0	90-230	.391	0-1	.000	103-138	.746	41	101	142	2.8	107-2	131	120	5	74	283	5.5

<u>J19</u> • @ Georgetown • = indicates BIG EAST Conference game // ^ = indicates game started 1 = Preseason WNIT (semifinalist)

*2 Charel Allen

Guard • 5-11 • Sr.-3V • Monessen, Pa. (Monessen HS)

Honors/Awards

- ◆ Team tri-captain
- Preseason WNIT All-Tournament Team
- ◆ BIG EAST Weekly Honor Roll (Jan. 7)
- State Farm Wade Trophy/Wooden Award/Naismith Trophy preseason watch lists
- Preseason All-America (The Sporting News second team; CSTV.com honorable mention)
- ♦ Preseason All-BIG EAST Conference

2007-08 Highlights

- Started all 17 games, averaging team-high 14.3 points per game, along with 5.1 rebounds, 2.8 assists and 1.8 steals per game ... ranks 16th in BIG EAST in scoring and ninth in free throw percentage (.826) ... during conference games, tied for sixth in BIG EAST in scoring (16.7 ppg) and tied for 13th in free throw percentage (.824).
- Collected 16 points, six rebounds and four steals vs. WKU.
- Scored team-high 16 points and grabbed five rebounds at No. 3 Maryland.
- ◆ Logged 15 points, career-high eight assists and career-high-tying five steals against Boston College.
- Efficient outing vs. Canisius with 17 points (7-10 FG, 1-1 3FG), five rebounds and three steals in only 21 minutes.
- Set the tone vs. Michigan with 19 points (8-11 FG), team-high seven rebounds and gamebest five assists (no turnovers).
- Scored team-high 17 points at Bowling Green, including seven of team's 12 points in overtime, capped by game-winning foul line jumper with 00.8 seconds left.
- Collected 10 points, eight rebounds and game-high six assists (one turnover) in program's first-ever victory at Purdue.
- Picked up 14 points (7-11 FG) and four assists against Valparaiso, making her final seven shots from the floor after starting the night 0-for-4.
- Tallied team-high 12 points and career-high-tying five steals in win at IUPUI.
- Poured in game-high 18 points (8-15 FG) and grabbed six rebounds at Richmond.
- Registered team-high 17 points (7-13 FG) against No. 3 Tennessee.
- Posted season highs for points (26 on 10-16 FG) and rebounds (9) at Louisville.
- Scored team-high 11 points at No. 16 West Virginia.
- Dropped in 13 points and added three assists in win over Villanova.

Allen In The Notre Dame Career Record Book

- 13th in scoring (1,296 points; next up is Margaret Nowlin (1,312 from '88-92)).
- Tied-7th in free throw percentage (.797; tied with Karen Robinson (.797 from '87-91)).
- 8th in field goals attempted (1,176; next up is Alicia Ratay (1,206 from '99-03)).
- Dished out 200th assist at Louisville (Jan. 8), becoming only seventh player in school history with 1,000 points, 500 rebounds and 200 assists in career ... also 27 steals shy of becoming first player in Irish history to reach aforementioned marks plus 200 steals.
- Made 50th career start Wednesday against Villanova.



Career Highs

Points

Career......31 vs. St. John's (1/16/07)

Rebounds

Career......13 vs. DePaul (2/11/07)

Assists

Career.... 8 vs. Boston College (11/24/07)

Field Goals

Career......14 vs. St. John's (1/16/07)

Field Goal Attempts

Career.....20, five times (MR: at Villanova, 2/13/07)

Three-Point Field Goals

Career....4 vs. North Carolina (3/20/07)

Three-Point Field Goal Attempts

Career.... 7, three times (MR: vs. Rutgers, 2/24/07)

Free Throws

Career......9 vs. West Virginia (2/4/07)

Free Throw Attempts

Career..... 10 vs. West Virginia (2/4/07)

Steals

Career.... 5, five times (MR: at IUPUI, 12/21/07)

Blocked Shots

Career......3 vs. South Florida (3/4/06)

Minutes Played

Career.... 40 vs. Bowling Green (11/13/06)

Miscellaneous

Double-doubles	3/0
Double-figure scoring games	66/14
20-point games	12*/1
Double-figure rebound games	3/0
5-assist games	7/3
5-steal games	5/2
(noted in season/career format)	
* - includes one 30-point game	

Allen's Career Statistics

Season	GP-GS	MinAvg.	FG-FGA	Pct.	3FG-3FGA	Pct.	FT-FTA	Pct.	Off	Def	Tot	Avg.	PF-DQ	Α	Т	В	S	Pts	Avg.
2004-05	33-0	794-24.1	87-199	.437	7-16	.438	72-85	.847	48	89	137	4.2	63-1	47	60	11	39	253	7.7
2005-06	30-1	737-24.6	104-285	.365	15-57	.263	32-53	.604	39	91	130	4.3	45-0	39	41	16	41	255	8.5
2006-07	32-32	1082-33.8	213-491	.434	26-85	.306	93-111	.838	63	134	197	6.2	67-1	69	77	18	63	545	17.0
2007-08	17-17	497-29.2	99-201	.493	7-27	.259	38-46	.826	25	62	87	5.1	21-0	48	31	7	30	243	14.3
TOTALS	112-50	3110-27.8	503-1176	.428	55-185	.297	235-295	.797	175	376	551	4.9	196-2	203	209	52	173	1296	11.6

2007-08 Game-By-Game	Statis	tics — Cl	harel Alle	n									
Date Opponent	Min	FG-FGA	3FG-FGA	FT-FTA	Off	Def	Tot	PF	Α	то	Blk	Stl	Pts
N9 Miami (Ohio)1^	20	4-10	0-0	0-1	3	3	6	3	4	2	0	1	8
N13 Western Kentucky ¹ ^	33	8-18	0-3	0-2	1	5	6	0	2	4	1	4	16
N16 @ #3 Maryland ¹	26	7-15	1-5	1-1	2	3	5	1	1	0	0	0	16
N20 @ Central Michigan^	28	2-6	0-1	2-2	2	5	7	2	2	0	0	0	6
N24 Boston College^	29	5-12	0-2	5-6	0	1	1	1	8	2	0	5	15
N27 Canisius^	21	7-10	1-1	2-2	2	3	5	0	3	1	0	3	17
D2 Michigan^	28	8-11	1-1	2-2	2	5	7	1	5	0	0	1	19
D5 @ Bowling Green^	38	6-13	1-2	4-4	1	6	7	3	2	5	2	1	17
D8 @ Purdue^	32	5-13	0-3	0-0	1	7	8	2	6	1	0	0	10
D12 Valparaiso^	23	7-11	0-0	0-0	0	4	4	0	4	0	1	1	14
D21 @ IUPUI^	26	4-7	0-1	4-4	2	1	3	1	3	1	0	5	12
D29 Saint Francis (Pa.)^	22	4-8	0-0	0-0	1	4	5	0	2	0	1	2	8
J2 @ Richmond^	31	8-15	0-1	2-2	4	2	6	1	1	0	0	0	18
J5 #3 Tennessee^	32	7-13	1-1	2-3	2	2	4	3	2	2	1	2	17
J8 • @ Louisville^	33	10-16	1-2	5-7	1	8	9	2	0	5	1	2	26
J13 • @ #16 West Virginia^	38	3-14	1-4	4-4	0	1	1	1	0	4	0	1	11
J16 • Villanova^	37	4-9	0-0	5-6	1	2	3	0	3	4	0	2	13

Allen in the BIG EAST Conference

Season	GP-GS	MinAvg.	FG-FGA	Pct.	3FG-3FGA	Pct.	FT-FTA	Pct.	Off	Def	Tot	Avg.	PF-DQ	Α	т	В	s	Pts	Avg.
2004-05	16-0	403-25.2	50-97	.515	4-7	.571	32-38	.842	26	51	77	4.8	24-0	22	31	2	18	136	8.5
2005-06	16-1	412-25.8	66-179	.369	10-36	.278	10-22	.455	24	42	66	4.1	21-0	19	21	11	25	152	9.5
2006-07	16-16	538-33.6	120-270	.444	12-37	.324	56-65	.862	41	71	112	7.0	33-1	39	36	11	28	308	19.3
2007-08	3-3	108-36.0	17-39	.436	2-6	.333	14-17	.824	2	11	13	4.3	3-0	3	13	1	5	50	16.7
TOTALS	51-20	1461-28.6	253-585	.432	28-86	.326	112-142	.789	93	175	268	5.3	81-1	83	101	25	76	646	12.7

<u>J19</u> • @ Georgetown • = indicates BIG EAST Conference game // ^ = indicates game started 1 = Preseason WNIT (semifinalist)

*11 Amanda Tsipis

Guard • 5-9 • Sr.-3V • Perry, Ohio (Perry HS)

Honors/Awards

◆ Team tri-captain

2007-08 Highlights

- Has appeared in 11 games, averaging career highs of 1.3 points and 0.6 rebounds per game.
- Played five minutes in season opener vs. Miami (Ohio), scoring career-high three points and grabbing a rebound.
- Did not score (0-1 3FG) in two minutes against Western Kentucky.
- ◆ Tallied two points (2-2 FT), one rebound, one assist and one steal in season-high six minutes at Central Michigan.
- Played three minutes vs. Boston College.
- Knocked down pair of free throws vs. Canisius, while also tying career high with two rebounds and dishing out one assist in five minutes.
- Matched career high with three points vs. Michigan, connecting on first career triple.
- Appeared in final minute of win at Purdue.
- Scored two points (2-2 FT) and snared a rebound in a career-high-tying seven minutes against Valparaiso.
- Played three minutes in victory at IUPUI.
- Notched two points in career-high-tying seven minutes against Saint Francis (Pa.).
- Delivered an assist in three minutes at Richmond.



Career Highs

Points

Career.... 3, twice (MR: vs. Michigan, 12/2/07)

Rebounds

Career....2, three times (MR: vs. St. Francis, 12/29/07)

∆ssists

Career.....1, four times (MR: at Richmond, 1/2/08)

Field Goals

Career....1, six times (MR: vs. St. Francis, 12/29/07)

Field Goal Attempts

Career....2, three times (MR: vs. St. Francis, 12/29/07)

Three-Point Field Goals

Career......1 vs. Michigan (12/2/07)

Three-Point Field Goal Attempts

Career......2 vs. St. John's (1/16/07)

Free Throws

Career.....2, five times (MR: vs. Valparaiso, 12/12/07)

Free Throw Attempts

Career.....2, six times (MR: vs. Valparaiso, 12/12/07)

Steals

Career.....2 vs. W. Michigan (11/19/06)

Blocked Shots

Career.....None

Minutes Played

Career....7, three times (MR: vs. St. Francis, 12/29/07)

Miscellaneous

Double-doubles	0/0
Double-figure scoring games	0/0
20-point games	0/0
Double-figure assist games	0/0
5-assist games	0/0
5-steal games	0/0
(noted in season/career format)	

Tsipis' Career Statistics

Season	GP-GS	MinAvg.	FG-FGA	Pct.	3FG-3FGA	Pct.	FT-FTA	Pct.	Off	Def	Tot	Avg.	PF-DQ	Α	Т	В	s	Pts	Avg.
2004-05	12-0	32-2.7	2-5	.400	0-0	.000	2-2	1.000	1	0	1	0.1	1-0	1	2	0	0	6	0.5
2005-06	7-0	14-2.0	0-1	.000	0-1	.000	0-0	.000	0	0	0	0.0	1-0	0	0	0	0	0	0.0
2006-07	16-0	28-1.8	1-4	.250	0-3	.000	2-2	1.000	2	0	2	0.1	2-0	0	1	0	2	4	0.3
2007-08	11-0	46-4.2	3-8	.375	1-3	.333	7-8	.875	2	5	7	0.6	2-0	3	4	0	1	14	1.3
TOTALS	46-0	120-2.6	6-18	.333	1-7	.143	11-12	.917	5	5	10	0.2	6-0	4	7	0	3	24	0.5

2007-08 Game-By-Gam	e Statis	tics — Aı	manda Ts	ipis									
Date Opponent	Min	FG-FGA	3FG-FGA	FT-FTA	Off	Def	Tot	PF	Α	то	Blk	Stl	Pts
N9 Miami (Ohio) ¹	5	1-1	0-0	1-2	1	0	1	1	0	0	0	0	3
N13 Western Kentucky ¹	2	0-1	0-1	0-0	0	0	0	0	0	1	0	0	0
N16 @ #3 Maryland ¹		Did not pla	у										
N20 @ Central Michigan	6	0-1	0-0	2-2	0	1	1	0	1	0	0	1	2
N24 Boston College	3	0-0	0-0	0-0	0	0	0	0	0	0	0	0	0
N27 Canisius	5	0-0	0-0	2-2	0	2	2	0	1	1	0	0	2
D2 Michigan	4	1-1	1-1	0-0	0	0	0	1	0	0	0	0	3
D5 @ Bowling Green		Did not pla	у										
D8 @ Purdue	1	0-0	0-0	0-0	0	0	0	0	0	0	0	0	0
D12 Valparaiso	7	0-2	0-1	2-2	0	1	1	0	0	2	0	0	2
D21 @ IUPUI	3	0-0	0-0	0-0	0	0	0	0	0	0	0	0	0
D29 Saint Francis (Pa.)	7	1-2	0-0	0-0	1	1	2	0	0	0	0	0	2
J2 @ Richmond	3	0-0	0-0	0-0	0	0	0	0	1	0	0	0	0
J5 #3 Tennessee		Did not pla	У										
J8 • @ Louisville		Did not pla	у										
J13 • @ #16 West Virginia		Did not pla	у										
J16 • Villanova		Did not pla	у										
I10 • @ Coorgetown													

Tsipis in the BIG EAST Conference

Season	GP-GS	MinAvg.	FG-FGA	Pct.	3FG-3FGA	Pct.	FT-FTA	Pct.	Off	Def	Tot	Avg.	PF-DQ	Α	Т	В	s	Pts	Avg.
2004-05	4-0	11-2.8	1-3	.333	0-0	.000	0-0	.000	1	0	1	0.3	1-0	0	2	0	0	2	0.5
2005-06	3-0	4-1.3	0-0	.000	0-0	.000	0-0	.000	0	0	0	0.0	1-0	0	0	0	0	0	0.0
2006-07	10-0	11-1.1	0-3	.000	0-3	.000	2-2	1.000	0	0	0	0.0	1-0	0	1	0	0	2	0.2
2007-08		Н	las not yet	played	this season														
TOTALS	17-0	26-1.5	1-6	.167	0-3	.000	2-2	1.000	1	0	1	0.3	3-0	0	3	0	0	4	0.2


J19 • @ Georgetown
• = indicates BIG EAST Conference game // ^ = indicates game started
1 = Preseason WNIT (semifinalist)

*14 Devereaux Peters

Forward • 6-2 • Fr.-HS • Chicago, III. (Fenwick HS)

2007-08 Highlights

- ◆ Has seen action in all 17 games (two starts), averaging 8.6 points, 5.4 rebounds and team-leading 2.24 blocks per game with .532 field goal percentage ... leads BIG EAST in blocked shots (37th in NCAA), ranks 10th in field goal percentage and tied for 13th in steals (2.0 spg) ... during conference play, leads BIG EAST in steals (3.67 spg), tied for lead in free throw percentage (1.000) and fifth in blocked shots (2.0 bpg).
- Made college debut vs. Miami (Ohio), coming off the bench to register six points, eight rebounds and game-high five blocks in 15 minutes.
- Had four points, team-high eight rebounds and three steals against Western Kentucky.
- Turned in strong performance off the bench at No. 3 Maryland, collecting 12 points (first career double-figure scoring game), six rebounds and two blocks in 34 minutes.
- Navigated through early foul trouble at Central Michigan, collecting four points, seven rebounds and three blocks in 14 minutes.
- Registered four points, three assists and three steals against Boston College.
- Returned to double figures with 12 points (5-10 FG) against Canisius, while also chipping in six rebounds and three blocks in team-high 27 minutes.
- Notched 10 points (5-6 FG), four rebounds and three steals in victory over Michigan.
- Tossed in 14 points (6-11 FG), as well as three more steals and four blocks in 31 minutes of overtime win at Bowling Green.
- Had five points (including first-half three-point play) and six rebounds at Purdue.
- Tallied 10 points (4-5 FG), three blocks and two steals in win over Valparaiso.
- Collected 11 points and four blocks at IUPUI.
- Registered 10 points (5-7 FG), season-high-tying eight rebounds and season-best four assists in win over Saint Francis (Pa.).
- Scored 12 points, including season-high 8-10 FT, at Richmond and added three steals.
- ◆ Came off bench to chalk up 10 points (5-10 FG), season-high-tying eight rebounds and two steals against No. 3 Tennessee.
- Made first start at Louisville, scoring six points in 15 minutes.
- Notched two points, five rebounds and three steals at No. 16 West Virginia.
- Had season-high 15 points (5-8 FG, 5-5 FT), six rebounds and season-best seven steals vs. Villanova; most steals by ND player since 1/30/05 (Megan Duffy at Connecticut).



Career Highs

Points

Career........ 15 vs. Villanova (1/16/08)

Rebounds

Career....8, four times (MR: vs. Tennessee, 1/5/08)

Assists

Career....4 vs. Saint Francis (12/29/07)

Field Goals

Career....6, twice (MR: at BG, 12/5/07)

Field Goal Attempts

Career....... 15 at Maryland (11/16/07)

Three-Point Field Goals

Career.....None

Three-Point Field Goal Attempts

Career.....None

Free Throws

Career.....8 at Richmond (1/2/08)

Free Throw Attempts

Career.....10 at Richmond (1/2/08)

Steals

Career...... 7 vs. Villanova (1/16/08)

Blocked Shots

Career..... 5 vs. Miami (Ohio) (11/9/07)

Minutes Played

Career.......34 at Maryland (11/16/07)

Miscellaneous

Double-doubles	0/0
Double-figure scoring games	. 10/10
20-point games	0/0
Double-figure rebound games	0/0
5-block games	1/1
5-steal games	1/1
(noted in season/career format)	

Peters' Career Statistics

Season	GP-GS	MinAvg.	FG-FGA	Pct.	3FG-3FGA	Pct.	FT-FTA	Pct.	Off	Def	Tot	Avg.	PF-DQ	Α	Т	В	S	Pts	Avg.
2007-08	17-2	364-21.4	59-111	.532	0-0	.000	29-36	.806	41	50	91	5.4	55-3	17	32	38	34	147	8.6
TOTALS	17-2	364-21.4	59-111	.532	0-0	.000	29-36	.806	41	50	91	5.4	55-3	17	32	38	34	147	8.6

2007-08 Game-By-Game	Statis	tics — Do	evereaux	Peters									
Date Opponent	Min	FG-FGA	3FG-FGA	FT-FTA	Off	Def	Tot	PF	Α	то	Blk	Stl	Pts
N9 Miami (Ohio)1	15	2-3	0-0	2-2	2	6	8	3	2	1	5	1	6
N13 Western Kentucky ¹	22	2-8	0-0	0-0	4	4	8	4	0	2	2	3	4
N16 @ #3 Maryland ¹	34	6-15	0-0	0-0	4	2	6	0	0	1	2	1	12
N20 @ Central Michigan	14	2-4	0-0	0-0	2	5	7	2	2	3	3	0	4
N24 Boston College	18	2-4	0-0	0-0	1	1	2	3	3	1	1	3	4
N27 Canisius	27	5-10	0-0	2-3	5	1	6	3	2	2	3	1	12
D2 Michigan	15	5-6	0-0	0-0	1	3	4	4	1	2	1	3	10
D5 @ Bowling Green	31	6-11	0-0	2-3	2	2	4	4	0	2	4	3	14
D8 @ Purdue	15	2-5	0-0	1-1	2	4	6	3	0	11	11	11	5
D12 Valparaiso	22	4-5	0-0	2-2	2	1	3	3	1	2	3	2	10
D21 @ IUPUI	24	4-8	0-0	3-4	3	1	4	2	0	3	4	0	11
D29 Saint Francis (Pa.)	25	5-7	0-0	0-2	5	3	8	1	4	2	1	0	10
J2 @ Richmond	21	2-3	0-0	8-10	2	1	3	4	0	11	1	3	12
J5 #3 Tennessee	24	5-10	0-0	0-0	4	4	8	5	0	2	1	2	10
J8 • @ Louisville^	15	2-3	0-0	2-2	1	2	3	5	1	2	2	1	6
J13 • @ #16 West Virginia^	14	0-1	0-0	2-2	1	4	5	5	0	2	1	3	2
J16 • Villanova	28	5-8	0-0	5-5	0	6	6	4	1	3	3	7	15

Peters in the BIG EAST Conference

Seas	son	GP-GS	MinAvg.	FG-FGA	Pct.	3FG-3FGA	Pct.	FT-FTA	Pct.	Off	Def	Tot	Avg.	PF-DQ	Α	T	В	s	Pts	Avg.
2007	7-08	3-3	57-19.0	7-12	.583	0-0	.000	9-9	1.000	2	12	14	4.7	14-2	2	7	6	11	23	7.7
тот	ALS	3-3	57-19.0	7-12	.583	0-0	.000	9-9	1.000	2	12	14	4.7	14-2	2	7	6	11	23	7.7

J19 • @ Georgetown
• = indicates BIG EAST Conference game // ^ = indicates game started
1 = Preseason WNIT (semifinalist)

*20 Ashley Barlow

Guard • 5-9 • So.-1V • Indianapolis, Ind. (Pike HS)

Honors/Awards


◆ BIG EAST Weekly Honor Roll (Dec. 17)

2007-08 Highlights

- Started all 17 games, averaging 12.1 points per game (second on team) and team-high 2.12 steals per game, along with 4.4 rebounds per game, .500 field goal percentage and team-high .362 three-point percentage ... ranks 27th in BIG EAST in scoring, tied for fifth in free throw percentage (.857; 46th in NCAA), tied for 10th in steals and tied for 14th in field goal percentage ... during conference play, tied for BIG EAST lead in free throw percentage (1.000) and tied for fifth in steals (2.67 spg).
- ◆ Looked strong in season opener vs. Miami (Ohio), scoring 19 points (8-14 FG).
- Paced Irish with game-high 18 points (5-8 FG, 3-4 3FG) against Western Kentucky.
- Played just 12 minutes at No. 3 Maryland due to first-half foul trouble and being shaken up during collision under basket in second half.
- ♦ Bounced back well at Central Michigan, posting second career double-double with 12 points (5-9 FG) and career-high 11 rebounds in 18 minutes.
- Chalked up 13 points, seven rebounds and four steals in win over Boston College.
- Had well-balanced effort against Canisius with game highs of 18 points, seven rebounds, career-best six assists and four steals.
- Scored 10 points before fouling out late in regulation of OT win at Bowling Green.
- Erupted for career-high 22 points (6-11 FG, 3-6 3FG, 7-7 FT), including 19 in the second half of program's first-ever win at Purdue; sparked 17-5 second-half run with 11 points, including trio of three-pointers (two in 32-second span, second of which put Irish ahead to stay with 12:08 left).
- Collected game-high 19 points (8-12 FG, 3-4 3FG) in just 22 minutes vs. Valparaiso, scoring 15 points (6-8 FG, 3-4 3FG) in the first half.
- ◆ Scored 12 points (5-7 FG, 2-3 3FG) in only 14 minutes against Saint Francis (Pa.).
- Contributed 16 points, including 12 in a pair of key first-half runs, and tied career high with six steals in victory at Richmond.
- ◆ Led Irish with team-high 16 points (5-8 FG, 5-5 FT) against Villanova, while also adding four steals and three assists.

Barlow In The Notre Dame Career Record Book

- 3rd in free throw percentage (.836; next up is Megan Duffy (.859 from '02-06))
- ◆ 5th in steals per game (2.02; next up is Michelle Marciniak (2.03 from '91-92))
- Scored 500th career point on Jan. 5 against No. 3 Tennessee.



Career Highs

Points

Career.....22 at Purdue (12/8/07)

Rebounds

Career....11 at Central Michigan (11/20/07)

Assists

Career........... 6 vs. Canisius (11/27/07)

Field Goals

Career.... 8, twice (MR: vs. Valparaiso, 12/12/07)

Field Goal Attempts

Career......17 vs. Louisville (2/7/07)

Three-Point Field Goals

Career.... 3, six times (MR: vs. Valparaiso, 12/12/07)

Three-Point Field Goal Attempts

Career......6 at Purdue (12/8/07)

Free Throws

Career.... 13 vs. Prairie View (12/28/06)

Free Throw Attempts

Career.... 13 vs. Prairie View (12/28/06)

Steals

Career....6, twice (MR: at Richmond, 1/2/08)

Blocked Shots

Career.... 1, three times (MR: vs. Louisville, 2/7/07)

Minutes Played

Career.....38 at Villanova (2/13/07)

Miscellaneous

Double-doubles	2/1
Double-figure scoring games	. 26/11
20-point games	3/1
Double-figure rebound games	3/1
5-assist games	1/1
5-steal games	5/2
(noted in season/career format)	

Barlow's Career Statistics

Season	GP-GS	MinAvg.	FG-FGA	Pct.	3FG-3FGA	Pct.	FT-FTA	Pct.	Off	Def	Tot	Avg.	PF-DQ	Α	Т	В	s	Pts	Avg.
2006-07	32-3	810-25.3	110-254	.433	19-58	.328	90-109	.826	79	94	173	5.4	80-3	61	70	3	63	329	10.3
2007-08	17-17	418-24.6	70-140	.500	17-47	.362	48-56	.857	26	48	74	4.4	40-1	33	27	0	36	205	12.1
TOTALS	49-20	1228-25.1	180-394	.457	36-105	.343	138-165	.836	105	142	247	5.0	120-4	94	97	3	99	534	10.9

2007-08 Game-By-Game	Statis	tics — As	shley Barl	low									
Date Opponent	Min	FG-FGA	3FG-FGA	FT-FTA	Off	Def	Tot	PF	Α	то	Blk	Stl	Pts
N9 Miami (Ohio) ¹ ^	29	8-14	1-5	2-2	1	3	4	1	2	1	0	2	19
N13 Western Kentucky ¹ ^	25	5-8	3-4	5-6	1	2	3	4	1	0	0	0	18
N16 @ #3 Maryland ¹ ^	12	0-1	0-1	2-2	0	0	0	3	0	0	0	1	2
N20 @ Central Michigan^	18	5-9	0-1	2-3	3	8	11	3	1	1	0	1	12
N24 Boston College^	24	4-9	1-3	4-4	4	3	7	2	3	1	0	4	13
N27 Canisius^	24	5-9	2-4	6-6	4	3	7	2	6	2	0	4	18
D2 Michigan^	27	1-5	0-2	2-2	0	3	3	4	3	1	0	1	4
D5 @ Bowling Green^	25	4-9	0-1	2-3	2	1	3	5	2	1	0	1	10
D8 @ Purdue^	34	6-11	3-6	7-7	0	3	3	2	2	1	0	5	22
D12 Valparaiso^	22	8-12	3-4	0-0	2	3	5	1	1	1	0	2	19
D21 @ IUPUI^	30	2-5	0-2	0-0	1	5	6	3	3	1	0	1	4
D29 Saint Francis (Pa.)^	14	5-7	2-3	0-0	1	1	2	3	1	2	0	0	12
J2 @ Richmond^	27	5-9	0-2	6-8	2	1	3	2	0	2	0	6	16
J5 #3 Tennessee^	26	3-9	0-2	2-5	2	3	5	0	3	4	0	0	8
J8 • @ Louisville^	28	3-8	0-2	1-1	1	2	3	2	1	1	0	1	7
J13 • @ #16 West Virginia^	21	1-7	1-2	2-2	1	5	6	2	1	4	0	3	5
J16 • Villanova^	32	5-8	1-3	5-5	1	2	3	1	3	4	0	4	16

Barlow in the BIG EAST Conference

Season	GP-GS	MinAvg.	FG-FGA	Pct.	3FG-3FGA	Pct.	FT-FTA	Pct.	Off	Def	Tot	Avg.	PF-DQ	Α	Т	В	s	Pts	Avg.
2006-07	16-2	408-25.5	62-137	.453	13-34	.382	35-49	.714	34	44	78	4.9	44-2	29	36	1	26	172	10.8
2007-08	3-3	81-27.0	9-23	.391	2-7	.286	8-8	1.000	3	9	12	4.0	5-0	5	9	0	8	28	9.3
TOTALS	19-5	489-25.7	71-160	.444	15-41	.366	43-57	.754	37	53	90	4.7	49-2	34	45	1	34	200	10.5

<u>J19</u> • @ Georgetown • = indicates BIG EAST Conference game // ^ = indicates game started 1 = Preseason WNIT (semifinalist)

*22 Brittany Mallory

Guard • 5-10 • Fr.-HS • Baltimore, Md. (McDonogh School)

2007-08 Highlights

- Has played in 16 games, averaging 6.5 points and 2.1 rebounds per game; also tied for team lead with 17 three-point field goals ... during conference play, tied for 14th in BIG EAST with .417 three-point percentage
- ◆ Made college debut in season opener vs. Miami (Ohio), picking up six points, seven rebounds and two steals in 28 minutes.
- Scored four points in 11 minutes against Western Kentucky.
- Had three steals in homecoming game at No. 3 Maryland.
- Tallied eight points at Central Michigan, including pair of three-pointers 36 seconds apart that sparked backbreaking 20-0 Irish run late in first half.
- Posted first career double-figure scoring game with season-high 13 points and three steals in 14 minutes against Boston College.
- Scored in double digits for second consecutive outing with 10 points, six rebounds and three assists in win over Canisius.
- Notched seven points against Michigan.
- Came off bench to toss in 12 points at Bowling Green, including 10 in less than five minutes during an 18-6 Irish run late in the first half.
- Tallied season-high four assists and three steals at Purdue.
- Scored 10 points (season-high 6-6 FT) and swiped season-best four steals in victory over Valparaiso.
- Collected nine points and three steals at IUPUI.
- Dropped in seven points with three rebounds and two steals vs. Saint Francis (Pa.).
- Did not play at Richmond after experiencing flu-like symptoms, but returned to action the following game vs. No. 3 Tennessee (two points in eight minutes).
- Made BIG EAST debut at Louisville, scoring three points (1-3 3FG) in 16 minutes.
- Played key role in second-half comeback at No. 16 West Virginia, scoring all nine of her points on season-high three three-pointers (seven attempts), including two treys in final five minutes as Irish rallied from 22 points back to within one point twice down stretch.



Career Highs

Points

Career....13 vs. Boston College (11/24/07)

Rebounds

Career..... 7 vs. Miami (Ohio) (11/9/07)

Assist

Career.....4 at Purdue (12/8/07)

Field Goals

Career....4, three times (MR: at IUPUI, 12/21/07)

Field Goal Attempts

Career.......12 vs. Canisius (11/27/07)

Three-Point Field Goals

Career...... 3 at West Virginia (1/13/08)

Three-Point Field Goal Attempts

Career....7, three times (MR: at West Virginia, 1/13/08)

Free Throws

Career.......6 vs. Valparaiso (12/12/07)

Free Throw Attempts

Career......6 vs. Valparaiso (12/12/07)

Steals

Career......4 vs. Valparaiso (12/12/07)

Blocked Shots

Career.....None

Minutes Played

Career.... 28 vs. Miami (Ohio) (11/9/07)

Miscellaneous

Double-doubles	0/0
Double-figure scoring games	4/4
20-point games	0/0
Double-figure rebound games	0/0
5-assist games	0/0
5-steal games	0/0
(noted in season/career format)	

Mallory's Career Statistics

Season	GP-GS	MinAvg.	FG-FGA	Pct.	3FG-3FGA	Pct.	FT-FTA	Pct.	Off	Def	Tot	Avg.	PF-DQ	Α	Т	В	S	Pts	Avg.
2007-08	16-0	277-17.3	35-108	.324	17-67	.254	17-20	.850	13	20	33	2.1	31-0	17	12	0	24	104	6.5
TOTALS	16-0	277-17.3	35-108	.324	17-67	.254	17-20	.850	13	20	33	2.1	31-0	17	12	0	24	104	6.5

2007-08 Gai	ne-By-Gam	e Statist	tics — Bı	rittany Ma	allory									
Date Opponen	t	Min	FG-FGA	3FG-FGA	FT-FTA	Off	Def	Tot	PF	Α	то	Blk	Stl	Pts
N9 Miami (Oh	io)¹	28	2-9	2-7	0-0	3	4	7	2	1	2	0	2	6
N13 Western K	Centucky1	11	2-4	0-2	0-0	0	0	0	3	0	0	0	0	4
N16 @ #3 Mary	/land ¹	17	0-5	0-3	1-2	1	0	1	2	1	0	0	3	1
N20 @ Central	Michigan	16	3-6	2-5	0-0	0	4	4	4	1	2	0	1	8
N24 Boston Co	ollege	14	4-10	2-6	3-4	1	0	1	1	0	1	0	3	13
N27 Canisius		22	4-12	2-6	0-1	3	3	6	2	3	0	0	1	10
D2 Michigan		19	3-10	1-6	0-0	0	0	0	4	1	3	0	0	7
D5 @ Bowling	Green	23	3-7	2-5	4-4	1	2	3	1	0	0	0	0	12
D8 @ Purdue		11	0-3	0-3	0-0	0	1	1	0	4	1	0	3	0
D12 Valparaiso)	24	2-6	0-3	6-6	3	0	3	2	1	1	0	4	10
D21 @ IUPUI		20	4-9	0-1	1-1	0	3	3	1	0	0	0	3	9
D29 Saint Fran	cis (Pa.)	18	2-9	1-7	2-2	1	2	3	2	1	0	0	2	7
J2 @ Richmo	nd	Did	not play (ill	ness)										
J5 #3 Tennes	see	8	1-5	0-1	0-0	0	1	1	0	1	0	0	0	2
J8 • @ Louis	ville	16	1-3	1-3	0-0	0	0	0	1	1	1	0	1	3
J13 • @ #16 W	lest Virginia	18	3-7	3-7	0-0	0	0	0	4	1	0	0	1	9
J16 • Villanova	a	12	1-3	1-2	0-0	0	0	0	2	1	1	0	0	3

Mallory in the BIG EAST Conference

Season	GP-GS	MinAvg.	FG-FGA	Pct.	3FG-3FGA	Pct.	FT-FTA	Pct.	Off	Def	Tot	Avg.	PF-DQ	Α	Т	В	S	Pts	Avg.
2007-08	3-0	46-15.3	5-13	.385	5-12	.417	0-0	.000	0	0	0	0.0	7-0	3	2	0	2	15	5.0
TOTALS	3-0	46-15.3	5-13	.385	5-12	.417	0-0	.000	0	0	0	0.0	7-0	3	2	0	2	15	5.0

J19 • @ Georgetown
• = indicates BIG EAST Conference game // ^ = indicates game started
1 = Preseason WNIT (semifinalist)

*23 Melissa Lechlitner

Guard • 5-7 • So.-1V • Mishawaka, Ind. (South Bend St. Joseph's HS)

Honors/Awards

Preseason All-America (CSTV.com - honorable mention)

2007-08 Highlights

- Has played in all 17 games, averaging 5.5 points and 2.7 assists per game with 1.64 assist/turnover ratio.
- Registered 10 points (4-7 FG, 2-3 3FG) and game-high six assists in season opener against Miami (Ohio).
- Chalked up 12 points (4-7 FG, 4-5 FT) and career-high-tying four steals in victory over Western Kentucky.
- Reached double figures for third time with 12 points (4-8 FG, 3-3 FT) and game-high three assists at Central Michigan.
- Collected seven points (3-6 FG) and two assists against Canisius.
- ◆ Had four assists with only one turnover in 21 minutes vs. Michigan.
- Played major role off bench in overtime win at Bowling Green, scoring nine points and dishing out four assists (one turnover) in season-high 30 minutes; also converted 3-of-4 free throws in extra period to help Irish earn victory.
- Had four points and two steals in program's first-ever win at Purdue.
- Delivered season-high seven assists (one turnover) along with six points in win over Valparaiso.
- Picked up six points, four assists and three rebounds vs. Saint Francis (Pa.).
- Had four points and two assists (no turnovers) in win at Richmond.
- Tallied six points and three assists against No. 3 Tennessee.
- Scored five points and handed out three assists at Louisville.
- Contributed four points and two rebounds against Villanova.



Career Highs

Points

Career......18 vs. Syracuse (1/20/07)

Rebounds

Career......6 vs. Syracuse (1/20/07)

Assist

Career..........9 vs. St. John's (1/16/07)

Field Goals

Career......7 vs. Syracuse (1/20/07)

Field Goal Attempts

Career.....14 at South Florida (1/13/07)

Three-Point Field Goals

Career....3, twice (MR: vs. Syracuse, 1/20/07)

Three-Point Field Goal Attempts

Career......7 vs. St. John's (1/16/07)

Free Throws

Career......... 8 at Providence (2/17/07)

Free Throw Attempts

Career........ 9 at Providence (2/17/07)

Steals

Career....4, twice (MR: vs. WKU, 11/13/07)

Blocked Shots

Career.....1 at Villanova (2/13/07)

Minutes Played

Career.....36 at South Florida (1/13/07)

Miscellaneous

Double-doubles	0/0
Double-figure scoring games	11/3
20-point games	0/0
Double-figure assist games	0/0
5-assist games	7/2
5-steal games	0/0
(noted in season/career format)	

Lechlitner's Career Statistics

Season	GP-GS	MinAvg.	FG-FGA	Pct.	3FG-3FGA	Pct.	FT-FTA	Pct.	Off	Def	Tot	Avg.	PF-DQ	Α	Т	В	s	Pts	Avg.
2006-07	31-0	744-24.0	68-198	.343	12-61	.197	47-62	.758	14	49	63	2.0	41-1	83	61	1	40	195	6.3
2007-08	17-0	376-22.1	35-98	.357	6-26	.231	17-24	.708	5	20	25	1.5	20-0	46	28	0	19	93	5.5
TOTALS	48-0	1120-23.3	103-296	.348	18-87	.207	64-86	.744	19	69	88	1.8	61-1	129	89	1	59	288	6.0

2007-08 Game-By-Game	e Statis	tics — M	elissa Le	chlitner									
Date Opponent	Min	FG-FGA	3FG-FGA	FT-FTA	Off	Def	Tot	PF	Α	то	Blk	Stl	Pts
N9 Miami (Ohio) ¹	24	4-7	2-3	0-0	0	1	1	0	6	2	0	0	10
N13 Western Kentucky ¹	26	4-7	0-2	4-5	0	1	1	1	2	3	0	4	12
N16 @ #3 Maryland ¹	20	2-5	0-0	0-0	0	0	0	2	1	1	0	0	4
N20 @ Central Michigan	23	4-8	1-4	3-3	0	3	3	2	3	3	0	1	12
N24 Boston College	22	1-6	0-2	0-0	3	0	3	0	1	2	0	2	2
N27 Canisius	19	3-6	1-3	0-0	0	0	0	2	2	3	0	1	7
D2 Michigan	21	0-2	0-1	0-0	0	3	3	1	4	1	0	2	0
D5 @ Bowling Green	30	2-8	1-4	4-6	0	1	1	1	4	1	0	1	9
D8 @ Purdue	17	2-4	0-0	0-0	0	0	0	1	1	0	0	2	4
D12 Valparaiso	26	2-5	0-0	2-2	0	1	1	2	7	1	0	0	6
D21 @ IUPUI	18	0-5	0-0	1-2	0	1	1	0	1	2	0	1	1
D29 Saint Francis (Pa.)	27	3-9	0-1	0-0	0	3	3	3	4	3	0	1	6
J2 @ Richmond	23	1-3	1-2	1-2	0	1	1	1	2	0	0	1	4
J5 #3 Tennessee	23	3-7	0-1	0-0	0	1	1	0	3	2	0	1	6
J8 • @ Louisville	25	2-7	0-1	1-2	0	0	0	2	3	3	0	1	5
J13 • @ #16 West Virginia	18	0-5	0-2	1-2	1	3	4	0	2	0	0	0	1
J16 • Villanova	14	2-4	0-0	0-0	1	1	2	2	0	1	0	1	4

Lechlitner in the BIG EAST Conference

Season	GP-GS	MinAvg.	FG-FGA	Pct.	3FG-3FGA	Pct.	FT-FTA	Pct.	Off	Def	Tot	Avg.	PF-DQ	Α	Т	В	s	Pts	Avg.
2006-07	15-0	389-25.9	46-114	.404	5-33	.152	22-30	.733	9	22	31	2.1	15-0	48	31	1	18	119	7.9
2007-08	3-0	57-19.0	4-16	.250	0-3	.000	2-4	.500	2	4	6	2.0	4-0	5	4	0	2	10	3.3
TOTALS	18-0	446-24.8	50-130	.385	5-36	.139	24-34	.706	11	26	37	2.1	19-0	53	35	1	20	129	7.2

<u>J19</u> • @ Georgetown • = indicates BIG EAST Conference game // ^ = indicates game started 1 = Preseason WNIT (semifinalist)

*24 Lindsay Schrader

Guard • 6-0 • Jr.-1V • Bartlett, Ill. (Bartlett HS)

2007-08 Highlights

- Returning from season-long layoff (torn ACL), has appeared in all 17 games (16 starts), averaging 10.3 points (third on team) and team-high 5.8 rebounds per night ...during conference play, ranks sixth in BIG EAST in field goal percentage (.556) and tied for eighth in offensive rebounds (3.33 orpg).
- ◆ Erupted in first meaningful game since March 19, 2006 (nearly 20 months), making her first six shots from the field and scoring game-high 20 points (10-12 FG) in only 17 minutes vs. Miami (Ohio) her first career "point-a-minute" game.
- Scored eight points and grabbed six rebounds against Western Kentucky.
- Collected 10 points and team-high eight rebounds at No. 3 Maryland.
- Picked up 10 points and game-high three steals at Central Michigan.
- Registered team highs of 16 points (7-12 FG) and eight rebounds vs. Boston College.
- Tallied 10 points, six rebounds and career-high-tying four assists in win vs. Canisius.
- Notched 11 points and two steals against Michigan.
- Earned first double-double since Dec. 17, 2005 with team-high 17 points and game-high 12 rebounds at Bowling Green; also canned three consecutive baskets in 80-second span down stretch in regulation to seemingly clinch victory for Irish.
- Had eight points and team-high 10 rebounds in program's first-ever win at Purdue.
- Collected 10 points and career-high-tying three steals at IUPUI.
- Registered eight points and career-high five assists vs. Saint Francis (Pa.).
- Pulled down game-high 10 rebounds, while adding seven points and four assists in victory at Richmond.
- Tallied eight points and seven rebounds in BIG EAST opener at Louisville.
- Had perfect shooting night vs. Villanova (5-5 FG, 2-2 FT), finishing with 12 points and game-high eight rebounds; second perfect shooting game of career (min. 5 attempts) following 6-for-6 effort at Wisconsin on Dec. 4, 2005.

Schrader In The Notre Dame Career Record Book

• Needs nine points to reach 500 career points.



Career Highs

Points

Career.... 29 vs. Boston College (3/19/06)

Rebounds

Career...... 14 vs. Michigan (11/18/05)

Assists

Career....5 vs. Saint Francis (12/29/07)

Field Goals

Career.... 12 vs. Boston College (3/19/06)

Field Goal Attempts

Career.... 23 vs. Boston College (3/19/06)

Three-Point Field Goals

Career....1, five times (MR: vs. WKU, 11/13/07)

Three-Point Field Goal Attempts

Career...... 2 at Rutgers (1/24/06)

Free Throws

Career.... 6, twice (MR: vs. USF, 3/4/06)

Free Throw Attempts

Career...... 10 at Syracuse (1/31/06)

Steals

Career.... 3, four times (MR: at IUPUI, 12/21/07)

Blocked Shots

Career......3 vs. Connecticut (3/5/06)

Minutes Played

Career....40, twice (MR: at BG, 12/5/07)

Miscellaneous

Double-doubles	3/1
Double-figure scoring games	. 23/9
20-point games	4/1
Double-figure rebound games	6/3
5-assist games	1/1
5-steal games	0/0
(noted in season/career format)	

Schrader's Career Statistics

Season	GP-GS	MinAvg.	FG-FGA	Pct.	3FG-3FGA	Pct.	FT-FTA	Pct.	Off	Def	Tot	Avg.	PF-DQ	Α	Т	В	S	Pts	Avg.
2005-06	30-27	858-28.6	127-287	.443	4-7	.571	58-111	.523	36	126	162	5.4	55-1	52	57	11	33	316	10.5
2006-07			Did n	ot play	(injured)														
2007-08	17-16	441-25.9	75-159	.472	1-2	.500	24-43	.558	38	61	99	5.8	15-0	29	26	0	25	175	10.3
TOTALS	47-43	1299-27.6	202-446	.453	5-9	.556	82-154	.532	74	187	261	5.6	70-1	81	83	11	58	491	10.4

2007-08 Game-By-Gam	e Statis	tics — Li	ndsay Sc	hrader									
Date Opponent	Min	FG-FGA	3FG-FGA	FT-FTA	Off	Def	Tot	PF	Α	то	Blk	Stl	Pts
N9 Miami (Ohio)1A	17	10-12	0-0	0-0	1	0	1	3	3	1	0	1	20
N13 Western Kentucky ¹ ^	23	2-11	1-1	3-4	2	4	6	2	1	2	0	1	8
N16 @ #3 Maryland ¹ ^	33	5-13	0-0	0-3	3	5	8	1	0	0	0	1	10
N20 @ Central Michigan^	24	5-8	0-0	0-2	1	4	5	0	1	0	0	3	10
N24 Boston College^	28	7-12	0-0	2-6	2	6	8	1	1	4	0	2	16
N27 Canisius^	24	5-10	0-1	0-2	3	3	6	0	4	0	0	2	10
D2 Michigan^	25	5-11	0-0	1-2	0	3	3	0	1	1	0	2	11
D5 @ Bowling Green^	40-	7-13	0-0	3-4	4	8	12	1	1	1	0	2	17
D8 @ Purdue^	29	3-8	0-0	2-2	2	8	10	0	1	6	0	1	8
D12 Valparaiso^	19	2-7	0-0	3-4	2	2	4	1	2	1	0	2	7
D21 @ IUPUI^	23	4-14	0-0	2-2	2	2	4	1	1	1	0	3	10
D29 Saint Francis (Pa.)^	22	4-8	0-0	0-0	2	1	3	1	5	2	0	2	8
J2 @ Richmond^	28	3-7	0-0	1-2	4	6	10	2	4	1	0	0	7
J5 #3 Tennessee^	25	3-7	0-0	1-1	0	0	0	0	2	1	0	2	7
J8 • @ Louisville^	28	4-8	0-0	0-1	4	3	7	0	0	3	0	1	8
J13 • @ #16 West Virginia	22	1-5	0-0	4-6	1	3	4	2	0	0	0	0	6
J16 • Villanova^	31	5-5	0-0	2-2	5	3	8	0	2	2	0	0	12

Schrader in the BIG EAST Conference

Season	GP-GS	MinAvg.	FG-FGA	Pct.	3FG-3FGA	Pct.	FT-FTA	Pct.	Off	Def	Tot	Avg.	PF-DQ	Α	Т	В	s	Pts	Avg.
2005-06	16-13	442-27.6	63-151	.417	2-5	.400	34-60	.567	19	64	83	5.2	25-0	28	27	5	16	162	10.1
2006-07			Did n	ot play	(injured)														
2007-08	3-2	81-27.0	10-18	.556	0-0	.000	6-9	.667	10	9	19	6.3	2-0	2	5	0	1	26	8.7
TOTALS	19-15	523-27.5	73-169	.432	2-5	.400	40-69	.580	29	73	102	5.4	27-0	30	32	5	17	188	9.9

<u>J19</u> • @ Georgetown • = indicates BIG EAST Conference game // ^ = indicates game started 1 = Preseason WNIT (semifinalist)

*32 Becca Bruszewski

Forward • 6-1 • Fr.-HS • Valparaiso, Ind. (Wheeler HS)

2007-08 Highlights

- Has appeared in all 17 games, averaging 4.2 points and 2.5 rebounds per game with .540 field goal percentage ... during conference play, tied for 13th in BIG EAST in free throw percentage (.833).
- Made college debut in season opener vs. Miami (Ohio), scoring a late bucket and adding one assist.
- Did not score in two minutes against Western Kentucky.
- Provided solid effort off the bench at No. 3 Maryland with four points, seven rebounds and two assists in 11 minutes.
- ◆ Had best scoring day of young career at Central Michigan, dropping in game-high 13 points (6-9 FG) and grabbing four rebounds, all in second half.
- ◆ Reached double digits for second consecutive game with 10 points (4-5 FG) and five rebounds in 11 minutes vs. Boston College.
- Collected six points (3-5 FG) and season-high three steals against Canisius.
- Made both of her shots (four points) and snared two rebounds at Purdue.
- ◆ Scored five points (2-2 FG) and grabbed two rebounds in win over Valparaiso.
- ◆ Tallied three points (3-4 FT) in victory at IUPUI.
- Scored three points in 12 minutes vs. Saint Francis (Pa.).
- Tossed in seven points with two steals in 11 minutes at Richmond.
- ♦ Battled well against No. 3 Tennessee, notching four points and season-high-tying seven rebounds in season-best 24 minutes.
- Knocked down first career three-pointer in win at Louisville.
- Registered five points (season-high 5-6 FT) and four rebounds at No. 16 West Virginia.



Career Highs

Points

Career....13 at Central Michigan (11/20/07)

Rebounds

Career....7, twice (MR: vs. Tennessee, 1/5/08)

Assists

Career.......... 2 at Maryland (11/16/07)

Field Goals

Career.... 6 at Central Michigan (11/20/07)

Field Goal Attempts

Career....9 at Central Michigan (11/20/07)

Three-Point Field Goals

Career...... 1 at Louisville (1/8/08)

Three-Point Field Goal Attempts

Career....1, twice (MR: at West Virginia, 1/13/08)

Free Throws

Career...... 5 at West Virginia (1/13/08)

Free Throw Attempts

Career...... 6 at West Virginia (1/13/08)

Steals

Career.....3 vs. Canisius (11/27/07)

Blocked Shots

Career....1, three times (MR: at Richmond, 1/2/08)

Minutes Played

Career......24 vs. Tennessee (1/5/08)

Miscellaneous

Double-doubles	0/0
Double-figure scoring games	2/2
20-point games	0/0
Double-figure rebound games	0/0
5-block games	0/0
5-steal games	0/0
(noted in season/career format)	

Bruszewski's Career Statistics

Season	GP-GS	MinAvg.	FG-FGA	Pct.	3FG-3FGA	Pct.	FT-FTA	Pct.	Off	Def	Tot	Avg.	PF-DQ	Α	Т	В	S	Pts	Avg.
2007-08	17-0	204-12.0	27-50	.540	1-2	.500	16-25	.640	21	22	43	2.5	27-0	7	16	3	8	71	4.2
TOTALS	17-0	204-12.0	27-50	.540	1-2	.500	16-25	.640	21	22	43	2.5	27-0	7	16	3	8	71	4.2

2007	'-08 Game-By-Gam	e Statis	tics — Bo	ecca Brus	zewski									
Date (Opponent	Min	FG-FGA	3FG-FGA	FT-FTA	Off	Def	Tot	PF	Α	то	Blk	Stl	Pts
<u>N9 I</u>	Miami (Ohio)1	9	1-2	0-0	0-0	0	0	0	0	1	0	0	0	2
N13 \	Western Kentucky ¹	2	0-0	0-0	0-0	0	0	0	0	0	0	0	0	0
N16	@ #3 Maryland1	11	2-8	0-0	0-0	4	3	7	3	2	0	1	0	4
N20 (@ Central Michigan	20	6-9	0-0	1-2	3	1	4	2	1	0	1	0	13
N24 I	Boston College	11	4-5	0-0	2-5	4	1	5	3	0	1	0	0	10
N27 (Canisius	18	3-5	0-0	0-0	1	2	3	1	1	2	0	3	6
<u>D2</u> I	Michigan	11	0-1	0-0	0-0	1	1	2	1	0	1	0	1	0
<u>D5</u>	@ Bowling Green	6	0-0	0-0	0-0	0	1	1	1	0	0	0	1	0
D8 (@ Purdue	16	2-2	0-0	0-0	0	2	2	2	0	1	0	1	4
D12 \	Valparaiso	13	2-2	0-0	1-2	2	0	2	4	0	1	0	0	5
D21 (@ IUPUI	7	0-1	0-0	3-4	0	1	1	1	0	1	0	0	3
D29 3	Saint Francis (Pa.)	12	1-1	0-0	1-2	1	0	1	0	0	1	0	0	3
<u>J2</u> (@ Richmond	11	2-4	0-0	3-4	0	2	2	2	0	4	1	2	7
<u>J5</u> :	#3 Tennessee	24	2-3	0-0	0-0	2	5	7	1	1	1	0	0	4
<u>J8</u>	@ Louisville	8	1-3	1-1	0-0	1	1	2	4	0	0	0	0	3
J13	@ #16 West Virginia	20	0-2	0-1	5-6	2	2	4	2	1	2	0	0	5
<u>J16</u>	 Villanova 	5	1-2	0-0	0-0	0	0	0	0	0	1	0	0	2

Bruszewski in the BIG EAST Conference

Season	GP-GS	MinAvg.	FG-FGA	Pct.	3FG-3FGA	Pct.	FT-FTA	Pct.	Off	Def	Tot	Avg.	PF-DQ	Α	Т	В	s	Pts	Avg.
2007-08	3-0	33-11.0	2-7	.286	1-2	.500	5-6	.833	3	3	6	2.0	6-0	1	3	0	0	10	3.3
TOTALS	3-0	33-11.0	2-7	.286	1-2	.500	5-6	.833	3	3	6	2.0	6-0	1	3	0	0	10	3.3

<u>J19</u> • @ Georgetown • = indicates BIG EAST Conference game // ^ = indicates game started 1 = Preseason WNIT (semifinalist)

*33 Melissa D'Amico

Center • 6-5 • Sr.-3V • Manorville, N.Y. (William Floyd HS)

2007-08 Highlights

- Has played in 16 games (starting 10 times), averaging 3.9 points and 2.3 rebounds per game with a team-best .578 field goal percentage.
- Made most of reserve role in season opener vs. Miami (Ohio), scoring 11 points (3-4 FG, 5-6 FT) while adding five rebounds and two blocks in 15 minutes.
- Efficient effort against Western Kentucky with eight points (4-5 FG) in nine minutes ... scored six points and grabbed two rebounds in final 4:31 of first half when other Irish posts in foul trouble.
- Nearly perfect shooting night at Central Michigan, scoring 10 points (3-3 FG, 4-5 FT) and adding four rebounds, two blocks and two steals in 16 minutes.
- Made first start of season vs. Boston College, scoring four points and grabbing four rebounds in 14 minutes.
- ◆ Had six points (3-6 FG) and four rebounds in season-high 19 minutes vs. Michigan.
- Got Irish rolling in win over Valparaiso, scoring six of her seven points in first 3:33 of contest.
- Matched season high with two blocks in six minutes at Louisville.

D'Amico In The Notre Dame Career Record Book

- ◆ 10th in blocked shots (89: next up is Heidi Bunek (93 from '85-89)).
- Appeared in 100th career game on Dec. 29 vs. Saint Francis (Pa.).



Career Highs

Points

Career....20, twice (MR: vs. IUPUI, 12/16/06)

Rebounds

Career......11 vs. St. John's (1/16/07)

Assist

Career.....3 vs. W. Michigan (11/19/06)

Field Goals

Career....10 vs. Arkansas St. (12/17/05)

Field Goal Attempts

Career.... 14 vs. Prairie View (12/28/06)

Three-Point Field Goals

Career.....None

Three-Point Field Goal Attempts

Career.....None

Free Throws

Career.... 6 vs. Central Michigan (11/10/06)

Free Throw Attempts

Career......10 vs. Utah (12/18/05)

Steals

Career....2, eight times (MR: at Purdue, 12/8/07)

Blocked Shots

Career.... 3, three times (MR: vs. IUPUI, 12/16/06)

Minutes Played

Career.....35 vs. Indiana (12/3/06)

Miscellaneous

Double-doubles	. 3/0
Double-figure scoring games	24/2
20-point games	. 2/0
Double-figure rebound games	. 4/0
5-block games	. 0/0
(noted in season/career format)	

D'Amico's Career Statistics

Season	GP-GS	MinAvg.	FG-FGA	Pct.	3FG-3FGA	Pct.	FT-FTA	Pct.	Off	Def	Tot	Avg.	PF-DQ	Α	Т	В	s	Pts	Avg.
2004-05	26-0	159-6.1	21-48	.438	0-0	.000	7-16	.438	15	22	37	1.4	34-0	4	14	12	3	49	1.9
2005-06	30-17	561-18.7	72-154	.468	0-0	.000	33-61	.541	38	72	110	3.7	61-0	14	49	35	12	177	5.9
2006-07	32-29	653-20.4	104-197	.528	0-0	.000	48-61	.787	49	99	148	4.6	66-0	17	39	30	16	256	8.0
2007-08	16-10	165-10.3	26-45	.578	0-0	.000	10-13	.769	16	21	37	2.3	13-0	4	11	12	7	62	3.9
TOTALS	104-56	1546-14.9	223-444	.502	0-0	.000	98-151	.649	118	214	332	3.2	174-0	39	113	89	38	544	5.2

2007-08 Game-By-Gam	e Statist	ics — M	elissa D' <i>l</i>	Amico									
Date Opponent	PF	Α	то	Blk	Stl	Pts							
N9 Miami (Ohio) ¹	15	3-4	0-0	5-6	1	4	5	2	1	1	2	1	11
N13 Western Kentucky ¹	9	4-5	0-0	0-0	2	0	2	1	0	1	0	0	8
N16 @ #3 Maryland ¹	6	0-0	0-0	0-0	0	0	0	0	0	0	0	0	0
N20 @ Central Michigan	16	3-3	0-0	4-5	1	3	4	0	1	0	2	2	10
N24 Boston College^	14	2-4	0-0	0-0	3	1	4	1	1	1	0	0	4
N27 Canisius^	9	1-4	0-0	0-0	0	3	3	3	0	2	0	1	2
D2 Michigan^	19	3-6	0-0	0-0	1	3	4	1	0	1	0	0	6
D5 @ Bowling Green^	6	1-2	0-0	0-0	0	0	0	1	0	0	0	0	2
D8 @ Purdue^	13	1-2	0-0	0-0	1	0	1	0	0	1	0	2	2
D12 Valparaiso^	14	3-4	0-0	1-2	3	2	5	0	0	2	2	0	7
D21 @ IUPUI^	12	1-1	0-0	0-0	0	1	1	1	0	1	1	1	2
D29 Saint Francis (Pa.)^	10	2-2	0-0	0-0	1	1	2	0	1	1	1	0	4
J2 @ Richmond^	11	2-6	0-0	0-0	3	1	4	3	0	0	2	0	4
J5 #3 Tennessee^	4	0-0	0-0	0-0	0	0	0	0	0	0	0	0	0
J8 • @ Louisville	6	0-2	0-0	0-0	0	2	2	0	0	0	2	0	0
J13 • @ #16 West Virginia	1	0-0	0-0	0-0	0	0	0	0	0	0	0	0	0
J16 • Villanova		Did not pla	у										

D'Amico in the BIG EAST Conference

Season	GP-GS	MinAvg.	FG-FGA	Pct.	3FG-3FGA	Pct.	FT-FTA	Pct.	Off	Def	Tot	Avg.	PF-DQ	Α	Т	В	s	Pts	Avg.
2004-05	11-0	47-4.3	7-13	.538	0-0	.000	2-4	.500	2	8	10	0.9	11-0	2	5	3	0	16	1.5
2005-06	16-6	273-17.1	28-72	.389	0-0	.000	7-17	.412	13	32	45	2.8	24-0	10	24	17	6	63	3.9
2006-07	16-14	298-18.6	40-85	.471	0-0	.000	24-28	.857	21	49	70	4.4	30-0	4	20	14	5	104	6.5
2007-08	2-0	7-3.5	0-2	.000	0-0	.000	0-0	.000	0	2	2	1.0	0-0	0	0	2	0	0	0.0
TOTALS	45-20	634-14.1	75-172	.436	0-0	.000	33-49	.673	37	90	127	2.8	65-0	16	49	36	11	183	4.1

<u>J19</u> • @ Georgetown • = indicates BIG EAST Conference game // ^ = indicates game started 1 = Preseason WNIT (semifinalist)

*52 Erica Williamson

Center • 6-4 • So.-1V • Charlotte, N.C. (South Mecklenburg HS)

2007-08 Highlights

- ◆ Played in all 17 games (starting six her first career starts), averaging 5.9 points, 3.7 rebounds and 1.06 blocks per game with .500 field goal percentage ... during conference play, tied for 13th in BIG EAST in blocked shots (1.33 bpg).
- ◆ Made debut in starting lineup for season opener vs. Miami (Ohio), registering six points and team-high nine rebounds in 18 minutes.
- Had two points and four rebounds against Western Kentucky.
- Notched four points and career-high-tying two assists at No. 3 Maryland.
- Collected six points (3-6 FG) and two blocks in nine minutes at Central Michigan.
- Came off bench for first time this season vs. Boston College, tallying five points and five rebounds in 13 minutes.
- Tallied five points and three rebounds against Canisius.
- Scored two points in 10 minutes vs. Michigan before leaving with back injury.
- Picked up six points (2-3 FG, 2-2 FT) and two rebounds in 10 minutes vs. Valparaiso.
- Posted nine points (all in second half) and seven rebounds in nine minutes at IUPUI.
- Registered career-high 16 points (6-9 FG), game-high eight rebounds and season-high three blocks in 20 minutes against Saint Francis (Pa.).
- Continued recent resurgence with 12 points, six rebounds and two blocks in only 17 minutes at Richmond.
- Collected 11 points (career-best 7-8 FT) and six rebounds at Louisville.
- ◆ Made first career BIG EAST start at No. 16 West Virginia, logging seven points, three rebounds and two blocks.

Williamson In The Notre Dame Career Record Book

• 6th in blocked shots per game (1.19; next up is Courtney LaVere (1.20 from '02-06)).



Career Highs

Points

Career....16 vs. Saint Francis (12/29/07)

Rebounds

Career.....18 at South Florida (1/13/07)

Assists

Career....2, three times (MR: at Maryland, 11/16/07)

Field Goals

Career......7 vs. Prairie View (12/28/06)

Field Goal Attempts

Career......11 at Pittsburgh (1/31/07)

Three-Point Field Goals

areer.....None

Three-Point Field Goal Attempts

Career.....None

Free Throws

Career...... 7 at Louisville (1/8/08)

Free Throw Attempts

Career....8, twice (MR: at Louisville, 1/8/08)

Steals

Career....2, three times (MR: vs. DePaul, 2/11/07)

Blocked Shots

Career.... 5 vs. Central Michigan (11/10/06)

Minutes Played

Career.....28 at South Florida (1/13/07)

Miscellaneous

Double-doubles1	/0
Double-figure scoring games 9	/3
20-point games0	/0
Double-figure rebound games2	/0
5-block games1	/0
(noted in season/career format)	

Williamson's Career Statistics

Season	GP-GS	MinAvg.	FG-FGA	Pct.	3FG-3FGA	Pct.	FT-FTA	Pct.	Off	Def	Tot	Avg.	PF-DQ	Α	Т	В	s	Pts	Avg.
2006-07	31-0	516-16.6	64-137	.467	0-0	.000	61-95	.642	59	104	163	5.3	79-1	12	40	39	18	189	6.1
2007-08	17-6	218-12.8	37-74	.500	0-0	.000	26-40	.650	33	30	63	3.7	29-0	7	15	18	2	100	5.9
TOTALS	48-6	734-15.3	101-211	.479	0-0	.000	87-135	.644	92	134	226	4.7	108-1	19	55	57	20	289	6.0

2007-08 Game-By-Game	Statis	tics — Er	ica Willia	mson									
Date Opponent	Min	FG-FGA	3FG-FGA	FT-FTA	Off	Def	Tot	PF	Α	то	Blk	Stl	Pts
N9 Miami (Ohio) ¹ ^	18	3-6	0-0	0-0	5	4	9	0	2	0	1	0	6
N13 Western Kentucky ¹ ^	17	1-2	0-0	0-0	1	3	4	4	1	2	1	0	2
N16 @ #3 Maryland ¹ ^	14	2-3	0-0	0-0	1	0	1	1	2	1	0	0	4
N20 @ Central Michigan^	9	3-6	0-0	0-0	1	1	2	1	1	2	2	1	6
N24 Boston College	13	2-6	0-0	1-2	3	2	5	3	0	0	1	0	5
N27 Canisius	12	2-4	0-0	1-3	1	2	3	2	1	0	1	0	5
D2 Michigan	10	1-2	0-0	0-0	0	1	1	2	0	0	0	0	2
D5 @ Bowling Green	6	1-1	0-0	0-0	0	1	1	0	0	1	0	0	2
D8 @ Purdue	4	0-0	0-0	0-2	0	0	0	0	0	1	0	0	0
D12 Valparaiso	10	2-3	0-0	2-2	0	2	2	1	0	0	1	0	6
D21 @ IUPUI	9	3-9	0-0	3-5	4	3	7	1	0	2	1	0	9
D29 Saint Francis (Pa.)	20	6-9	0-0	4-6	5	3	8	2	0	1	3	0	16
J2 @ Richmond	17	4-8	0-0	4-6	3	3	6	4	0	0	2	1	12
J5 #3 Tennessee	14	1-3	0-0	3-4	3	1	4	2	0	1	1	0	5
J8 • @ Louisville	19	2-3	0-0	7-8	4	2	6	4	0	1	1	0	11
J13 • @ #16 West Virginia^	18	3-7	0-0	1-2	2	1	3	1	0	2	2	0	7
J16 • Villanova	8	1-2	0-0	0-0	0	1	1	1	0	1	1	0	2

Williamson in the BIG EAST Conference

Season	GP-GS	MinAvg.	FG-FGA	Pct.	3FG-3FGA	Pct.	FT-FTA	Pct.	Off	Def	Tot	Avg.	PF-DQ	Α	т	В	s	Pts	Avg.
2006-07	16-0	277-17.3	30-71	.423	0-0	.000	33-48	.688	30	59	89	5.6	40-1	8	18	18	10	93	5.8
2007-08	3-2	45-15.0	6-12	.500	0-0	.000	8-10	.800	6	4	10	3.3	6-0	0	4	4	0	20	6.7
TOTALS	19-2	322-16.9	36-83	.434	0-0	.000	41-58	.707	36	63	99	5.2	46-1	8	22	22	10	113	5.9

<u>J19</u> • @ Georgetown • = indicates BIG EAST Conference game // ^ = indicates game started 1 = Preseason WNIT (semifinalist)